

Tuesday November 23, 1999

Part II

Department of Labor

Occupational Safety and Health Administration

29 CFR Part 1910 Ergonomics Program; Proposed Rule

DEPARTMENT OF LABOR

Occupational Safety and Health Administration

29 CFR Part 1910

[Docket No. S-777]

RIN No. 1218-AB36

Ergonomics Program

AGENCY: Occupational Safety and Health Administration (OSHA), Department of Labor.

ACTION: Proposed rule; request for comments; scheduling of informal public hearing.

SUMMARY: The Occupational Safety and Health Administration is proposing an ergonomics program standard to address the significant risk of work-related musculoskeletal disorders (MSDs) confronting employees in various jobs in general industry workplaces. General industry employers covered by the standard would be required to establish an ergonomics program containing some or all of the elements typical of successful ergonomics programs: management leadership and employee participation, job hazard analysis and control, hazard information and reporting, training, MSD management, and program evaluation, depending on the types of jobs in their workplace and whether a musculoskeletal disorder covered by the standard has occurred. The proposed standard would require all general industry employers whose employees perform manufacturing or manual handling jobs to implement a basic ergonomics program in those jobs. The basic program includes the following elements: management leadership and employee participation, and hazard information and reporting. If an employee in a manufacturing or manual handling job experiences an OSHA-recordable MSD that is additionally determined by the employer to be covered by the proposed standard, the employer would be required to implement the full ergonomics program for that job and all other jobs in the establishment involving the same physical work activities. The full program includes, in addition to the elements in the basic program, a hazard analysis of the job; the implementation of engineering, work practice, or administrative controls to eliminate or substantially reduce the hazards identified in that job; training the employees in that job and their supervisors; and the provision of MSD management, including, where appropriate, temporary work restrictions and access to a health care provider or other professional if a covered MSD occurs. General industry employers whose employees work in jobs other than manual handling or manufacturing and experience an MSD that is determined by the employer to be covered by the standard would also be required by the proposed rule to implement an ergonomics program for those jobs.

The proposed standard would affect approximately 1.9 million employers and 27.3 million employees in general industry workplaces, and employers in these workplaces would be required in the first year after promulgation of the standard to control approximately 7.7 million jobs with the potential to cause or contribute to covered MSDs. OSHA estimates that the proposed standard would prevent about 3 million work-related MSDs over the next 10 years, have annual benefits of approximately \$9.1 billion, and impose annual compliance costs of approximately \$900 per covered establishment and annual costs of \$150 per problem job fixed.

OSHA is scheduling informal public hearings to provide interested parties the opportunity to orally present information and data related to the proposed rule.

DATES: *Written comments.* Written comments, including materials such as studies and journal articles, must be postmarked by February 1, 2000. If you submit comments by facsimile or electronically through OSHA's internet site, you must transmit those comments by February 1, 2000.

Notice of intention to appear at the informal public hearing. Notices of intention to appear at the informal public hearing must be postmarked by January 24, 2000. If you submit your notice to intention to appear by facsimile or electronically through OSHA's Internet site, you must transmit the notice by January 24, 2000.

Hearing testimony and documentary evidence: If you will be requesting more than 10 minutes for your presentation, or if you will be submitting documentary evidence at the hearing, you must submit the full testimony and all documentary evidence you intend to present at the hearing, postmarked by February 1, 2000.

Informal pubic hearing. The hearing in Washington, DC, is scheduled to begin at 9:30 a.m., February 22, 2000 at the Frances Perkins Building, U.S. Department of Labor. The hearing in Washington, DC, is scheduled to run for 4 weeks. It will be followed by a hearing March 21–31, 2000, in Portland OR, and April 11–21, 2000, in Chicago, IL. Time and location for the regional hearings will be announced later in the **Federal Register**.

ADDRESSES: Written comments: Mail: Submit duplicate copies of written comments to: OSHA Docket Office, Docket No. S–777, U.S. Department of Labor, 200 Constitution Avenue, N.W., Room N–2625, Washington, DC 20210, telephone (202) 693–2350.

Facsimile: If your written comments are 10 pages or less, you may fax them to the Docket Office. The OSHA Docket Office fax number is (202) 693–1648.

Electronic: You may also submit comments electronically through OSHA's Homepage at *www.osha.gov.* Please note that you may not attach materials such as studies or journal articles to your electronic comments. If you wish to include such materials, you must submit them separately in duplicate to the OSHA Docket Office at the address listed above. When submitting such materials to the OSHA Docket Office, you must clearly identify your electronic comments by name, date, and subject, so that we can attach them to your electronic comments.

Notice of intention to appear: Mail: Notices of intention to appear at the informal public hearing may be submitted by mail in quadruplicate to: Ms. Veneta Chatman, OSHA Office of Public Affairs, Docket No. S–777, U.S. Department of Labor, 200 Constitution Avenue, N.W., Room N–3647, Washington, DC 20210, Telephone: (202) 693–2119.

Facsimile: You may fax your notice of intention to appear to Ms. Chatmon at (202) 693–1634.

Electronic: You may also submit your notice of intention to appear electronically through OSHA's Homepage at *www.osha.gov.*

Hearing testimony and documentary evidence: You must submit in quadruplicate your hearing testimony and the documentary evidence you intend to present at the informal public hearing to Ms. Chatmon at the address above. You may also submit your hearing testimony and documentary evidence on disk (3½ inch) in WP 5.1, 6.0, 6.1, 8.0 or ASCII, provided you also send the original hardcopy at the same time.

Informal public hearing: The informal public hearing to be held in Washington DC will be located in the Frances Perkins Building, U.S. Department of Labor, 200 Constitution Avenue, N.W., Washington, DC 20210. The locations of regional hearings in Portland, OR, and Chicago, IL, will be announced in a later **Federal Register** notice.

FOR FURTHER INFORMATION CONTACT: OSHA's Ergonomics Team at (202) 693–2116, or visit the OSHA Homepage at *www.osha.gov.*

SUPPLEMENTARY INFORMATION:

Table of Contents

The preamble and proposed standard are organized as follows:

I. Introduction

- II. Events Leading to the Proposed Standard
- III. Pertinent Legal Authority
- IV. Summary and Explanation
- V. Health Effects
- VI. Risk Assessment
- VII. Significance of Risk
- VIII. Summary of the Preliminary Economic Analysis and Initial Regulatory Flexibility Analysis
- IX. Unfunded Mandates
- X. Environmental Impacts
- XI. Additional Statutory Issues
- XII. Federalism
- XIII. State Plan States
- XIV. Issues
- XV. Public Participation
- XVI. OMB Review under the Paperwork Reduction Act of 1995 XVII. List of Subjects in 29 CFR Part 1910 XVIII. The Proposed Standard

References to the rulemaking record are in the text of the preamble. References are given as "Ex." followed by a

number to designate the reference in the docket. For example, "Ex. 26–1" means exhibit 26–1 in Docket S–777. A list of the exhibits and copies of the exhibit are available in the OSHA Docket Office.

I. Introduction

A. Overview

The preamble to this proposed ergonomics program standard discusses the data and events leading OSHA to propose the standard, the Agency's legal authority for proposing this rule, requests for information on a number of issues, and a section describing the significance of the ergonomic-related risks confronting workers in manufacturing, manual handling, and other general industry jobs. The preamble also contains a summary of the Preliminary Economic and Initial Regulatory Flexibility Analysis, a summary of the responses OSHA has made to the findings and recommendations of the Small Business Regulatory Fairness Enforcement Act Panel convened for this rule, a description of the information collections associated with the standard, and a detailed explanation of the Agency's rationale for proposing each provision of the proposed standard.

B. The Need for an Ergonomics Standard

Work-related musculoskeletal disorders (MSDs) currently account for one-third of all occupational injuries and illnesses reported to the Bureau of Labor Statistics (BLS) by employers every year. These disorders thus constitute the largest job-related injury and illness problem in the United States today. In 1997, employers reported a total of 626,000 lost workday MSDs to the BLS, and these disorders accounted for \$1 of every \$3 spent for workers' compensation in that year. Employers pay more than \$15– \$20 billion in workers' compensation costs for these disorders every year, and other expenses associated with MSDs may increase this total to \$45–\$54 billion a year. Workers with severe MSDs can face permanent disability that prevents them from returning to their jobs or handling simple, everyday tasks like combing their hair, picking up a baby, or pushing a shopping cart.

Thousands of companies have taken action to address and prevent these problems. OSHA estimates that 50 percent of all employees but only 28 percent of all workplaces in general industry are already protected by an ergonomics program, because their employers have voluntarily elected to implement an ergonomics program. (The disparity in these estimates shows that most large companies, who employ the majority of the workforce, already have these programs, and that smaller employers have not yet implemented them.) OSHA believes that the proposed standard is needed to bring this protection to the remaining employees in general industry workplaces who are at significant risk of incurring a work-related musculoskeletal disorder but are currently without ergonomics programs.

C. The Science Supporting the Standard

A substantial body of scientific evidence supports OSHA's effort to provide workers with ergonomic protection (see the Health Effects, Preliminary Risk Assessment, and Significance of Risk sections of this preamble, below). This evidence strongly supports two basic conclusions: (1) There is a positive relationship between work-related musculoskeletal disorders and workplace risk factors, and (2) ergonomics programs and specific ergonomic interventions can reduce these injuries.

For example, the National Research Council/National Academy of Sciences found a clear relationship between musculoskeletal disorders and work and between ergonomic interventions and a decrease in such disorders. According to the Academy, "Research clearly demonstrates that specific interventions can reduce the reported rate of musculoskeletal disorders for workers who perform highrisk tasks" (Work-Related Musculoskeletal Disorders: The Research Base, ISBN 0–309–06327–2 (1998)). A scientific review of hundreds of peer-reviewed studies involving workers with MSDs by the National Institute for Occupational Safety and Health (NIOSH) also supports this conclusion.

The evidence, which is comprised of peer-reviewed epidemiological, biomechanical and pathophysiological studies as well as other published evidence, includes:

• More than 2,000 articles on work-related MSDs and workplace risk factors;

 A 1998 study by the National Research Council/ National Academy of Sciences on work-related MSDs;

• A critical review by NIOSH of more than 600 epidemiological studies (1997);

• A 1997 General Accounting Office report of companies with ergonomics programs; and

 Hundreds of published "success stories" from companies with ergonomics programs;

Taken together, this evidence indicates that:

• High levels of exposure to ergonomic risk factors on the job lead to an increased incidence of work-related MSDs;

• Reducing these exposures reduces the incidence and severity of work-related MSDs;

· Work-related MSDs are preventable; and

• Ergonomics programs have demonstrated effectiveness in reducing risk, decreasing exposure and protecting workers against work-related MSDs.

As with any scientific field, research in ergonomics is ongoing. The National Academy of Sciences is undertaking another review of the science in order to expand on its 1998 study. OSHA will examine this and all research results that become available during the rulemaking process, to ensure that the Agency's ergonomics program standard is based on the best available and most current evidence. However, more than enough evidence already exists to proceed with a proposed standard. In the words of the American College of Occupational and Environmental Medicine, the world's largest occupational medical society, "there is an adequate scientific foundation for OSHA to proceed with a proposal and, therefore, no reason for OSHA to delay the rulemaking process * * *."

D. Employer Experience Supporting the Standard

Employers with companies of all sizes have had great success in using ergonomics programs as a cost-effective way to prevent or reduce work-related MSDs, keeping workers on the job, and boosting productivity and workplace morale. A recent General Accounting Office (GAO) study of several companies with ergonomics programs found that their programs reduced work-related MSDs and associated costs (GAO/HEHS-97-163). The GAO also found that the programs and controls selected by employers to address ergonomic hazards in the workplace were not necessarily costly or complex. As a result, the GAO recommended that OSHA use a flexible regulatory approach in its ergonomics standard that would enable employers to develop their own effective programs. The standard being proposed today reflects this recommendation and builds on the successful programs that thousands of proactive employers have found successful in dealing with their ergonomic problems.

E. Information OSHA is Providing to Help Employers Address Ergonomic Hazards

Much literature and technical expertise already exists and is available to employers, both through OSHA and a variety of other sources. For example: • Information is available from OSHA's ergonomics Web page, which can be accessed from OSHA's World Wide Web site at *http://www.osha.gov* by scrolling down and clicking on "Ergonomics";

• Many publications, informational materials and training courses are available from OSHA through Regional Offices, OSHA-sponsored educational centers, OSHA's state consultation programs for small businesses, and through the Web page;

• Publications on ergonomics programs are available from NIOSH at 1–800–35–NIOSH. NIOSH is also a "link" on the OSHA ergonomics Web page;

• OSHA's state consultation programs will provide free on-site consultation services to employers requesting help in implementing their ergonomics programs; and

• OSHA is developing a series of compliance assistance materials and will make them available before a final ergonomics standard becomes effective.

II. Events Leading to the Proposed Standard

In proposing this standard, OSHA has relied upon its own substantial experience with ergonomics programs, the experience of private firms and insurance companies, and the results of research studies conducted during the last 30 years. Those experiences clearly show that: (1) Ergonomics programs are an effective way to reduce occupational MSDs; (2) ergonomics programs have consistently achieved that objective; (3) OSHA's proposal is consistent with these programs; and (4) the proposal is firmly grounded in the OSH Act and OSHA policies and experience. The primary lesson to be learned is that employers with effective, wellmanaged ergonomics programs achieve significant reductions in the severity and number of work-related MSDs their employees experience. These programs also generally improve productivity and employee morale and reduce employee turnover and absenteeism (see Section VIII of this preamble and Chapters IV (Benefits) and V (Costs of Compliance) of OSHA's Preliminary Economic Analysis (Ex. 28 - 1).

OSHA's long experience with ergonomics is apparent from the chronology below. As this table shows, the Agency has been actively involved in ergonomics for more than 20 years.

Early 1980s	OSHA begins discussing ergonomic interventions with labor, trade associations and pro- fessional organizations. OSHA issues citations to Hanes Knitwear and Samsonite for ergonomic hazards.
August 1983	The OSHA Training Institute offers its first course in ergonomics.
May 1986	OSHA begins a pilot program to reduce back injuries through review of injury records dur- ing inspections and recommendations for job redesign using NIOSH's Work Practices Guide for Manual Lifting.
October 1986	The Agency publishes a Request for Information on approaches to reduce back injuries resulting from manual lifting. (57 FR 34192)
July 1990	OSHA/UAW/Ford corporate-wide settlement agreement commits Ford to reduce ergo- nomic hazards in 96 percent of its plants through a model ergonomics program.
August 1990	The Agency publishes "Ergonomics Program Management Guidelines for Meatpacking Plants."

OSHA Ergonomics Chronology

65770

1	USHA Ergonomics Unronology—Continued
Fall 1990	OSHA creates the Office of Ergonomics Support and hires more ergonomists.
November 1990	OSHA/UAW/GM sign agreement bringing ergonomics programs to 138 GM plants em- ploying more than 300,000 workers. Throughout the early 90s, OSHA signed 13 more corporate-wide settlement agreements to bring ergonomics programs to nearly half a million more workers.
July 1991	OSHA publishes "Ergonomics: The Study of Work," as part of a nationwide education and outreach program to raise awareness about ways to reduce musculoskeletal dis- orders.
July 1991	More than 30 labor organizations petition Secretary of Labor to issue an Emergency Temporary Standard.
January 1992	OSHA begins a special emphasis inspection program on ergonomic hazards in the meatpacking industry.
April 1992	Secretary of Labor denies petition.
August 1992	OSHA publishes an Advance Notice of Proposed Rulemaking on ergonomics.
1993	OSHA conducts a survey of general industry and construction employers to obtain infor- mation on the extent of ergonomics programs in industry and other issues.
March 1995	OSHA begins a series of meetings with stakeholders to discuss approaches to a draft ergonomics standard.
January 1997	OSHA/NIOSH conference on successful ergonomic programs held in Chicago.
April 1997	OSHA introduces the ergonomics web page on the Internet.
February 1998	OSHA begins a series of national stakeholder meetings about the draft ergonomics stand- ard under development.
March 1998	OSHA releases a video entitled "Ergonomic Programs That Work."
February 1999	OSHA begins small business (Small Business Regulatory Enforcement Fairness Act (SBREFA)) review of its draft ergonomics rule, and makes draft regulatory text available to the public.
April 1999	OSHA's Assistant Secretary receives the SBREFA report on the draft ergonomics pro- gram proposal, and the Agency begins to address the concerns raised in that report.
November 1999	OSHA publishes proposed ergonomics program standard.

OSHA Ergonomics Chronology—Continued

A. Regulatory and Voluntary Guidelines Activities

In 1989, OSHA issued the Safety and Health Program Management Guidelines (54 FR 3904, Jan. 26, 1989), which are voluntary program management guidelines to assist employers in developing effective safety and health programs. These program management guidelines, which are based on the widely accepted industrial hygiene principles of management commitment and employee involvement, worksite hazard analysis, hazard prevention and control, and employee training, also serve as the foundation for effective ergonomics programs. In August 1990, OSHA issued the Ergonomics Program Management Guidelines for Meatpacking Plants (Ex. 2–13), which utilized the four program components from the safety and health management guidelines, supplemented by other ergonomicsspecific program elements (e.g., medical management). The ergonomic guidelines were based on the best available scientific evidence, the best practices of successful companies with these programs, advice from the National Institute for Occupational Safety and Health (NIOSH), the scientific literature, and OSHA's experience with

enforcement actions. Many commenters in various industries have said that they have implemented their ergonomics programs primarily on the basis of the OSHA ergonomics guidelines (Exs. 3–50, 3–61, 3–95, 3–97, 3–113, 3–121, 3–125), and there has been general agreement among stakeholders that these program elements should be included in any OSHA ergonomics standard (Exs. 3–27, 3– 46, 3–51, 3–61, 3–89, 3–95, 3–113, 3–119, 3–160, 3–184).

OSHA has also encouraged other efforts to address the prevention of work-related musculoskeletal disorders. For example, OSHA has actively participated in the work of the ANSI Z–365 Committee, which was tasked with the development of a consensus standard for the control of cumulative trauma disorders.

1. Petition for Emergency Temporary Standard

On July 31, 1991, the United Food and Commercial Workers Union (UCFW), along with the AFL–CIO and 29 other labor organizations, petitioned OSHA to take immediate action to reduce the risk to employees from exposure to ergonomic hazards (Ex. 2–16). The petition requested that OSHA issue an emergency temporary standard (ETS) on "Ergonomic Hazards to Protect Workers from Work-Related Musculoskeletal Disorders (Cumulative Trauma Disorders)" under section 6(c) of the Act. The petitioners also requested, consistent with section 6(c), that OSHA promulgate, within 6 months of issuance of the ETS, a permanent standard to protect workers from cumulative trauma disorders in both general industry and construction.

OSHA concluded that, based on the statutory constraints and legal requirements governing issuance of an ETS, there was not a sufficient basis to support issuance of an ETS. Accordingly, on April 17, 1992, OSHA decided not to issue an ETS on ergonomic hazards (Ex. 2–29). OSHA agreed with the petitioners, however, that available information, including the Agency's experience and information in the ETS petition and supporting documents, supported the initiation of a rulemaking, under section 6(b)(5) of the Act, to address ergonomic hazards.

2. Advance Notice of Proposed Rulemaking

At the time OSHA issued the *Ergonomic Program Management Guidelines for Meatpacking Plants*, (Ex. 2–13), the Agency also indicated its intention to begin the rulemaking process by asking the public for information about musculoskeletal disorders (MSDs). The Agency indicated that this could be accomplished through a Request for Information (RFI) or an Advance Notice of Proposed Rulemaking (ANPR) consistent with the Administration's Regulatory Program. Subsequently, OSHA formally placed ergonomics rulemaking on the regulatory agenda (Ex. 2–17) and decided to issue an ANPR on this topic.

In June 1991, OSHA sent a draft copy of the proposed ANPR questions for comment to 232 parties, including OSHA's advisory committees, labor organizations (including the petitioners), trade associations, occupational groups, and members of the ergonomics community (Ex. 2–18). OSHA requested comments on what questions should be presented in the ANPR. OSHA received 47 comments from those parties. In addition, OSHA met with the Chemical Manufacturers Association, Organization Resources Counselors, Inc., and the AFL–CIO and several of its member organizations. OSHA reviewed the comments and submissions received and incorporated relevant suggestions and comments into the ANPR.

On August 3, 1992, OSHA published the ANPR in the **Federal Register** (57 FR 34192), requesting information for consideration in the development of an ergonomics standard. OSHA received 290 comments in response to the ANPR. Those comments have been carefully considered by the Agency in developing the proposed ergonomics program standard.

3. Outreach to Stakeholders

In conjunction with the process of developing the proposed ergonomics rule, OSHA has established various communication and outreach efforts since publication of the ANPR. These efforts were initiated in response to requests by individuals who would be affected by the rule (stakeholders) that they be provided with the opportunity to present their concerns about an ergonomics rule and that they be kept apprised of the efforts OSHA was making in developing a proposed rule. For example, in March and April 1994, OSHA held meetings with industry, labor, professional and research organizations covering general industry, construction, agriculture, healthcare, and the office environment. A list of those attending the meetings and a record of the meetings has been placed in the public record of this rulemaking (Ex. 26–1370). In March, 1995, OSHA provided a copy of the draft proposed ergonomics rule and preamble to these same organizations. Thereafter, during April 1995, OSHA met again with these groups to discuss whether the draft proposed rule had accurately responded to the concerns raised earlier. A summary of the comments has been placed in the public record (Ex. 26–1370).

During 1998, OSHA met with nearly 400 stakeholders to discuss ideas for a proposed standard. The meetings were held in February, July and September of 1998. The first series of meetings was held in Washington, DC and focused on general issues, such as the scope of the standard and what elements of an ergonomics program should be included in a standard. The second series of meetings was held in Kansas City and Atlanta and focused on what elements and activities should be included in an ergonomics program standard. The third set of meetings was held in Washington, DC and emphasized revisions to the elements of the proposal based on previous stakeholder input. A summary of those meetings has been placed on the OSHA web site and in the public docket (Ex. 26-1370). After OSHA released a working draft of the proposed ergonomics standard to members of the Small Business Regulatory Enforcement Fairness Act Panel for review under that Act., the draft was posted on the OSHA web site (February 9, 1999).

4. Small Business Regulatory Enforcement Fairness Act (SBREFA) Panel

In accordance with SBREFA and to gain insight from employers with small businesses, OSHA, the Office of Management and Budget (OMB), and the Small Business Administration (SBA) created a Panel to review and comment on a working draft of the ergonomics program standard. As required by SBREFA, the Panel sought the advice and recommendations of potentially affected Small Entity Representatives (SERs). A total of 21 SERs from a variety of industries participated in the effort. The working draft, supporting materials (a brief summary of a preliminary economic analysis and risk assessment and other materials) were sent to the SERs for their review. On March 24-26, 1999, representatives from OSHA, SBA, and OMB participated in a series of discussions with the SERs to answer questions and receive comments from the SERs. The SERs also provided written comments, which served as the basis of the Panel's final report (Ex. 23). The final SBREFA Panel Report was submitted to the Assistant Secretary on April 30, 1999. The findings and recommendations made by the Panel are addressed in the proposed rule, preamble, and economic analysis (see the discussion in Section VIII, Summary of the Preliminary Economic Analysis and Initial Regulatory Flexibility Analysis).

B. Other OSHA Efforts in Ergonomics

In 1996, OSHA developed a strategy to address ergonomics through a four-pronged program including training, education, and outreach activities; study and analysis of the work-related hazards that lead to MSDs; enforcement; and rulemaking.

1. Training, Education, and Outreach

a. Training. The OSHA ergonomics web page has been an important part of the Agency's education and outreach effort. Other OSHA efforts in training, education and outreach include the following:

• Grants to train workers and employees about hazards and hazard abatement;

• Training courses in ergonomics;

• One day training for nursing home operators in each of five targeted states;

Booklets on ergonomics, ergonomics programs, and computer workstations; and

• Videotapes on ergonomics programs in general industry and specifically in nursing homes.

OSHA has awarded almost \$3 million for 25 grants addressing ergonomics, including lifting hazards in healthcare facilities and hazards in the red meat and poultry industries. These grants have enabled workers and employers to identify ergonomic hazards and implement workplace changes to abate the hazards.

Some grant program highlights follow.

• The United Food and Commercial Workers International Union (UFCW) conducted joint labor-management ergonomics training at a meatpacking plant that resulted in a major effort at the plant to combat cumulative trauma disorders. The program was so successful that management asked the UFCW to conduct the ergonomics training and work with management at some of its other facilities.

• The University of California at Los Angeles (UCLA) and the Service Employees International Union (SEIU) both had grants for preventing lifting injuries in nursing homes. SEIU developed a training program that was used by UCLA to train nursing home workers in California. UCLA also worked with some national back injury prevention programs. At least one of the nursing home chains has replicated the program in other states.

• Mercy Hospital in Des Moines, Iowa, had a grant to prevent lifting injuries in hospitals. It trained over 3,000 hospital workers in Des Moines and surrounding counties. It had a goal of reducing lost work days by 15 percent. The goal was surpassed, and, six months after the training, none of those trained had had a lost workday due to back injury.

• Hunter College in New York City is training ergonomics trainers for the United Paperworkers International Union. The trainers then return to their locals and conduct ergonomics training for union members. As a result of this training, changes are being made at some workplaces. Examples include purchasing new equipment that eliminates or reduces workers' need to bend or twist at the workstation, rotating workers every two hours with a ten-minute break before each rotation, and modifying workstations to reduce worker strain.

b. Education and Outreach. To provide a forum to discuss ergonomic programs and to augment information in the literature with the experience of companies of different sizes and from a variety of industries, OSHA and NIOSH sponsored the first in a series of conferences that brought industry, labor, researchers, and consultants together to discuss what works in reducing MSDs. The 1997 OSHA and NIOSH conference was followed by 11 more regional conferences across the country. OSHA and NIOSH held the second national conference on ergonomics in March of 1999. More than 200 presentations were given at the conferences on how companies have successfully reduced MSDs. Presentations were made by personnel from large and small companies in many different industries.

Other examples of successful ergonomics programs have come from OSHA's Voluntary Protection Program (VPP). The VPP program was established by OSHA to recognize employers whose organizations have exemplary workplace safety health programs. Several sites that have been accepted into VPP have excellent ergonomics programs.

2. Ergonomics Best Practices Conferences

During the period from Sept. 17, 1997 through Sept. 29, 1999, OSHA and its Regional Education Centers cosponsored 11 Ergonomics Best Practices conferences. These Conferences were designed to provide good examples of practical and inexpensive ergonomics interventions implemented by local companies. The concept was that if OSHA and its Regional partners could initiate the development of a network of local employers, contractors, and educators to provide practical information to solve ergonomics problems, it would be assisting employers in providing a workplace for employees that would be "free of recognized health and safety hazards." To date, attendance has exceeded 2,400 participants, including employers, contractors, and employees. Finally, OSHA has made numerous outreach presentations to labor, trade, industry and professional organizations during the development of the proposed rule.

3. Studies and Analyses

Throughout the 1990s and continuing to the present, OSHA staff have monitored the ergonomics literature, developed analyses, and reviewed the work of other Federal and non-Federal agencies and organizations related to ergonomics issues. In some cases, OSHA staff have conducted site visits to observe ergonomics programs at first hand. Much of the information learned through these activities is reflected in the material in this preamble.

The most important reports and studies to appear in the last few years are listed below. OSHA has reviewed each of these documents in detail, and findings from them that are relevant to the discussions in this preamble are referenced in the text. Important recent studies that have supported the conclusion that ergonomic interventions and programs are a successful way to reduce MSDs:

• Elements of Ergonomics Programs, NIOSH, 1998 (Ex. 26–2);

• Musculoskeletal Disorders and Workplace Factors, NIOSH, 1997 (Ex. 26–1);

 Worker Protection: Private Sector Ergonomics Programs Yield Positive Results, GAO 1997 (Ex. 26–5); and

• Work-related Musculoskeletal Disorders, NRC 1998 (Ex. 26–37).

Other reports that support the use of ergonomic interventions in the context of an ergonomics program include:

• ASC Z–365 draft, Control of Cumulative Trauma Disorders, June 1997; and

• Applied Ergonomics, case studies, Volume 2 (case studies from the OSHA/NIOSH conference 1999).

In addition, in 1994, OSHA conducted eight site visits to companies that have implemented ergonomic controls. These site visits were at the invitation of companies in industries including meatpacking, manufacturing, and automotive manufacturing. In conjunction with three of these site visits, OSHA also held "town meetings" with other industry, labor and professional representatives in the geographical area. These meetings allowed OSHA to learn about other ergonomic programs that have been implemented by companies in the same area as well as issues regarding an OSHA ergonomics rule.

4. Enforcement

In the absence of a federal OSHA ergonomics standard, OSHA has addressed ergonomics in the workplace under the authority of section 5(a)(1) of the OSHAct. This section is referred to as the General Duty Clause and requires employers to provide work and a work environment free from recognized hazards that are causing or are likely to cause death or serious physical harm. OSHA has successfully issued over 550 ergonomics citations under the General Duty Clause. Only one case has been decided by the Occupational Safety and Health Review Commission. In the majority of these cases, employers have realized that the implementation of ergonomics programs is in their best interest for the reduction of injuries and illnesses. Examples of companies cited under the General Duty Clause for ergonomics hazards and which then realized a substantial reduction in injuries and illnesses after implementing ergonomics programs include: the Ford Motor Company, Empire Kosher, Sysco Foods, and Kennebec Nursing Home.

When serious physical harm cannot be documented in the work environment but hazards have been identified by OSHA, Compliance Officers both discuss the hazards with the employer during the closing conference of an inspection and write a letter to the employer. These letters are called "ergonomic hazard alert letters." As of June 1, 1999, approximately 260 letters had been sent to employers. Ergonomic hazard alert letters have been sent to employers in approximately 50% of OSHA ergonomic inspections.

Since ergonomic solutions vary from one industry to another, OSHA has provided both general and industryspecific training to compliance officers. There are currently three main ergonomic courses offered to OSHA compliance staff: Introduction to Ergonomics, Ergonomics in Nursing Homes, and Ergonomics Compliance (an advanced ergonomics course). Over 600 compliance staff have been trained in just the past three years. These courses cover three weeks of material.

In addition, OSHA has appointed one Area Office Ergonomic Coordinator and a Regional Ergonomic Coordinator in every region. These coordinators meet monthly to discuss recent case developments and the scientific literature on ergonomics, share knowledge of ergonomic solutions, and ensure that enforcement resources are provided to compliance staff for enforcement. A PhD level, professionally certified ergonomist serves as the National Ergonomics Enforcement Coordinator in OSHA's Directorate of Compliance Programs.

5. Corporate Wide Settlement Agreements

Among the companies that were cited for MSD hazards, 13 companies covering 198 facilities agreed to enter into corporate-wide settlement agreements with OSHA. These agreements were primarily in the meat processing and auto assembly industries, but there were also agreements with telecommunications, textile, warehousing grocery, and paper companies. As part of these settlement agreements, the companies agreed to develop ergonomics programs based on OSHA's Meatpacking Guidelines (Ex. 2–13) and to submit information on the progress of their program.

OSHA held a workshop in March 1999, in which 10 companies described their experience under their settlement agreement and with their ergonomics programs. All the companies that reported results to OSHA showed a substantially lower severity rate for MSDs since implementing their programs (Ex. 26–1420). In addition, most companies reported lower workers' compensation costs, as well as higher productivity and product quality. A report from the March 1999 workshop on corporate wide settlement agreements summarizing the results from 13 companies involved in the agreements has been placed in the docket (Ex. 26–1420). Only 5 of the 13 companies consistently reported the number of MSD cases or MSD case rates. All five companies that reported data on MSD-related lost workdays showed a significant decline in the number of lost workdays. None of the companies that reported severity statistics showed an increase in lost workdays as a result of the ergonomics program.

C. Summary

As this review of OSHA's activities in the last 20 years shows, the Agency has considerable experience in addressing ergonomics issues. OSHA has also used all of the tools authorized by the Act-enforcement, consultation, training and education, compliance assistance, the Voluntary Protection Programs, and issuance of voluntary guidelines-to encourage employers to address musculoskeletal disorders, the single largest occupational safety and health problem in the United States today. These efforts, and the voluntary efforts of employers and employees, have led to a recent 5-year decline in the number of reported lost workday ergonomics injuries. However, in 1997, more than 626,000 such injuries and illnesses were still reported. Promulgation of an ergonomics program standard will add the only tool the Agency has so far not deployed against this hazard—a mandatory standard—to these other OSHA and employer-driven initiatives. Over the first 10 years of the standard's implementation, OSHA predicts that more than 3 million lost workday musculoskeletal disorders will be prevented in general industry. Ergonomics programs can lead directly to improved product quality by reducing errors and rejection rates. In an OSHA survey of more than 3,000 employers, 17 percent of employers with ergonomics programs reported that their programs had improved product quality. In addition, a large number of case studies reported in the literature describe quality improvements. Thus, in addition to better saftey and health for workers, the standard will save employers money, improve product quality, and reduce employee turnover and absenteeism.

III. Pertinent Legal Authority

The purpose of the Occupational Safety and Health Act ("OSH Act"), 29 U.S.C. 651 *et seq.*, is "to assure so far as possible every working man and woman in the nation safe and healthful working conditions and to preserve our human resources." 29 U.S.C. 651(b). To achieve this goal Congress authorized the Secretary of Labor to promulgate and enforce occupational safety and health standards. 29 U.S.C. 655(b) (authorizing promulgation of standards pursuant to notice and comment), 654(b) (requiring employers to comply with OSHA standards).

A safety or health standard is a standard "which requires conditions, or the adoption or use of one or more practices, means, methods, operations, or processes, reasonably necessary or appropriate to provide safe or healthful employment or places of employment." 29 U.S.C. 652(8).

A standard is reasonably necessary or appropriate within the meaning of Section 652(8) if:

• A significant risk of material harm exists in the workplace and the proposed standard would substantially reduce or eliminate that workplace risk;

- It is technologically and economically feasible;
- It is cost effective;

• It is consistent with prior Agency action or supported by a reasoned justification for departing from prior Agency action;

· It is supported by substantial evidence; and

• If this standard is preceded by a national consensus standard, it is better able to effectuate the purposes of the OSH Act than the standard it supersedes.

International Union, UAWv. OSHA (LOTO II), 37 F.3d 665 (D.C. Cir. 1994); 58 FR 16612—16616 (March 30, 1993).

OSHA has generally considered an excess risk of 1 death per 1000 workers over a 45-year working lifetime as clearly representing a significant risk. *Industrial Union Dept.* v. *American Petroleum Institute (Benzene)*, 448 U.S. 607, 646 (1980); *International Union* v. *Pendergrass (Formaldehyde)*, 878 F.2d 389, 393 (D.C. Cir. 1989); *Building and Construction Trades Dept., AFL–CIO* v. *Brock (Asbestos)*, 838 F.2d 1258, 1264–65 (D.C. Cir. 1988).

A standard is technologically feasible if the protective measures it requires already exist, can be brought into existence with available technology, or can be created with technology that can reasonably be expected to be developed. *American Textile Mfrs. Institute* v. *OSHA (Cotton Dust)*, 452 U.S. 490, 513 (1981), *American Iron and Steel Institute* v. *OSHA (Lead II)*, 939 F.2d 975, 980 (D.C. Cir. 1991).

A standard is economically feasible if industry can absorb or pass on the costs of compliance without threatening the industry's long-term profitability or competitive structure. See *Cotton Dust*, 452 U.S. at 530 n. 55; *Lead II*, 939 F.2d at 980.

A standard is cost effective if the protective measures it requires are the least costly of the available alternatives that achieve the same level of protection. *Cotton Dust*, 453 U.S. at 514 n. 32; *International Union*, UAW v. OSHA (LOTO III), 37 F.3d 665, 668 (D.C. Cir. 1994).

All standards must be highly protective. See 58 FR 16612, 16614–15 (March 30, 1993); *LOTO III*, 37 F.3d at 669. However, health standards must also meet the "feasibility mandate" of section 6(b)(5) of the OSH Act, 29 U.S.C. 655(b)(5). Section 6(b)(5) requires OSHA to select "the most protective standard consistent with feasibility" that is needed to reduce significant risk when regulating health hazards. *Cotton Dust*, 452 U.S. at 509.

Section 6(b)(5) also directs OSHA to base health standards on "the best available evidence," including research, demonstrations, and experiments. 29 U.S.C. 655(b)(5). OSHA shall consider "in addition to the attainment of the highest degree of health and safety protection * * * the latest scientific data * * * feasibility and experience gained under this and other health and safety laws." *Id.*

Section 6(b)(7) authorizes OSHA to include among a standard's requirements labeling, monitoring, medical testing and other information gathering and transmittal provisions, as appropriate. 29 U.S.C. 655(b)(7).

Finally, whenever practical, standards shall "be expressed in terms of objective criteria and of the performance desired." *Id.*

IV. Summary and Explanation

Based on the best currently available evidence, OSHA has preliminarily concluded that the requirements of the proposed Ergonomics Program Standard are reasonably necessary and appropriate to provide adequate protection from hazards that are reasonably likely to cause or contribute to work-related musculoskeletal disorders.

In developing this proposed rule, OSHA has carefully considered the large body of scientific articles and studies, as well as other data that OSHA has collected since the initiation of the Agency's ergonomic efforts more than a decade ago. In particular, OSHA has carefully considered the large number of pathophysiological, biomechanical and epidemiologic studies on MSD hazards, including those that were reviewed by NIOSH and NRC/NAS in their comprehensive studies in 1997 and 1998, respectively. Examples of other data OSHA has carefully considered in developing the proposed rule include case studies, papers, and "best practices" about ergonomics programs and controls that have been successfully implemented by a number of establishments.

OSHA also met with more than 400 stakeholders in several informal meetings during the development of the proposed rule, and considered the major points raised by the stakeholders during these meetings. In addition, the proposed rule has undergone the Panel review process required by the Small Business Regulatory Enforcement Fairness Act (SBREFA) 5 U.S.C. Chapter 8. All of the information developed to assist the small entity representatives (SERs) involved in the SBREFA process, the comments of the representatives, and the Panel's report and recommendations to OSHA have been placed in the rulemaking record (Ex. 23). Moreover, in conjunction with the SBREFA process, OSHA released a draft, on the OSHA web page, of the proposed rule and carefully considered stakeholder comments on that draft.

When a final standard is published, OSHA will undertake a number of outreach and compliance assistance activities. These will be particularly beneficial to small businesses. Outreach and compliance assistance activities OSHA intends to make available include:

• Publication of booklets summarizing the standard and providing specific information about different ways in which employers can comply with the standard;

• Development of computer-based materials to help small businesses identify and respond to MSDs and MSD hazards;

• Development of a Small Entity Compliance Guide, as required by SBREFA; and

• Development of a compliance directive that answers compliance-related questions about the standard.

In this summary and explanation for the proposed rule, OSHA has provided a number of examples of practices and controls that the Agency believes will work to reduce MSDs and exposure to MSD hazards. Although these certainly are not the only ways employers could comply with the proposed rule, the discussion provides information that employers can use or adapt for their workplaces. OSHA has used a variety of methods to help stakeholders understand the proposed requirements. For example, the summary and explanation includes a number of tables, exhibits and figures to show data, examples, requirements and ways to comply with the requirements. To make the preamble easier to use, the discussion of each provision of the proposed rule begins with a reprint of that provision from the proposed rule. In addition, the summary and explanation is included at the beginning of the preamble so stakeholders understand what the proposed rule would require when they examine other sections of the preamble, such as the information on the costs and impacts of the proposed rule.

OSHA believes that this proposed ergonomics program standard fulfills a promise President Clinton and Vice-President Gore made in the 1995 National Performance Reveiw document, "The New OSHA: Reinventing Worker Safety and Health." That document promised that OSHA would address the issue of ergonomics by working with business and labor to develop a flexible, plain-language ergonomics standard. The standard being proposed today reflects OSHA's commitment to common-sense rulemaking. 65776

Does This Standard Apply to Me? (§§ 1910.901-1910.904)

The discussion of "Does this standard apply to me?" (*i.e.*, Scope of the proposed ergonomics program rule) is divided into three parts. Part A explains what employers and jobs the proposed standard covers. Part B discusses the definitions of the covered jobs and the other sections related to the Scope of the standard. Part C addresses OSHA's authority to limit the scope of the ergonomics program standard.

A. Industries, Employers and Jobs This Standard Covers

1. How Serious Is the Problem of Work-Related MSDs?

The problem of occupational musculoskeletal disorders (MSDs) is serious and widespread, and the scope of the proposed standard is also broad, so that it will capture a substantial portion of these MSDs. Lost workday MSDs constitute one-third of all job-related injuries and illnesses reported to BLS every year.

a. MSD cases. Since 1993, the first year BLS began reporting data on musculoskeletal disorders, private industry employers have reported more than 620,000 MSDs every year that have been serious enough to result in days away from work for the employee, according to the Bureau of Labor Statistics (BLS). (These MSDs are referred to in this preamble as "lost-workday MSDs" or "LWD MSDs.") MSDs now account for one-third of all reported LWD injuries and illnesses. The total number of reported MSDs, lost-time and non-lost-time MSDs combined, is much higher. The combined total is estimated to be almost three times higher than the number of LWD MSDs. (BLS data indicate that about two-thirds of all injuries and illnesses do not involve days away from work.)

b. Annual MSD rates. In addition, BLS data shows that annual incidence rates for LWD MSDs are high. In 1996, LWD MSD rates were as high as 36.58 per 1,000 full-time employees (FTE) (SIC 45—Transportation by Air). For a number of 2-digit industry sectors, LWD MSD rates exceeded 10 per 1,000 FTE. And only three industry sectors had an annual rate of less than 1 LWD MSD per 1,000 FTE. (A detailed discussion of LWD MSD cases and rates by industry and occupation are presented in the Preliminary Risk Assessment Section VI.)

c. Lifetime MSD rates. The lifetime rates for LWD MSDs are substantially higher. The estimated probability that a worker will experience at least 1 work-related MSD during a working lifetime (45 years) ranges from 24 to 813 per 1,000 FTE, depending on the industry sector. In addition, it is possible for a worker to experience more than one MSD in a working lifetime. There is evidence in the record indicating that many employees working in establishments without an ergonomics program have suffered more than one serious MSD (Exs. 26-23, 26-24, 26-25, 26-26, 26-1263, 26–1370). For example, a number of employees have had multiple surgeries for carpal tunnel syndrome (CTS). The expected number of MSDs that will occur during a working lifetime among 1,000 FTE workers who begin working in an industry at the same time ranges from 24 to 1,646, for various general industry sectors (see Section VII, Significance of Risk).

d. MSD costs. Each year MSDs alone account for about \$15–20 billion in workers' compensation costs, which is roughly \$1 of every \$3 spent for workers' compensation. The average costs for MSD cases are higher than those for other injuries. For example, the average per case costs for carpal tunnel syndrome cases are \$8,070, which is more than double the \$4,000 average per case costs for all other injuries

and illnesses (Exs. 26–43, 26–1286). According to Liberty Mutual Insurance Company, low-back pain is the most prevalent and costly work-related MSD in the nation. Lowback pain MSDs account for 15% of all Liberty Mutual workers' compensation claims and 23% of the costs of these claims (Ex. 26–54).

e. MSDs widespread. Data and other evidence show that the problem of work-related MSDs is widespread. Stakeholders have told OSHA that MSDs and MSD hazards are found in every industry in the nation (Ex. 3–59, 3–183, 3–184, 3–217). And each year employers in every industry report substantial numbers of LWD MSDs. In 1997, more than 626,000 LWD MSDs were reported in private industry, about 567,000 of which were in general industry. (See Section VI, Preliminary Risk Assessment, for a more detailed discussion of the number and rates of MSDs reported to the Bureau of Labor Statistics.)

2. Why and How Is OSHA Limiting the Scope of the Proposed Ergonomics Program Standard?

Although these and other data indicate that the problem of MSDs is serious and widespread, for several reasons OSHA believes it is prudent to proceed with the ergonomics rulemaking in phases. Regulating workplace exposure to MSD hazards presents special problems. In particular, the analysis and control of MSD hazards involves complex issues, because most often several ergonomic risk factors combine to create an MSD hazard, and these risk factors occur in many different combinations. The multi-factoral nature of MSD hazards also makes the development of a rule to address these hazards more complex, because it requires more Agency resources for the rulemaking, for additional analyses, and for materials for effective outreach and training.

OSHA applied two general principles in determining the scope of the first phase of the Ergonomics Program Standard. OSHA decided to focus on those areas where: (1) The problems are severe, and (2) the solutions are well-understood.

These principles are consistent with statutory factors governing OSHA rulemakings, including the criteria in section 6(g) of the OSH Act that OSHA must consider when setting rulemaking priorities. 29 U.S.C. 655(g). They are also consistent with the feasibility and substantial evidence requirements in the OSH Act. 29 U.S.C. 655(b)(5).

Applying these principles, OSHA made two basic decisions on the scope of the first phase of the Ergonomics Program Standard. OSHA first decided to limit the proposed standard to general industry because that is where the Agency has the most data and evidence on ergonomics solutions. And OSHA decided to focus on three areas within general industry where the problem is likely to be severe.

a. General industry. The vast majority of the large body of evidence and data showing that ergonomics programs and control interventions are successful in reducing MSDs pertains to general industry. (Exs. 26–1, 26–37). For example, the vast majority of studies reviewed in the NIOSH and NRC/NAS reports pertain to general industry. Almost all of the studies on the effectiveness of ergonomics programs and control interventions focused on general industry (see Section VI, Preliminary Risk Assessment). The vast majority of the success stories OSHA has gathered on the accomplishments of employers with ergonomics programs pertain to general industry employers. (See discussion of Job Hazard Analysis and Control below in this section, and the Preliminary Economic Analysis, for control scenarios and success stories.) Evidence on ergonomic solutions from OSHA's own experience dealing with MSD hazards is also primarily derived from general industry. For example, all of OSHA's ergonomics enforcement experience under the General Duty Clause is in general industry. This includes more than 550 uncontested cases and 13 corporate settlement agreements covering 198 facilities.

Information about ergonomic solutions that OSHA has derived from the hundreds of ergonomics consultations the Agency pertains primarily to general industry. OSHA's ergonomics guidance and outreach efforts have been directed to general industry because most of the data and information are there. For example, the ergonomics program management guidelines OSHA published in 1990 focused on the red meat industry (Ex. 26–3). OSHA's other major ergonomics initiative targeted the nursing homes industry, a service industry within the general industry sector.

OSHA recognizes that MSD problems are also serious in the construction, maritime and agricultural industries. In 1996 alone, employers in these industries reported more than 60,000 LWD MSD. In the Construction—Special Trades industry sector (SIC 17), more than 35,000 LWD MSDs were reported, and the incidence rate was 11.57 per 1,000 FTE. OSHA intends to conduct rulemaking for those sectors at a later date. However, at this time the Agency has less welldeveloped data on ergonomics solutions in the construction, maritime and agriculture industries, and these industries have unique characteristics that warrant separate rulemakings. (Part C discusses the characteristics in those industries.)

b. Covered jobs. Within general industry, OSHA is applying the proposed rule to the following three areas where the problem is especially likely to be severe:

- Manufacturing production jobs;
- Manual handling jobs requiring forceful exertions; and

• Jobs where "OSHA recordable" MSDs meeting the screening criteria are reported.

Manufacturing and manual handling jobs. Data and other evidence in the record indicate that in these jobs MSD hazards are especially likely to be present. (In the proposed rule MSD hazards are defined as "physical work activities and/or physical work conditions in which risk factors are present, that are reasonably likely to cause or contribute to a covered MSD."). BLS data and evidence in the record indicate that there is a heavy concentration of reported MSDs and MSD hazards in manual handling and manufacturing jobs. These jobs account for about 60% of all reported MSDs that are severe enough to have resulted in days away from work, even though manufacturing and manual handling jobs employ less than 28% of the general industry workforce, according to BLS.

For many occupations involving manufacturing or manual handling, MSD rates are high. In 1996, LWD MSD rates for occupations involving manufacturing and manual handling were as high as 30.4 and 42.4 per 1,000 FTE, respectively. For example, among nursing aides, orderlies and attendants, the LWD MSD rate was 31.6 per 1,000, and about 58,400 cases were reported. (For the entire health services industry sector, which involves a variety of patient handling tasks, more than 103,000 LWD MSDs were reported, or almost 15% of all private industry cases.)

The fact that manufacturing production and manual handling jobs account for the largest share of workers' compensation costs is another indication that there is likely to be a high concentration of MSD hazards in those jobs. MSDs of the back are one of the most costly workplace injuries and account for a very large percentage of permanent occupational disability cases and costs. As mentioned above, according to Liberty Mutual Insurance Company (1988, Ex. 26–54), MSDs of the back are the most prevalent and costly work-related MSD in the nation.

Other general industry jobs in which covered MSDs occur. In general industry jobs other than manufacturing and manual handling, exposure to MSD hazards is more variable, depending on particular work activities and conditions. There are, however, a very large number of MSDs reported outside manufacturing and manual handling jobs. An employer's report of a work-related MSD that is serious enough to result in work restrictions, days away from work or medical treatment, is a logical indicator that MSD hazards are likely to be present in a job. OSHA is therefore extending coverage to jobs in which covered MSDs occur. This scope of coverage will reach jobs in which MSD hazards are likely to be present while excluding other jobs unless and until a covered MSD occurs in them.

Evidence of the severity of the MSD problem outside of manufacturing and manual handling includes the following. In 1996, about 230,000 LWD MSDs were reported in jobs other than manufacturing and manual handling. The annual LWD MSD rates that year exceeded 1 per 1,000 in all but three general industry sectors that typically do not involve manufacturing or manual handling jobs.

A significant percentage of carpal tunnel syndrome (CTS) cases, the type of MSD generally requiring the most extensive recovery time, is found in jobs other than manufacturing or manual handling. In 1996, CTS cases resulted in the highest median number of days away from work for any injury or illness: 25 days for CTS compared to 5 days for all injuries and illnesses combined. That year, more than 57% of lost-workday CTS cases involved more than 20 days away from work, and more than 42% of all lost-workday CTS cases involved more than 30 days away from work. For amputations and fractures, 32% and 36% of cases, respectively, involved more than 30 days away from work.

In conclusion, although the proposed rule applies to only three categories within general industry, it will capture those jobs in which 90% of LWD MSDs have been reported in recent years in private industry. And because there are so many well-recognized ergonomic solutions to MSD problems in general industry, OSHA believes the proposed standard should substantially reduce MSD hazards as well as the number and severity of work-related MSDs in covered industries. OSHA requests comment on the scope of the proposed rule, particularly on whether and to what extent the scope of the rule should be expanded or reduced.

B. Definitions of Manufacturing Jobs, Manual Handling Jobs and Jobs With MSDs and Explanation of Other Scope Sections

Part B discusses the Scope sections of the proposed rule. The first section explains the definitions of the jobs the proposed rule covers: manufacturing jobs, manual handling jobs, and jobs with covered MSDs. The second section discusses the other sections of the Scope of the proposed rule (§§ 1910.901–1910.904).

1. Definitions of Covered Jobs

The proposed rule is job-based, and the scope of the proposed rule is defined in terms of jobs: manufacturing jobs, manual handling jobs, and jobs in which an employee has experienced a covered MSD. The proposed rule applies to employers who have any of these jobs, but only to the extent that their workplaces have such jobs. Where employers do not have manual handling or manufacturing jobs that have given rise to a covered MSD, the Ergonomics Program Standard would not apply at all.

a. Why is OSHA using a job-based approach for defining the scope of the proposed rule? OSHA is proposing a jobbased approach for defining the scope and application of the ergonomics standard because this approach focuses on areas where MSD hazards are likely to be present, is relatively easy to apply, and appears to be more cost-effective than other approaches. OSHA believes employers should be able to determine whether the standard applies to them without having to do a job hazard analysis for all jobs in their workplace. In addition, the three job categories addressed by the scope should include most jobs in which MSD hazards are present.

Easy to apply. The three job categories OSHA is proposing to cover should help employers quickly focus on the areas where they need to be looking for ergonomic problems. Employers should know whether they have manufacturing production jobs or jobs where employees are regularly handling heavy loads. In addition, it should not be difficult for employers to determine whether they have OSHA recordable MSDs, since most of them are already familiar with recording work-related illnesses and injuries in order to comply with the OSHA recordkeeping rule, 29 CFR Part 1904. Even employers who do not keep OSHA 200 logs should not have difficulty identifying whether any of their employees has been injured to the extent that they require medical treatment, restricted work, transfer to an alternative duty job, or time away from work to recuperate.

"**Proxy**" for MSD hazards. These three job categories are appropriate because each is an accurate and reasonable proxy for an increased risk of exposure to ergonomic hazards that are reasonably likely to cause or contribute to serious physical harm, that is, to a covered MSD. For example, manufacturing production jobs frequently involve repetition of the same task throughout the workday, without much variation. A large body of evidence, which is discussed in greater detail in the Health Effects section (Section V), shows that employees who have frequent and/or prolonged exposure to highly repetitive motions (particularly when they are carried out in combination with high force and/or awkward postures) have a much higher risk of developing an MSD as compared to employees with lower levels of exposure (See e.g., NIOSH, 1997, Ex. 26-1; Bernard, 1993, Ex. 26-439; Higgs et al. 1992, Ex. 26-1232; Burt et al. 1990, Ex. 26-698; deKrom et al. 1990, Ex. 26-41; Silverstein et al. 1987, Ex. 26-34; Armstrong et al. 1987, Ex. 26-48). The high incidence rates in manufacturing production occupations confirm this. OSHA is not saying that all manufacturing jobs present MSD hazards. OSHA is saying that manufacturing jobs present an increased risk of such hazards, and it is therefore logical to cover them in the proposed standard.

The same is true for manual handling jobs. Manual handling jobs typically involve regular lifting of heavy loads. A large body of evidence shows that doing forceful exertions repeatedly or for a prolonged period of time significantly increases the risk of developing an MSD of the back (*See e.g.*, NIOSH, 1997, Ex. 26–1; Holmstrom *et al.*, 1992, Ex. 26–36; Punnett *et al.*, 1991, Ex. 26–36; Liles *et al.*, 1984, Ex. 26–33). Occupations and industries where these hazards are present have very high LWD MSD rates and a large number of cases. As mentioned above, in 1996, nurses aides, orderlies and health care attendants, who spend much of their time doing patient lifting tasks, had an annual LWD

MSD rate of 31.6 per 1,000 FTE, and the health services industry alone accounted for almost 15% of all LWD MSD cases. Finally, the report of an MSD that is serious enough to warrant recording on the OSHA 200 log is a logical indicator that MSD hazards may be present, especially since assessing the work-relatedness of the MSD for the purposes of this standard involves a determination by the employer about whether the MSD has a connection to the activities and conditions of the job.

More practical and less-burdensome. Although not a perfect indicator of the presence of MSD hazards, reliance on the these job categories to determine the scope of the proposed standard is more practical than other approaches. Using this approach, employers do not have to do a job hazard analysis of their facility or use a checklist to screen all of their jobs, and do not have to measure the total weights lifted by an employee or the number of repetitions made, to determine whether the standard applies to them. Thus, the job-based approach does not require employers to spend much time and resources reviewing the standard to determine whether they are covered or reviewing jobs where no hazard exists. OSHA believes that determining in the first instance whether the standard applies should require nothing more of employers than a common sense determination as to whether they have manufacturing productions jobs, forceful manual handling jobs, or jobs with OSHA recordable MSDs. OSHA anticipates that employers should be able to make this determination based on existing knowledge rather than on formal job analysis.

OSHA agrees with stakeholder and SBREFA Panel comments to the effect that the scope should be easy to understand. Accordingly, to help employers understand the scope of the rulemaking, the definitions of manufacturing and manual handling jobs include examples of jobs that would typically be included in and excluded from the definition (see § 1910.945).

b. What about other methods for defining scope? OSHA believes the job-based approach is superior to other ways of defining coverage, because, on balance, it is the most accurate of the cost-effective approaches to reducing MSD hazards. OSHA presents alternative approaches below and requests comment on this issue.

Preliminary job hazard analysis. OSHA considered requiring all general industry employers to do an initial job hazard analysis for all jobs in the workplace to identify those jobs where MSD hazards are present. That approach is similar to the approach OSHA uses in other health standards. In those standards, employers make an initial assessment about the presence of hazardous substances in the workplace (i.e., "Do I have operations that involve formaldehyde in my workplace?"). Requiring a preliminary job hazard analysis to screen for ergonomic hazards is analogous to this initial assessment for toxic substances. Although conducting a preliminary analysis is the most thorough and accurate way to initially determine whether MSD hazards are present, it is more resource-intensive for employers. To the extent that doing an initial job hazard analysis would require employers to expend considerable resources and efforts where no MSD hazards are present, it would not be cost-effective. In contrast, the practical design of the proposed job-based approach allows employers to make common sense determinations about whether the proposed rule applies, rather than requiring that the determination be based on a formal job hazard analysis. At the same time, since evidence in the record shows that MSD hazards are likely to be present in these jobs and that these three categories account for such a large proportion of all

reported MSDs, using the three job categories is a reasonably accurate approach.

Specification. OSHA also could have used a specification approach in the proposed rule, defining coverage by specific measurements such as weight limits, number of repetitions, or number of hours performing a certain job or task demand. A number of studies have identified exposure-response relationships in particular circumstances (Holmstrom *et al.* 1992, Ex. 26–36; Punnett *et al.* 1991, Ex. 26–39; de Krom *et al.* 1990, Ex. 26–41; Liles *et. al.* 1984, Ex. 26–33), and a number of models exist for equating safe levels of exposure (*e.g.*, NIOSH Lifting Index, Ex. 26–572; Snook "Push-Pull" tables, Ex. 26–1008).

Specification approaches, however, are more likely to be overinclusive or underinclusive. See *International Union*, *UAW* v. *OSHA (LOTO II)*, 37 F.3d 665 (D.C. Cir. 1994). For example, if the proposed rule were to cover any task that required lifting a certain weight (*e.g.*, more than 40 pounds), the proposed rule might not cover a number of very hazardous lifting tasks in which MSDs are reasonably likely to occur. This is because the weight limit might not adequately consider the impact of other factors on the force required to complete a lift. To illustrate, a task requiring an employee to lift 40 pounds may be safe if twisting, bending or reaching is not involved, but it could be unsafe if long horizontal reaches or bending is required.

On the other hand, a proposed rule that defined coverage in terms of a weight limit that takes other ergonomic risk factors into account could be overinclusive because the recommended lift weight could vary greatly with each lifting task. For example, a lifting task that does not involve any risk factors other than force would be treated the same as a lift involving many risk factors. However, to expand a specification approach to make it more precise (*i.e.*, so that it was not underinclusive or overinclusive) would necessarily make the approach more complex. It would require employers to determine what risk factors are present in order to determine their impact on the weight limit, and thus would essentially require a basic job hazard analysis simply to make a decision about whether they are subject to the rule.

Checklist. OSHA could also have used a checklist approach for defining coverage under the proposed ergonomics standard. A simple checklist has advantages: it can be administered by a person with limited training and is simple and fast to administer. However, some checklists are not designed to capture complex situations and thus might be underinclusive. For example, a simple checklist that omits questions that are important to a particular job might erroneously exclude a hazardous job or treat it as no more hazardous than another job. On the other hand, making a checklist more thorough and accurate would make it harder to use and more costly and complex.

Industry. Finally, OSHA could have defined the coverage of the standard purely by industry (*i.e.*, industries with the highest MSD rates), as some stakeholders have recommended. For several reasons, however, OSHA believes that this approach would not be as accurate as the proposed approach in focusing the standard on areas where the problem is severe. Regardless of the industry in which employees work, they face a significant risk of material harm when they are exposed to physical work activities and conditions that are reasonably likely to cause or contribute to a covered MSD. For example, in an industry where manual handling is rarely performed or is restricted to a small group of employees, the overall incidence rate for the industry is likely to be low. But even if the overall industry

incidence rate is low, those employees who do perform manual handling and are exposed to MSD hazards are at significant risk of material health impairment. Conversely, an industry-based approach would result in low-hazard jobs in a covered industry being included, while employees performing identical jobs in other industries would be excluded. Defining coverage by industry, therefore, would make the standard both underinclusive and overinclusive.

In addition, using industry incidence rates is not necessarily an accurate measure of the prevalence of MSD hazards. For example, even where large numbers of MSDs are reported in an industry, the rate may still be low because the industry employs so many workers, some of whom are not exposed to the same degree to MSD hazards. In part, this is due to the fact that available industry classifications were established for purposes other than occupational safety and health analysis. Therefore, the courts recognized that such classifications "appear essentially irrelevant" to the task of regulating hazards. *LOTO II*, 37 F.3rd at 670.

In the remainder of this discussion, OSHA will describe the specific provisions of the proposed standard that deal with Scope.

c. *Manufacturing jobs.* Section 1910.901 Does this standard apply to me?

This standard applies to employers in general industry whose employees work in manufacturing jobs or manual handling jobs, or report musculoskeletal disorders (''MSDs'') that meet the criteria of this standard. This standard applies to the following jobs:

(a) Manufacturing jobs. Manufacturing jobs are production jobs in which employees perform the physical work activities of producing a product and in which these activities make up a significant amount of their worktime;

There are many kinds of jobs in manufacturing firms (*e.g.*, production, professional and technical, maintenance, repair, sales, etc.), some of which do not have exposure to MSD hazards. The proposed rule focuses on manufacturing jobs involving the physical work activities of production because these jobs present an increased risk of MSD hazards.

Production jobs. The manufacturing jobs the proposed rule covers are production jobs in manufacturing, those that directly involve production work tasks; they are the hands on jobs of processing, assembling, or fabricating finished or semi-finished products (durable and non-durable). Production work involves the range of tasks from handling raw materials or components through packaging the final product to leave the production facility. Manufacturing production jobs are frequently referred to as assembly line, production line, paced work, piecework, or factory jobs.

Evidence in the record indicates that MSDs reported in manufacturing are heavily concentrated in production jobs. All of the manufacturing occupations, as defined by the BLS, with high LWD MSD rates are production jobs. In 1996, for instance, the manufacturing jobs with the highest LWD MSD rates were the following production occupations:

- Machine feeders and offbearers 34.6 per 1,000 FTE
- Punching and stamping ma- 30.4 per 1,000 FTE chine operators
 - Sawing machine operators 18.9 per 1,000 FTE
- Furnace, kiln, oven operators 18.0 per 1,000 FTE (except food)
- Grinding, abrading, polishing 17.9 per 1,000 FTE machine operators
- Assemblers 16.2 per 1,000 FTE

The rate for each of these manufacturing production occupations substantially exceeded and in some cases was 5 times as high as the rate for all manufacturing injuries and illnesses combined (10.3 per 1,000 FTE). These rates were also more than 4 times higher than the LWD rate for all injuries and illnesses combined (2.5 per 1,000 FTE).

MSDs reported in manufacturing are heavily concentrated in production jobs because these are the jobs that are likely to involve significant exposure to the combinations of ergonomic risk factors that are associated with significantly elevated risks of harm. Studies show that production work tasks, which frequently involve highly repetitive tasks and are often combined with high force and awkward postures, are the jobs in manufacturing that are most closely associated with significantly-elevated risks of harm (See *e.g.*, NIOSH, 1997, Ex. 26–1; Bernard *et al.* 1993, Ex. 26–439; Higgs *et al.* 1992, Ex. 26–1232; Silverstein *et al.* 1987, Ex. 26–34; Armstrong *et al.* 1987, Ex. 26–48).

Duration. The manufacturing production jobs that the proposed standard covers are those in which employees perform production tasks for a "significant amount" of their worktime. In general, significant amount means that performing production tasks is a key or characteristic element of the employee's job. It will probably be obvious that employees are performing production tasks for a significant amount of their worktime. The purpose of the significant amount of the worktime aspect of the definition of manufacturing jobs is to reinforce that the definition is intended to include jobs in which production work is characteristic of the job, while excluding jobs in which an employer might, on rare occasions, perform production tasks. This is illustrated by the examples of jobs that are and are not typically included in the definition (see discussion of § 1910.945).

Evidence in the record, including that discussed in the Health Effects section (Section V), indicates that MSD hazards may be present where production work is performed for a significant amount of time. Job tasks that require the use of the same muscles or motions for long periods of time increase the likelihood of both localized and general fatigue. In general, the longer the period of continuous exertion, the longer the recovery or rest time required (NIOSH, 1997, Ex. 26–1). Studies show that one of the biggest contributors to the occurrence of MSDs in manufacturing production jobs is lack of adequate recovery time (Exs. 26–1, 26–1275). Inadequate recovery time may be the result of the length of time work tasks are performed (deKrom *et al.* 1990, Ex. 26–102), or the frequency with which job cycles are performed.

For example, the risk of developing carpal tunnel syndrome (CTS) increases steadily with increases in daily exposure to flexed or extended wrist postures (deKrom *et al.* 1990. Ex. 26–102). The odds ratio for wrist disorders for a group of employees exposed to flexed wrist postures between 8–19 hours a week (*i.e.*, an average of 1 to <4 hours per day) was 3, while that for employees exposed to these postures for between 20–40 hours a week (*i.e.*, an average of 4 to 10 hours per day) was 9 (deKrom *et al.* 1990, Ex. 26–102).

Other studies reach the same general conclusions. Researchers who reviewed the literature found that exposure to a combination of repetitive motions and either high forces, awkward postures or vibrating tools, or to various combinations of risk factors, for more than 4 hours a day puts workers at high risk of developing MSDs (Exs. 26–1163, 26–1352). (The relationship between duration of exposure to repetitive tasks and the occurrence of MSDs is discussed in greater detail in the Section V, Health Effects, of this preamble.) Although adverse effects have been reported following extremely high levels of exposure for very short durations (Hagberg, 1981, Ex. 26-955), studies show that exposure to workplace risk factors for less than 2 hours normally permits sufficient recovery time for the muscles, nerves and tendons in most workers to prevent chronic adverse health effects (Punnett et al., 1991, Ex. 26-39; Punnet, 1998, Ex. 26-38)).

To clarify further the definition of manufacturing job, the proposed rule includes a list of examples of jobs that typically are included in and excluded from the proposed definition. This list is intended to be a practical guide about the kinds of jobs that OSHA intends to include as manufacturing production jobs. Table IV–1 includes this list:

EXAMPLES OF JOBS THAT TYPICALLY ARE MANUFAC-	EXAMPLES OF JOBS THAT TYPICALLY ARE NOT MANU-
TURING JOBS	FACTURING JOBS
 Assembly line jobs producing: Products (durable and non-durable) Subassemblies Components and parts Paced assembly jobs (assembling and disassembling) Piecework assembly jobs (assembling and disassembling) and other time critical assembly jobs Product inspection jobs (<i>e.g.</i>, testers, weighers) Meat, poultry, and fish cutting and packing Machine operation Machine loading/unloading Apparel manufacturing jobs Food preparation assembly line jobs Cabinetmaking Tire building 	 Administrative jobs Clerical jobs Supervisory/managerial jobs that do not involve production work Warehouse jobs in manufacturing facilities Technical and professional jobs Analysts and programmers Sales and marketing Procurement/purchasing jobs Customer service jobs Mail room jobs Security guards Cafeteria jobs Grounds keeping jobs (<i>e.g.</i>, gardeners) Jobs in power plant in manufacturing facility Janitorial Maintenance Logging jobs Production of food products (<i>e.g.</i>, bakery, candy and other confectionary products) primarily for direct sale on the premises to household customers

Table IV–1

d. Manual handling jobs.

(b) Manual handling jobs. Manual handling jobs are jobs in which employees perform forceful lifting/lowering, pushing/pulling, or carrying. Manual handling jobs include only those jobs in which forceful manual handling is a core element of the employee's job;

Note: Although each manufacturing and manual handling job must be considered on the basis of its actual physical work activities and conditions, the definitions section of this standard (§ 1910.945) includes a list of jobs that are typically included in and excluded from these definitions.

The second group of jobs OSHA is proposing to cover are manual handling jobs. Manual handling is the forceful movement (*i.e.*, lifting, lowering, pushing, pulling, carrying) of materials, equipment, objects, people or animals. The movement may be done by hand, as in lifting an object or pushing hand carts or pallets. The movement can also be done with the help of automated equipment or aids, such as forklift trucks, storage and retrieval systems, conveyors, and mechanical lift devices; such assisted handling would be considered manual handling as long as the movement still required forceful exertions by the employee.

The vast majority of MSDs reported in manual handling jobs are back disorders (*i.e.*, overexertions). For example, the jobs with the highest rate of time-loss injuries due to overexertion are those in nursing and personal care facilities, where employees are required to do frequent patient handling and lifting. Manual handling tasks are also associated with back pain in 25–70% of all worker's compensation claims (Snook and Ciriello, 1991, Ex. 26–1008; Cust *et al.*, 1972, Ex. 26–1194). There is also strong and consistent evidence that MSDs of the lower back are associated with work-related lifting and forceful exertions (see Section V below).

Most employees handle and move objects occasionally at the workplace. A number of stakeholders have expressed concern that the ergonomics standard would apply to any lifting, lowering, pushing, pulling or carrying tasks (collectively referred to as lifting) that employees do. That is not OSHA's intention, and the proposed definition of manual handling jobs clarifies that. Table IV–2 contains the examples of jobs from the definition that typically would be included in and excluded from the proposed rule:

Forceful lifting. Manual handling jobs are defined to include only those jobs that require forceful manual handling tasks. Force is the mechanical effort required to carry out a specific movement (NIOSH Elements of Ergonomics Programs, 1997, Ex. 26–2). Forceful exertions place higher loads on the muscles, tendons, ligaments, and joints (NIOSH 1997, Ex. 26–1; see also section V, Health Effects, of this preamble. Increasing the force required to lift a load also means increasing body demands (*i.e.*, greater muscle exertion is necessary to sustain the increased effort), and imposing greater compressive forces on the spine (Marras *et al.* 1995). As force increases, muscles fatigue more quickly. Prolonged or recurrent exertions of this type can also lead to MSDs where there is not adequate time for rest or recovery (NIOSH 1997, Ex. 26–1).

Studies indicate employees who perform forceful manual handling tasks face a significant risk of developing an MSD (See Health Effects, Chapter V). The majority of epidemiologic studies (13 of 18 studies) in the 1997 NIOSH review show that odds ratios are higher—in the range of 5.2 to 11—for employees who have high exposure to force and lifting. (These results are consistent with biomechanical and other laboratory evidence regarding the effects of lifting and dynamic motion on back tissues.) NIOSH also found that the high odds ratios for employees with high exposure were "unlikely to be caused by confounding or other effects of lifestyle covariates" (NIOSH 1997, Ex. 26–1).

EXAMPLES OF JOBS THAT TYPICALLY ARE MANUAL	EXAMPLES OF JOBS/TASKS THAT TYPICALLY ARE NOT
HANDLING JOBS	MANUAL HANDLING JOBS
 Patient handling jobs (<i>e.g.</i>, nurses aides, orderlies, nurse assistants) Package sorting, handling and delivering Hand packing and packaging Baggage handling (<i>e.g.</i>, porters, airline baggage handlers, airline check-in) Warehouse manual picking and placing Beverage delivering and handling Stock handling and bagging Grocery store bagging Grocery store stocking Garbage collecting 	 Administrative jobs Clerical jobs Supervisory/managerial jobs that do not involve manual handling tasks or work Technical and professional jobs Jobs involving unexpected manual handling Lifting object or person in emergency situation (<i>e.g.</i>, lifting or carrying injured co-worker) Jobs involving manual handling that is so infrequent it does not occur on any predictable basis (<i>e.g.</i>, filling in on a job due to unexpected circumstances, replacing empty water bottle, lifting of box of copier paper) Jobs involving manual handling that is done only on an infrequent "as needed" basis (<i>e.g.</i>, assisting with delivery of large or heavy package, filling in once for an absent employee) Jobs involving minor manual handling that is incidental to the job (<i>e.g.</i>, carrying briefcase to meeting, carrying bag-gage on work travel)

Table IV–2

Core element. Manual handling jobs are jobs in which manual handling tasks are a core element of the employee's job. A core element of a job refers to the tasks or physical work activities that are a key function of a job. Manual handling tasks may be a core element because they are a basic or essential function of a job. They may be a core element because they are frequently repeated or performed for a period of time. The following are examples of jobs in which manual handling would typically be considered a core element:

• Jobs where the basic purpose is to lift loads. These types of jobs include furniture moving, package and product delivery, and airline baggage handling;

• Jobs where lifting or pushing/pulling is an essential function of the job. Patient lifting, for example, is an essential element of nurse aide or health aide jobs and pushing is an essential element for orderlies;

 Jobs where manual handling is a regular element of the job cycle. These types of jobs typically include bringing supplies to a production workstation, loading machines for processing, and moving partially assembled products to the next workstation or onto or off a conveyor;

 Jobs where forceful exertions comprise a significant amount of the employee's work time. These jobs typically include warehousing, stocking and garbage collection;

• Jobs where employees end up doing manual handling on a routine or regular basis even if manual handing is not included in their job description. These jobs typically include unloading supplies or products that are delivered on a regular basis.

Including the concept of core element in the definition of covered manual handling jobs serves several purposes. First, it helps to ensure that employer attention is focused on those manual handling jobs for which data indicate that MSD hazards are most likely to be present: manual handling jobs with high MSD rates and numbers of cases. Studies indicate that manual handling jobs in which employees do forceful exertions repeatedly or for an appreciable period of time are associated with elevated risks of harm. For example, studies show a positive association between duration of exposure to workplace risk factors during manual handling and back pain (Wild 1995, Exs. 26–1104, 26–1105, 26–1106; Liles *et al.* 1984, Ex. 26–33). Studies also show that odds ratios for back MSDs increase significantly as daily duration of exposure to forceful manual handling increases (Holmstrom *et al.* 1992, Ex. 26–36; Punnett *et al.* 1991, Ex. 26–39; Liles *et al.* 1984, Ex. 26–33). Other studies indicate that the rate and duration of continuous lifting significantly reduces the worker's lifting capacity, making the worker more susceptible to MSDs associated with lifting (Snook and Ciriello, 1991, Ex. 26–1008).

Second, OSHA used core element rather than a duration component because, while duration and frequency play a role in determining whether the manual handling job imposes a risk of harm, studies show that employees can be at risk of developing an MSD at relatively short durations of lifting if the tasks involve extreme force (Hagberg 1981, Ex. 26–955) (see Section V of the preamble).

Finally, core element is a reasonable, shorthand way to inform employers that OSHA does not intend to cover manual handling that is so isolated or so incidental to the job that it is not reasonably likely to lead to an MSD. These types of jobs are not associated with high numbers or rates of MSDs.

OSHA requests information and comments about whether the Ergonomics Program Standard should include manual handling jobs. If so, how should manual handling jobs be defined? Should the definition use a flexible approach or be based on quantitative methods such as the NIOSH Lifting Equation?

c. Jobs with MSDs.

(c) Jobs with a musculoskeletal disorder. Jobs with an MSD are those jobs in which an employee reports an MSD that meets all of these criteria:

(1) The MSD is reported after [the effective date];

(2) The MSD is an *OSHA recordable MSD*, or one that would be recordable if you were required to keep OSHA injury and illness records; and

(3) The MSD also meets the screening criteria in §1910.902.

Note to § 1910.901(c): In this standard, the term covered MSD refers to a musculoskeletal disorder that meets the requirements of this section.

The final group of jobs this standard proposes to cover are those in which an employee reports a musculoskeletal disorder (MSD).

What is an MSD? Musculoskeletal disorders are injuries or disorders of the:

- Muscles
- Tendons
- Joints
- Spinal discs
- Nerves
- Ligaments
- Cartilage

MSDs develop as a result of repeated exposure to ergonomic risk factors. The proposed rule covers the following ergonomics risk factors:

- Force (including dynamic motions)
- Repetition
- Awkward or static postures
- Contact stress
- Vibration
- Cold temperatures

MSDs covered by the proposed standard do not include injuries to muscles, nerves, tendons, ligaments, or other musculoskeletal tissues that are caused by accidents such as slips, trips, falls, being struck by objects, or other similar accidents.

Table IV–3 contains examples of MSDs that may develop as a result of exposure to the ergonomic risk factors the proposed rule covers:

Table IV–3

EXAMPLES OF MUSCULOSKELETAL DISORDERS THE ERGONOMICS PROGRAM STANDARD WOULD COVER IF CONDITIONS OF THE STANDARD ARE MET

- Carpal tunnel syndrome
- Epicondylitis
- Herniated spinal discs
- Tarsal tunnel syndrome
- Raynaud's phenomenon
- Sciatica
- Ganglion cyst
- Tendinitis
- Rotator cuff tendinitis
- DeQuervain's disease
- Carpet layers knee
- Trigger finger
- Low back pain

The presence of MSD signs and/or symptoms is usually the first indication that an employee may be developing an MSD. The proposed rule defines both terms.

MSD signs are objective physical findings that an employee may be developing an MSD.

MSD symptoms, on the other hand, are physical indications that an employee may be developing an MSD.

Symptoms can vary in severity, depending on the amount of exposure to MSD hazards. Often symptoms appear gradually, for example, as muscle fatigue or pain at work that disappears during rest. Usually symptoms become more severe as exposure continues. For example, tingling in the fingers that formerly occurred only when the employee was doing a repetitive task subsequently continues even when the employee is off work or at rest. If the employee continues to be exposed, symptoms may increase to the point that they interfere with performing the job. For example, as exposure continues the employee's grip strength (e.g., ability to hold or grip an object or exert pressure with the hand) may decrease to the point where the employee has difficulty holding tools or gripping objects. Finally, pain may become so severe that the employee is unable to perform physical work activities). Table IV-4 includes examples of MSD signs and symptoms that OSHA is proposing to cover in this standard:

Table IV-4

EXAMPLES OF MSD SIGNS AND SYMPTOMS

MSD SIGNS	MSD SYMPTOMS
 Deformity Decreased grip strength Decreased range of motion Loss of function 	 Numbness Tingling Pain Burning Stiffness Cramping

What MSDs does this standard cover? The proposed rule does not cover all MSDs, and thus a report of an MSD would not automatically require the employer to set up an ergonomics program or to provide MSD management. The proposed rule only covers those MSDs that meet all of the following requirements:

- They are "OSHA recordable" MSDs, and
- They are reported after the effective date of the standard, and

• They meet the screening criteria in § 1910.902 (*i.e.*, physical work activities and/or conditions are reasonably likely to cause the type of MSD reported and are a core element of the job and/or make up a significant amount of the employee's worktime).

OSHA recordable MSDs are those that meet the recording criteria of the OSHA recordkeeping rule, 29 CFR Part 1904. These MSDs must be recorded on the OSHA injury and illness logs, or are MSDs that would have to be recorded if the employer were obligated to keep such logs.

The OSHA recordkeeping rule does not require that every MSD be recorded.

The OSHA Meatpacking Guidelines explain what MSDs employers must record under the recordkeeping rule. A recordable MSD is a work-related MSD that results in one or more of the following:

- A diagnosis of an MSD by a HCP; or
- At least one positive physical finding, or
- An MSD symptom plus:
 - Medical treatment,
 - Restricted duty,
 - One or more lost work days, or
 - Transfer/rotation to another job.

Positive physical finding. A positive physical finding is a report of any of the MSD signs listed above that is observable

by the employer and/or HCP. It is also a positive result on a medical test (*i.e.*, Finkelstein's, Phalen's or Tinel's test) conducted by an HCP. Because a positive physical finding is able to be observed by others, unlike a symptom, OSHA considers positive physical findings to be a recordable MSD, even if the employee has not missed work, been placed on work restrictions, or received medical treatment for the problem.

MSD symptom plus other action. Under OSHA's recordkeeping rule, MSD symptoms are recordable if they have resulted in medical treatment beyond first aid, restricted duty, one or more days away from work or transfer/rotation to another job. For example, where an employer responds to an employee report of symptoms (*e.g.*, numbness in the fingers or pain in the wrist) by putting the employee in a light duty job or by directing the employee to stay at home to rest the injured area, the event must be recorded.

When an employee requires medical treatment to obtain relief from and resolve MSD signs or symptoms, the condition is a recordable MSD. Conservative medical treatment of MSDs, for example, may include prescription anti-inflammatories, splints or braces to immobilize movement of the injured area while at rest or sleeping, and/ or physical therapy.

There are several reasons why OSHA is proposing to use an OSHA recordable MSD as an initial trigger, rather than other incident triggers (e.g., MSD rates, any report of MSD signs or symptoms, accepted workers' compensation claims) to determine coverage. First, using an OSHA recordable should not be difficult or burdensome for most employers because they are familiar with this definition from their OSHA injury and illness logs. This is why many stakeholders said they supported using an OSHA recordable MSD in the ergonomics rule. Using the same definition for both rules (the recordkeeping and ergonomics rules) would reduce employer burdens in complying with the ergonomics rule because employers would not have to develop or learn a new recordkeeping system. In addition, it would reduce paperwork burdens because the OSHA logs would satisfy both the ergonomics rule and also the OSHA recordkeeping requirement.

Second, a number of stakeholders support using an OSHA recordable MSD because they believe it is a reasonable, objective definition. For example, a number of stakeholders oppose using any report of MSD symptoms because they are concerned that such reports may be subjective, and, unless the symptoms are persistent, may not really mean that an injury is present. These stakeholders also said that an OSHA recordable is more objective than other measures, such as the results of discomfort surveys.

Third, limiting coverage to jobs with a high incidence rate would have limited value. The typical job has between 1 to 10 employees, *i.e.*, between 1 and 10 employees in a given establishment perform the same job. Even if one of these employees has an MSD, the annual rate would be an unacceptably high incidence rate of 10%. For all except rare situations in which there are more than 100 employees with the same job, defining the trigger in terms of a rate is not fundamentally different from a one-incident trigger (see the discussion in Chapter VII of the Preliminary Economic Analysis, Ex. 28–1).

Defining coverage in terms of a job with a workers' compensation award would result in unequal treatment of employees and employers covered by the ergonomics standard. State workers' compensation laws vary significantly and the same MSD may not be compensable in all States. For example, some States compensate an injured employee only if MSD hazards are the predominant cause of the MSD or if there is clear and convincing evidence that the MSD hazard caused the MSD. In Virginia, a number of MSDs are not compensable (*e.g.*, rotator cuff syndrome). Moreover, defining an MSD in terms of workers' compensation claims puts employers who willingly acknowledge the work-relatedness of an MSD at a disadvantage compared to those employers who discourage claims and challenge compensation awards.

Finally, using an OSHA recordable MSD as the initial trigger would make the ergonomics rule more protective than using a number of the other MSD measures. Using an OSHA recordable MSD would require employers to respond to every MSD that is sufficiently important to warrant recording. In contrast, using multiple MSDs or incidence rates would mean that the ergonomics rule would not require some employers to provide protection or MSD management for the first employee who reports an MSD, even if the MSD is clearly work related or has resulted in severe permanent damage. (See OSHA's Initial Regulatory Flexibility Analysis in Chapter VII of the Preliminary Economic Analysis, Ex. 28–1, for an analysis of the potential impacts of alternative triggers.)

OSHA requests information and comment on its proposal to base coverage on the occurrence of an OSHA recordable MSD and an employer determination that the recordable also meets the screening criteria, as well as on alternative definitions of the term MSD that would be as protective as the proposed definition.

Reported after effective date. OSHA is also proposing to limit the MSDs that the standard would cover to those that are reported after the standard becomes effective, which is 60 days after the final Ergonomics Program Standard is published in the **Federal Register**. Coverage of the standard would not be triggered for MSDs that occurred before that date.

f. Screening criteria. The last requirement is that MSDs meet the criteria in § 1910.902. If the criteria are not met, the employer has no further obligation under the proposed rule.

Section 1910.902 Does this standard allow me to rule out some MSDs?

Yes. The standard only covers those OSHA recordable MSDs that also meet these screening criteria:

(a) The physical work activities and conditions in the job are reasonably likely to cause or contribute to the type of MSD reported; and

(b) These activities and conditions are a core element of the job and/or make up a significant amount of the employee's worktime.

The screening criteria limit coverage of the proposed standard to jobs where exposure to MSD hazards is reasonably likely to cause or contribute to the type of MSD reported, and the job activities are a core element of the job and/or make up a significant amount of the employee's worktime. Because MSD hazards are physical work activities or conditions that are reasonably likely to cause MSDs, normally the occurrence of a recordable MSD is a good indicator that an MSD hazard is present. However, there are occasions in which MSDs result from idiosyncratic or unusual work circumstances. While work-related, such an MSD may not evince underlying hazards of the type an ergonomics program is designed to address. For example, if an employee who routinely does heavy lifting incurs work-

65784

related low back pain, that is precisely the type of MSD the work activities of the job are reasonably likely to have contributed to and would be the type of MSD hazard the ergonomics program is designed to control. If the same employee reports carpal tunnel syndrome, however, the situation is different. Of course, the condition may not be work-related. Even if it is, however, it is likely to be related to physical work circumstances or reactions that would not normally be taken into account in designing ergonomic controls. Because the occurrence of a recordable MSD is not a good proxy for an underlying hazard in this circumstance, the MSD would not be a covered MSD for purposes of this standard. For the reasons described in the explanation of manufacturing and manual handling jobs above, covered MSDs are limited to those that have a good nexus with the physical work activities and conditions of the job; that is, the physical work activities and conditions that are reasonably likely to result in the occurrence of an MSD are (1) a core element of the job, and/or (2) make up a significant amount of the employee's worktime.

2. Other Sections on Scope

Section 1910.903 Does this standard apply to the entire workplace or to other workplaces in the company?

No. This standard is job-based. It only applies to jobs specified in § 1910.901 not to your entire workplace or to other workplaces in your company.

Section 1910.903 specifies that the ergonomics rule would apply only to those jobs OSHA explicitly identified as covered jobs and ensures that the presence of a covered job does not bring the rest of the workplace under the ergonomics standard. This means that employers would not have to develop an ergonomics program that covers all jobs and employees in the workplace merely because one job in the workplace is covered by the ergonomics standard. Other jobs in the workplace would only be included under the standard if they meet the definition of a covered job or if they involve the same physical work activities and conditions as the job in which the employee experienced the covered MSD.

Some stakeholders recommended that if an ergonomics program is required in a workplace, it should cover the entire workplace. They said that a whole-workplace approach would be easier because it would eliminate the need to determine whether certain jobs are covered by the ergonomics rule or involve the same physical work activities and MSD hazards as the covered job (Ex. 26-1370). Some said that a facility-wide program achieves greater employee buy in and support for the ergonomics program. It would also create employee goodwill because all employees would be part of the program and would be provided protection, as opposed to a situation in which employees working sideby-side would not necessarily both be covered by the ergonomics program. Finally, stakeholders said they found that developing a facility-wide program was as a more efficient use of resources, because it eliminated duplication of efforts such as training. For these reasons, they said, many employers have taken this approach in their own workplaces.

OSHA agrees with stakeholders that there are advantages to facility-wide ergonomic programs and OSHA encourages employers to consider a facility-wide approach. However, OSHA is not proposing to require a workplace-wide approach because the risk factors are not present in every job to the extent that an MSD is reasonably likely to occur. The job-based coverage of the proposed rule ensures that employers focus first on the jobs where intervention is needed the most; that is, jobs in which the employees' exposure to the risk factors is significant enough that MSDs are occurring or reasonably likely to occur if exposure continues unabated. In any event, if other jobs in the workplace are or become problem jobs, those employees would also be included in the program required by the standard and would thus be provided protection from MSD hazards. Job-based coverage assures that employers are not required to expend resources on jobs in which there is little likelihood that MSD hazards are present.

The remaining half of section 1910.903 informs employers that their program for addressing problem jobs does not have to be applied corporate-wide. That is, the existence of a problem job in one workplace does not mean that employers have to set up an ergonomics program in every facility owned by the company in which that job is performed. OSHA is proposing to limit employer obligations to the facility in which the problem job is identified. At the same time, OSHA recognizes that a number of employers have developed corporate-wide ergonomics programs. OSHA notes that while the general program and protocols of such corporate programs are applied to all workplaces, job hazard analyses and determinations about whether and what actions are needed in specific jobs are usually made at the workplace level.

OSHA notes that, although the ergonomics rule would not apply corporate-wide, the employer will need to take action in other company-owned facilities if they have any of the problem jobs this standard covers (*e.g.*, if a covered MSD occurs there).

Section 1910.904 Are there areas this standard does not cover?

Yes. This standard does not apply to agriculture, construction or maritime operations.

OSHA is proposing to exclude firms engaged in agriculture, construction and maritime operations from the scope of the first phase of this ergonomics rulemaking. OSHA acknowledges that LWD MSD rates are also high in firms engaged in agriculture, construction and maritime operations. However, the unique problems (*e.g.*, jobs of very short duration, no fixed workstations) and the more limited information available on effective ergonomic controls in these workplaces have convinced OSHA that it must, for resource and priority-setting reasons, limit this first phase to general industry. OSHA has preliminarily decided to address the MSD hazards in firms engaged in these operations in a separate rulemaking. (OSHA's reasoning is discussed in detail in Part C below.)

OSHA intends to develop a separate ergonomics rule that can be tailored to the conditions that are unique to firms in these industries. In addition, OSHA believes that the experience it gains from the first phase will provide valuable assistance in developing an effective ergonomics rule for agriculture, construction and maritime.

OSHA requests comments and information about whether firms engaged in agriculture, construction and maritime operations should be included in this ergonomics standard at this time. In particular, OSHA requests comments and information about whether, for example, manual handling operations in agriculture, construction and maritime should be included in this first phase of the ergonomics rulemaking.

C. Authority and Reasons for Limiting Coverage of the Proposed Ergonomics Standard.

This section discusses OSHA's authority under the OSH Act to promulgate the ergonomics standard sequentially, and its reasons for limiting the proposed ergonomics standard at this time to the three types of jobs discussed above. This discussion focuses on the following questions:

• What authority and reasons support promulgating the Ergonomics Program Standard sequentially, and limiting the first phase to manufacturing jobs, manual handling jobs, and other jobs where an OSHA recordable MSD is reported?

• What authority and reasons support exclusion of the agriculture, construction and maritime industries from the proposed ergonomics standard?

1. Section 6(g)—OSHA Authority to Limit the Scope of Rulemakings

The OSH Act authorizes OSHA to use a phased approach to rulemaking, including focusing first on areas where the problem is severe and solutions are well-known. Section 6(g) of the OSH Act, 29 U.S.C. 655, permits OSHA to set priorities in establishing standards, including limiting the scope of particular standards and promulgating standards in phases. Section 6(g) provides:

In determining the priority for establishing standards under this section, the Secretary shall give due regard to the urgency of the need for mandatory safety and health standards for particular industries, trades, crafts, occupations, businesses, workplaces or work environments. The Secretary shall also give due regard to the recommendations of the Secretary of Health, Education, and Welfare regarding the need for mandatory standards in determining the priority for establishing such standards.

In proposing the addition of section 6(g) to the OSH Act, Senator Jacob Javits explained that its purpose was "to relieve the Secretary of the necessity of waiting to promulgate whatever standards he wishes across the board [by] allowing him to yield to more urgent demands before he tries to meet others. * * *" Legislative History, 505.

The courts have broadly interpreted section 6(g) as "clearly permit[ting] the Secretary to set priorities for the use of the agency's resources." United Steelworkers of America v. Auchter (Hazard Communication), 763 F.2d 728, 738 (3rd Cir. 1985); Forging Industry Association v. OSHA (Noise), 773 F.2d 1436, 1455 (4th Cir. 1985); United States Steelworkers v. Marshall (Lead), 647 F.2d 1189, 1309-1310 (D.C. Cir. 1980), cert. denied, 453 U.S. 913 (1981); National Congress of Hispanic American Citizens v. Usery (Hispanic II), 626 F.2d 882 (D.C. Cir. 1979); National Congress of Hispanic American Citizens v. Usery (Hispanic I), 554 F.2d 1196, 1199 (D.C. Cir. 1977). Section 6(g) authorizes OSHA to "alter priorities and defer action due to legitimate statutory considerations," Hispanic II, 626 F.2d at 888 n. 30. In the PELs rulemaking, for example, the court upheld OSHA's decision to exclude exposure monitoring and medical surveillance provisions from the rule as being 'purely a matter of regulatory priority.'' AFL-CIO v. ŎSHA (PELs), 965 F.2d 962, 985 (11th Cir. 1992).

Section 6(g) also permits OSHA "to promulgate standards sequentially." Hazard Communication, 763 F.2d at 738. See, *PELs*, 965 F.2d at 985 . For example, the courts have upheld OSHA's decisions to issue standards for general industry first and thereafter to develop separate rules for those other industries that may have unique problems requiring special consideration (*e.g.*, mobile jobs of very short duration in the construction industry). *Lead*, 647 F.2d at 1309–10. (See Confined Spaces standard, 29 CFR 1910.146.) Section 6(g) also authorizes OSHA to "act in its legislative capacity 'to focus on only *one aspect of a larger problem.*'" *Lead*, 647 F.2d at 1310 (citing Chief Justice Burger concurring in Benzene, 448 U.S. at 663 (1980)) (emphasis added). In the PELs rulemaking, OSHA limited the standard solely to revising exposure limits and excluded ancillary provisions designed to provide further protection even though most other health standards included such provisions. See, *PELs*, 965 F.2d at 985.

Although OSHA's discretionary authority under section 6(g) is quite broad, it is not absolute:

The scope of an agency's discretion is bounded by law; an agency cannot justify a decision by reference to its discretionary authority, if the decision lies beyond the scope of agency's discretion. (citations omitted) A statute may define as off-limits to an agency a particular basis for a decision, just as it may foreclose a particular result altogether. *Farmworkers Justice Fund, Inc. v. Brock (Field Sanitation),* 811 F.2d 613, 620 (D.C. Cir.), vacated as moot, 811 F.2d 890 (1987).

The Supreme Court has made clear that an agency's decision will be set aside if it relied on factors which the Congress did not intend it to consider. Motor Vehicle Manufacturers Assn. v State Farm Mutual Automobile Insurance Co., 463 U.S. 29, 43 (1983). In section 6(g), Congress established factors OSHA must consider in setting its priorities: OSHA must give "due regard to the urgency of the need" for a standard in, among others, particular industries, occupations, workplaces, or work environments.¹ The court in Hazard Communication said that this language suggests a statutory standard by which to measure the exercise of OSHA's discretion. Hazard Communication, 763 F.2d at 738. Authorizing rulemaking priority for the most severe hazards also comports with the criteria of section 6(c), which authorizes OSHA to pursue expedited rulemaking (i.e., emergency temporary standard) but only where employees are exposed to "grave dangers." Hispanic II, 626 F.2d at 889 n.36.

The Third Circuit has held that there is another limit on OSHA's 6(g) authority depending on where OSHA is in the rulemaking process. Hazard Communication, 763 F.2d at 738. The court said that, in situations where OSHA is setting priorities for future rulemaking, the agency has great latitude under section 6(g) to address greater hazards first. *Id.* However, the court held that where OSHA has decided to promulgate a standard to address an issue it is not enough for the agency to declare that it has selected certain industries or jobs for coverage because they present greater hazards. *Id.* Where significant risk exists in other industries and a standard is feasible there as well, OSHA may exclude those industries only if covering them would "seriously impede the rulemaking process." *Id.*

The standard in question, Hazard Communication (29 CFR 1910.1200), only required employers to provide employees with information and training about hazardous chemicals in the workplace, based on analyses generally conducted by the chemical manufacturer or importer. The standard did not require employers to analyze jobs, implement controls, or provide medical management. The court apparently believed that there was no substantial question about the feasibility of the rule, and therefore no question about whether the rule could be expanded without impeding the rulemaking process. It is not clear the court would have reached the same result or announced the same principle if the standard

¹See also, *Hispanic I*, 554 F.2d at 1199 ("The Act has built in flexibilities that the Secretary may use, such as * * * the priorities between the various occupations that require standards. * * * *").

in question had posed more complex scientific and feasibility issues. In any event, OSHA's decision to limit the proposed standard is consistent with the Hazard Communication decision because, as discussed below, expansion of the rule at this time to include construction, maritime and agriculture would seriously impede the rulemaking process.

2. Focus on Jobs Where Problems Are Severe and Solutions Are Well-Understood

OSHA has developed a general principle, based on the underlying legislative intent and the case law interpreting section 6(g), that it proposes to follow in determining what jobs should be covered in the first phase of this rulemaking. As mentioned above, that principle is: Focus on areas where problems are severe and solutions are well-understood. OSHA's decision, based on this guiding principle, to cover manufacturing, manual handling and general industry jobs where there are MSDs is consistent with the language and legislative intent of section 6(g).

3. Reasons for Excluding Agriculture, Construction and Maritime Industries From the Proposed Standard

Some stakeholders recommended that the proposed rule be expanded to include all industries. They said that the number and rates of MSDs in the construction industry are very high. They added that incidence rates for some construction industries are higher than for some manufacturing industries that are to be covered in the first phase. However, for the reasons set forth below, OSHA is not proposing that the first phase of the Ergonomics Program Standard cover these other industries.

a. Unique problems. OSHA acknowledges that employees in the agriculture, construction and maritime industries face significant risk of harm due to exposure to MSD hazards. In 1996, for example, almost 65,000 employees in these industries reported MSDs that were serious enough to result in days away from work, according to OSHA's analysis of BLS data (Ex. 1413). This means that 10% of all reported lost-workday MSDs occurred in just three industry sectors. Nonetheless, consistent with its discretion under section 6(g), OSHA proposes to exclude these industries from this proposal and to give them special consideration in subsequent rulemaking. *Lead*, 647 F.2d at 1310.

First, work conditions and factors present in agricultural, construction and maritime activities often are quite different from those of general industry. To illustrate, much of construction work involves or is affected by an interaction among several factors. These factors include the following aspects or conditions of work:

• Consisting primarily of jobs of short duration;

• Under a variety of adverse environmental and workplace conditions (*e.g.*, cold, heat, confined spaces, heights);

- At non-fixed workstations or non-fixed work sites;
- On multi-employer work sites;

• Involving the use of "day laborers" and other short-term "temporary workers,";

• Involving situations in which employees provide their own tools and equipment; and

• Involving employees who may be trained by unions or other outside certifying organizations.

While some of these factors may be present at times in other industries, they are continuously present in construction. OSHA may need to develop an ergonomics standard that takes this range of special conditions into account. For example, OSHA may also need to revise job hazard analysis and hazard control provisions in the current proposal so they are effective for industries where jobs are of such short duration that they may be completed before analysis and control can be implemented. These and other unique work conditions also are present in agricultural and maritime activities. For example, in longshoring, quite often workers are obtained from union hiring halls where they have been trained and certified in the use of certain machinery.

In addition, as compared to the very large body of evidence that exists for general industry, OSHA's experience with and information about ergonomic solutions in the agriculture, construction and maritime industries are relatively limited. OSHA believes that the information it does have will support the promulgation of an ergonomics standard in these industries in the second phase of this rulemaking. However, the Agency needs more time to gather and analyze this evidence to develop an effective ergonomics standard for agriculture, construction and maritime. For example, OSHA must gather and examine information on the types of ergonomic controls that would work in an industry with a high number of non-fixed workstations.

Because of the unique problems in these industries, it could take considerably more time to gather the needed information. And after waiting until an equivalent body of evidence is gathered and analyzed for these industries, the evidence might still show that separate ergonomics rules are warranted for construction, agriculture and maritime in any event.

b. Substantially impede the rulemaking. Implicit in setting rulemaking priorities based on the urgency of the need for action is whether a standard can be issued in a time frame that is responsive to the urgent need. Another reason OSHA is proposing to limit the ergonomics rule to general industry is that OSHA believes that expanding the rule to cover agriculture, construction and maritime would seriously delay addressing the urgent need for protection in the covered jobs. This is because information and experience on ergonomics in these industries is more limited than is the case in general industry. Expanding the scope could place substantial additional burdens on an already complex rulemaking. For example, if OSHA must first gather and analyze evidence for every industry before it may propose an ergonomics standard, 90% of the employees who already have been injured and for whom a standard can be promulgated now may be forced to wait for their urgently needed protection until OSHA is also able to provide it to the remaining employees exposed to MSD hazards. Also, expanding the scope of this proposed standard could strain OSHA's limited resources to the detriment not only of the ergonomics rulemaking but to other OSHA priorities as well, including other priorities for the construction, maritime and agricultural industries.

On the other hand, focusing on areas where a large body of evidence of effective ergonomics programs and control interventions exists should help OSHA to respond quickly to urgent situations where worker protection is needed now. Limiting the scope of the proposed rule at this time is thus fully consistent with OSHA's obligations under section 6(g).

By contrast, in agriculture, construction and maritime, the information on ergonomics programs and interventions is more limited. Only now is NIOSH conducting a study on ergonomic problems and interventions in the shipyard industry, and the results of that study are not expected for more than a year.

How Does This Standard Apply to Me? (§§ 1910.905– 1910.910)

OSHA's proposed ergonomics program standard has several unique features. First, it is a job-based standard. As the preamble sections for 1910.901 through 1910.904 of the proposed standard make clear, the standard applies to general industry employers whose employees: (1) Work in manual handling jobs; (2) work in manufacturing jobs; and (3) work in other general industry jobs and experience a musculoskeletal disorder (MSD) that is covered by this standard. Second, employers within the scope of the standard are required only to implement the ergonomics program required by the standard for those jobs specifically listed above; they are not required to have a program for all of the jobs in their workplace. Third, the requirements of the standard apply differently to different general industry employers, because the standard is also risk based. That is, for employers whose employees perform manual handling or manufacturing jobs—jobs which together account for a disproportionate share (60%) of all reported work-related MSDs—employers are required to implement only those elements of the proposed standard that will prepare them to deal with a covered MSD should one occur. Thus, employers whose employees work in these high-risk jobs must put several of the required program elements in place even before their employees experience a covered MSD, because the likelihood that they will do so is great. If an employee in a manual handling or manufacturing job subsequently experiences a covered MSD, the employer would then be required to implement the remaining elements of the ergonomics program required by the standard, including job hazard analysis and control, MSD management, training, and program evaluation.

For general industry employers without manual handling or manufacturing jobs in their workplace, however, the proposed standard would not require action until an employee actually experiences such an MSD. In other words, for general industry employers with other types of jobs, the event that "triggers" coverage by the standard is the occurrence of an MSD that the employer determines to be covered. As explained above in the summary and explanation for sections 1910.901 through 1910.904, such an MSD could occur in any general industry job, e.g., grocery store cashier, newspaper reporter, secretary, cafeteria worker, restaurant server, computer programmer, mail sorter, janitor, etc. Relying on the occurrence of a covered MSD to trigger the standard's coverage for non-manual handling, non-manufacturing jobs is consistent with the risk-based design of the standard: The occurrence of an MSD that is determined by the employer to be, first, an OSHArecordable MSD, second, an MSD that has occurred in a job in which the physical work activities are reasonably likely to cause or contribute to the type of MSDs reported, and third, an MSD that has occurred in a job where the physical work activities and conditions are a core element of the job and/or make up a significant amount of the employee's worktime. The scope provisions of the standard (sections 1910.901 through 1910.904) also indicate that employers whose employees engage in construction, agricultural, or maritime operations are not covered by the scope of the rule.

Sections 1910.905 through 1910.910 of the proposed standard, titled "How does this standard apply to me?," determine how various elements of the proposal would apply to these three different groups of general industry employers, depending on the jobs their employees perform and/or whether their employees experience a musculoskeletal disorder that is covered by the standard. These sections of the proposal thus contain the internal "action levels" or "triggers" that OSHA has built into the standard to tailor its requirements to the extent of the ergonomics problem present in a given workplace.

Specifically, these sections of the proposal contain the following requirements:

• Section 1910.905 describes the elements of a complete ergonomics program;

• Section 1910.906 establishes the requirements of the program that apply to all general industry employers that have manual handling or manufacturing production jobs in their workplaces;

• Section 1910.907 sets forth the requirements of the rule applying to general industry employers whose employees experience a covered MSD in jobs other than manual handling or manufacturing;

• Section 1910.908 establishes the criteria general industry employers wishing to avail themselves of the proposed standard's "grandfather" clause must meet in order to qualify for grandfather status;

• Section 1910.909 provides general industry employers with a Quick Fix option, which would allow them to avoid setting up an ergonomics program for any problem job that they can fix completely within a short period of time, provided that they also meet the other requirements delineated in this section; and

• Section 1910.910 specifies the requirements applying to employers whose Quick Fix controls have not eliminated MSD hazards in the problem jobs they tried to address through the Quick Fix option.

The following paragraphs explain OSHA's rationale for each of these sections of the proposed rule.

Section 1910.905 What are the elements of a complete ergonomics program?

In this standard, a full ergonomics program consists of these six program elements:

- Management Leadership and Employee Participation;
- Hazard Information and Reporting;
- Job Hazard Analysis and Control;
- Training;
- · MSD Management; and
- Program Evaluation.

OSHA is proposing in this standard that employers implement an ergonomics program that contains wellrecognized program elements. OSHA is not alone in believing that all of these core elements are essential to the effective functioning of ergonomics programs. Many private sector companies, OSHA stakeholders, insurers, employee and employer associations, safety and health professionals, and other Federal agencies (*e.g.*, NIOSH, GAO) have endorsed these elements as key to ergonomic program effectiveness. Evidence of the widespread acceptance of these program elements and their effectiveness is reflected in the following documents, regulatory actions, and sources of expert opinion: ¹

¹There is no provision for WRP in the OSHA safety and health program guidelines, state safety and health programs, nor the ASSE program; of these, the OSHA guidelines and ASSE program are voluntary.

• They track OSHA's 1989 voluntary *Safety and Health Program Management Guidelines* (54 FR 3904), which were well received and widely adopted by employers and other stakeholders;

• State safety and health program regulations, most of which address ergonomic issues. Of the 32 states that encourage or mandate workplace safety and health programs, 21 have provisions corresponding to the core elements in this proposal;

• OSHA's Ergonomics Program Management Guidelines for Meatpacking Plants (Ex. 2–13), which includes all of these core elements. Facilities that have developed programs based on the meatpacking guidelines have experienced dramatic reductions in the severity and number of MSDs (Ex. 26–1420);

• Consensus among occupational safety and health professionals that these are the elements needed in an effective safety and health program. (see, *e.g.*, the American Society of Safety Engineers Safety and Health Program Manual). The core elements in this proposal are also similar to the components in the approach used by the Accredited Standards Committee in developing the draft consensus standard, "Control of Cumulative Trauma Disorders" for the American National Standards Institute (Z–365);

• A study by the General Accounting Office of ergonomics programs, which found that effective programs include the same set of core elements as OSHA has proposed; and

• The 1997 NIOSH document titled "Element of Ergonomics Programs," which outlines the "approach most commonly recommended for identifying and correcting ergonomic problems." Thus, OSHA finds that these elements are the ones needed for an effective ergonomics program and represent the tried and true mainstream approach to ergonomic programs.

The core elements in this proposal will allow employers to manage all aspects of the process of protecting workers from MSDs and are a way of organizing that process into parts that can be meaningfully understood and implemented. All of the elements are important, although many safety and health professionals believe that management leadership and employee participation are the keystone of an effective ergonomics program (OSHA/NIOSH conference 1997). OSHA believes that all of the elements are necessary to achieve the overall goal of managing MSDs and ensuring that MSD hazards are systematically and routinely prevented, eliminated, or controlled.

Many OSHA stakeholders and respondents to the ergonomics ANPR published in 1992 (57 FR 34192) have endorsed the program approach. For example, the M & M Protection Center (Ex. 3–51) stated: "Generic components described in the ANPR and in the Meat Packing Guidelines are feasible and necessary elements of an ergonomic hazards control strategy. These form a practical foundation from which to build a more industry-specific program."

Another commenter, Arvin Industries, Inc. (Ex. 3–46) emphasized the value of the program approach to companies engaged in different businesses:

The use of the * * * [program] approach has been shown to provide effective solutions and a significant reduction in ergonomics hazards in jobs in many different industries.

Employees, represented by the AFL–CIO (Ex. 3–184), urged OSHA to include all of the program elements in the Meatpacking Guidelines in any future ergonomics standard:

The AFL-CIO strongly supports the inclusion of the listed elements in OSHA's proposed ergonomics standard.

OSHA has been responsive to these commenters by including the six core elements listed above in the ergonomics program required by the proposed standard for jobs where the hazards present are such as to pose a reasonable likelihood of lending to a covered MSD, or have already caused or contributed to such an MSD.

The summary and explanation sections of the preamble for each program element describe OSHA's reasoning for including each element in the proposed program.

Section 1910.906 How does this standard apply to manufacturing and manual handling jobs?

You must:

a. Implement the first two elements of the ergonomics program (Management Leadership and Employee Participation, and Hazard Information and Reporting) even if no MSD has occurred in those jobs.

b. Implement the other program elements when either of the following occurs in those jobs (unless you eliminate MSD hazards using the Quick Fix option in section 1910.909):

1. A covered MSD is reported; or

2. Persistent MSD symptoms are reported plus:

i. You have knowledge that an MSD hazard exists in the job;

ii. Physical work activities and conditions in the job are reasonably likely to cause or contribute to the type of MSD symptoms reported; and

iii. These activities and conditions are a core element of the job and/or make up a significant amount of the employer's worktime.

Note To § 1910.906: "Covered MSD" refers to MSDs that meet the criteria in § 1910.901(c). As it applies to manufacturing and manual handling jobs, "covered MSDs" also refers to persistent symptoms that meet the criteria of this section.

This section of the rule sets out the requirements applying to general industry employers whose employees perform the high-risk jobs of manual handling or product manufacturing. As discussed in the Risk Assessment and Benefits chapter of the preamble and Preliminary Economic Analysis, respectively, these two jobs account for 60% of all reported general industry MSDs but employ only 28% of all general industry employees. Section 1910.901(a) defines manufacturing jobs as production jobs in which employees perform the physical work activities of producing a product and in which these activities make up a significant amount of their worktime, and section 1910.902(b) defines manual handling jobs as those in which employees perform forceful lifting/lowering, pushing/pulling, or carrying and in which such forceful manual handling is a core element of the employee's job.

Examples of jobs that are typically manufacturing jobs include assembly line jobs, product inspection jobs, and jobs involving machine operation, meat packing, and tire building, among others. Examples of manual handling jobs are those involving patient handling, baggage handling, grocery store stocking, garbage collecting, and janitorial work, among others. Examples of other jobs that would typically be considered manual handling or manufacturing jobs, and examples of those that would not be so classified, can be found in proposed section 1910.945, Definitions.

Paragraphs (a) and (b) of section 1910.906 mandate that employers whose operations involve manual handling or manufacturing jobs, as defined by the proposed standard, implement the first two elements of the ergonomics program required by the standard in these jobs. These elements are: (1) Management leadership and employee participation, and (2) hazard information and reporting. Each general industry employer whose operations involve either or both of these types of jobs would be required to implement these two program elements in these jobs within one year of the standard's effective date (see proposed section 1910.942). Compliance with these two elements is required even if no employee in these jobs has experienced a covered MSD. As discussed above, OSHA is requiring that these basic elements of an ergonomics program be in place in these jobs because of the high-risk nature of the physical work activities associated with these jobs. Having these elements in place ensures that employers and employees are informed and aware of MSD hazards and the signs and symptoms of MSDs and have established the management structure and employee participation mechanisms necessary to respond quickly if the need arises.

This section of the proposal also requires employers with manual handling or manufacturing jobs to comply with the other elements of an ergonomics program, including MSD management, job hazard analysis and control, training, and program evaluation, if an employee in a manual handling or manufacturing job experiences an MSD that the employer determines, in accordance with proposed sections 1910.901 (c) and 1910.902, to be covered by the proposed standard. As explained in the summary and explanation for those sections, a covered MSD, as defined by this standard, is one that occurs after the effective date of the standard, is an OSHA-recordable MSD (as defined by OSHA's recordkeeping rule, 29 CFR part 1904), and is determined by the employer to have occurred in a job in which the physical work activities and conditions are reasonably likely to have caused or contributed to the type of MSD reported, or to have aggravated a pre-existing MSD. For manufacturing or manual handling jobs, it is important to note that covered MSDs also include: (1) Reports by employees of persistent symptoms of MSDs (persistent is defined as lasting for 7 consecutive days), (2) where the employer has knowledge that such jobs pose MSD hazards to employees, (3) where the job is one in which the physical work activities and conditions of the job are reasonably likely to cause or contribute to the type of MSD reported, and (4) where the activities and conditions are a core element of the job and/ or make up a significant amount of the employee's worktime. By "have knowledge," OSHA means that the employer has been provided with information that MSD hazards exist in that job by personnel from an insurance company, or by a consultant, a health care professional, or a person working for the employer who has the requisite training to identify and analyze MSD hazards. Inclusion of this action trigger in the proposed standard is consistent with OSHA's risk-based approach, because the occurrence of persistent symptoms, such as constant pain, tingling, or numbness, coupled with information from a knowledgeable source that the employee's job is one that poses an ergonomic hazard, is strong evidence that the job is one that is reasonably likely to cause or contribute to a covered MSD. OSHA believes that employers generally accept and rely on information from these sources because they are perceived of as unbiased, knowledgeable, and aware of conditions in the employer's specific workplace.

Section 1910.906 of the proposal would allow employers whose work involves manufacturing or manual handling operations to limit their ergonomics program for those jobs to two elements, management commitment/employee participation, and hazard information and reporting, until a problem job (*i.e.*, one held by an employee who has experienced a covered MSD, or a job in the workplace that has the same physical activities and conditions as the job held by such an employee) has been identified. If no covered MSD occurs in the manufacturing or manual handling job, the employer is not required to implement the other elements of the program.

By requiring employers whose employees work in manual handling or manufacturing jobs to implement the first two elements of an ergonomics program even before a covered MSD occurs among the employees in that job, OSHA is requiring these employers to establish a basic surveillance system for MSDs. This basic system consists, under the management leadership element, of assigning responsibilities for the ergonomics program to managers, supervisors, and employees so that these individuals know what their role in the program is, providing these individuals with the information, resources, information and training they need to carry out these responsibilities effectively, and communicating with employers on a regular basis about the program and their concerns about ergonomics issues. In addition, the employer must, as part of management leadership, make sure that its existing policies and procedures do not discourage employee reporting of MSDs or participation in the program. By following these requirements, employers will have established the management process necessary to a functioning ergonomics program: management at the workplace will have a basic system in place to ensure that employee concerns about MSDs are being expressed and responded to, program responsibilities are understood, resources have been made available to the program, and no barriers stand in the way of early and full employee reporting

The employee participation component of this first program element is the other side of the basic surveillance system the standard requires employers with these two kinds of high-risk jobs to implement. To comply with the employee participation provisions of the standard, employers must set up a way for employees and their designated representatives to report MSD signs and symptoms to the employer, receive prompt responses to these reports, have access to a copy of the ergonomics standard (either through posting or by providing hand copies to employees) and to information about the employer's ergonomics program, and ways to participate in the development, implementation, and evaluation of the ergonomics program.

By implementing these provisions, the second half of the first program element will be put in place: employees will know how to report MSDs and their signs and symptoms, they will expect to receive responses to those reports from management, they will understand their employers' ergonomics program, and they will know how they can participate effectively in making the program a success.

Section 1910.906 also requires, at paragraph (b), that employers with these jobs comply with all of the other elements of an ergonomics program—job hazard analysis and control, MSD management, training, and program evaluation—if a covered MSD occurs in a manual handling or manufacturing job. (As discussed above, for these jobs, persistent MSD symptoms are considered covered MSDs if they also meet the criteria specified in paragraph (b)(2) of this section.) There is one exception to compliance with paragraph (b) of this section: employers who choose the proposed rule's Quick Fix option (described below) do not have to implement the other program elements.

Section 1910.907 How does this standard apply to other jobs in general industry?

In other jobs in general industry, you must comply with all of the program elements in the standard when a covered MSD is reported (unless you eliminate the MSD hazards using the Quick Fix option).

As discussed earlier in this section of the preamble, employers with other jobs (*i.e.*, jobs that do *not* involve either manufacturing or manual handling) are not required by the proposed rule to take any action until and unless a covered MSD occurs in such a job. Thus, for most employers in general industry in a given year, no action is required by the standard. However, if a covered MSD occurs in one of these "other" jobs, it becomes a "problem job," as defined in the standard, and the full ergonomics program must be implemented for that job and all jobs in the workplace that involve the same physical work activities.

OSHA has included section 1910.907 in the proposed standard to provide employees who have experienced a covered MSD in these other jobs with the same program protections afforded to manual handling and manufacturing employees who have suffered a covered MSD.

Section 1910.908 How does this standard apply if I already have an ergonomics program?

If you already have an ergonomics program for the jobs this standard covers, you may continue that program, even if it differs from the one this standard requires, provided you show that:

a. Your program satisfies the basic obligation section of each program element in this standard, and you are in compliance with the recordkeeping requirements of this standard (§§ 1910.939 and 1910.940);

b. You have implemented and evaluated your program and controls before [the effective date]; and

c. The evaluation indicates that the elements are functioning properly and that you are in compliance with the control requirements in § 1910.921.

This section of the proposed standard is a limited grandfather clause that is designed to permit employers who have already implemented and evaluated an ergonomics program in those jobs covered by the standard to continue their program, if: it has been shown to eliminate or materially reduce MSD hazards according to § 1910.921, it has the core elements of the program OSHA is requiring, and it meets the basic obligation of each of the core elements in the proposed rule.

By requiring that grandfathered programs meet the conditions set out in paragraphs (a) through (c) of section 1910.908, OSHA is affirming the importance of each of the core elements, as well as recordkeeping, to the proper functioning of an effective ergonomics program. OSHA is also emphasizing the importance the Agency places on the basic obligation sections of the proposed standard (sections 1910.911, 1910.914, 1910.917, 1910.923, 1910.929, and 1910.936). These sections establish the basic requirements employers must follow to implement each core element but do so in less detail than the implementing requirements that follow the basic obligation section for each core element. OSHA believes that the requirements identified in the basic obligations sections of the proposal are the minimum requirements needed to effectively implement the core element to which they pertain. In other words, although OSHA is proposing to grant grandfather status to effective ergonomics programs, it believes that the requirements set forth in each basic obligation section must be present in an ergonomics program for that element to be effective. Thus, employers whose existing programs meet the conditions of the limited grandfather clause in section 1910.908 are free

not to implement the more detailed provisions that follow the basic obligation section, provided that they comply fully with the basic obligation section's provisions.

OSHA has several reasons for including the standard's core elements in any ergonomics program that is grandfathered in under the standard. OSHA's reasoning is discussed below.

First, except for WRP, the core elements (management leadership and employee participation, hazard identification and assessment, hazard prevention and control, MSD management, training, and evaluation) are included in the safety and health programs recommended or used by many different organizations (the ergonomics standard uses slightly different terminology for some of these elements):

- OSHA's VPP, SHARP, and consultation programs;
- The safety and health programs mandated by 18 states;

• The safety and health programs recommended by insurance companies for their insureds (many of which give premium discounts for companies that implement these programs or impose surcharges on those that do not);

• The safety and health programs recommended by the National Federation of Independent Business, the Synthetic Organic Chemical Manufacturers Association, the Chemical Manufacturers Association, the American Society of Safety Engineers, and many others;

• The strong recommendations of OSHA's Advisory Committees (NACOSH, ACCSH, and MACOSH), which consider these program elements essential to effective worker protection programs.

Second, OSHA believes, and most stakeholders agree, that enforcement of the standard will be more consistent and more equitable, as well as less time-consuming, for employers and compliance officers alike, if the test of an employer's program is whether the program contains the core elements, rather than whether it is effective. The term effectiveness is subject to many different interpretations. Effectiveness can be measured in many different ways (e.g., decreases in the number of MSDs, decreases in the severity of MSDs, increases in product quality, decreases in insurance premiums, decreases in the number of claims, decreases in turnover, decreases in absenteeism, increases in productivity, increases in the number of MSDs reported early, etc.), several of which have built-in incentives to discourage reporting of MSDs (as discussed in the Significance of Risk (Section VII) section of the preamble, underreporting of MSDs is already extensive. In addition, there are no data that would allow OSHA to evaluate or to choose among these various effectiveness measures. OSHA solicits comments on measures of program effectiveness that are not susceptible to underreporting and that can be used reliably and simply by establishments of all sizes. For example, are there measures of effectiveness that OSHA could use as a measure of effectiveness when determining whether to allow a program to be grandfathered in?

In addition, evaluating programs using the core elements test is administratively simpler, both for OSHA personnel and employers. The Agency is in the process of validating a measurement tool for compliance officers and employers to use in assessing the effectiveness of ergonomics programs. This tool, which is based on the consultation program's Form 33, has been tested for face validity and is being tested for construct validity at the present time; OSHA intends to disseminate it to employers, so that both OSHA personnel and employers will be operating from the same "sheet of music." OSHA believes that use of a tool based on the core elements rather than on unproven measures of effectiveness will thus benefit OSHA, workers, and their employers.

OSHA is including WRP, or equivalent protections against wage loss, as a requirement for all programs because, without it, OSHA believes that there will be increased pressure on employees not to report once an enforceable standard is in place. There is strong evidence that such underreporting is currently taking place (see the table summarizing the many articles on this topic in Section VII of the preamble), as well as evidence that protecting workers from wage loss increases reporting (the Krueger studies). OSHA's purpose in proposing a WRP provision in this standard is to ensure employee participation and free and full reporting of MSDs and MSD hazards. The ergonomics standard depends, more heavily than any OSHA health standard promulgated to date, on employee reporting for its effectiveness. Absent such reporting, the standard will not achieve its worker protection goals. The success of the standard, like that of the many effective ergonomics programs our stakeholders have told us about, depends on it.

The proposed grandfather clause is also limited in its applicability to programs that are in place and have been evaluated and found to be working properly by the effective date of the standard. OSHA believes that this provision is appropriate because it will encourage employers to be proactive and establish programs to protect their employees before the effective date. It will require these programs to have been evaluated before they qualify for grandfather status, which will avoid a last minute rush to implement programs before the effective date and ensure that those programs allowed under the grandfather clause are mature, fully functioning programs. It will also avoid the administrative and compliance problems that would arise if OSHA permitted employers to establish ergonomics programs that differ from the one in the standard even after the effective date.

OSHA seeks comment on all aspects of the grandfather clause provisions, particularly on the protectiveness and appropriateness of including such a provision in a final standard.

Section 1910.909 May I do a Quick Fix instead of setting up a full ergonomics program?

Yes. A Quick Fix is a way to fix a problem job quickly and completely. If you eliminate MSD hazards using a Quick Fix, you do not have to set up the full ergonomics program this standard requires. You must do the following when you Quick Fix a problem job:

(a) Promptly make available the MSD management this standard requires;

(b) Consult with employee(s) in the problem job about the physical work activities or conditions of the job they associate with the difficulties, observe the employee(s) performing the job to identify whether any risk factors are present, and ask employee(s) for recommendations for eliminating the MSD hazard;

(c) Put in Quick Fix controls within 90 days after the covered MSD is identified, and check the job within the next 30 days to determine whether the controls have eliminated the hazard;

(d) Keep a record of the Quick Fix controls; and

(e) Provide the hazard information this standard requires to employee(s) in the problem job within the 90-day period.

Note to § 1910.909: If you show that the MSD hazards only pose a risk to the employee with the covered MSD, you may limit the Quick Fix to that individual employee's job.

OSHA is permitting employers who meet all the requirements of this section to refrain from setting up the full ergonomics program otherwise required. For example, employers can avoid the training and program requirements of the standard if they can eliminate the MSD hazard in the problem job (including other jobs meeting the "same job" definition in the standard) quickly.

The Quick Fix option is designed for those problem jobs where the hazard can be readily identified, the solution is obvious, and the solution can be implemented within 90 days after the covered MSD is identified. OSHA has heard repeatedly from stakeholders and others that a large number of jobs will fall into this category. The proposed Quick Fix process differs from the job hazard analysis and control process described in sections 1910.917 through 1910.922, which is appropriate for MSD hazards and jobs requiring iterative changes or extensive analysis to resolve.

The proposed rule requires that employees in problem jobs receive MSD management, including work restriction protection, for their injuries without regard to whether the job is controlled using the Quick Fix option or the full job hazard analysis and control approach. In addition, employee(s) in problem jobs that are fixed through the Quick Fix process must be involved in the Quick Fix process, just as they are involved in the full job hazard analysis and control process. In other words, employers choosing the Quick Fix option must demonstrate management leadership and implement employee participation for the problem job, but would not have to continue these elements after the job is fixed (unless they are employers with manual handling or manufacturing jobs).

The Quick Fix controls must be implemented within 90 days to qualify for this option. OSHA believes that this period is sufficient for employers to identify appropriate engineering controls, to eliminate the MSD hazards entirely, and to order and implement those controls. Again, this time period is consistent with the principal concept behind Quick Fix: that the problem job be fixed quickly, simply and completely. Examples of Quick Fixes include purchasing an adjustable VDT workstation, placing a box under the work surface of an employee who must bend down to see the work, and tilting the work surface toward the employee to prevent long reaches.

As stated in paragraph (b) of this section, if the employer can demonstrate that the MSD hazard that caused or contributed to the MSD only poses a risk to the particular employee with the MSD, the employer may limit the Quick Fix to that individual employee's job. In other words, in this limited case, the employer would not be required to fix the jobs of others in the problem job, because the hazard is one unique to the employee rather than the job. For example, a very tall employee might only need to have the work surface raised, and a very small employee might only need to have the work surface repositioned closer to his or her body.

Paragraph (c) of section 1910.109 requires employers using the Quick Fix option to evaluate the controls within 30 days to be sure that they have eliminated the hazard. One of the best ways to determine whether the Quick Fix has worked is to ask the injured employee. Employers typically can tell almost immediately that the MSD hazard has been eliminated; however, it may take a week or two for the symptoms to resolve.

NIOSH recommends that employers wait a minimum of two weeks before evaluating control effectiveness, because employees need time to acclimate to the changes. NIOSH also recommends, and the proposed standard would require, that employers not wait longer than 30 days to evaluate controls, to enable changes to be made if they are not working.

Paragraph (d) of section 1910.909 requires employers who avail themselves of this option to keep records of the Quick Fix controls they implement. This means that employers must document the controls they have implemented, when they are implemented, and the results of the 30-day evaluation. These records are essential to document the employer's choice of this option and to support the employer's decision not to implement the other components of the ergonomics program.

Section 1910.910 What must I do if the Quick Fix does not work?

You must set up the complete ergonomics program if either of these occurs:

(a) The Quick Fix controls do not eliminate the MSD hazards within the Quick Fix deadline (within 120 days after the covered MSD is identified); or

(b) Another covered MSD is reported in that job within 36 months.

Exception: If a second covered MSD occurs in that job resulting from different physical work activities and conditions, you may use the Quick Fix a second time.

This section requires employers who have chosen the Quick Fix option but have not been successful in eliminating the MSD hazards in the job to implement the full ergonomics program. The employer must implement the full ergonomics program for a job either where the Quick Fix fails to eliminate MSD hazards within 120 days, or if another covered MSD occurs in that job within 36 months after implementing the Quick Fix.

This paragraph of the proposed standard contains an exception: where an employer has implemented a Quick Fix in a job and another covered MSD occurs in that job, the employer may may use the Quick Fix approach a second time if the second covered MSD is one caused or contributed to by work activities that are different from those that caused or contributed to the first covered MSD in that job. The exception to section 1910.910 would apply when, for example, a particular job requires the employee to perform a manufacturing assembly or data entry job for a significant amount of their worktime and also to perform forceful lifting as a core element of the job. In such a situation, an employee in that job could experience a case of carpal tunnel syndrome, and the employer could use a Quick Fix to control the MSD hazard. If any employee in the same job subsequently (e.g., 2 years later) develops a lower back injury, the exception to section 1910.910 would permit the employer to use a Quick Fix to address the manual handling hazard. However, the proposed standard would only permit the Quick Fix option to be used twice in the same job because, if covered MSDs continue to occur in the same job, job hazard analysis and control, as well as the other provisions of the full program, must be implemented.

Evidence of the failure of the Quick Fix approach could take two forms: the evaluation performed within 30 days of the implementation of the Quick Fix reveals that the control has not eliminated the hazard (*e.g.*, the employee reports that his/her signs or symptoms have worsened) or an employee in that job suffers a covered MSD to which the exception does not apply. Where the Quick Fix option has failed, the employer would be required to move into the full program, *i.e.*, job hazard analysis and control, training, and program evaluation.

Management Leadership and Employee Participation (§§ 1910.911–1910.913)

Sections 1910.911–913 of the proposed standard describe and explain the proposed requirements for the management leadership and employee participation element of the Ergonomics Program standard. These two program components are critical to the successful implementation of an ergonomics program in any workplace. The importance of management leadership is well-recognized (Exs. 26-17; 26–10; 26–27; 26–22; 26–18; 26–13; 26–14). Likewise, the importance of employee participation in ergonomics program success is also well-documented (Exs. 26–30; 26– 17; 26–4; 26–21; 26–19; 26–10; 26–15; 26–16; 26–20; 26–27; 26–22; 26–11; 26–12; 26-18; 26–13; 26–14).

Management leadership and employee participation are complementary (Exs. 2–12; 2–13). Management leadership and commitment provides the motivating force and the resources for organizing and controlling activities within an organization (Ex. 2–12). In effective ergonomics programs, management regards the protection of employee health and safety as a fundamental value of the organization, and incorporates objectives for the success of this program into its broader company goals (Ex. 2–12). Employee participation provides the means through which workers develop and express their own commitment to safe and healthful work, as well as sharing in the overall success of the company (Ex. 2–12).

OSHA has decided to include a management leadership component in its proposed Ergonomics Program standard because the importance of management leadership has been emphasized throughout the literature on ergonomics programs (Exs. 2-13; 26-2; 26-5; 26-9; 26-17; 26-10; 26-27; 26-22; 26-18; 26-13; 26-14). For example, OSHA's Ergonomics Program Management Guidelines for Meatpacking Plants ("Meatpacking Guidelines") states that an "effective ergonomics program includes a commitment by the employer to provide the visible involvement of top management, so that all employees, from management to line workers, fully understand that management has a serious commitment to the program" (Ex. 2-13, p. 2). NIOSH also emphasizes management commitment in its primer, Elements of Ergonomics Programs (Ex. 26-2). According to NIOSH, the "occupational safety and health literature stresses management commitment as a key and perhaps controlling factor in determining whether any worksite hazard control effort will be successful" (Ex. 26-2, p. 6). Adams (Ex. 26-9, p. 182) states simply that "to launch an ergonomics process, management support is key." In its report titled, "Worker Protection: Private Sector Ergonomics Programs Yield Positive Results," the Government Accounting Office (GAO) also found management commitment to be a key component for program success (Ex. 26-5). The GAO found that "management commitment demonstrates the employer's belief that ergonomic efforts are essential to a safe and healthy work environment for all employees' (Ex. 26–5, letter:3.1).

In response to questions raised in OSHA's Advance Notice of Proposed Rulemaking (ANPR) (Ex. 1), a number of comments were received that addressed the issue of management commitment for a successful ergonomics program (Exs. 3-136; 3–173; 3–124; 3–27). For example, the American Automobile Manufacturers Association stated that an ergonomics program should incorporate "employer commitment in writing to health and safety," and that management commitment is an "essential part of any successful program'' (Ex. 3–173, p. 2). Ms. Anne Tramposh, Vice President of Advantage Health Systems, Inc., also wrote of the importance of management commitment (Ex. 3–124, p. 5). She stated:

At the risk of over-generalizing this issue, we have found that companies lacking management commitment will not truly implement the comprehensive multi-disciplinary program approach that is needed to address the "Ergonomic Disorders" problem. These companies tend to look for band-aids, not solutions.

On the other hand, companies with strong top management commitment, that literally cringe at [the] thought that they may be injuring their employees, will seek the root causes of the problem. They will dedicate financial and personnel resources to the program. They will not quit when the "going gets tough" and more employees are reporting injuries (at the beginning of a program).

Any standard or regulation for this problem must ensure top management commitment. The Ergonomic Disorder problem will not go away without it.

Another statement of support for management commitment was provided by Mr. Stephen Rohrer, Section Head, EG&G Energy Measurements, Inc. (Ex. 3–27). In explaining the ergonomics program at his company, Mr. Rohrer stated, "[O]ne of the key components of the program was obtaining upper management support for ergonomics. This was accomplished by a policy statement placing ergonomics at the same level of importance as the company's production processes' (Ex. 3–27, p. 2).

OSHA believes that employee participation is as important for program success as management leadership. OSHA's Meatpacking Guidelines (Ex. 2–13) recommend employee involvement as essential to the identification of existing and potential hazards and the development and implementation of effective hazard abatement. NIOSH found that promoting employee participation to improve workplace conditions has several benefits, including: enhanced worker motivation and job satisfaction; added problem-solving capabilities; greater acceptance of change; and greater knowledge of the work and organization (Exs. 26–2; 26–4). Employee participation also helps to secure employee buy-in to the ergonomics program.

Section 8 of the OSH Act also recognizes the value of employee involvement in workplace safety and health. For example, this section of the Act spells out specific requirements for employee involvement in the observation of employee monitoring to identify employee exposure to workplace hazards, obtaining and reviewing records, receiving information, and reporting hazards.

Active employee participation is especially important in the proposed Ergonomics Program standard because this standard, more than most OSHA standards, depends for its effectiveness on the voluntary reporting of MSD signs and symptoms by employees. To ensure that employees voluntarily participate when the signs and symptoms of MSDs first arise, OSHA believes they must be active participants in program development, implementation, and evaluation, and must be sure that they will not be discriminated against for such participation (see the discussion of proposed section 1910.911 below). Also, when it came to the issue of employee participation, many of OSHA's stakeholders said that this element is essential to program success (Exs. 26–23; 26–24).

Additionally, OSHA received many comments in response to its ANPR that support the idea of employee participation in ergonomics programs (Exs. 3–27; 3–66; 3–94; 3–96; 3–98; 3–124; 3–136; 3–155; 3–173). For example, Mr. James Torgerson, Director-Corporate Safety, Sara Lee Corporation, stated (Ex. 3–66, p. 4):

Further, it is our belief that employee involvement in the development and implementation of a company's ergonomic program is desirable for both the company and for the employees. We believe that employers should be encouraged to consider where employee involvement can best be utilized in their individual program. For example, employees can be used as a resource to assist in identifying and resolving ergonomic problems. Mandatory joint labor/management committees, however, should not be part of the standard.

Dr. Tom Leamon, Vice President, Liberty Mutual Insurance Company, also commented on the need for an employee participation requirement (Ex. 3–96). He stated, "[t]he effectiveness of regulations would be enhanced by a provision for worker participation, in particular the identification of potential problems and solutions and providing this information to the management decision process within the unit" (Ex. 3–96, p. 2).

Additionally, Mr. Steve Trawick, Director, Health and Safety, United Paperworkers International Union and Mr. Daniel Kass, Director of the Hunter College Center for Occupational and Environmental Health, clearly stated their support of employee participation in ergonomics programs. In response to the ANPR, they wrote "[e]mployee involvement is crucial to the success of the ergonomic program. Workers know jobs in the plant better than anyone and can offer invaluable input in the analysis and decision making process" (Ex. 3–136, p. 4).

However, OSHA is aware that there is opposition to the inclusion of the management commitment and employee participation provisions in the proposed Ergonomics Program standard. For example, several stakeholders have expressed concern about the implementation and enforceability of the management leadership requirements, asserting that they amount to micro-management of their business. Clearly, OSHA does not intend this proposed program element to be a form of micro-management. Precisely to avoid this unwanted outcome, the requirements for management leadership and employee participation have been proposed in performance oriented language. Thus, employers covered by this standard may manage their leadership of the ergonomics program in whatever ways work best for their workplaces, as long as the basic requirements are satisfied.

Additional opposition to this proposed provision was expressed in a stakeholder meeting held in Washington, DC, when one participant stated that legislation of employer commitment and employee participation is problematic because it is not clear what these provisions require (Ex. 26– 23). Other stakeholders have stated that, in their opinion, employee participation is not needed in successful programs (Ex. 26–23). Still others have argued that employee participation, as proposed by OSHA, is in violation of the National Labor Relations Act (NLRA) (Ex. 26–23).

Regarding conflicts with the NLRA, testimony presented by Henry L. Solano, Solicitor of Labor, Department of Labor, before the Subcommittee on Workforce Protections Committee on Education and the Workforce in the House of Representatives on May 13, 1999 (Ex. 26–29), clearly states that "the interplay of the OSH Act and the National Labor Relations Act (NLRA) does not present an obstacle to progress in this area [of employee participation in promoting a safe and healthful workplace]." Mr. Solano identified many ways in which employers can involve their employees in safety and health matters without raising any concern that they may be violating Section 8(a)(2) of the NLRA. OSHA is proposing to require employee participation but not to specify the form that participation is to take. There are several lawful forms of employee participation that have been upheld or described with approval by the National Labor Relations Board (NLRB) in the course of deciding cases under Section 8(a)(2).

According to Mr. Solano (Ex. 26-29, pp. 11-12), brainstorming groups are one such example. A group of employees that brainstorms about MSD hazards, for example, presents management with a list of ideas or suggestions. Management independently considers the ideas and suggestions and may or may not act on them. An information-gathering committee that gathers and presents information to the employer, who may or may not take action based on the information, is also a lawful form of employee participation (Ex. 26-29, p. 12). Granting rights to individual employees, such as rights to report problems and make recommendations is consistent with Section 8(a)(2). Additionally, employers have the option to assign safetyrelated duties to employees as part of their job description (Ex. 26-29, pp. 12-13, 14). Other forms of employee participation that have been approved by the NLRB include safety conferences and all-employee committees in which all employees participate (Ex. 26-29, pp. 13-14). Although in his testimony Mr. Solano was specifically addressing safety and health programs in general, his discussion of lawful forms of employee participation applies equally to ergonomics programs. Another mechanism is a joint labormanagement committee established in compliance with the NLRA by bargaining between the employer and the union representing the employees. Thus, employers complying with the proposed standard's employee participation provisions have many lawful ways of doing so.

OSHA notes that the proposed management leadership provisions of the rule have been written in performance language to allow individual employers to implement them as appropriate to conditions in their workplace. This approach avoids the over specification that some stakeholders were concerned about. On the second point, the importance of employee involvement to program effectiveness, the discussion below makes clear that OSHA, and many stakeholders, safety and health professionals, and ergonomists agree that this element is the key to program success. OSHA has also been careful to structure the proposed rule's employee participation requirements so that they are entirely consonant with the case law based on the NLRA. The proposed rule does not, for example, mandate any particular method—such as employee committees—for ensuring employee participation. This leaves employers free to involve employees in the program in ways that do not violate the NLRA but will further meaningful employee participation.

Section 1910.911 What is my basic obligation?

You must demonstrate management leadership of your ergonomics program. Employees (and their designated representatives) must have ways to report "MSD signs" and "MSD symptoms;" get responses to reports; and be involved in developing, implementing and evaluating each element of your program. You must not have policies or practices that discourage employees from participating in the program or from reporting MSD signs or symptoms.

Section 1910.911 of the proposed Ergonomics Program standard provides employers with an answer to the question "What is my basic obligation?" First, employers would be required to demonstrate management leadership of their ergonomics program. Management leadership is demonstrated through personal concern for employee health and safety, as evidenced by the priority placed on the ergonomics program. OSHA believes that, to be effective, the demonstration of management leadership must be active rather than passive. Leadership that is limited to a "paper program," such as having written policies and procedures neatly packaged in a three-ring binder that sits on a shelf, would not be viewed by OSHA as meeting the intention of this provision. On the other hand, management leadership that is known throughout the organization via active engagement in the ergonomics process, with appropriate follow-through on commitments, would meet OSHA's intention. Employers who comply with the requirements of Section 1910.911 would certainly be fulfilling the leadership portion of the standard. Employers may further demonstrate leadership, if they so choose, by participating in plant walkarounds, holding meetings with employees on ergonomic issues, and monitoring reports on program effectiveness.

Second, proposed section 1910.911 would also obligate employers to create ways for employees, and their designated representatives, to report MSD signs and symptoms, get responses to reports, and be involved in the program. OSHA has vigorously advocated employee participation in workplace safety and health issues for many years and is pleased by the growing recognition of the importance of employee participation by private-sector companies, trade associations, safety and health professionals, and employees themselves. OSHA supports employee participation because employees have the most direct interest in their safety and health on the job, they have an in-depth knowledge of the operations and tasks they conduct at the worksite, they often have excellent ideas on how to solve health and safety problems, and their interest in the program is vital to its success. If employees do not report their injuries and illnesses or recognized job-related hazards, any workplace program intended to promote safety and health will fail.

Congress also recognized the importance of employee participation in safety and health activities when it enacted the Occupational Safety and Health Act in 1970. In section 2 of the Act, titled "Congressional Findings and Purpose," Congress declared that its goal of assuring safe and healthful workplaces was to be achieved by joint employer-employee efforts to reduce hazards and implement effective programs for providing safe and healthful working conditions. Additionally, Congress acknowledged that employers and employees have separate roles and rights connected with the achievement of safe and healthful working conditions. Thus, the Act offers employees opportunities to become involved in setting standards, variance processes, enforcement, and training. To assist employees in exercising these rights, Congress gave employees access to a wide variety of information. Employees were also given rights to file complaints and to participate actively in OSHA inspections, hazard abatement verification, citation contests, and the observation of the monitoring of toxic substances.

The value of employee participation in ergonomics programs has been recognized by other federal agencies. The GAO concluded in 1997 that effective ergonomics programs must include both management commitment and employee involvement as two of the core elements necessary to ensure that ergonomics hazards are identified and controlled to protect workers (Ex. 26–5). According to the GAO (Ex. 26– 5), some of the ways in which employee participation can be demonstrated include: • Creating committees or teams to receive information on ergonomic problem areas, analyze the problems, and make recommendations for corrective action;

• Establishing a procedure to encourage prompt and accurate reporting of signs and symptoms of MSDs by employees so that these symptoms can be evaluated and, if warranted, treated;

• Undertaking campaigns to solicit employee reports of potential problems and suggestions for improving job operations or conditions; and

• Administering periodic surveys to obtain employee reactions to workplace conditions so that employees may point out or confirm problems.

NIOSH also recognizes the benefits of employee involvement in the publication Elements of Ergonomics Programs (Ex. 26–2). According to NIOSH (Ex. 26–2, p. 8) these benefits include:

- Enhanced worker motivation and job satisfaction;
- Added problem-solving capabilities;
- Greater acceptance of change; and
- Greater knowledge of the work and organization.

Further, NIOSH recommends that employees be encouraged to provide input on defining job hazards, controlling job hazards, and how best to implement controls (Ex. 26–2). Forms of employee involvement described by NIOSH (Ex. 26–2, pp. 8–9) include:

- Joint labor-management safety and health committees;
- Department or area work groups; and
- Direct individual employee input.

However, NIOSH clearly states that "[n]o single form or level of worker involvement fits all situations or meets all needs. Much depends on the nature of the problems to be addressed, the skills and abilities of those involved, and the company's prevailing practices for participative approaches in resolving workplace issues" (Ex. 26–2, p. 9).

Employee involvement, along with management commitment, is also one of the major elements included in OSHA's Safety and Health Program Management Guidelines, published in January 1989 (54 FR 3904–3916). Issued with strong public support, the guidelines state, "[e]mployee involvement provides the means through which workers develop and/or express their own commitment to safety and health protection, for themselves and for their fellow workers" (54 FR 3909). At that time, OSHA stated that "** * employee involvement in decisions affecting their safety and health results in better management decisions and more effective protection" (54 FR 3907). OSHA continues to believe that employee participation plays a crucial role in protecting the safety and health of employees and must be an integral part of any ergonomics program.

A recommendation for employee involvement was included in OSHA's "Meatpacking Guidelines" as the complement to management commitment (Ex. 2–13, pp. 2– 3). The Guidelines recommended:

An effective program includes a commitment by the employer to provide for and encourage employee involvement in the ergonomics program and in decisions that affect worker safety and health, including the following:

1. An employee complaint or suggestion procedure that allows workers to bring their concerns to management and provide feedback without fear of reprisal. 2. A procedure that encourages prompt and accurate reporting of signs and symptoms of [MSDs] by employees so that they can be evaluated and, if warranted, treated.

3. Safety and health committees that receive information on ergonomic problem areas, analyze them, and make recommendations for corrective action.

4. Ergonomic teams or monitors with the required skills to identify and analyze jobs for ergonomic stress and recommend solutions.

Third, section 1910.911 of the proposed standard informs employers that policies or practices that discourage employees from reporting MSD signs or symptoms or from participating in the program would not be allowed. Such actions on the part of the employer would undermine the intention of § 1910.911. As discussed above, OSHA believes that meaningful employee participation in the ergonomics program is essential both to identify existing and potential MSD hazards, and to develop and implement an effective solution to abate these hazards.

In the ANPR, OSHA requested comments related to early reporting of MSD signs or symptoms (question D2), the developing and implementing of ergonomics programs including involvement on the ergonomics team (question A6), and the benefits of an ergonomics program (question A7). In response to this request, OSHA received information that supports the proposed requirements in Section 1910.911. For example, Mr. Rohrer of EG&G Energy Measurements, Inc. commented (Ex. 3–27, p. 3):

The main benefits of this [ergonomics] program are educating employees and empowering employees to recognized ergonomic problems in their work environment while helping to provide solutions to those problems. The program invites employees to make known work problems without fear of retribution from management, even in a period of size restructuring. One of the program philosophies is quite simple—a problem can't be solved unless it's identified.

Additionally, Mr. John Clark, International Representative, International Union, UAW provided this comment (Ex. 3– 155, p. 3):

The structured participation of workers is needed for several reasons. Complaints of symptoms will not be freely given if workers fear reprisal by management. Workers know their job best and must be brought into the process of redesign. The close relationship of this activity to work standards and productivity issues requires prior understandings and continuing oversight. The program must maintain an emphasis on the prevention of pain and suffering, not a cost benefit calculation, and that requires worker involvement.

Section 1910.912 What must I do to provide management leadership?

You must:

(a) Assign and communicate responsibilities for setting up and managing the ergonomics program so managers, supervisors and employees know what you expect of them and how you will hold them accountable for meeting those responsibilities;

(b) Provide those persons with the authority, "resources," information and training necessary to meet their responsibilities;

(c) Examine your existing policies and practices to ensure they encourage and do not discourage reporting and participation in the ergonomics program; and (d) Communicate "periodically" with employees about the program and their concerns about MSDs.

Proposed section 1910.912 provides employers with answers to the following question: "What must I do to provide management leadership?" This section explains four management leadership responsibilities that employers

65796

would have under the proposed ergonomics standard. First, as stated in paragraph (a), employers must assign and communicate responsibilities for setting up and managing the ergonomics program so that managers, supervisors and employees know what is expected of them and how they will be held accountable for meeting those responsibilities. Although proposed paragraph (a) would require that ergonomics program responsibilities be assigned, it does not specify who should be assigned to carry out what responsibility. OSHA believes that the employer is in the best position to decide who should have responsibility for the various parts of the process of implementing an ergonomics program, and the proposal gives the employer great leeway in making these decisions.

The proposed rule also does not describe how safety and health responsibility is to be allocated. In larger workplaces, where responsibilities are described in writing, the allocation might be accomplished through official statements, such as job descriptions or individual annual objectives. In very small worksites, oral instruction would suffice as long as everyone knows who has been assigned what responsibilities. In fact, in all cases, the key factor is that those to whom responsibility has been assigned understand that responsibility and take it seriously.

Individuals with responsibility for the ergonomics program must understand how they will be held accountable for meeting these responsibilities. OSHA has not specified how employers should accomplish this proposed requirement. Again, OSHA believes that employers are in the best position to decide how accountability should be determined and evaluated. Some employers may chose to incorporate accountability measures into performance appraisals. For example, one study reports that supervisor performance evaluations had been modified to include an assessment of whether or not ergonomic problems had been addressed (Ex. 26–28).

Second, as stated in proposed paragraph (b), employers must provide individuals assigned responsibilities in the ergonomics program with the authority, resources, information and training necessary to meet their responsibilities. Providing adequate authority, resources, information and training necessary to carry out program responsibilities demonstrates management leadership. If, for example, an employee is assigned responsibility for evaluating a potential MSD hazard, that employee would need access to relevant information about the job creating the potential hazard, adequate knowledge to competently evaluate the job, sufficient time to evaluate the job, and the authority to recommend changes to the job if it is found to present MSD hazards.

Authority, as used in this provision of the proposed standard, means the delegated ability to take action. Such delegated authority is essential if decisions are to be made in a timely manner and progress is to be made in accomplishing ergonomic program goals. Individuals assigned a particular responsibility under the ergonomics program must have the authority they need to discharge those responsibilities.

Resources, as defined in this proposed standard (see § 1910.945, which contains definitions of key terms), are the provisions necessary to develop, implement and maintain an effective ergonomics program. Resources include money (such as the funds needed to purchase equipment to perform job hazard analysis, develop training materials, and implement controls), personnel and the work time to conduct program responsibilities, such as job hazard analysis or training. The resources needed to meet program responsibilities under this standard will vary with circumstances.

The proposed standard would also require employers to provide individuals with assigned responsibility for the ergonomics program with the information and training they need to meet their responsibilities. For individuals involved in ergonomics program implementation and management, employers would be required to provide information and training so that these individuals understand and know, at a minimum:

• The ergonomics program and their role in it.

How to identify and analyze MSD hazards.

• How to identify, evaluate, and implement measures to control MSD hazards.

• How to evaluate the effectiveness of ergonomics programs.

Sections 1910.923–928 of the proposed rule provides additional information about proposed requirements for ergonomics program training.

Proposed paragraph (b) is written to allow broad discretion for employers to decide just what authority, resources, information, and training are needed for the specific responsibilities assigned. The employer is, however, required by this paragraph to provide the authority, resources, information and training necessary to discharge the responsibility the employer has assigned.

Problems in fulfilling program responsibilities are often caused by lack of the necessary authority or resources to accomplish those responsibilities. For example, an employee may be assigned the responsibility for evaluating MSD hazards and getting those hazards corrected. However, if the same hazards are found on repeat inspections, it may be that the employee lacked the authority to require correction or that no training or inadequate training in the evaluation of MSD hazards has been provided. In both of these examples, the employer has not provided the authority, resources, information and training necessary for the employee to meet his or her assigned responsibilities.

Third, as stated in proposed paragraph (c), employers would be required to examine their existing policies and practices to ensure that they encourage the reporting of MSD signs and symptoms and do not discourage reporting and participation in the ergonomics program. The intent of this proposed provision is to inform employers that they are prohibited by the proposed rule from taking actions that might undermine or otherwise interfere with the reporting of MSD signs and symptoms or ergonomics program participation by their employees.

OSHA has included this provision in the proposed standard because the Agency believes that such protection is needed to encourage early reporting of the symptoms and signs of MSDs and meaningful employee participation in the ergonomics program. OSHA believes that employees in all workplaces should be encouraged by their employers to report injuries, illnesses, and hazards of all kinds-not just those related to ergonomic issues-because only full and frank reporting allows employers to identify hazards and do something about them. In workplaces where employees are discouraged, either implicitly or explicitly, from participating fully in all aspects of safety and health in the workplace, deaths, injuries, and illnesses will continue to occur, employers will continue to pay high workers' compensation premiums, worker morale will suffer, and product quality will be below par. Encouraging employee

participation, and particularly the reporting of MSD signs and symptoms, is especially important under the proposed ergonomics rule because the success of the program depends on such reporting. That is, the standard is structured so that employee reports of MSD signs and symptoms trigger employer actions.

OSHA is aware that some employers discourage reporting unintentionally, and that this can happen even in workplaces where an ergonomics program has been implemented in good faith. For example, employers may be discouraging full and early reporting if they have:

• A policy that every employee who reports MSD signs or symptoms must rest at home without pay.

• A policy that requires drug testing of every employee who reports an injury.

• A supervisory practice of withholding overtime work for anyone who reports MSD signs or symptoms.

• A policy that prohibits the use of sick leave if an employee is off work because of a work-related injury.

It should be noted that OSHA does not consider that having a drug testing policy is, in and of itself, a violation of the standard. However, if the drug testing policy was applied in a discriminatory way, or had a chilling effect on employees' willingness to report, the Agency would evaluate the situation on a case-by-case basis.

Because the underreporting of occupational illnesses and injuries is a widely recognized problem, and is especially serious in the case of ergonomic injuries and illnesses (see discussion of underreporting in the Significance of Risk section (Section VII of this preamble), the purpose of this proposed provision is to ensure that employees in jobs covered by the standard will not be discouraged from reporting problems to their employers. For example, the use of incentive or award programs that focus on achieving low numbers or rates of reported MSDs may discourage early reporting. Such programs, although sometimes intended to improve employee safety and health, may inadvertently lead to the underreporting of MSD cases and thus actually increase unsafe working conditions. Programs that offer financial rewards, such as individual or group performance bonuses, management promotions, or safety game awards ("safety bingo"), or provide personal recognition of individual employees ("safe employee of the month") to employees, groups, or supervisors if they achieve a zero or low incidence of reportable injuries or illnesses may put considerable pressure on workers not to report and thus discourage reporting, whether intentionally or unintentionally.

OSHA's objective is that employees feel free to report MSD signs and symptoms as early as possible, because doing so prevents pain and suffering, averts disability, and reduces employer costs. To achieve this objective, all MSDs must be reported so that they can be assessed to determine whether they are covered by the standard. Thus, the Agency's concern is with the proper reporting of MSD injuries and illnesses, not on the design of the employer's incentive program. If such programs have the effect of discouraging reporting or employee participation, however, employers would not be in compliance with this section of the standard. Thus, because these programs have the potential to discourage reporting, employers should take special care to ensure that they do not do so.

In comments submitted to OSHA in response to requests made in the ANPR, Martin Marietta Energy Systems, Inc., among others, stated that incentive programs may pose possible barriers to early reporting (Ex. 3–151). The International Union of Electrical, Salaried, Machine and Furniture Workers urged OSHA to discourage practices that inhibit early reporting, and specifically pointed to the use of safety contests (Ex. 3–183).

OSHA is not prohibiting the use of safety incentive or award programs, and nothing in the proposed rule would do so. However, OSHA is encouraging employers who wish to use such programs to design them to reward safe work practices, such as active participation in the ergonomics program, the identification of MSD hazards in the workplace, and the reporting of the early signs and symptoms of MSDs, rather than to reward employees for having fewer MSDs or lower rates of MSDs. The differences in these two kinds of programs-those that focus on safe work practices and those that stress fewer reported MSDsis that the former, when coupled with appropriate supervisory feedback to employees, may actually reinforce and encourage the kinds of safe practices and participation that employers need to enhance safety and health, while the latter too often encourage employees not to report.

OSHA would not consider incentive programs to be "illegal" under this rule except where they are applied in a discriminatory way or have a chilling effect on employees' willingness to report. OSHA's practice is to evaluate the recordkeeping system, and the accuracy and completeness of reporting, when it inspects facilities. If no underreporting is apparent, OSHA does not inquire about any incentive programs that may be in place at the facility. However, if there does appear to be underreporting, OSHA evaluates the situation further to determine what is contributing to the underreporting. OSHA would not cite the employer under this standard for having an incentive program unless it was discouraging reporting or participation in the program (§ 1910.912 (c)). OSHA would cite employers for failure to record OSHA recordable injuries and illnesses, but such a citation would be for a violation of the recordkeeping rule, not the ergonomics rule.

It is OSHA's experience that incentive or award programs are not needed to motivate employees who are active participants in workplace safety and health programs, such as the ergonomics program proposed by this standard. Employees involved in effective workplace programs already receive feedback from their co-workers, supervisors, and managers on safe work practices, regularly provide such feedback to others, and are "rewarded" by being full participants in achieving a safe and healthful workplace.

Likewise, only informed employees can truly participate effectively in a workplace ergonomics program. Employees who have received adequate information and training on ergonomic hazards in their workplace can act as "another pair of eyes and ears" for their employers. Informed and trained employees can contribute to a workplace culture that values safety and health.

Fourth, proposed paragraph (d) would require that employers "communicate 'periodically' with employees about the program and their concerns about MSDs." Periodic communication between an employer and his or her employees means a regular, two-way exchange of information in which employees receive information about the employer's ergonomics program and its progress, and the employer receives information about MSDs that is of concern to the employees. Although OSHA does not specify a time period for these communications, the frequency of this exchange of information should accurately reflect the needs of a given workplace. For example, OSHA would expect more frequent communication during the start-up

65798

phase of an ergonomics program, when MSD signs or symptoms are reported, and prior to the implementation of workplace changes. At a minimum, communications must be often and timely enough to ensure that employees have the information necessary to protect themselves from MSDs, and have effective input into the operation of the ergonomics program.

Employers will be able to demonstrate this communication by periodically checking to see whether their employees have accurate information about the process for reporting MSD signs or symptoms. Employees should be able to state the various steps of this process, or at a minimum, the first step in the reporting process. Additionally, employers will be able to inspect the reports themselves (if they are in writing) to determine whether employees are actually reporting MSD signs or symptoms and if they are reporting them early.

Section 1910.913 What ways must employees have to participate in the ergonomics program?

Employees (and their designated representatives) must have:

(a) A way to report MSD signs and symptoms;

(b) Prompt responses to their reports;

(c) Access to this standard and to information about the ergonomics program; and

(d) Ways to be involved in developing, implementing and evaluating each element of the ergonomics program.

Proposed section 1910.913 of the ergonomics program standard informs employers of OSHA's specific requirements for employee participation. It provides an answer to the question, "What ways must employees have to participate in the ergonomics program?" Proposed paragraph (a) contains the requirement that employees, and their designated representatives, if the employees are represented by a union or unions, must have a way to report MSD signs and symptoms. This proposed provision requires employers to establish a clear process for reporting MSD signs and symptoms and to make that process known to his or her employees, so that reports are received in a timely and systematized manner. For example, employees must know whom to make reports to. These reporting systems may be either formal or informal, depending on the nature and size of the affected employee population. The intention of this provision is for a means of communication to be available and for employees to know how to have access to the system.

Prompt answers to employee reports are necessary so that employees know that their reports have been received and considered. Paragraph (b) of section 1910.913 of the proposed ergonomics program standard requires that employees and their designated representative(s), where applicable, receive prompt responses to their reports. OSHA believes that a timely and good faith response is essential to reinforce the reporting and information exchange process. Quick responses to employee reports are a way to demonstrate management leadership of the ergonomics program. The requirements in proposed paragraphs (a) and (b) of section 1910.913 are the complements to proposed section 1910.916, which requires employers to identify at least one person to receive and respond promptly to employee reports of MSD signs or symptoms, and to take the action this standard requires.

Proposed paragraph (c) of section 1910.913 states that employees, and their designated representative(s), if applicable, must have "access to this standard and to information about the ergonomics program." Such information includes: the assignment of responsibilities under the program; job hazard analysis results; hazard control plans; and records of reports related to the occurrence of covered MSDs and the identification of MSD hazards; ergonomic program evaluation results; and lists of alternative duty jobs. Additionally, employees must be provided with access to a copy of this Ergonomics Program standard. Employers can comply with this provision by posting a copy of the standard on the bulletin board. OSHA believes that employees must have this information to meaningfully participate in the ergonomics program. However, employee access to information does not include access to confidential or private information the employer may have that is of a personal nature, such as medical records.

Assuring employee access to information related to their safety and health on the job is not unique to this proposed standard. Employers are already obligated to provide employees with access to their exposure and medical records by the requirements set forth in OSHA's standard "Access to Employee Exposure and Medical Records" (29 CFR 1910.1020). Additionally, OSHA requires employers covered by the Process Safety Management standard (29 CFR 1910.119) to provide employee access to process hazard analyses and all other information required to be developed under that standard.

Paragraph (d) of section 1910.913 proposes that employees and their designated representatives, if applicable, must have "ways to be involved in developing, implementing and evaluating each element of the ergonomics program." Element of ergonomics program refers to elements that are required by this standard, as listed in proposed section 1910.905. OSHA believes that employees must be involved in these important elements of an ergonomics program in order for the program to be effective. For example, when it comes to job hazard analysis and control, no one knows the job better than the employee(s) who does the job on a regular basis. Employees are also most likely to have valuable input regarding the most effective and inexpensive solutions to MSD hazards related to their jobs.

For example, employees must have input in the development, implementation, and evaluation of ergonomic training programs, where training is required under this standard. Employees themselves are the best advisors regarding effective training program content and level of understanding for sometimes complex training material. Obviously, in workplaces where the primary language of some of the employees to be trained is not English, employees must play a critical role in assuring that the training material is presented in language that is understood by the employees. In many cases, that language will be English, because many workers will have acquired a good understanding of English. The standard intends, however, that the training program content be understood by all employees who are required to receive training.

Employees must also be involved in evaluating the effectiveness of the ergonomics program and the control measures that are implemented. OSHA believes that the employees who perform jobs that have MSD hazards are in the best position to know whether or not the ergonomics program and control measures are effective as implemented or if they need to be modified. To effectively eliminate MSD hazards, employers and employees must form a partnership, with each contributing his or her unique expertise to achieve the goals of the ergonomics program. 65800

The nature, form, and extent of how employers must provide employees with opportunities to participate will vary among workplaces. Each workplace and workforce is different, and what will be effective will vary, depending on such factors as:

- The nature of the MSD hazards;
- The number and type of problem jobs in the workplace;
- Past experience with employee participation programs;
- The presence or absence of a union;
- The general safety and health culture of the workplace;
- Relevant state or local laws; and
- The employer's financial resources.

OSHA proposes to provide great latitude to each employer, in consultation with employees, to find the optimal means for achieving the participation required by this proposed standard in their workplace.

Hazard Information and Reporting (§§ 1910.914–1910.916)

Proposed sections 1910.914–1910.916 would require employers whose employees work in manufacturing or manual handling operations, or in jobs in which a covered MSD has occurred, to provide employees in those jobs with basic information about musculoskeletal disorders (MSDs), including their signs and symptoms and how to recognize them. Some signs and symptoms of MSD problems are obvious, such as trigger finger, while others, such as the early stages of tendinitis, may be more subtle. However, explaining the nature of the problem, the characteristic signs and symptoms, and the importance of early reporting is a necessary component of any ergonomics program.

The proposed requirements in these sections are designed to ensure that employers with high-risk employees, such as those in manual handling and manufacturing jobs, have a system in place that will respond appropriately if a covered MSD is reported. In order for employees to report the first signs or symptoms of an MSD, they must recognize those signs and symptoms and understand the urgency of reporting them to the employer promptly. To achieve this end, the proposed rule requires employers to establish a system that includes an MSD reporting system. These sections also require that employers provide pertinent information to employees in problem jobs; this information must address the signs and symptoms of MSDs and common MSD hazards.

These sections stress the importance of early reporting to ensure that employees with MSD signs or symptoms receive help before serious damage occurs. Additionally, the early reporting of MSDs helps to avoid the development of MSD signs or symptoms in other employees in the workplace in the same job. Receiving reports from employees and reviewing available information is an easy and straightforward way to identify problem jobs. For example, employers who follow up on employee reports of MSD signs or symptoms, such as undue strain, localized fatigue, discomfort, or pain that does not go away after overnight rest will be able to take preventive action at the earliest stages.

OSHA's proposed reporting system is a tool for secondary prevention of MSDs. Its purpose is to identify employees with covered MSDs before they would otherwise seek health care for their signs or symptoms. Thus, by design, the reporting system should be highly sensitive, *i.e.*, identify both those employees who definitely have a covered MSD as well as those who, upon further evaluation, are found not to have a covered MSD. OSHA believes this approach is appropriate because certain requirements of this proposed rule are triggered by the occurrence of a covered MSD. Reporting all signs or symptoms of MSDs will help to ensure that covered MSDs are properly identified.

It is important to note that reporting of all signs or symptoms of MSDs through this system does not mean that all of these cases will turn out, on further investigation, to be OSHA recordable cases. Once an employee reports signs or symptoms of an MSD, his or her case would need to be evaluated for OSHA recordability. If the case is determined to be an OSHA recordable MSD and in addition meets the screening criteria (see § 1910.902), it is a covered MSD as defined by the proposed standard.

The information that employers would be required to provide to employees under these sections is general information about MSDs and common MSD hazards. This information, for example, would not have to be specific about the precise conditions or MSD hazards of a particular job. Job-specific training that results from a job hazard analysis is only required if the requirements in the sections that address training (§§ 1910.9 23–928) are triggered by the occurrence of a covered MSD. Examples of the "big picture" information that would be required by section 1910.915 include: general hazards associated with MSDs; what musculoskeletal disorders are and the signs and symptoms they cause; the importance of early reporting of MSD signs and symptoms to full recovery; and information about the systems in place to handle employee reporting of MSD signs and symptoms. The intent of this section is to make employees aware of MSDs and common MSD hazards.

In debates over the OSH Act before its passage, Senator Williams stressed that the hidden nature of harmful physical agents made employee awareness of these hazards critically important to providing them with adequate protection from excessive exposure (Legislative History, at 415). MSD hazards are an example of harmful physical agents. This observation continues to be true today, and is particularly apparent in the case of MSDs, which are widely underreported, in part because neither employers nor employees make the link between workplace risk factors and the signs and symptoms of MSDs.

Section 1910.914 What is my basic obligation?

You must set up a way for employees to report MSD signs and symptoms and to get prompt responses. You must evaluate employee reports of MSD signs and symptoms to determine whether a covered MSD has occurred. You must periodically provide information to employees that explains how to identify and report MSD signs and symptoms.

Proposed section 1910.914 informs employers of what they are required to do to facilitate employee reporting of MSD signs and symptoms. There are three proposed obligations under this section. First, employers would be required to: "set up a way for employees to report MSD signs and symptoms and to get prompt responses." By using the word "way," OSHA has created flexibility for employers to use either formal or informal approaches to establishing a reporting system. Large employers may decide that a formal system of reporting that includes written documentation is appropriate to ensure that nothing falls through the cracks. Employers with fewer than 10 employees, on the other hand, may find that oral reporting systems are adequate. Many employers may already have reporting systems in place that can be adapted to accommodate the requirements of the proposed Ergonomics Program standard. However, regardless of how methods are tailored to meet the needs

of a specific workplace and workforce, the process must be systematic and accessible to all employees.

The MSD signs and symptoms to be reported are defined in the section of this standard that covers key terms (§ 1910.945). Signs of MSDs are defined as "objective physical findings that an employee may be developing an MSD." Examples of signs of MSDs include:

- Decreased range of motion;
- Decreased grip strength;
- · Loss of function; and
- Deformity.

Symptoms of MSDs are more subjective physical experiences that an employee may report that indicate he or she may be developing an MSD. Examples of MSD symptoms in the affected body part include:

- Numbness;
- Burning:
- Pain;
- Cramping;
- Tingling; and
- Stiffness.

Symptoms can vary in their severity, depending on the amount of exposure an employee has had. Often symptoms may appear gradually and be evidenced as muscle fatigue or pain at work that disappears during rest. Usually symptoms become more severe as exposure continues. For example, at first tingling may continue during rest, then numbness or pain may make it difficult to perform the job, and finally pain may be so severe that the employee is unable to perform physical work activities.

There are several reasons why OSHA believes the proposed reporting system is important for a successful ergonomics program. First, an important trigger in this proposed standard is the occurrence of an MSD. In order for an employer to be made aware of MSDs in his or her workplace, employees must have a mechanism for reporting this information. Second, if an accessible reporting system is not made available to employees, they will be discouraged from reporting MSD signs and symptoms and the ergonomics program will fail. A reporting system that is well-known to employees is one way to ensure employee participation in the ergonomics program.

Section 1910.914 further proposes that "you must evaluate employee reports of MSD signs and symptoms to determine whether a covered MSD has occurred." This requirement has been written to allow maximum flexibility for employers. In order to determine whether an employee who has experienced MSD signs or symptoms actually has a covered MSD, many employers will choose to have employees who report MSD signs or symptoms evaluated by an ergonomist or health care professional. Other employers will use ergonomics committee members or other staff with appropriate training. Some employers may have a health care professional available on-site for employee evaluations, and others may use a contract provider to whom employees are referred. Regardless of who does this evaluation, employers would be required to take reports of MSD signs or symptoms seriously and to provide employees, when appropriate, with early assessment and access to prompt and effective evaluation at no cost to the employees. When the occurrence of a covered MSD is confirmed, employers would be responsible for providing MSD management of

that MSD to the affected employee. Proposed employer obligations for MSD management are found in sections 1910.929–1910.935 and are discussed below in connection with those sections of the proposed standard.

As part of their basic obligation, employers would also be required to "periodically provide information to employees that explains how to identify and report MSD signs and symptoms." The information that would be required to be communicated to fulfill the basic obligation under this section (§ 1910.914) differs from the information to be provided through the training provisions contained in sections 1910.923–1910.928 of the proposed rule. The information to be shared with employees under this section is general information related to MSDs, MSD hazards, and the ergonomics program. Employees need access to this information in order to be alert to the onset of MSD signs or symptoms and to effectively participate in the ergonomics program, as well as to protect themselves while at work.

In order to provide employers with maximum flexibility, the time intervals for these activities have not been specified in the proposed rule. However, in the section on key terms in this standard (§ 1910.945), OSHA states that "periodically means that a process or activity, such as records review or training, is performed on a regular basis that is appropriate for the conditions in the workplace." By using the term "regular basis," OSHA provides employers with a flexible definition that is adaptable to an employer's specific situation. OSHA proposes that information for employees be provided periodically because retention of information diminishes over time.

The section on key terms in this standard, § 1910.945, further defines "periodically" to mean "that the process or activity is conducted as often as needed, such as when significant changes are made in the workplace that may result in increased exposure to MSD hazards." Examples of significant changes in the workplace include the introduction of new equipment, new processes, or new production demands that may increase the likelihood that employees will be exposed to MSD hazards.

Section 1910.915 What information must I provide to employees?

You must provide this information to current and new employees: (a) Common MSD hazards;

(b) The signs and symptoms of MSDs, and the importance of reporting them early;

- (c) How to report MSD signs and symptoms; and
- (d) A summary of the requirements of this standard.

Proposed section 1910.915 informs employers of the specific information they must provide to current and new employees in manufacturing operations, manual handling operations and other jobs with covered MSDs. The provision of this information to employees is necessary to facilitate their active participation in the ergonomics program. Additionally, since the identification of problem jobs is triggered by employee reporting of a covered MSD, informed employees are critical to assure the accuracy of the reporting system, regardless of whether the system is written or oral.

OSHA considers "current" employees to be those in either manufacturing operations, manual handling operations, or other problem jobs at the time this standard becomes effective. "New" employees include newly hired employees, as well as those who are new to manufacturing and manual handling operations or other jobs with covered MSDs, but not necessarily new to the company. At a minimum, OSHA would require that employers provide their employees with information that covers four topics. First, proposed paragraph (a) would require that employers provide information to current and new employees in manufacturing operations, manual handling operations, and other jobs with covered MSDs so they know about the "common MSD hazards." By using the word "common" OSHA means general, as opposed to job specific, MSD hazards.

Second, as stated in paragraph (b), employees must know "the signs and symptoms of MSDs, and the importance of reporting them early." A discussion of MSD signs and symptoms and the importance of early reporting can be found in the summary and explanation of section 1910.914.

The ultimate goal of early reporting of signs and symptoms is to identify MSDs while they are still reversible in order to prevent pain, suffering, and disability due to MSD hazards. Such a goal creates a win-win environment for both employers and employees. Employees are assured that their health and safety will be protected, and employers will benefit from the decreased occurrence and costs of covered MSDs in their workforce.

Third, proposed paragraph (c) would require employers to provide information to their employees in manufacturing operations, manual handling operations and other jobs with covered MSDs so they know how to report MSD signs and symptoms. OSHA does not specify how this information must be shared. It can be communicated either in writing or orally, depending on the nature of the work environment. However, employers must be sure that their affected employees understand how to access this reporting system. This requirement complements the obligation set forth in section 1910.914, which states that employers must set up a way for employees to report MSD signs and symptoms.

Fourth, proposed paragraph (d) would require employers to provide "a summary of the requirements of this standard" to their employees in manufacturing operations, manual handling operations, and other jobs with covered MSDs. OSHA believes that employees are entitled to information about the ergonomic program elements and specific requirements contained in this standard. Moreover, employees must have this information to meaningfully participate in the ergonomics program.

OSHA believes that there are many practical ways that employers would be able to accomplish these proposed requirements. One method that aids the understanding of somewhat technical information is to allow employees an opportunity to ask questions about information presented to them and receive answers to their questions. There are many ways that question and answer sessions can be incorporated into the work schedule. Examples include question and answer sessions that are: organized classroom style; part of regularly scheduled meetings with employees and their supervisors; an outgrowth of informal talks with employees; and incorporated into safety meetings. OSHA believes that merely arranging for employees to view a videotape on common MSD hazards, without an opportunity for discussion or questions and answers, is unlikely to ensure that the necessary information has been effectively communicated.

Another method critical to employee understanding of information related to common MSD hazards and the signs and symptoms of MSDs is to provide the information in the language and at levels the employees comprehend. Commercially available information related to common MSD hazards and MSD signs and symptoms is often available in languages other than English and at various comprehension levels. When purchasing prepared informational materials, employers must consider language and comprehension when making their selections. For employers with predominantly non-English speaking workers, an effective alternative to commercially prepared informational material may be selecting and training a worker who speaks both English and the predominant language of the workforce to deliver MSD hazard information. For employers with workers who cannot read, employers would be required to provide information orally or through visual displays or graphics.

OSHA recognizes that retention periods for information, especially technical information, can sometimes be short, and that it often takes multiple presentations of information before it is effectively understood, processed, and applied. Therefore, OSHA would expect employers to be creative in meeting these proposed obligations. Some additional ideas that employers may consider include: posting information in conspicuous locations as a continuous reminder; frequently changing the message conveyed in the posted information so that it doesn't become stale and invisible; using plain language and terms to communicate the information; incorporating visually appealing pictures or displays; and setting up interactive displays of model work stations so employees can experiment with equipment while they are not engaged in production or service provision.

Section 1910.916 What must I do to set up a reporting system?

You must:

(a) Identify at least one person to receive and respond to employee reports, and to take the action this standard requires.

(b) Promptly respond to employee reports of MSD signs or symptoms in accordance with this standard.

Proposed section 1910.916 advises employers of what they must "do to set up a reporting system." This section contains two requirements that employers must meet. First, proposed paragraph (a) would require that employers "identify at least one person to receive and respond to employee reports, and to take the action this standard requires." These proposed requirements provide additional support and encouragement for employees to report MSD signs and symptoms. If employees are expected to report MSD signs and symptoms, there must be at least one person assigned the responsibility to receive and respond to the reports and act upon them.

The employer may decide who the person or persons to receive such reports should be and how many persons are needed. In many places of employment, all front-line supervisors have the responsibility to receive and respond to reports of work-related injuries and illness. In other workplaces, a safety officer or safety committee has the responsibility to receive and respond to such reports. In still other companies an occupational health nurse may be available to receive and respond to reports of MSD signs and symptoms.

Small employers, on the other hand, may choose to carry out these responsibilities themselves instead of delegating them to others. For example, a small employer could simply make sure that all employees are encouraged to report MSD signs and symptoms directly to him or her. In response to those reports, that same small employer would then also be the designated individual to ensure that the appropriate action, as required by this standard, is initiated when the employee has a covered MSD. In the proposed standard the choice of designee is left to the employer, because OSHA recognizes that various employers may elect to implement this provision differently.

Second, proposed paragraph (b) of this section would require employers to " promptly respond to employee reports of MSD signs or symptoms in accordance with this standard." The summary and explanation for most of this requirement has been previously discussed in section 1910.914, which covers the employer's basic obligation. Any employee reports of MSD signs or symptoms must be taken seriously by the employer; if a covered MSD has occurred, the employee's job is a problem job, and the employer must then comply with the job hazard analysis and control provisions of sections 1910.917 through 1910.922. Such reports may also indicate that an element(s) of the ergonomics program is not properly functioning. Thus, employers must critically evaluate employee reports of MSD signs or symptoms and determine what actions must be taken to comply with the requirements of this proposed Ergonomics Program standard.

Job Hazard Analysis and Control (§§ 1910.917-1910.922)

This part of the Summary and Explanation discusses the proposed requirements for Job Hazard Analysis and Control (§§ 1910.917–1910.922). It describes the proposed requirements, provides information on the process of job hazard analysis and control, and presents examples of controls that have been used effectively by employers to eliminate or materially reduce MSD hazards.

Job hazard analysis and control is the heart of any ergonomics program because it is the first step in eliminating or materially reducing MSD hazards. Through job hazard analysis, employers identify and assess where and how employees' physical capabilities have been exceeded in a given job. It does this by identifying what aspects of the physical work activities and conditions of the job and what ergonomics risk factors may be causing or contributing to the MSD hazards.

Once MSD hazards have been identified, the next step is to eliminate or control them. An effective hazard control process involves identifying and implementing control measures to obtain an adequate balance between worker capabilities and work requirements so that MSDs are not reasonably likely to occur (Karwowski and Salvendy, *Ergonomics in Manufacturing*, 1998, Ex. 26–1419).

OSHA is proposing a flexible approach to the analysis and control of MSD hazards. A flexible approach helps to ensure that the required job hazard analysis and control process is appropriate for a diverse range of employers and is applicable to a variety of different jobs. For example, OSHA believes that both small and large employers will be able to use the job hazard analysis and control provisions of the standard and will be able to comply with them.

Section 1910.917 What is my basic obligation?

You must analyze the problem job to identify the "ergonomic risk factors" that result in MSD hazards. You must eliminate the MSD hazards, reduce them to the extent feasible, or materially reduce them using the incremental abatement process in this standard. If you show that the MSD hazards only pose a risk to the employee with the covered MSD, you may limit the job hazard analysis and control to that individual employee's job.

OSHA is proposing that employers analyze jobs in which a covered MSD is reported. (In the proposed rule these jobs are called "problem jobs.") If employers determine, through the job hazard analysis, that there are physical work activities and work conditions in the problem job that are reasonably likely to be causing or contributing to the covered MSD, they would be required to implement controls to achieve one of these control endpoints: eliminate MSD hazards, reduce hazards to the extent feasible, or materially reduce the hazard (following the incremental abatement process in § 1910.922). (The control endpoints in this basic obligation section would also apply to those ergonomics programs that might be grandfathered in under § 1910.908.)

1. Covered MSDs

OSHA is proposing to limit employers' obligation to analyze and control MSD hazard requirements to jobs in which covered MSDs have been reported after the date the Ergonomics Program Standard becomes effective. This means that the only employers who would have to analyze and control jobs are those who have determined that a covered MSD has occurred in their workplace.

Many stakeholders support limiting job hazard analysis and control to jobs in which there is an identified MSD hazard, such as an injury (Exs. 3–56, 3–99, 3–114, 3–133, 3–161, 26–1370). Other stakeholders suggested that an ergonomics rule should require employers to analyze and control any job in which employees are exposed to MSD hazards (Exs. 3–141, 3–183, 3–184). OSHA requests comment on whether job hazard analysis and control should be limited to jobs with covered MSDs or expanded to include jobs in which employees are exposed to MSD hazards, even if no injuries have been reported.

2. Problem Jobs

OSHA is proposing that employers must do hazard analysis and control in problem jobs. The requirement that employers analyze jobs with covered MSDs is not limited to the injured employee's job or workstation. It also includes the workstations of others in that job in the establishment who are exposed to the same physical work activities and conditions and thus the same MSD hazards. If the job is performed on more than one work shift in the establishment, the analysis must include employees from the other shifts who are to exposed the same physical work activities and conditions and thus the same MSD hazards. Including in the analysis other employees who perform the same physical work activities is an important proactive measure for preventing other employees from developing the type of MSD that has already occurred at least once among employees who are doing the same type of tasks. (However, the employer would not be required to analyze the same job performed at other establishments of the company.)

OSHA is proposing that the analysis must include all jobs involving the same physical work activities and conditions as those where a covered MSD has occurred, regardless of whether those jobs have the same job title. Using job titles/ classifications to determine which jobs are analyzed is not necessarily relevant in terms of safety and health concerns. First, jobs involving the same physical work activities and conditions may have different titles if there are working supervisors/managers, a seniority system, or different work shifts. For example, "Fabricator II" on the overnight shift may be performing the same physical work activities as "Junior Fabricator" or "Apprentice Fabricator" on the day shift. If so, they all may be at increased risk of developing an MSD.

Second, relying on job titles may group together employees who have the same title but whose jobs are quite different. For example, all "assembler" jobs on an auto assembly line may not involve the same physical work activities or conditions. One assembler may bolt on a door, another puts on the bumper, while the third one installs the dashboard. Analyzing these jobs as one group may not be helpful because the physical work activities may be so different that the employees are not exposed to the same risk factors and, as a result, the same controls will not work.

Although employees in jobs in the workplace must be included in job hazard analysis if their jobs involve the same physical work activities and conditions, OSHA recognizes that jobs may not have the same activities and conditions just because employees use the same equipment or are working on the same product. For example, employees do not have to be included if their physical work activities differ in terms of activities and conditions. For example, VDT users may not be considered to be in the same job where one user does inputting for more than 4 hours a day at a modular VDT workstation and the other uses the VDT on the desk only to read and send e-mail messages. These two employees have significantly different levels of exposure to ergonomic risk factors. The fact that employees are working on the same motorcycle assembly line does not necessarily mean they are performing the same assembly job. One employee on that line may be screwing on the shock absorbers, where he is exposed to awkward postures and force, while another employee is exposed to forceful lifting and lowering while putting on the wheels.

On the other side of the same job issue, where employers show that the problem is limited to the employee who reported the MSD, they may limit job hazard analysis and control to addressing the MSD hazards that are affecting that individual employee. They also may limit the remaining elements of their program, such as training, to that individual employee.

Evidence in the record suggests that there are likely to be situations in which the physical work activities or conditions only pose a risk to the reporting employee. For example, an employee in a commercial bakery may report a back or shoulder MSD related to extended reaches involved in sorting rolls. However, other employees who have performed the job for several years do not have (and never have had) difficulties performing the physical work activities of the job. In this case, an employer might conclude that the problem is limited to the injured employee. In this situation, the employer could limit the response (*e.g.*, analysis, control, training) to physical work activities and conditions confronting that injured employee.

Another example might involve manufacturing assembly line job where an employee is much shorter than other employees. The employee reports persistent shoulder and elbow pain, which the employer observes is caused by having to reach higher than the other employees to perform the job tasks. This may also be an appropriate case for the employer to focus the analysis and control efforts on the employee who reported the problem.

Section 1910.918 What must I do to analyze a problem job?

You must:

(a) Include in the job hazard analysis all of the employees in the problem job or those who represent the range of physical capabilities of employees in the job;

(b) Ask the employees whether performing the job poses physical difficulties, and, if so, which physical work activities or conditions of the job they associate with the difficulties;

* * * * *

An ergonomics job hazard analysis is the employer's process for pinpointing the work-related causes of MSDs. It involves examining the workplace conditions and individual elements or tasks of a job to identify and assess the ergonomic risk factors that are reasonably likely to be causing or contributing to the reported MSDs (Ex. 26–2). Job hazard analysis can also be a preventive measure. That is, it is used to identify jobs and job tasks where MSDs and MSD hazards are reasonably likely to develop in the future.

Job hazard analysis is an essential element in the effective control of MSD hazards. In many situations, the causes of MSD hazards are apparent after discussions with the employee and observation of the job, but in other jobs the causes may not be readily apparent. In part, this is because most MSD hazards involve exposure to a combination of risk factors (*i.e.*, multifactoral hazard). For example, it may not be clear in a repetitive motion job whether exposure to repetition, force or awkward postures is the risk factor that is causing the problem.

The job hazard analysis is also important to pinpoint where the risk of harm exists and to rule out aspects of the job that do not put employees at risk. In this sense, a job hazard analysis is an efficient way to help employers focus their resources on the most likely causes of the problem so that the control strategy they select has a reasonable expectation of eliminating or materially reducing the MSD hazards. It also provides employers with the information they need to target their efforts to those jobs or tasks that may pose the most severe problems.

In this proposed standard, the job hazard analysis also serves another purpose. It is a systematic method for confirming whether the employer's initial determination that the MSD is work-related was correct. This is an important step for those employers whose ergonomics programs include early intervention when employees report MSDs. For example, a number of employers said that they provide MSD management first (i.e., immediate restricted work activity whenever an employee reports MSD signs or symptoms), and afterward look to see whether they need to take action to fix the job. For these employers, the job hazard analysis includes two parts: first, after careful examination the employee is determined by the analysis to be exposed to ergonomic risk factors to the extent that a covered MSD is reasonably likely to occur; and second, the employers has determined that no job fix is needed. The job hazard analysis steps in such a case help employers who have an effective reporting and MSD management system and who have relied on a preliminary determination to trigger medical intervention not to go further than is necessary to address the hazard.

The proposed rule does not require that employers use a particular method for identifying and analyzing MSD hazards. Employers are free to select the method or process that best fits the conditions of their workplaces, and there are many different approaches currently in use (see, for example, Exs. 26–2, 26–5). Some employers use simple and fairly informal procedures to analyze their problem jobs. This is especially true for employers who have only limited or isolated problems. For example, the United States General Accounting Office reported that the job hazard analysis process for the ergonomics programs they reviewed often focused only on the particular job element that was thought to be the problem (Ex. 26-5). For other employers, the process may be very detailed or more formalized. For example, their process may include job-task breakdown, videotaping or photographing the job, job or hazard checklists, employee questionnaires, use of measuring tools, or biomechanical calculations (Ex. 26-2). For example, checklists, together with other screening methods such as walk-through observational surveys, and worker and

65804

supervisory interviews, employee symptom or discomfort surveys, are recognized ergonomic evaluation methods (Exs. 26–2, 26–3, ANSI Z–365 Draft, 1997, Ex. 26–1264). A few of these methods are described in this section. Information on other methods of job hazard analysis are included in the public docket of this rulemaking. (Exs. 26–2, 26–5). According to this information and stakeholder comments, the job hazard analysis methods employers use have the following steps or activities in common. OSHA has designed the proposed job hazard analysis requirements around these steps:

• Obtaining information about the specific tasks or actions the job involves;

• Obtaining information about the job and problems in it from employees who perform the job;

- Observing the job;
- · Identifying specific job factors; and

• Evaluating those factors (*e.g.*, duration, frequency and magnitude) to determine whether they are causing or contributing to the problem (Ex. 26–2, 26–5, 26–1370).

The proposed rule requires that the hazard analysis and control of problem jobs be conducted by person(s) who have received training in the process of analyzing and controlling MSD hazards (See § 1910.925).

1. Paragraph (a)

Paragraph (a) of proposed § 1910.918 would require that, if the employer does not show that the MSD hazards only pose a risk to the employee who has the covered MSD, the employer must do a job hazard analysis for other employees in the problem job as well as for the injured employee. Doing a job hazard analysis for all employees in a problem job ensures that employers have available the most complete information about the causes of the problem when they are identifying and assessing ways to control MSD hazards. Having this information also helps to ensure that the controls employers select will eliminate or materially reduce MSD hazards for all employees in the job.

At the same time, OSHA is aware that conducting a job hazard analysis that covers all employees in a problem job may be burdensome for some employers. For example, some employers may have large numbers of employees who perform the same job at one workplace (*e.g.*, telephone operators, customer service representatives, catalog sales representatives, data processors, nurses aides, package handlers, sorting and delivery persons). Conducting a job hazard analysis for each one of these employees could be time and resource intensive. In addition, if the controls are likely to be the same for all of the employees in a particular job, continuing to conduct job hazard analyses after a certain point may have diminishing returns.

Doing job hazard analysis for all employees also may be difficult in jobs that do not have fixed workstations (*e.g.*, beverage delivery, package delivery, furniture moving, appliance delivery, home repair, visiting nurse, home health aide). Some of these jobs may have constantly changing work conditions, all of which it may not be possible to analyze.

Therefore, OSHA is proposing in paragraph (a) that employers not be required to conduct a job hazard analysis for each employee in a problem job. Under the Ergonomics Program Standard, employers would be allowed to limit the number of employees' jobs that they analyze, provided that the jobs they do analyze represent the range of physical capabilities of all of the employees who currently are in the job. The intention of this provision is to reduce the job hazard analysis burdens on employers, who would otherwise have to do many individual hazard analyses, while at the same time ensuring that the process accurately identifies and does not underestimate the exposure of employees to the MSD hazards in the problem job.

To ensure that the job hazard analysis is an accurate estimate of exposure, employers would be required to do a job hazard analysis for a sufficient number of employees in the job (from all work shifts) for the analysis to be representative of all of the employees in the problem job in terms of their physical work activities. To illustrate, to get an accurate estimate of exposure to MSD hazards of all employees in an assembly line job, an employer may have to include the following employees in the hazard analysis group:

• Shortest employees in the job because they are likely to have to make the longest reaches or to have a working surface that is too high,

• Tallest employees because they may have to maintain the most excessive awkward postures (*e.g.*, leaning over the assembly line, reaching down with the arms) while performing tasks,

• Employees with the smallest hands because they may have to exert considerably more force to grip and operate hand and power tools,

• Employees who work in the coldest areas of the workplace because they may have to exert more force to perform repetitive motions, and

• Employees who wear bifocals because they may be exposed to awkward postures (*e.g.*, bending neck back to see).

2. Paragraph (b)—"Ask employees"

Paragraph (b) of this section would require employers to consult with employees as part of the job hazard analysis process. Talking or consulting with employees in a problem job helps to ensure that the employer has the complete picture about the problems in a job, especially if the job hazard analysis includes only a limited number of employees. Where the job hazard analysis is limited, consulting with all employees during the hazard analysis and control process is an effective way to gain employee acceptance and minimize resistance to change when implementing controls and job modifications become necessary. Nonetheless, for the reasons discussed in paragraph (a) of this section, OSHA is not proposing to require that employers consult with every employee during the job hazard analysis process, provided that employers consult with at least those employees whose jobs are being analyzed.

Many employers have told OSHA that talking with employees is a quick and easy way to find out what kind of problems are in the job (Ex. 26–1370). They said that talking with employees is often the best way to identify the causes of the problem and to identify the most cost-effective solutions to it (Ex. 26–1370).

Many stakeholders have said that employee input at the job hazard analysis stage is essential (Ex. 26–1370). A comment from Johnson & Johnson sums up this opinion:

Hazards cannot be addressed efficiently without an accurate evaluation of the situation. The line employee is one of the best sources of this information * * * [they are] local process experts (Ex. 3–232).

Discussions with employers who have set up ergonomics programs, pursuant to corporate settlement agreements with OSHA, also confirm the necessity of employee input in the job hazard analysis (Ex. 26–1420). A number of these employers said that employees need to be involved in the analysis and control process because "no one knows the job better than the person who does it" (Ex. 26–1420). Other stakeholders echo this belief, saying that employees have the best understanding of what it takes to perform each task in a job, and thus, what parts of the job are the hardest to perform or pose the biggest difficulties:

"Job analysis should include input from the workers themselves. The employees can best tell what conditions cause them pain, discomfort, and injuries. They often have easy and practical suggestions on how such problems can be alleviated." American Federation of State, County and Municipal Employees (Ex. 3–164).

Involving employees, in addition to helping to ensure that the job hazard analysis is correct, can make the job hazard analysis and control process more efficient. Employees can help employers pinpoint the causes of problems more quickly and, according to a number of stakeholders, employees often come up with some of the best practical, no-cost or cost-effective, solutions (Ex. 26–1370). The American Health Care Association agrees:

Employers and employees alike who work in the industry are in the best possible position to identify risk factors in their workplace and to develop prevention methods that concentrate on the significant problems unique to their particular industry's environment (Ex. 3–112).

There are many different ways in which employers can comply with the requirement to ask employees about the problem job, and OSHA does not intend to require employers to use a certain method. Employers are free to use any method to get information from employees about the problems in the job. Employers may do something as simple as informally talking with employees while observing the job being performed. Consulting with employees in the problem job can be made part of a regular staff or production meeting or "toolbox chat." Employers may ask employees through surveys/questionnaires and more formal employee interviews. Many employers have developed very effective tools for gathering important job information from employees who do the job.

AMP Inc., a manufacturer of electronic components, with 300 employees, uses a one-page "Ergonomic Evaluation Form" that asks employees to answer simple "yes/no" questions about the employee's ease and comfort when performing certain job tasks. After the company's ergonomics team (comprised of line employees) reviews the form, a member of the team interviews the employee. (Ex. 26–5).

Paragraph (b) would require that employers ask employees whether performing the job poses physical difficulties. This language should not be interpreted as requiring employers to conduct symptom or discomfort surveys. Rather, the intention of this provision is for employers to ask employees to help identify the physical work activities, job conditions and ergonomic risk factors that may be making the job difficult to perform.

Section 1910.918 What must I do to analyze a problem job?

- You must:
- * * * *

(c) Observe the employees performing the job to identify which of the following physical work activities, workplace conditions and ergonomic risk factors are present:

PHYSICAL WORK ACTIVITIES AND CONDITIONS	ERGONOMIC RISK FACTORS THAT MAY BE PRESENT
(1) Exerting considerable phys- ical effort to complete a mo- tion	(i) Force(ii) Awkward postures(iii) Contact stress
(2) Doing same motion over and over again	(i) Repetition(ii) Force(iii) Awkward postures(iv) Cold temperatures
(3) Performing motions con- stantly without short pauses or breaks in between	 (i) Repetition (ii) Force (iii) Awkward postures (iv) Static postures (v) Contact stress (vi) Vibration
(4) Performing tasks that in- volve long reaches	(i) Awkward postures(ii) Static postures(iii) Force
(5) Working surfaces are too high or too low	(i) Awkward postures(ii) Static postures(iii) Force(iv) Contact stress
(6) Maintaining same position or posture while performing tasks	(i) Awkward posture(ii) Static postures(iii) Force(iv) Cold temperatures
(7) Sitting for a long time	(i) Awkward posture(ii) Static postures(iii) Contact stress
(8) Using hand and power tools	 (i) Force (ii) Awkward postures (iii) Static postures (iv) Contact stress (v) Vibration (vi) Cold temperatures
(9) Vibrating working surfaces, machinery or vehicles	(i) Vibration(ii) Force(iii) Cold temperatures
(10) Workstation edges or objects press hard into muscles or tendons	(i) Contact stress
(11) Using hand as a hammer	(i) Contact stress(ii) Force
(12) Using hands or body as a clamp to hold object while performing tasks	(i) Force(ii) Static postures(iii) Awkward postures(iv) Contact stress
(13) Gloves are bulky, too large or too small	(i) Force(ii) Contact stress

PHYSICAL WORK ACTIVITIES AND CONDITIONS	ERGONOMIC RISK FACTORS THAT MAY BE PRESENT	
MANUAL HANDLING (Lifting/lowering, pushing/pulling, and carrying)		
(14) Objects or people moved are heavy	 (i) Force (ii) Repetition (iii) Awkward postures (iv) Static postures (v) Contact stress 	
 (15) Horizontal reach is long (Distance of hands from body to grasp object to be handled) 	 (i) Force (ii) Repetition (iii) Awkward postures (iv) Static postures (v) Contact stress 	
 (16) Vertical reach is below knees or above the shoulders (Distance of hands above the ground when object is grasped or released) 	 (i) Force (ii) Repetition (iii) Awkward postures (iv) Static postures (v) Contact stress 	
(17) Objects or people are moved significant distance	 (i) Force (ii) Repetition (iii) Awkward postures (iv) Static postures (v) Contact stress 	
(18) Bending or twisting during manual handling	(i) Force(ii) Repetition(iii) Awkward postures(iv) Static postures	
(19) Object is slippery or has no handles	(i) Force(ii) Repetition(iii) Awkward postures(iv) Static postures	
(20) Floor surfaces are uneven, slippery or sloped	(i) Force(ii) Repetition(iii) Awkward postures(iv) Static postures	

1. Paragraph (c)

Paragraph (c) of proposed § 1910.918 requires employers to do the following:

· Observe the employee performing the job,

• Identify whether any of the physical work activities or conditions listed in the section are present, and

• Identify whether any of the relevant ergonomic risk factors listed in the section are involved in the particular work activity or condition.

a. "Observe" employees performing the job. The proposed rule requires employers to watch employees perform the physical work activities of the job and look at the conditions under which the job is performed. Job observation allows the employer to see how the employee does the job and provides information about the workstation layout, tools, equipment and general environmental conditions in the workplace.

There are several ways employers may comply with the observation requirement of the proposed standard. Employers may simply watch employees perform the job tasks. Often, all it takes to identify the problem and how to solve it is to watch the employee do the job. For example, watching a data processor reaching to use the mouse because the keyboard tray is not long enough to accommodate it may be all it takes to identify the likely cause of the employee's shoulder pain.

Videotaping the job is a common practice for "observing" jobs. A number of employers, especially in situations where the work activities are complex or the causes of the problem may not be easily identifiable, say that they videotape or photograph the job. These employers find it helpful to be able to refer to a record of the job while evaluating the ergonomic risk factors or identifying and assessing possible control measures (Ex. 26–1370).

"Job task analysis" is another job hazard analysis process that is widely used. This process involves breaking the job down into its various discrete elements or actions and then identifying and evaluating or measuring the extent to which the risk factors that are present in the physical work activities and conditions are reasonably likely to be contributing to the MSD hazard (Exs. 26–2, 26–1247). To do a job task breakdown, a number of employers look at the job as a series of individual, distinct tasks or steps (Exs. 26– 2, 26–5, 26–1247, 26–1370). Focusing on each task allows for easier identification of the physical activities required to complete the job. While observing the job employers record a description of each task for use in later risk factor analysis as well as other information that is helpful in completing the analysis:

- · Tools or equipment used to perform task,
- Materials used in task,
- Amount of time spent doing each task,
- · Workstation dimensions and layout,
- Weight of items handled,
- Environmental conditions (cold, glare, blowing air),
- Vibration and its source,
- Personal protective equipment worn (Ex. 26-2).

Many employers use hazard identification and analysis checklists to help focus the job observation process. OSHA agrees that well designed checklists, when used in the context for which they are intended, do provide a range of employers, especially small business owners, with effective alternatives to hiring a consultant. There are many ways in which checklists may be useful: identifying physical work activities and conditions, identifying ergonomic risk factors, evaluating jobs, prioritizing jobs for further analysis, and providing a systematic review of risk factors.

b. Identify physical work activities, workplace conditions and ergonomic risk factors. Paragraph (c) would require that, as part of the job observation, employers identify the physical work activities, workplace conditions, and ergonomic risk factors present in the problem job that may be causing or contributing to the MSD hazard. Identifying the presence of physical work activities and conditions is the starting point for pinpointing the hazards the job may involve. Once the applicable activities and conditions are identified, employers would have to determine whether any of the ergonomic risk factors that OSHA has listed as being potentially relevant to those activities and conditions are present.

c. Ergonomic risk factors. Ergonomic risk factors are the aspects of a job or task that impose a biomechanical stress on the worker. Ergonomic risk factors are the synergistic

65808

elements of MSD hazards. In the Health Effects section of this preamble (section V), OSHA discusses the large body of evidence supporting the finding that exposure to ergonomic risk factors in the workplace can cause or contribute to the risk of developing an MSD. This evidence, which includes thousands of epidemiologic studies, laboratory studies, and extensive reviews of the existing scientific evidence by NIOSH and the National Academy of Science, shows that the following ergonomic risk factors are most likely to cause or contribute to an MSD:

- Force
- Repetition
- Awkward postures
- Static postures
- Vibration
- Contact stress
- Cold temperatures

These risk factors are described briefly below (a more detailed discussion of ergonomic risk factors is included in the Health Effects section):

Force. Force refers to the amount of physical effort that is required to accomplish a task or motion. Tasks or motions that require application of higher force place higher mechanical loads on muscles, tendons, ligaments, and joints (Ex. 26–2). Tasks involving high forces may cause muscles to fatigue more quickly. High forces also may lead to irritation, inflammation, strains and tears of muscles, tendons and other tissues.

The force required to complete a movement increases when other risk factors are also involved. For example, more physical effort may be needed to perform tasks when the speed or acceleration of motions increases, when vibration is present, or when the task also requires awkward postures.

Force can be internal, such as when tension develops within the muscles, ligaments and tendons during movement. Force can also be external, as when a force is applied to the body, either voluntarily or involuntarily. Forceful exertion is most often associated with the movement of heavy loads, such as lifting heavy objects on and off a conveyor, delivering heavy packages, pushing a heavy cart, or moving a pallet. Hand tools that involve pinch grips require more forceful exertions than those that allow other grips, such as power grips.

Repetition. Repetition refers to performing a task or series of motions over and over again with little variation. When motions are repeated frequently (*e.g.*, every few seconds) for prolonged periods (*e.g.*, several hours, a work shift), fatigue and strain of the muscle and tendons can occur because there may be inadequate time for recovery. Repetition often involves the use of only a few muscles and body parts, which can become extremely fatigued while the rest of the body is little used.

Awkward postures. Awkward postures refer to positions of the body (*e.g.*, limbs, joints, back) that deviate significantly from the neutral position ¹ while job tasks are being performed. For example, when a person's arm is hanging straight down (*i.e.*, perpendicular to the ground) with the elbow close to the body, the shoulder is said to be in a neutral position. However, when employees are

performing overhead work (*e.g.*, installing or repairing equipment, grasping objects from a high shelf) their shoulders are far from the neutral position. Other examples include wrists bent while typing, bending over to grasp or lift an object, twisting the back and torso while moving heavy objects, and squatting. Awkward postures often are significant contributors to MSDs because they increase the work and the muscle force that is required.

Static postures. Static postures (or "static loading") refer to physical exertion in which the same posture or position is held throughout the exertion. These types of exertions put increased loads or forces on the muscles and tendons, which contributes to fatigue. This occurs because not moving impedes the flow of blood that is needed to bring nutrients to the muscles and to carry away the waste products of muscle metabolism. Examples of static postures include gripping tools that cannot be put down, holding the arms out or up to perform tasks, or standing in one place for prolonged periods.

Vibration. Vibration is the oscillatory motion of a physical body. Localized vibration, such as vibration of the hand and arm, occurs when a specific part of the body comes into contact with vibrating objects such as powered hand tools (*e.g.*, chain saw, electric drill, chipping hammer) or equipment (*e.g.*, wood planer, punch press, packaging machine). Whole-body vibration occurs when standing or sitting in vibrating environments (*e.g.*, driving a truck over bumpy roads) or when using heavy vibrating equipment that requires whole-body involvement (*e.g.*, jackhammers).

Contact stress. Contact stress results from occasional, repeated or continuous contact between sensitive body tissue and a hard or sharp object. Contact stress commonly affects the soft tissue on the fingers, palms, forearms, thighs, shins and feet. This contact may create pressure over a small area of the body (*e.g.*, wrist, forearm) that can inhibit blood flow, tendon and muscle movement and nerve function. Examples of contact stress include resting wrists on the sharp edge of a desk or workstation while performing tasks, pressing of tool handles into the palms, especially when they cannot be put down, tasks that require hand hammering, and sitting without adequate space for the knees.

Cold temperatures. Cold temperatures refer to exposure to excessive cold while performing work tasks. Cold temperatures can reduce the dexterity and sensitivity of the hand. Cold temperatures, for example, cause the worker to apply more grip force to hold hand tools and objects. Also, prolonged contact with cold surfaces (*e.g.*, handling cold meat) can impair dexterity and induce numbness. Cold is a problem when it is present with other risk factors and is especially problematic when it is present with vibration exposure.

Of these risk factors, evidence in the Health Effects chapter shows that force (*i.e.*, forceful exertions), repetition, and awkward postures, especially when occurring at high levels or in combination, are most often associated with the occurrence of MSDs. Exposure to one ergonomic risk factor may be enough to cause or contribute to a covered MSD. For example, a job task may require exertion of so much physical force that, even though the task does not involve additional risk factors such as awkward postures or repetition, an MSD is likely to occur. For example, using the hand or knee as a hammer (*e.g.*, operating a punch press or using the knee to stretch carpet during installation) alone may expose the employee to such a degree of physical stress that the employee has a significant risk of being harmed.

¹Neutral posture is the position of a body joint has requires the least amount of muscle activity to maintain. For example, the wrist is neutral in a handshake position, the shoulder is neutral when the elbow is near the waist, the back is neutral when standing up straight.

However, most often ergonomic risk factors act in combination to create a hazard. The evidence in the Health Effects section shows that jobs that have multiple risk factors have a greater likelihood of causing an MSD, depending on the duration, frequency and/or magnitude of exposure to each. Thus, it is important that ergonomic risk factors be considered in light of their combined effect in causing or contributing to an MSD. This can only be achieved if the job hazard analysis and control process includes identification of all the ergonomic risk factors that may be present in a job. If they are not identified, employers will not have all the information that is needed to determine the cause of the covered MSD or understand what risk factors need to be reduced to eliminate or materially reduce the MSD hazards.

Although certain of the risk factors described above are easy to identify and it is not difficult to understand why they may be likely to create hazardous exposures, others are not as apparent or observable. Employers who already have ergonomics programs and persons who manage ergonomics programs should not have difficulty identifying risk factors in the workplace. Because these persons have training and experience, ergonomic risk factors are likely to be familiar concepts for them. Through the process of developing and implementing their ergonomics programs these persons have gained a good working knowledge of the ergonomic risk factors that are most likely to be present in their workplaces.

For those employers who are just beginning their programs and have little or no training and experience dealing with ergonomic risk factors, OSHA has tried to make the process of identifying them as workable as possible. Therefore, in the proposed rule OSHA has taken the ergonomic risk factors and the combination of risk factors most associated with the occurrence of MSDs and tried to present them in ways that those with more limited knowledge about ergonomics can readily identify. In this way, the ergonomic risk factors the proposed rule covers are presented in terms of specific and physically observable work activities and conditions. If any of these activities or conditions are present, the table in § 1910.918(c) tells employers which risk factors are likely to be relevant.

OSHA is proposing that employers use this list of physical work activities or conditions as a starting point for hazard evaluation, for several reasons. First, the list of activities and conditions is easy for employers to understand because they will be able to translate them to their own workplaces more readily than would be the case for ergonomic to risk factors. For example, "hand used as a hammer" is more easily understood than the term "contact stress," and "long reaches" graphically explains an "awkward posture" that may be a problem.

Second, the list helps employers quickly focus on the aspects of a job that are most likely to be associated with covered MSDs. At the same time, the list also identifies the risk factors that are most likely to be associated with the activities and/or conditions, which should help employers further focus their analysis. In this way the list serves as a bridge to the combinations of risk factors that studies have shown to be associated with an increased risk of developing work-related MSDs.

Third, having employers start the MSD identification and evaluation process with this list ensures that the analysis will be comprehensive. This is because the list includes the major components of work that have been associated with MSDs.

c. Physical work activities and conditions. The physical work activities and conditions OSHA has included in the proposed rule cover the basic physical aspects of jobs and workstations. These aspects include:

- Physical demands of work;
- Workplace and workstation conditions and layout;
- Characteristics of object(s) that are handled or used; and
- Environmental conditions.

The following table shows the physical work activities and workplace conditions that are associated with those physical aspects:

PHYSICAL ASPECTS OF JOBS AND WORKSTATIONS	EXAMPLES OF PHYSICAL WORK ACTIVITIES AND CONDITIONS ASSOCIATED WITH THE PHYSICAL ASPECT
Physical demands of work	 Exerting considerable physical effort to complete a motion Doing the same motion over and over again Performing motions constantly without short pauses or breaks in between Maintaining same position or posture while performing tasks Sitting for a long time Using hand as a hammer Using hands or body as a clamp to hold object while performing tasks Objects or people are moved significant distances
Layout and condition of the workplace or workstation	 Performing tasks that involve long reaches Working surfaces too high or too low Vibrating working surfaces, machinery or vehicles Workstation edges or objects press hard into muscles or tendons Horizontal reach is long Vertical reach is below knees or above the shoulders Floor surfaces are uneven, slippery or sloped
Characteristics of the ob- ject(s) handled	 Using hand and power tools Gloves bulky, too large or too small Objects or people moved are heavy Object is slippery or has no handles

PHYSICAL ASPECTS OF JOBS AND WORKSTATIONS	EXAMPLES OF PHYSICAL WORK ACTIVITIES AND CONDITIONS ASSOCIATED WITH THE PHYSICAL ASPECT
Environmental Conditions	Cold temperatures

Employers who examine the job in which a covered MSD occurred to identify the physical work activities and workplace conditions in paragraph (c) and then evaluate the risk factors that OSHA has identified as potentially relevant, will be considered to be in compliance with the hazard analysis requirements of the proposed rule.

Exerting considerable force to complete a motion (*i.e.,* **forceful exertions).** It is not difficult to understand why jobs that require employees to apply a lot of physical effort may involve significant exposure to ergonomic risk factors and pose an increased risk of injury. For example, it is easy to see how much biomechanical stress employees are under when you see them grimace while trying to loosen lug nuts on an old tire, shift body weight and stance to wrench open stuck valves, or stiffen the body in order to lift a heavy or bulky object from the floor of a truck. Simply put, forceful exertions like these take more out of a person than tasks that do not require much physical effort. An easy way to confirm whether a task involves forceful exertions is to ask workers who are doing the task, or to try to do it yourself.

Performing forceful exertions requires an application of considerable contraction forces by the muscles, which causes them to fatigue rapidly. The more force that must be applied in the exertion, the more quickly the muscles will fatigue or become strained. Excessive or prolonged exposure to forceful exertions also leads to overuse of muscles and may result in muscle strain, soreness and damage. Performing forceful exertions can also irritate tendons, joints and discs, which leads to inflammation, fluid build up, and constriction of blood vessels and nerves in the area. Increased compression of nerves from the pressure imposed by inflamed tendons or muscle contractions may cause disorders of the nervous system (*e.g.*, carpal tunnel syndrome and other nerve entrapment disorders).

Injuries related to forceful exertions can occur in any tissue or joint. As mentioned above, back injuries from overexertion are a leading cause of workplace injuries and workers' compensation cases. A number of studies also show that repeated forceful exertions of the hands and arms are associated with work-related MSDs (*e.g.*, using tools, pinching or pushing with the fingers).

Lifting and carrying heavy objects are usually the tasks that come to mind as examples of forceful lifting tasks, but high forces are also involved in other types of jobs. These include jobs that require employees to apply pinch forces with their fingers (*e.g.*, picking up or placing small items on an assembly line with the fingers), static forces (*e.g.*, applying a lot of physical effort to put the last turn on a screw, pulling hard on a 30-inch wrench to loosen a bolt), and dynamic forces (*e.g.*, tossing objects into containers). (Forceful lifting/lowering, pushing/pulling and carrying are discussed under "Manual Handling" activities and conditions below.)

Force. Performing forceful exertions may place excessive mechanical loads on the tissues (*e.g.*, muscles, tendons, other tissues) that are used to exert or transfer force from the skeletal system to the work. Heavy loading of tissues causes the body to fatigue more quickly, and increases the amount of time tissues need to recover from the effects of such exertions. Tasks involving prolonged forceful exertions

or excessive force alone can result in harm, including muscle strain or tears. However, where other risk factors are present, especially frequent repetition of exertions, awkward postures, or static postures they add to the force required to accomplish the exertion. In such cases, even tasks involving moderate levels of force may lead to injury and tissue damage because there may not be adequate recovery time. Forceful exertions can also cause or contribute to nerve disorders. Application of high levels of muscle and tendon tension and the contraction necessary to perform forceful exertions may increase pressure on entrapped/confined nerves and other tissues. For example, many employees who perform cutting and trimming tasks on poultry production lines have developed carpal tunnel syndrome (e.g., a nerve entrapment disorder) from repeated forceful exertions of the hands and wrists to cut through the skin, meat, or bone. The continuous application of muscle-tendon movements in the hand and wrist inflames the tendons and puts pressure on the median nerve running through the carpal tunnel in the wrist to the hand. In addition, if the tendons and other soft tissue in the wrist or hand do not have adequate recovery time from the forceful exertions, they can become inflamed enough to put pressure on the median nerve.

Examples:

Pulling meat off a bone on a meat cutting assembly line, Pulling hard to tighten bolts or screws in assembly line work, Squeezing hard on a pair of pliers, or Pulling hard on a long wrench to tighten or loosen a bolt

Awkward postures. Working in awkward postures increases the amount of force needed to accomplish an exertion. Awkward postures create conditions where the transfer of power from the muscles to the skeletal system is inefficient. To demonstrate this, hold a dry marker in your hand with your wrist straight and then let someone try to pull it out of your hand. Now hold the marker with your wrist bent toward the inside of your forearm as far as you can and hold the marker while someone tries to pull it out of your hand. To overcome muscle inefficiency, employees must apply more force both to initiate and complete the motion or exertion. In general, the more extreme the postures (*i.e.*, the greater the postures deviate from neutral positions), the more inefficiently the muscles operate and, in turn, the more force is needed to complete the task. Thus, awkward postures make forceful exertions even more forceful, from the standpoint of the muscle, and increase the amount of recovery time that is needed.

Examples:

- Throwing 20-pound bundles of printed material to overhead conveyors.
- Bolting or screwing a new part into an auto that is on a lift.

Contact stress. Mechanical friction (*i.e.*, pressure of a hard object on soft tissues and tendons) causes contact stress, which is increased when tasks require forceful exertion. The addition of force adds to the friction created by the repeated or continuous contact between the soft tissues and a hard object. It also adds to the irritation of tissues and/or to the pressures on parts of the body, which can further inhibit blood flow and nerve conduction.

Examples:

- Using the hand as a hammer is an example of force plus contact stress.
- Operating a carpet kicker with the knees

Doing the same motions over and over again (*i.e.*, **repetitive motions).** Many jobs that involve repetition of the same job again and again are apparent even upon cursory observation: assembly line jobs where motions are repeated every few seconds, data processing jobs, directory assistant operators, court reporting, letter and package sorting. Repetitive motion jobs include performance of identical motions again and again, but also include repeating multiple tasks where the motions of each task are very similar and involve the same muscles and tissues.

Evidence in the Health Effects section shows a strong association between the occurrence of MSDs and jobs involving exposure to repetitive motions. The joints are most susceptible to repetitive motion injuries, especially the wrists, fingers, shoulders, and elbows. Repetitive work that is done with the foot (*e.g.*, operating foot activated controls) or knees (*e.g.*, climbing ladders or using a carpet kicker) may also result in an MSD.

Repetition. Motions that are repeated again and again with little variation may cause fatigue and overuse of the muscles, tendons, and joints that are involved in the exertion (Ex. 26–2). Overuse leads to muscle strain, inflammation of joints and tendons, and increased pressure on nerves. As exposure continues or intensifies (*e.g.*, pace increases) tears in muscle fibers occur. The more frequently repetitive motions are performed (*i.e.*, fast pace), the longer they are performed (*i.e.*, long sessions without a break or more than 8 hours a day), and/or the more risk factors that are involved, the greater the risk of injury due to overuse and lack of adequate recovery time.

Exposure to repetition alone can cause MSDs. This is especially true where the same motions or tasks are performed for an extended period and/or where the task cycle is short (*e.g.*, the task cycle lasts only a few seconds). The risk of injury is significantly increased when other risk factors are also present.

Examples:

• Packing bags of potato chips into shipping boxes.

Intensive keying of information into computer.

Force. The effects of repetitive motions on the body are increased when high forces are involved. Repetition of forceful exertions requires employees to exert more muscle tension and contraction, which leads to muscle fatigue. When repetitive motions involve high forces, even more recovery time is required for muscles than repetitive motions that do not contain high forces.

Prolonged repetition of forceful exertions also may result in inflammation in tendons and joints. In addition, the added muscle tension from forceful repetitive motions also puts more pressure on surrounding nerves and other confined tissues. This may cause damage to entrapped nerves and tissues.

Examples:

- Filleting fish in a processing plant, or
- Constantly using screwdriver to drive screws into wood.

Awkward postures. Performing repetitive motions in awkward postures (*e.g.*, bent wrists, extended arms) adds significantly to the muscular effort required to perform each motion. The added force hastens the onset of fatigue and increases the likelihood of injury from overuse. In some cases, awkward postures may be so extreme that they can turn a low risk repetitive motion job into a high risk job. For example, an assembly job involving tightening bolts may not pose any problem where objects being assembled are at mid-torso level. However, the same job at the same pace may be hazardous if tightening the bolts involves overhead work.

Examples:

- Sorting parts or letters into bins of different heights and locations (*e.g.*, behind the employee), or
- Working with bent wrists to assemble small circuit breakers.

Cold temperatures. Cold temperature adds to the amount of force necessary to perform repetitive motions and increases the perception of stiffness of the joints and tissues in the body. Exposure to cold temperatures triggers the body to redirect blood flow from the extremities (hands, feet, and ears) in order to conserve body heat. When the blood supply to the hands is diminished, the manual dexterity and tactile sensitivity of the fingers are reduced. Employees compensate by applying more force to the muscles in the hands and fingers in order to complete the motions.

Exposure to cold temperatures also reduces the ability of tissues to recover from repetitive exertions. The reduction in blood flow reduces the delivery of oxygen and energy to tissues, and the removal of heat and waste products. This reduction in blood flow can also lead to pain and injury.

Example:

Trimming chicken or turkey breasts in a processing plant, orWorking in an operating room of a hospital.

Performing motions constantly without short pauses or **breaks in between (***i.e.***, inadequate recovery time)**. Jobs that do not provide short pauses or breaks between motions or task cycles are often a problem because there may not be adequate time for muscles to recover from the effects of the exertion before the motion must be repeated. If there are no pauses between motions or the pauses are too short, the muscles cannot recover to the rested condition. Thus, the effects of the forces on the muscles accumulates and the muscles become fatigued and strained. The lack of adequate recovery time often occurs in jobs involving highly repetitive tasks. This happens when task cycle lengths are very short, which also means that the job involves a high number of cycle repetitions per minute. For example, some research shows that tendons and muscles in the wrists may not be able to recover where repeated task cycles are less than 5 seconds in length, that is, they are repeated more than 12 times per minute (Ex. 26–2).

Jobs involving constant muscle activity (static contractions) also may not provide adequate recovery time. These types of jobs may involve continuously holding hand tools (*e.g.*, knife, paint brush, staple gun), which means that employees have constant exposure to static postures and low contraction forces.

The longer motions or job tasks are performed, the less likely that there will be adequate recovery time. The accumulation of exposure leads to muscle fatigue or overuse. In addition, where the intensity of exposure is greater, for example, in repetitive motion jobs that involve exposure to additional risk factors (*e.g.*, force, awkward postures, or static postures), the increased forces required for the exertion also increase the amount of recovery time that is needed. Any part of the musculoskeletal system involved in moving the body is subject to injury where there is inadequate recovery time, and the recovery times needed vary by body part. For example, although employees may not be at high risk for forearm injury if task cycles are 25 seconds long or not repeated more than 3 times per minute, they may be at high risk of shoulder injury under this regimen.

Repetition. As task cycles in repetitive motion jobs get shorter (and the number of repetitions per minute increases) employees are at greater risk of injury. Where task cycles are short, the same muscles are in constant use and the muscles get no rest from the force required to perform the task cycle.

In addition, where task cycles are short, there is little variation in the physical demands of the tasks, which would allow some muscles to rest while others are in use. Thus, muscle fatigue continues to accumulate and may lead to muscle-tendon strain.

The following table shows the frequency of repetition and length of tasks cycles that are associated with increased risk of injury in repetitive motion jobs:

BODY AREA	FREQUENCY REPETI- TION PER MINUTE	LEVEL OF RISK	VERY HIGH RISK IF MODIFIED BY EITHER:
Shoulder	More than 2.5	High	High external force, speed, high static load, extreme posture,
Upper arm/elbow	More than 10	High	Lack of training, high output demands, lack of control,
Forearm/wrist	More than 10	High	Long duration of repetitive work
Finger	More than 200	High	

(Kilbom, 1994)

Examples:

- Deboning operation in a poultry plant where the cycle time is short and the birds are conveyed at a fast rate,
- Inserting coils to build an inner-spring mattress at a rate of one per second, or
- Letter sorting.

Force. Motions involving high forces, like highly repetitive motions, put a lot of mechanical stress on the body because muscles must apply considerably more contraction forces to accomplish the task. Thus, these tasks require significantly more muscle recovery time as compared to tasks that do not involve high force. If recovery time is not adequate, these employees are at greater risk of injury due to fatigue and overexertion.

Examples:

- The chuck boner job in a beef processing plant, or
- Shaking crab meat from Alaskan king crab legs.

Awkward postures, static postures, contact stress, vibration. The presence of any or all of these risk factors in a job, particularly jobs involving repetitive motion or forceful exertion, increases the force already required to perform job tasks and, therefore, increases the amount of time muscles need to recover from the exertions the task requires. If the recovery time is not adequate, the presence of these risk factors hastens the onset of fatigue and the effects associated with overuse of muscles, joints and tendons.

Examples:

- Attaching doors on the bathroom vanity assembly line, or
- · Capping and cupping cookies on an assembly line.

Performing tasks that involve long reaches. Many job tasks involve long reaches: working overhead, putting items on a high shelf, reaching across a conveyor to put in a part or grasp an object, or bending over to reach a part in the bottom of a big supply box. These tasks expose employees to extreme awkward postures. Where long reaches are momentary and/or infrequent and the forces are low, these tasks are not a problem because there is likely to be adequate time for the body to recover between reaches. However, when long reaches are done frequently, force is involved

and/or a long reach lasts more than a few seconds, the risk of harm increases.

Long reaches usually have the greatest impact on the shoulders and lower back. The shoulder is unique in its wide range of motion when compared with other joints in the body. The bony restraints are minimal, but soft tissue constrains the motion. Thus, injuries usually occur when the soft tissue is used to maintain an awkward posture and/or forceful exertion.

The back is flexed forward or extended back to extend reaches beyond the limit of the arm length. In addition, workers in repetitive jobs will often bend their back so that they can reduce the awkward shoulder posture. Bending the back forward adds the weight of the upper body to the force exerted by the back muscles and supported by the spine. Bending to the side, backwards or twisting puts the spine and back muscles in awkward postures.

Awkward postures. When employees are performing tasks that involve long reaches they are exposed to extreme awkward postures; that is, the positions of their shoulders, elbows and/or back deviate significantly from more neutral positions. Repeatedly performing tasks in such positions poses increased stress on the joints and/or spinal discs. As mentioned before, muscles do not work as efficiently in awkward postures, and the muscles must exert more physical effort to accomplish the task. This increased force contributes to muscle-tendon fatigue and strain. For example, the shoulder may deviate at least 90° from its neutral position when reaching across a conveyor to grasp an object. If the employee continues doing such reaches, the stress on the muscles and tendons in the shoulder can cause irritation and inflammation of the tendons and shoulder joint. This, in turn, may place increased pressure on nerves and blood vessels, reducing the supply of blood to the affected muscles and tendons.

Examples:

- Reaching above the head to activate a press or other machine,
- Reaching frequently for small parts in a bin that is at or close to the limit of the arm's reach,
- Reaching down and behind the back to pick up parts to feed to a press or place on a conveyor,
- · Reaching across a conveyor to pick up items.

• Reaching to pick up items on the other side of the scanner on a grocery checkout conveyor.

Static postures. The effects on the body from doing tasks that require long reaches are exacerbated where the reaches must be maintained for more than a very few seconds. Holding extreme postures places very high static loads on the body, resulting in rapid fatigue. Not only do the static postures add to the muscular effort required to do the task, but the lack of motion impedes the blood flow that is necessary for tissue recovery.

The constricted blood flow reduces the supply of nutrients to the muscles and the removal of acids and other waste products away from the tissues. Reduced blood flow also slows down delivery of oxygen to the muscles.

The longer or more frequently static loading occurs, the greater the risk of injury due to overuse of muscles, joints and other tissues.

Examples:

- Doing extensive repair work when the automobile is overhead on a vehicle lift.
- Holding out the arm to use a mouse that is on a surface more than 15 inches from the body because the keyboard tray is not big enough to hold the mouse.

Force. Because of exposure to extreme postures, tasks that involve long reaches require considerably more force to accomplish than tasks that can be performed close to the body. For example, it requires much more physical effort to hold and operate a 10-pound rivet gun 2 feet in front or above the body than close to the body. First, the employee must apply more muscle force to simply hold a 10-pound gun when the arms are extended and the back is bent. The longer the gun must be held in that position, the more effort the muscles must exert. Second, the employee must apply more force in order to operate the gun in such an extreme position. Thus, long reaches can turn a low or moderate force task into a high force task that places employees at greater risk of harm. The addition of static postures to the extreme awkward postures further increases the force necessary to perform the task. Muscle-tendon fatigue and strain may occur very rapidly where these tasks are performed frequently because of lack of time to recover from such forceful exertions.

Long reaches can also increase the dynamic forces of the exertion. For example, long reaches to get a bag of flour from a shopping cart and bring it to the scanner can result in high acceleration forces of the back and wrist.

Finally, employees may be exposed to forceful exertions, even if long reaches do not involve lifting heavy objects. When employees bend over to perform long reaches, the muscles in the back must exert a lot of force to lift and lower the weight of the upper body. This causes the back muscles to fatigue more rapidly and puts pressure on the discs in the lower back. Where employees have to maintain long reaches for more than a few seconds, a large amount of static force is applied by the back muscles to the discs.

Examples:

- Throwing items into an overhead container,
- Reaching over the bagging area to place bags of groceries into shopping carts.

Working surfaces are too high or too low. Working surfaces that are too high or too low are another way in which employees are exposed to awkward postures. Where employees must work on such surfaces for a long period, the risk of tissue damage and other MSD problems increases. Working surfaces can be too high or too low for many employees because most working surfaces are not adjustable. For example, 30 inches is a typical height for desks, tables and other working surfaces operated from a sitting position, and 36 to 40 inches is a typical height range for working surfaces operated from a standing position. Although employees of average height may be able to work comfortably at these working surfaces, the typical heights may not work for shorter or taller employees. An assemblyline employee who is 6'5" may have to bend over significantly to assemble the parts on a conveyor that is 36 inches high, while a 5-foot employee working on a 42-inch conveyor may have to work with her elbows away from the body.

The height of working surfaces can also be too high or too low when employees must use work surfaces or workstations that were not designed for the tasks being performed. For example, typical desks (*i.e.*, 30 inches high) are not designed for computer use. Even persons of average height may have to raise their elbows and shoulders to use the keyboard on their desks. This is especially true where desk chairs cannot be raised high enough to correct the problem. Even when the employee can be raised to a good height, the feet are often left dangling above the floor.

Awkward postures. Awkward posture is the primary ergonomic risk factor to which employees are exposed when the height of working surfaces is not correct. Working at surfaces that are too high can affect several parts of the body. Employees may have to lift and/or bend their shoulders, elbows and arms (including hands and wrists) into uncomfortable positions to perform the job tasks on higher surfaces. For example, employees may have to raise their shoulders or move their elbows out from the side of their body to do a task on a high working surface. Also, they may have to bend their heads and necks to see the work they are doing.

Working surfaces that are too high usually affect the shoulders. The muscles must apply considerably more contraction force to raise and hold the shoulders and elbows out to the side, particularly if that position also must be maintained for more than a couple of seconds. The shoulder muscles fatigue quickly in this position.

On the other hand, when surfaces are too low, employees may have to bend their backs and necks to perform their tasks while hunched over the working surface. They may also have to reach down with their arms and shoulders to do the tasks. Where working surfaces are very low, employees may have to kneel or squat, which places very high forces on the knees to maintain the position and the weight of the body. Working surfaces that are too low usually affect the lower back and occasionally the neck.

As mentioned above, since muscles operate less efficiently in awkward positions, more force must be expended to do the task. Where employees work on high or low surfaces only occasionally (*e.g.*, once a week, only a short time each day), it does not pose a problem. However, where employees' primary working surface is too high or low, there is greater risk of injury due to exposure to awkward postures.

Examples:

- Threading extruded fiber onto a spool that is 15 inches above the floor, or
- Activating palm switches that are 60 inches above the floor.

Static postures. When awkward working positions must be maintained (*i.e.*, without support), it also increases the static

65814

loading of muscles and tendons. This causes the body to fatigue even more quickly.

Examples:

- Working on a vertical drafting table, or
- Sitting at grinding bench where the grinding wheel is 24 inches above the floor.

Contact stress. There are two ways in which contact stress can occur when working surfaces are too high or low. The incorrect height can create contact points that would not exist if the surface was at the correct height. In addition, contact stress can occur when employees, whose arms and shoulders are fatigued from prolonged awkward and static postures, end up resting their forearms, wrists or hands on hard or sharp edges in order to rest their arms and shoulders.

Examples:

- Working at a computer placed on a folding table, or
- Holding an injection molded part at eye level by resting the elbows on the work surface.

Maintaining same work positions or posture for a long period. The chief complaint people usually make when they have worked for a long time in the same position is that they feel "stiff, sore and tired." These are some of the effects that result when tasks involve static postures (*e.g.*, driving for several hours without a break).

Static postures increase the amount of force required to do a task because, in addition to the force required to perform the task, contraction forces must be applied to hold the body in position throughout the work shift. Maintaining the same position or posture includes a variety of things. It includes holding the arms and shoulders in a non-neutral posture without moving.

The effects of maintaining the same work positions can occur in almost any joint of the body and vary depending on body location. For example, the effect on the knees and back from squatting or kneeling for 2 hours is likely to be greater than the effect on the neck and shoulders from looking up at a monitor for the same period.

Static postures. Tasks requiring employees to maintain the same position for an extended period increase the static loads/forces on muscles and other tissues. The longer postures must be maintained, the greater the loading of muscles and other tissues. This increased force contributes to fatigue and muscle-tendon strain.

Exposure to contact stress may be a by-product of prolonged static loading. When muscles become fatigued, employees look for ways to rest the affected areas. Sometimes employees may rest their arms or wrists on the hard surface and edges of the workstation. For example, computer operators may relieve static loading on their forearms and wrists by resting their wrists on the edge of the computer table. However, the blood flow and movement of their wrists may continue to be reduced because of the contact stress.

Examples:

- Watching a computer monitor that is above eye level, or
- Holding a mouse that is located in front of the keyboard.

Awkward postures. The effects of static loading on the body are made worse where it is an awkward posture that must be maintained. Awkward postures add to the strain that muscles and tendons are already feeling because of static postures.

In addition, the fatigue that results from static loads may cause employees to assume awkward positions in order to rest fatigued areas. For example, employees assembling microchips and computer circuits may rest their elbows on the work surface in order to relieve static loading on arms, wrists and hands. However, leaning on the elbows to continue working may result in static loading of the back, shoulders, neck and contact stress on the cubital tunnel.

Examples:

• Cradling a phone on the shoulder, or

• Holding the arms on the top half of a steering wheel.

Cold temperatures. Exposure to cold temperatures exacerbates the effects of static postures because it too reduces blood flow to muscles and other tissues. This may interfere with the ability of muscles and other tissues to recover from the effects of static loading. Exposure to cold temperatures also causes reduction in manual dexterity and feeling.

Examples:

- A butcher working in the plant's cooler for several hours, or
- Standing to direct traffic on a busy road in the winter.

Sitting for a long time. Sitting for long periods without the opportunity to stand up and move around is another way in which employees are exposed to static loading of tissues, primarily in the lumbar area of the back. It can also affect the upper back, neck and legs. The problem is exacerbated where awkward postures are also present.

Static postures. Employees may be exposed to static postures when they must sit for a prolonged period on chairs, stools or benches that do not provide adequate lumbar support, that is, either the back rest of the seat does not provide good lumbar support or there is no back rest at all. When there is no lumbar support and the back is bent forward, the muscles of the back are trying to force the lumbar region out of it natural curve (*i.e.*, proper alignment of the vertebrae), which places pressure on the discs and reduces blood supply to the spinal tissue. The constant exertion of the contraction forces leads to muscle fatigue.

When the back muscles become sore, people tend to slouch. In this posture more force is being placed on the back and the discs. As the static loading continues, pressure continues to be applied to the membranes of the discs and they may become stressed. Stressed discs, in turn, may put pressure on blood vessels and may pinch a nerve (*e.g.*, sciatic nerve), which results in pain.

Even where the chair has a back rest with lumbar support to help maintain the back in a neutral position, employees still may continue to be exposed to static loading because they cannot take advantage of the back rest. This may occur when the seat pan is too big or the seat is too high for the employee. Many employees respond by sitting forward, instead of against the back rest, so that their feet can be on the ground, thus pressing the spine out of the natural curve and placing pressure on the discs.

Awkward postures. Employees are also exposed to awkward back postures when they are working in a seated position and the back is not in a neutral position. The awkward postures may be caused by the physical work activities employees perform while sitting, the level of fatigue, the characteristics of the seat, and/or the height of the working surface (and objects on the working surface).

The back is in an awkward position if the employee is leaning forward, slouching or slumping in their seats to work. Employees may lean forward because they are fatigued, because they must reach or lift an object, because the work surface is too low or not tilted, or because they must move closer to see what they are working on. The awkward postures add to the static forces being applied to the discs and the muscles in the back. In addition, employees may be exposed to awkward neck postures when they look to see the work.

Examples:

- Working at a computer workstation where the operator must lean forward to see the screen,
- Working in a chair on an uneven floor.

Contact stress. Although contact stress that occurs from prolonged sitting is not directly related to the occurrence of MSDs, contact stress can increase discomfort and awkward postures. For example, where the seat pan is not padded at the edge, is too big or too high, it can create contact stress on the back of the thighs, which may result in constriction of blood flow to the legs. If employees sit forward to relieve this stress, the back is not supported and the employee may have a hard time maintaining the back in a neutral position.

Examples:

- Working in a chair where the seat pan is too long, or
- Working in chair with arm rests that are too close to the body.

Using hand and power tools. "Using hand and power tools" to perform physical work activities does not in itself mean that employees are exposed to ergonomic risk factors that put them at risk of injury. Rather, it is a shorthand way of alerting employers that there are aspects of tool design and use that need to be checked out to see whether ergonomic risk factors may be present. These include:

- Weight and size of tool,
- Tool handles and/or grips,
- Tool activation (repetitively, one finger),
- Tool kickback, vibration and maintenance.

Force. There are many ways in which operating hand and power tools can expose employees to high forces. First, when hand or power tools are heavy (*e.g.*, more than 10 pounds), employees may be exposed to high levels of force just to hold and control the tool. This is over and above the muscle force that must be applied to operate the tool and may cause the muscles to fatigue quickly.

Second, power tools that do not have good weight distribution can increase the force needed to operate the tools. This occurs when employees cannot hold tools at the "center of gravity," and the tool rotates or spins around when it is in use. Employees must exert considerable muscle force and maintain the contraction forces to prevent such rotation.

Third, when tool handles or grips are too small or too big, employees must exert greater force to operate the tools because such handles/grips reduce grip capacity. Where handles are too narrow, employees may have to exert high muscle contraction forces to hold and operate the tool. For example, operating certain dental tools may require the exertion of considerable force and result in high pressure on the fingers and hand because they have very small handles (*i.e.*, narrower than a pen or pencil). And if the handles are too wide, there is less ability to generate the force (*i.e.*, muscle contraction) necessary to operate the tools, and employees are more likely to be exposed to awkward postures when they must bend or flex their wrists to maintain a grip on the tool handle.

Fourth, the way in which tools are activated can add considerably to the amount of force needed to operate the tool. Tools that have squeeze triggers may require employees to apply a lot of muscle contraction in the hands and fingers. Some triggers are so small that there is only room for them to be activated with one finger, that is, all the force to squeeze the trigger must be generated by one finger, which places excessive forces on the muscles and tendons of the finger. Because the fingers may not have enough strength to operate the squeeze trigger, the muscles may fatigue quickly. In addition, tendons may become so inflamed that fluid builds up in the area and it may be difficult to continue bending the fingers to squeeze the trigger. This is especially true for the use of manual hand tools, where exertion of a lot of force may be necessary to overcome the trigger's activation resistance.

Finally, application of high forces may be necessary to stop kickbacks and to resist the weight and power of some tools. For example, a logger or arborist may have to apply a lot force when cutting felled trees in order to prevent the kickback that could occur if the saw hits a very hard spot (*e.g.*, a knot in the tree). Employees using powered floorbuffers have to apply a lot of physical exertion to keep the buffers on a flat and centered plane and to keep them from spinning out.

Examples:

- Using powered driver to run and tighten nuts on bolts and opposing force when the driver reaches the end of the tightening process, or
- Constantly pressing the trigger to activate a drill with the index finger.

Awkward postures. There are several reasons why employees may be exposed to awkward postures when they are using hand and power tools. Awkward postures may be the result of bad tool design or workstation layout. Others may be poorly designed for the task so that the posture (awkward posture) requires more force and leads to overexertion of the fingers, hand, wrist, elbow, or shoulder (such as the use of a 90° screwdriver when an in-line screwdriver is more appropriate). A pistol grip electric drill may be fine on a vertical surface but on a horizontal surface the operator must turn the drill 90° to use it. Any force that must be maintained on the tool requires much more contraction of the muscles, which leads, in turn, to more rapid fatigue.

Examples:

- Reaching over a barrier to operate a rivet gun, or
- Squatting to tighten 20 bolts on a pipe flange.

Static postures. In many jobs the work situation requires that the worker constantly hold the tool and does not allow the worker to put the tool down. As a result, the grasp muscles and other support muscles are constantly active or statically loaded. Tools that require the worker to maintain some level of exertion to achieve a steady flow or activity such as a glue gun or a frosting bag require the muscles to be constantly in tension/contraction and applying some level of force. When workers have to hold a tool without putting it down, they must maintain the muscles in contraction. Mouse users who grip a mouse constantly because their work requires so much click and drag also experience these low but constant forces. Over time, fatigue of muscles and inflammation of tendons occurs.

Examples:

- Constantly holding knife used to trim chicken breasts in poultry plant,
- Holding a wire wrap gun.

Contact stress. Poor tool design is often the cause of contact stress in the use of operating tools. For example, gripping handles that are small may press the handle or handle edge into the skin, resulting in contact stress. Knurls (indentations in handles) may result in contact stress if they push into the fingers because they do not fit the operator's hand.

Examples:

- Using a screwdriver with edges on the handle to tighten bolts on an assembly line,
- Using a small wire clippers (handles press into the palm) to remove component lead after wave solder.

Vibration. Although using powered hand tools (e.g., electric, hydraulic, pneumatic) may help to reduce risk factors such as force and repetition, they can expose employees to vibration. Vibrating hand tools transmit vibrations to the operator and, depending on the level of the vibration and duration, may contribute to the occurrence of Raynaud's phenomenon (i.e. vibration-induced white-finger MSDs) (Ex. 26–2). Vibration inhibits the blood supply to the hand and fingers, which leads to numbress and tingling in the fingers. These vibration-induced MSDs show a progression of symptoms beginning with occasional or intermittent numbress or loss of color (i.e., blanching) in the tips of a few fingers. Continued exposure leads to more persistent attacks, affecting greater parts of most fingers and reducing feeling (*i.e.*, tactile discrimination) and manual dexterity (Ex. 26-2) (see the Health Effects section for a more-detailed discussion of specific MSDs).

The level of vibration can be the result of bad design, poor maintenance, and age of the powered hand tool. For example, even new powered hand tools can expose employees to excessive vibration if it they do not include any devices to dampen the vibration or in other ways shield the operator from it. Using vibrating hand tools can also contribute to muscle-tendon stress and fatigue. Operators may have to use increased grip force to steady such hand tools.

Examples:

Cutting trees with chain saw, orUsing grinding tools to form dentures.

• Using grinding tools to form dentares.

Cold temperatures. The effects of any or all of the risk factors discussed can be exacerbated if the employee is exposed to cold while operating the tool. The cold temperatures can be due to the workplace environment (*e.g.*, deboning meat when temperatures must be maintained below certain levels, using a chain saw in the winter) or due to air blowing from the power tool across the operator's hand. When cold air blows across the hands, the fingers get cold and they are less dextrous. The reduction in dexterity occurs because blood flow is reduced in the cold fingers, blood flow becomes constricted, and the tissue becomes stiff.

Examples:

- Using a knife to process catfish fillets,
- Using a socket wrench to change out equipment on the roof in the winter.

Vibrating working surfaces, machinery or vehicles. Most jobs that involve contact with vibrating surfaces, machines and vehicles are easy to see, hear or feel. Since many products and processes are disturbed by vibration, employers often isolate and dampen vibration to levels below the threshold of effect on workers. However, there are some processes for which vibrating surfaces are unavoidable. An employee who comes into contact with such a surface may absorb enough vibration energy to create a health concern. Exposure to vibration energy usually results in one of two types of exposure—whole body vibration and hand/arm vibration. The exposures can result in an increase in forceful exertions, fatigue, numbness, tingling, and a loss of dexterity. These results are exacerbated by the presence of a cold environment.

Work conditions that involve sitting, standing or lying on a vibrating surface produce whole-body vibration. Excessive levels of whole-body vibration or exposure to it for prolonged periods can make it difficult to perform job tasks due to numbness and tingling and a loss of dexterity. Vibration energy can disrupt blood flow and affect the nervous system. Body parts that absorb the vibration (like the back and knees) are particularly vulnerable. Workers who stand on vibrating surfaces absorb most of the vibration energy in their legs, particularly the knees. Whole body vibration forces on the spinal discs can cause microfractures in the disc structure, which may lead to herniated or ruptured discs. Vibration can also disrupt the blood supply to the tissue around the spine, resulting in fatigue and inflammation. When the feet or buttocks are in contact with a vibrating surface, injury is usually to the spine.

Examples:

- Working near a 100-ton press,
- Working near a vibratory bowl, or
- Operating a fork truck over rough dock plates or gravel.

When the hands are in contact with a vibrating surface, the energy is primarily absorbed in the hands and arms and may lead to hand-arm vibration illnesses. The most common sources of hand-arm vibration syndrome are vibrating hand tools (e.g., chainsaws, rivet guns, back pack leaf blowers). Some more subtle sources are holding pressurized hoses with nozzles, using a striking device such as a hammer, resting the hand on a vibrating machine, and holding a handle such as a steering wheel attached to a larger piece of equipment. In addition to the damage that is caused by the vibration energy, the muscles can become fatigued and strained due to the additional forces needed to compensate for the lack of tactile feedback and dexterity caused by the vibration. These losses are a result of the disruption of the peripheral sensory nerves caused by vibration. When the hands are in contact with a vibrating surface, injury is usually to the hands and arms.

Examples:

- Leaning against a grinding machine while it is operating,
- Holding a wheel while operating a sewing machine, or
- Manually aligning sections of a newspaper using a vibrating table.

Cold temperatures. Vibration reduces blood flow to the affected tissues. Vibration has a synergistic effect on the loss of blood flow in the presence of cold temperatures. The effect is present in the extremities because the body reacts to cold temperatures by shunting blood away from the extremities to preserve body heat.

Examples:

- Driving a fork truck over rough surfaces in a frozen food warehouse, or
- Using vibrating etching tools in a clean room

Workstation edges or objects press hard into tissues or joints. In some workplaces there are sharp edges or corners that press into the workers' skin during the course of their job. Workers who, because of the job and workstation design, must rest their arms or lean against a table with a hard, squared edge, exemplify this situation. Contact stress generally causes musculoskeletal disorders when the compression occurs against tendons that are being used or against nerves or blood vessels in vulnerable locations. Contact stress can restrict the movement of the tendon (more resistance), which requires more force and leads to inflammation of the tendon and surrounding tissues. Contact stress that pushes sharply into deeper tissues may reduce blood flow and result in early muscle fatigue. Tissue that is compressed for prolonged periods of time may be damaged. Nerves that are exposed to contact stress in multiple locations are especially vulnerable. The problem becomes worse with extended or repeated exposure.

Examples:

- Extensive use of shears or scissors,
- Using a tool with a small, thin handle that digs into the palm,
- Using tools with grooved handles that press against the side of fingers,
- Leaning against a metal work bench with a square edge,
- Using a keyboard on a standard table or desk with unrounded edges, or
- Sitting in a bench or chair that does not have a padded seat.

Using hand as a hammer (*i.e.*, contact stress). When the hand is used to strike something, extreme contact stress may be created. This is sometimes done to avoid damage to the product, but the result of using the hand as a hammer is damage to the worker. Striking a hard object with the base of the palm to align, seat, release or move a part is the type of job where the hand is most likely to be used as a hammer. Even occasional hammering with the hand can cause problems, but repeated activity of this sort will result in serious damage to the tissues of the hand.

When the palm is used to deliver a blow to an object, the force from the blow passes into the soft tissues and then deeper into the tendons, nerves and muscles. The force from the hit can cause acute trauma to the palm, but over time the palm becomes calloused and acute trauma is no longer protective of the deep tissue, and consequently the tendons and muscles can be subjected to frequent disruption of blood supply, irritation, and trauma due to the reaction force from the hit. The more force that is required to hammer the part, the more residual force that will pass into the tendons, nerves and muscles. The forces from the hit may cause bruising of muscles and add to swelling and inflammation of tendons.

Examples:

- Pounding on a two part mold to get it to seat or come together properly,
- Hitting a palm button to activate a machine,
- Striking two parts to separate them, or
- Striking the handle of a vice to loosen it.

Using hands or body as a clamp to hold objects while performing tasks. Sometimes this is referred to as having the worker act as a "human clamp" or "human vise." In these situations the worker usually holds the object being worked on with one hand (often in an awkward, forceful posture) while force is applied by the other hand. The hand being used as a clamp has to hold the object while resisting the forces being applied by the other hand. Using the hand as a clamp leads to muscle fatigue and inflammation of the muscles and tendons.

The strain on the muscles and tendons in the clamping hand is especially high when the task involves static postures or contact stress. Although the hand and arms are most often used as a clamp, some larger jobs require the feet, legs, hips or torso (lateral bending of the back) to support a part while work is performed.

Examples:

- Holding the head of a cow on a slippery surface while attempting to remove meat,
- Holding a small part while assembling it,
- Drilling a hole in a part that the worker has to hold, or
- Using the hips or thighs to hold a part in place while working on the part.

Force. Higher force requirements on the clamping hand results in more strain on the muscles and tendons. Sometimes the clamping hand is used in an inefficient pinch grip. When high forces are required throughout the shift day after day, the muscles and tendons may not have time to recover, leading to muscle fatigue and inflammation of the tendons. Higher clamp forces are required when the part is heavy or the forces applied to the part are high.

Examples:

- Holding an extrusion nozzle while checking each hole (50 holes) to ensure it is the appropriate size,
- Holding a jar in one hand while attempting to remove the lid with the other hand.

Static postures. Often when the body is used to position and hold an object, the clamping part of the body maintains the same posture (static posture). Static loading reduces blood flow because the muscles are not moving (*i.e.*, contracting and relaxing). The constant muscle tension can lead to swelling and pressure on nearby nerves. Static loading and high forces can lead to tears in the muscle tissue. Static loading of the tendons can also lead to inflammation and swelling to the point where motion is restricted and the swelling may put pressure on (*i.e.*, pinch) the nerves.

Examples:

- Holding a pipe overhead while preparing a fitting, or
- Holding an uncooperative animal on the exam table.

Awkward postures. More force is required when clamping the object requires maintaining an awkward posture, because the muscles do not operate efficiently in an awkward posture. Since the muscles must work harder, fatigue sets in sooner, leading to fatigue and inflammation. An awkward posture also puts additional strain on the tendons, which can cause inflammation, swelling, restricted movement and pressure on nearby nerves.

Examples:

- Using the hands to wring out a mop,
- Bending sideways using the shoulder to hold a door panel in place while fastening the hinges, or
- Holding a part in place overhead while inserting fasteners.

Contact stress. If the object being held has a sharp edge or knurls (that force the fingers into slots), then the object may dig into the skin and can restrict the motion of the tendons and bruise or reduce blood flow to the muscles.

Examples:

- · Holding a pane of glass while attaching hardware,
- Using the knee to position a pump while making the electrical connection, or
- Holding onto a nut while turning the bolt.

Gloves are too large, too small or too bulky. For many jobs it is necessary or appropriate for workers to wear gloves while doing their jobs. Gloves can make grasping an object more difficult by changing the friction, decreasing dexterity, and interfering with sensory feedback. This often leads to using more muscle force than would be required without gloves. Additionally, gloves can fold, wrinkle, and bunch so that pressure points are created that result in contact stress. Gloves that fit or are less bulky may help to relieve these problems. An even better solution is to eliminate the need to wear gloves.

Examples of glove use that may rise to the level of a hazard are providing inappropriate gloves for the work, or failing to consider the worker's needs when gloves are purchased, providing thick gloves for a task that requires dexterity beyond that allowed by the gloves, or providing vibration dampening gloves and expecting levels of dexterity or force exertion that are beyond the level possible with the gloves.

Force. Large, bulky, or loose gloves can interfere with tactile feedback so much that the worker must apply considerably more force than would be required to do the same task with more appropriate gloves or no gloves. Some gloves, such as those used for cut and puncture protection, are heavy and may cause additional fatigue.

Examples:

- Working on a hot pack used in extruding plastic with heat resistant gloves, or
- Holding a chicken leg while wearing cut resistant gloves.

Contact stress. Many bulky gloves bunch and cause pressure to small areas of the hands. Gloves that are supposed to provide protection from vibration and those with thick leather on the palm side are examples of gloves that may cause pressure points. When gloves are too small, they may impede the movement of the fingers and may reduce the blood supply.

Examples:

- Wearing latex gloves that are too tight, or
- Selecting cases in a frozen foods warehouse while wearing knit gloves under thermal gloves.

Manual handling (lifting/lowering, pushing/pulling and carrying). Forceful manual handling activities are a leading cause of workplace injury and illness. Lower back MSDs from lifting account for a large percentage of all workers' compensation cases. Studies discussed in the Health Effects section indicate that employees performing manual handling tasks have a significantly higher risk of back injury where they are exposed to force, repetition and/or awkward postures in the job.

The physical work activities and conditions included on the manual handling list in the proposal are ones that are likely to be a significant problem because they are ones in which the major ergonomic risk factors associated with manual handling tasks are present: force and awkward postures/static postures. This discussion about physical work activities and conditions in manual handling tasks is organized by task (*e.g.*, lifting, pulling). Manual handling tasks are discussed only where the physical work activities and conditions and ergonomic risk factors are likely to be a significant problem.

Objects or people are heavy (lifting, lowering, pushing, pulling, carrying). Workers lift, lower and move items every day. The heavier the weight that has to be lifted, lowered and/or moved, the more force the worker will have to exert. The heavier the weight, the closer the contraction required of the muscles will be to their maximum capability. When muscles contract at or near their maximum, they fatigue more rapidly and the likelihood of damage to the muscle and other tissues involved in the activity increases. In most situations involving lifting, lowering and moving heavy

objects or people, the predominant risk factor is force. Manual handling of heavy objects exposes employees to high forces and will usually have the greatest impact on the back. Another aspect of weight that should be considered is a sudden shift in weight. Workers are more often able to accomplish a manual handling task without injury when they are prepared. When a patient's legs suddenly buckle while they are being transferred or a load within a package or container shifts, the worker may not be physically or mentally prepared for the weight.

Lifting and Lowering. In lifting and lowering, force is the risk factor that most often needs to be addressed. Although there may be a perception that lifting is more problematic than lowering, they both require the worker to exert the forces commensurate with the weight of the object. The actual forces exerted by the worker are determined by the weight of the object. It is obvious that lifting containers weighing 25 pounds is considerably easier than those weighing 50 pounds and that more people are capable of lifting the smaller amount. Posture can play a major role in the force required when moving an object. If that object can be held or lifted closer to the body, the muscle forces required in the back are less. Bulky containers present more of a problem when being lifted than do those with the same characteristics, including weight, that are compact. Finally, the frequency with which an object is lifted or lowered and the times it must be supported may be important in determining the risk presented by the job.

Examples:

- Lifting a resident, who has little ability to assist, from the toilet to a wheelchair,
- Lifting a 150 pound package from a loading dock into a van.

Pushing and Pulling. When pushing and pulling objects, the weight of the object or conveyance, including its contents, affects the force required of the worker. Often workers have to slide objects on a table or flat surface. In these cases the weight and the friction characteristics of the object and the surface are the prime determinants of the force required. Secondarily, the posture or reach may affect the degree of risk presented by the job. Where conveyances such as carts are used, the force required is generally determined by the characteristics and weight of the cart and contents. For very heavy carts, stopping and controlling the cart can sometimes be as difficult and important as pushing or pulling it to the desired location.

Examples:

- Pushing a 300 pound pump away from the paper machine, or
- Pushing a heavy cart up a sloped ramp.

Carrying. For carrying the weight, distance and object characteristics affect the forces required. Often the forces are exerted statically for some period of time when carrying. Additionally, the worker's body is in motion and the stability and biomechanics of the activity may be much worse than in a simple lifting or lowering situation. Examples might be carrying heavy parts from one work area to another, carrying containers from production to a pallet or storage area, or carrying packages when delivering them to a customer.

Examples:

- Carrying several 50-pound bags of feedstock material to the basement, or
- Carrying a resident of a nursing home to the bath tub.

Horizontal reach is long (Distance of hands from body to grasp object to be handled). Workers who are lifting/ lowering, pushing/pulling or carrying are greatly affected by the distance that the hands are from the body during the

65818

activity. The forces required to manually move an object by the muscles in the back and shoulder are increased significantly as the load is moved away from the body. The resulting compression on bone and cushioning tissues is also significantly increased. The impact on the musculoskeletal system increases dramatically as the object or weight (center of gravity for bulky objects) is farther from the body. When moving objects or people, the distance away from the worker's body affects the forces for a lift or carry. Two characteristics of a lift requiring a long horizontal reach make it harder on the worker. The first is that the worker's own body weight must be supported and lifted in addition to the weight of the object. The second is that the torque required puts the muscles at a greater mechanical disadvantage when the objects being lifted are at a greater distance from the body joint involved. Because of the mechanical disadvantage, the predominant risk factor in these situations is force, which is increased because of the risk factor of awkward posture (long reach) present. The awkward posture involved in long reaches requires higher muscle forces to lift or move the same weight as would be necessary if the reach were shorter. The problem becomes worse when either greater weight or greater distance is required. Lifting, lowering and/or carrying items when a long horizontal reach is required will usually have the greatest impact on the shoulders, arms and back.

Lifting and Lowering. For lifting and lowering where the horizontal reach is long, force is the factor that needs to be addressed. This is usually accomplished by reducing the reaches or the weight. Examples would include reaching for a product on the far side of a conveyor, reaching to a parts supply bin that is on the far edge of the work surface, lifting a large box with a center of gravity at some distance from the body, lifting or lowering something on the far side of a barrier, placing packages on the far side of a pallet, or assisting a patient in sitting.

Pushing and Pulling. For pushing and pulling tasks, there may be reaches that are long; however, these are not usually a problem unless there is simultaneous lifting or unless the pushing and pulling direction is side to side rather than in and out. Moving objects from side to side is much less efficient than toward and away from the body.

Examples:

· Pushing a heavy box on a non-powered conveyor

Carrying. There are times when workers carry an object that cannot be rested against the body, so the arms are in a position that is similar to that of a long reach. This also happens when carrying a large box or container. When this happens the force risk factor is probably the most important, followed by the awkward and static posture risk factors.

Examples:

- Carrying a hot pack used in extruding plastic to the repair cart, or
- Carrying a carboy of nitric acid.

Vertical reach is below knees or above the shoulders (Distance of hands above the ground when the object is grasped or released). Workers who are lifting/lowering, pushing/pulling or carrying must exert more effort if the vertical position of the hands (when the object is started in motion) is above or below 30" (Snook 1978, Ex. 2–26; Ayoub *et al.* 1978, Ex. 26–1416; Snook and Ciriello 1991, Ex. 26– 1008). The forces required by the muscles in the back and shoulder are increased significantly as the hands near the floor or move above the shoulders. The NIOSH lift equation reduces the recommended lift by 22.5% if the lift occurs at or above shoulder level.

In addition to the force, the resulting compression on bone and cushioning tissues increases the likelihood of an injury. Ideally the hands are at (or slightly below) waist level when manual handling begins. Manual handling tasks that require the hands to be lower than the knees or higher than midtorso put the worker at a biomechanical disadvantage, which requires the muscles to exert more force than if the starting point is near waist height. Low starting points require bending or squatting, which adds stress to the back and knees, respectively, due to the awkward posture. When the lifted object is below the worker's knees, he or she must bend forward, thus stretching the muscles in the back into an awkward and less efficient lifting posture. In addition, from a stooped posture the worker must lift the weight of the torso up as the object is lifted.

When an object is lifted above mid-torso heights, the thrust of the lifting force shifts from the larger/stronger muscles of the back to the smaller muscles of the shoulder. As the load is raised higher, the muscles of the shoulder become the primary movers. When material is lifted overhead, control of the lift becomes important. If the weight of the load were to suddenly shift while being lifted overhead, the resulting awkward posture, combined with the weight and distance of the load from the lower spine, could tear tendons, ligaments and muscles.

Lifting and Lowering. In lifting and lowering from or to low or high positions, awkward posture is a risk factor that often needs to be addressed. The awkward posture makes the muscles less efficient, and results in higher muscle forces than would be required if the lifting or lowering took place with the load within 10 inches of the waist.

Examples:

- Picking up a 35 pound spool of yarn from a peg above shoulder height,
- Picking a 40 pound item from a 60" high shelf in a grocery warehouse, or
- Lifting a 50 pound motor off a pallet

Pushing and Pulling. When pushing or pulling objects, the height of hands affects the amount of force needed. When the hands are slightly above waist height, the worker gets the most from the muscles. As the hands are moved lower or higher, the worker's posture becomes more awkward and requires more force from the muscles.

Examples:

- Pushing a cart with the hands above mid chest height, or
- Pulling a wooden pallet across the floor.

Carrying. Carrying an object combines the static loading of the muscles with the loading caused by the awkward vertical position of the load. The combination of static and awkward postures greatly increases the fatigue on the muscles. Maintaining a stooped posture to carry a load places strain on the muscles of the back and shoulder as well as the spinal discs. Not only is the back supporting the weight of the object, but also the weight of the upper body. Carrying loads above shoulder height cannot be maintained for prolonged periods of time because the shoulder muscles will fatigue. The exception is when the weight of the load is rested on the skeletal system and the arms merely balance the weight (*e.g.*, carrying objects on the head, carrying trays of food on the shoulder).

Examples:

• Carrying large, bulky boxes of machine parts where the worker is unable to carry the box with a horizontal hold, or

65820

• Carrying a large piece of furniture down steps.

Objects or people are moved significant distance (*i.e.*, **pushing, pulling, carrying).** In producing products or even services it is often necessary to move objects or people. This may be done by a worker pushing, pulling or carrying the item. Almost invariably this involves forceful exertions. The method of movement, the force required, and the distance to be moved are the important aspects of the job that will determine the presence of MSD hazards. The higher the force required and the longer the distance to be moved, the more likely it is that the job will present a problem. Force is the predominant risk factor when objects are moved, and it can be mitigated by using carts or other conveyances. This type of job is most likely to have adverse effects on the back, shoulders and arms.

Lifting and Lowering. Lifting and lowering is usually involved in a job of this type when the object is to be carried. For the lifting and lowering part of the job, the discussion of "objects or people moved are heavy," above, should be consulted. The carry part of the task involves force and static postures. The weight of the object and the distance affect the force required and the time spent in static and forceful postures, respectively. Carrying puts the body in a dynamic activity where the stability is less than when the body is stationary. Examples of movement distances that might rise to the level of a hazard are moving a patient from the bed to the bath, lifting a tire from the floor to above the head, or carrying a heavy part from a pallet to a workstation.

Pushing and Pulling. When pushing or pulling an object for a significant distance, the forces required and the distance moved are the important aspects of the job. If a cart or conveyance is used, the force to push or pull it is almost always the risk factor of concern. Sometimes large or heavy objects are moved by sliding them across the floor. This usually involves high forces and is better done in other ways such as using a cart or powered mover.

Examples:

- Pushing a cart of restaurant supplies from the delivery truck to the restaurant, or
- Pushing a patient on a gurney to physical therapy.

Carrying. Once again, the weight of the object and the distance it must be carried are the important factors. The effect of these on the worker can be reduced by providing some form of conveyance.

Examples:

- Carrying trash cans to the garbage truck, or
- Carrying water bottles to the cooler.

Bending or twisting during manual handling. Bending or twisting while manual handling creates an awkward posture and changes the way forces are distributed in the spine. When the spine is in its natural position, forces are directed along the bony structure and distributed into the tissue as the spine curves. However, bending and twisting redirects the forces, placing more compressive and shear forces on the discs. Psychophysical studies have reported that there is a decrease in the maximum acceptable weight of lift (MAWL) in the range of 8% to 22% where twisting of the torso is involved (Garg and Badger 1986, Ex. 26–121; Mital and Fard 1986, Ex. 26-182; Garg and Banaag 1988, Ex. 26-951). Experiments by Adams et al. (1980, Ex. 26-701) indicate that combined bending and twisting of the spine reduces the tissue tolerance of the intervertebral discs, predisposing them to rupture.

When an object to be lifted is below the worker's knees, he or she must bend forward, thus stretching the muscles in the back into an awkward and less efficient lifting posture. In addition, from a stooped posture the worker must lift the weight of the torso up as the object is lifted. Lifting from a stooped posture also creates a situation where the worker can accelerate the torso as they lift.

Marras and Granata (1995, Ex. 26–1383, and 1997b, Ex. 26–169) found that increased velocity and acceleration in trunk lateral bending and twisting result in measurable increases in both compressive and shear forces experienced by the intervertebral discs.

Lifting and Lowering. In lifting and lowering, awkward posture is the risk factor that most often needs to be addressed. The awkward posture makes the muscles less efficient and results in higher forces than would be required if the lift or lower were ± 10 inches from the waist.

Examples:

- Moving 30 pound motors from a workstation to a conveyor perpendicular (90°) to the workstation,
- Moving a patient from the bed to a wheelchair, or
- Loading luggage into the cargo hold of an airplane.

Object is bulky, slippery or has no handles (lifting, lowering, carrying). Lack of good hand holds or good coupling between the hand and the object can result in higher grasp forces, higher other hand/arm forces, higher back forces, or the adoption of awkward postures to secure a stable relationship with the load. The predominant risk factors involved are force and awkward postures, which usually affect the back, hands, wrists and fingers.

Lifting and Lowering. When lifting and lowering an item in which the coupling is poor, the worker has to adapt. Sometimes this involves having the hands or center of gravity of the load at considerable distance from the body, which increases the forces required of the back in awkward postures. Sometimes the hands have to bend around the box corners, resulting in considerable force being exerted in an awkward posture. Bulky loads cause the worker to bend the back more. Open boxes with poor coupling may be picked up with pinch grips on the tops of the box sides, which results in high forces and an ineffective grip.

Examples:

- Lifting a 40 pound fuel pump out of a tank of mineral oil,
- Lifting wet watermelons out of a box (which requires the
- worker to use excessive grip force), or
- Lifting a patient with little ability to assist out of bed.

Pushing and Pulling. Hand forces will tend to be higher when pushing or pulling bulky items or those that have poor coupling.

Examples:

• Pushing a large box of potatoes in a produce warehouse.

Carrying. The problems of carrying an object with poor coupling or that is bulky are very similar to those involved in lifting and lowering. These problems are exacerbated by the static loading required when carrying any distance.

Examples:

- Carrying a keg of beer,
- Carrying machined parts to a degreaser, or
- Carrying a side of beef.

Floor surfaces are uneven, slippery, or sloped. Surfaces that are not level require the worker to compensate by placing the body in an awkward posture. When the spine is in its natural position, forces are directed along the bony

structure and distributed into the tissue as the spine curves. However, awkward postures both redirect the forces, placing more compressive and shear forces on the discs and placing the muscle in a less efficient position. In addition, to move an object manually, the forces exerted by the feet need to be resisted by the forces that push back from the floor. When the floor is slippery or sloped, the worker must expend more energy resisting the natural tendency for the feet to slip. If the load should shift while the worker is on an uneven, slippery or sloped surface, an injury becomes more likely. Poor floor conditions can affect the footing and the ease of movement of carts. Force is the risk factor that is usually exacerbated by poor floor surfaces and the back is the usual location of MSDs that are brought on by problems of floor surfaces. Lack of good footing will result in added stress on the postural muscles and other tissues.

Lifting and Lowering. In lifting and lowering, awkward posture is the risk factor that most often needs to be addressed. The awkward posture makes the muscles less efficient and results in higher forces. The higher forces lead to fatigue and inflammation.

Examples:

- Shoveling grain, or
- · Lifting bags of laundry from a wet floor.

Pushing and Pulling. Pushing or pulling on an uneven, slippery, or sloped surface can result in a sudden increase in the force needed to move or stop an object. The increase in force alone can tear muscles or strain tendons enough to cause an injury. When the increase in force occurs when the body is in an awkward posture due to the surface, then a muscle or tendon strain is more likely, due to the inefficient position of the muscles.

Examples:

- Pushing a laundry hamper across a wet floor,
- Pushing a file cabinet on a carpeted floor,
- · Pushing a wheelchair through gravel, or
- · Pushing a cart on a cracked concrete floor.

Carrying. Carrying an object while walking on uneven, slippery or sloped surfaces causes the body to continually shift to accommodate the changing working surface.

Example:

- Carrying boxes of metal scraps down steps, or
- Carrying boxes of paper up a ramp into the computer room.

Section 1910.918 What must I do to analyze a problem job?

You must:

* * * *

(b) Evaluate the ergonomic risk factors in the job to determine the MSD hazards associated with the covered MSD. As necessary, evaluate the duration, frequency and magnitude of employee exposure to the risk factors.

Paragraph (d)—"Evaluate"

Paragraph (d) of this section would require employers to evaluate the identified ergonomic risk factors to determine whether the employee exposure to them is such that a covered MSD would be reasonably likely to occur. To make this determination, employers need to look at the duration, frequency and magnitude (*i.e.*, modifying factors) of the employee's exposure to the ergonomic risk factors.

OSHA is proposing this evaluation provision because, although many jobs have ergonomic risk factors, these risk factors do not always rise to the level that poses a significant risk of injury. This may be because the exposure does not last long enough, is not repeated frequently enough, or is not intensive enough to pose a risk. For example, an employee bending to pick up a paper clip off the floor is exposed to awkward postures; however, this activity is not likely to result in a covered MSD because it is done infrequently. Also, an employee who picks up a box of copier paper is certainly exposed to high forces, but a covered MSD is not likely to occur where the employee does this only, for example, once a week. On the other hand, a job that requires bending from a neutral posture for most of the day would be likely to cause a covered MSD. The following is a brief description of the modifying factors:

a. Duration. Duration refers to the length of time an employee is continually exposed to risk factors. The duration of job tasks can have a substantial effect on the likelihood of both localized and general fatigue. In general, the longer the period of continuous work (*i.e.*, the longer the tasks require sustained muscle contraction), the longer the recovery or rest time required (Ex. 26–2). Duration can be mitigated by changing the sequence of activities or recovery time and pattern of exposure. Breaks or short pauses in the work routine help to reduce the effects of the duration of exposure.

b. Frequency. The response of the muscles and tendons to work is dependent on the number of times the tissue is required to respond and the recovery time between activity. The frequency can be viewed at the micro level, such as grasps per minute or lifts per hour. However, often a macro view will be sufficient, such as time in a job per shift, or days per week in a job.

2c. Magnitude. Magnitude (or intensity) is a measure of the strength of the risk factor, for example: how much force, how deviated the posture, how great the velocity or acceleration of motion, how much pressure due to compression. Magnitude can be measured either in absolute terms or relative to an individual's capabilities. There are studies on how much force should be required under some circumstances, but as an initial estimate, employees can be asked to classify the force requirements of the job on a scale (*e.g.*, low, moderate or high). Often this is all that is needed to focus the analysis on the part of the job that needs to be changed.

There are many qualitative and quantitative ways to determine the magnitude of exposure. Often all it takes is the employer asking employees to describe the most difficult part of the job, and the answer will indicate the magnitude of the risk factor. A common practice for assessing forceful exertion is to ask the employee to rate the force required to do the task. When magnitude is assessed qualitatively, the employer is making a relative rating, that is, the perceived magnitude of the risk factor relative to the capabilities of the worker. Relative ratings are very useful in understanding whether the job fits the employees currently doing the job.

There are a number of ways to quantitatively measure magnitude of exposure. For example, the NIOSH Lifting Equation is widely used to determine recommended weight limits for safe lifting and carrying (Ex. 26–521). The Snook Push-Pull Tables are used by many stakeholders to evaluate and design pushing, pulling and carrying tasks (Ex. 26– 1008). For work-related upper extremity MSDs, the RULA survey method is often used to investigate and evaluate jobs (McAtamney, Lynn, Corlet, E. Nigel, 24(2) Applied Ergonomics 91–99, 1993, Ex. 26–1421).

The following is an example of an evaluation (qualitative and quantitative) of the duration, frequency and magnitude of exposure to ergonomic risk factors in a computer-work job:

OBSERVATION	RISK FACTORS	FREQUENCY	DURATION	MAGNITUDE	CAUSE
Same posture maintained as the head bends down to look at the paper and screen	Repetition, awk- ward postures	Constant	6 hours per day	Head movement is about 45 de- grees down from straight up	Monitor and sheet of paper are low.
High work surfaces causes the el- bows to be above mid torso	Awkward postures, static postures	Constant	6 hours per day	Upper arm is about half way between resting at the side and straight out from the shoulder	Keyboard at mid- chest height.
Same posture maintained with the fingers on the keyboard	Awkward postures, static postures	Constant while typ- ing	Typing time is about 6 hours per day	Hands do not move from the keyboard	Keyboard use.
Repetition of the same motion by the fingers	Repetition	900/min	Typing time is about 6 hours per day	Moderate level of typing	Keying.
Workstation ob- jects press hard against the body	Contact stress	Constant while typ- ing	Typing time is about 6 hours per day	Worker has red lines on the wrist	Edge of the desk pressing into the wrist.
Long reaches for the mouse	Awkward postures, static postures	Constant while using the mouse	Uses the mouse less than one hour per day	The arm is fully extended	The mouse is about 1.5 feet from the worker.
Prolonged sitting	Static posture	Constant	About 6 hours per day		Constant keying, sitting too long.
Workstation chair presses hard into the back of the thigh	Contact stress	Constant	About 6 hours per day		Chair seat pan too high, and the feet dangle above the floor or rest on the base of the chair.

As mentioned above, ergonomic risk factors are synergistic elements of MSD hazards. Simply put, the total effect of these risk factors is greater than the sum of their parts. As such, employers need to be especially watchful for situations where risk factors occur simultaneously. Levels of risk factors that may pose little risk when found alone are much more likely to cause MSDs when they occur with other risk factors.

Controls that reduce a risk factor focus on reductions in the risk modifiers (frequency, duration or magnitude). By limiting exposure to the modifiers, the risk of an injury is reduced. Thus in any job the combination of the task, environment and the worker create a continuum of opportunity to reduce the risk by reducing the modifying factors. The closer the control approach comes to eliminating the frequency, duration or magnitude, the more likely it is that the MSD hazard has been controlled. Conversely, if the control does little to change the frequency, duration or magnitude, it is unlikely that the MSD hazard has been controlled.

Section 1910.919 What hazard control steps must I follow?

You must:

(a) Ask employees in the problem job for recommendations about eliminating or materially reducing the MSD hazards;

(b) Identify, assess and implement feasible controls (interim and/ or permanent) to eliminate or materially reduce the MSD hazards. This includes prioritizing the control of hazards, where necessary;

(c) Track your progress in eliminating or materially reducing the MSD hazards. This includes consulting with employees in problem jobs about whether the implemented controls have eliminated or materially reduced the hazards; and

(d) Identify and evaluate MSD hazards when you change, design or purchase equipment or processes in problem jobs.

Section § 1910.919 of the proposed rule outlines the basic process employers must use in controlling MSD hazards. These provisions are well-recognized as the basic problem-solving steps of hazard control (Ex. 26–2). 1. Paragraph (a) — "Ask employees for recommendations"

Proposed paragraph (a) requires that employers ask employees for recommendations on controls. Many stakeholders have said that employees who are doing a job are usually the best resource for finding both the problems or difficulties in that job and for identifying appropriate solutions that will control the hazards (Exs. 3–112, 3–164, 3–112, 26–5). In addition, employee input and participation in the problem solving process can minimize the resistance to change when job changes become necessary. Many stakeholders have testified to the value of employee participation in ergonomics:

Employers and employees alike who work in the industry are in the best possible position to identify risk factors in their workplace and to develop prevention methods that concentrate on the significant problems unique to their particular industry's environment. America Health Care Association (Ex. 3–112).

Job analysis should include input from the workers themselves. The employees can best tell what conditions have caused them pain, discomfort, and injuries. They often have easy and practical suggestions on how such problems can be alleviated. American Federation of State, County and Municipal Employees, AFL–CIO (Ex. 3–164).

2. Paragraph (b)—"Identify, assess and implement controls"

OSHA is proposing a requirement that employers identify, assess and implement feasible controls (interim and permanent) to eliminate or materially reduce the MSD hazards identified. Controls are considered feasible if they are presently in use for the application in question, can be adapted for such use from technologies that are being used in other applications, can be developed by improving existing technologies, or is on the horizon of technological development. For many MSD hazards, the identification and assessment of controls will be brief because the MSD hazards are obvious or not complex and can easily be implemented. Many MSD hazards can be addressed with offthe-shelf controls. Often controls can be identified during the job hazard analysis and even be put in as they are identified, such as these examples:

• Eliminating awkward postures (leaning over workstation) by putting blocks under a work bench to raise the work surface height.

• Eliminating awkward postures of the neck and reducing stress on the back by putting a telephone book under a VDT monitor.

• Reducing awkward postures of the neck by removing light bulbs that were causing glare on the VDT monitor screen.

• Reducing force by cleaning thread from the wheels of a cart that had been hard to push.

Where controls are not obvious or off-the-shelf, the identification and assessment of controls may require more effort.

Identify controls

There are many different methods employers can use and places employers can go to identify controls. Many employers rely on their internal resources to identify possible controls. These in-house experts may include:

- Employees who perform the job and their supervisors,
- Engineering personnel,

- · Workplace safety and health personnel or committee,
- Maintenance personnel,
- On-site health care professionals,
- · Procurement staff, and
- Human resource personnel.

A number of stakeholders said they bring their in-house experts together for brainstorming sessions to identify as many solutions as possible for the problem job (Ex. 26– 1370). Some of those stakeholders have told OSHA that brainstorming is often a good technique for addressing complex problems (Ex. 26–1370). Looking at the original design and equipment specifications is another in-house method for identifying solutions. Reviewing the original design specifications or even operation manuals can help determine whether the job, equipment, tools or raw materials have changed substantially. If changes are identified, a return to the original condition via equipment maintenance and repair may be enough to correct the problem.

Another common method of identifying controls is to look at similar operations. Stakeholders have said that they review similar operations at sister worksites to identify changes that have worked there over time.

Possible controls can also be identified from sources outside the workplace, such as:

• Equipment Catalogs. Review of equipment catalogues, especially those dealing with the types of problems present. For example, if the problem deals with handling drummed materials, there are equipment catalogues that offer a number of pieces of equipment that aid with the handling of drums.

• Vendors. Talk to vendors who work within a particular industry. They may be able to share ideas from other operations. It may be useful to develop a partnership with a vendor and work collaboratively to resolve the problem.

• Trade Associations or Labor Unions. Discuss the problem with a trade association or a labor union. They may serve as a focal point for efforts to initiate changes within the industry.

• Conferences and Trade Shows.

• Insurance companies. Insurance companies can provide information about what other clients with similar operations are doing to solve problems.

• OSHA Consultation Services. OSHA provides free on-site assistance in identifying, analyzing and controlling problems. The first priority of OSHA's consultation services is small businesses in high hazard industries.

• Specialists. Specialists in materials handling, layout, work methods, occupational safety and health, or ergonomics may be able to provide solutions based on their experience. Many large organizations have such specialists on staff or at corporate headquarters.

Through in-house experts and other sources of expertise, employers need to generate solutions that eliminate or materially reduce ergonomic risk factors. To assist employers in identifying solutions, the following table provides a list of solutions and control measures that have been identified and used to eliminate or materially reduce ergonomic risk factors in the physical work activities and conditions identified in § 1910.918(c): -

PHYSICAL WORK ACTIVI- TIES AND CONDITIONS	ERGONOMIC RISK FAC- TORS THAT MAY BE PRESENT	EXAMPLES OF CONTROLS
(1) Exerting considerable phys- ical effort to complete a mo- tion	(i) Force	Use powered tools Change pinch to power grip Use longer handle Use powered lift assist Use lift tables
	(ii) Awkward postures	Provide better mechanical advantage such as a longer han- dle Move the items closer to the worker Design task for smooth movements
	(iii) Contact stress	Attach a handle Wrap or coat the handle with cushioning and non slip mate- rial Wear gloves that improve the grip
(2) Doing same motion over and over again	(i) Repetition (ii) Force	Use power tools Use job enlargement Use job rotation Reallocate tasks
	(iii) Awkward postures	Provide wrist rest Allow short breaks
	(iv) Cold temperatures	Take break in a warm area Provide heat where the hands are located
(3) Performing motions con- stantly without short pauses or breaks in between	 (i) Repetition (ii) Force (iii) Awkward postures (iv) Static postures (v) Contact stress (vi) Vibration 	Use job enlargement Allow breaks as needed
(4) Performing tasks that in- volve long reaches	(i) Awkward postures	Redesign the workplace layout Reposition object Provide better access to machinery Rotate pallet or work surface Keep work in front of the worker Use a tool to extend the reach
	(ii) Static postures	Provide adjustability Allow short breaks Use job enlargement Allow tools and items to be set aside periodically
	(iii) Force	Use lift tables or pallet jacks
(5) Working surfaces are too high or too low	(i) Awkward postures	Provide adjustability Raise/lower the worker Use a tool to extend the reach
	(ii) Static postures (iii) Force	Use job enlargement Reorient work Allow short breaks Use lift tables
	(iv) Contact stress	Ensure round edges Pad surfaces
(6) Maintaining same position or posture while performing tasks	(i) Awkward postures	Use job enlargement Reposition object

PHYSICAL WORK ACTIVI- TIES AND CONDITIONS	ERGONOMIC RISK FAC- TORS THAT MAY BE PRESENT	EXAMPLES OF CONTROLS
	(ii) Static postures	Reduce weight of object Use job rotation Use job enlargement Allow short breaks Use sit/stand workstation Use anti-fatigue mats Provide foot rest Provide cushioned insoles
	(iii) Force	Use balanced powered hand tools Provide lift assist
	(iv) Cold temperatures	Wear thermal clothing Take break in a warm area Provide localized heating
(7) Sitting for a long time	(i) Awkward postures(ii) Static postures(iii) Contact stress	Stand occasionally Provide lumbar support Allow short breaks Provide chairs with padding on the seat Make seat height adjustment
(8) Using hand and power tools	 (i) Force (ii) Awkward postures (iii) Static postures (iv) Contact stress 	Support weight of the tool mechanically Ensure tool has good balance Use appropriate size handles Avoid sharp edges and finger slots on the handle
	(v) Vibration (vi) Cold temperatures	Use low vibration tools Isolate source of vibration from the worker Maintain tools Reduce vibration Insulate hands Eliminate of reduce draft or blow back on the hands
(9) Vibrating working surfaces, machinery or vehicles	(i) Vibration(ii) Force(iii) Cold temperatures	Isolate source of vibration Use job rotation Use adsorbing material to reduce the magnitude of the vi- bration Provide insulation from the cold Allow breaks in a warm area
(10) Workstation edges or ob- jects press hard into mus- cles or tendons	(i) Contact stress	Provide round edges Enlarge handles Pad surfaces and handles
(11) Using the hand as a ham- mer	(i) Contact stress (ii) Force	Review design specifications Use soft mallet Provide frequent maintenance
(12) Using hands or body as a clamp to hold object while performing tasks	(i) Force(ii) Static posture(iii) Awkward posture(iv) Contact stress	Use a fixture, clamp or jig Use job rotation Provide round edges Pad surfaces
(13) Gloves are bulky, too large or too small	(i) Force (ii) Contact stress	Provide several sizes and weights of gloves

_

PHYSICAL WORK ACTIVI- TIES AND CONDITIONS	ERGONOMIC RISK FAC- TORS THAT MAY BE PRESENT	EXAMPLES OF CONTROLS		
MAN	MANUAL HANDLING (Lifting/lowering, pushing/pulling, and carrying)			
(14) Objects or people moved are heavy	 (i) Force (ii) Repetition (iii) Awkward postures (iv) Static posture (v) Contact stress 	Lighten load Use lift assist Use lift table Place package in larger containers that have to be mechani- cally handled Use two people lift team Rely on gravity to move the object Reduce friction		
(15) Horizontal reach is long	 (i) Force (ii) Repetition (iii) Awkward postures (iv) Static posture (v) Contact stress 	Redesign the workplace layout Reposition object closer to the employee Provide pallet, table that can be rotated Provide space so that the employee can walk around to the object Reduce the size of the object Slide the object closer before lifting Eliminate unnecessary barriers		
(16) Vertical reach is below knees or above the shoul- ders	 (i) Force (ii) Repetition (iii) Awkward postures (iv) Static posture (v) Contact stress 	Do not place objects to be lifted on the floor Use adjustable height tables Put employee on a platform Store heavy objects stored at waist height Put handles on the object Change the work place layout		
(17) Objects or people are moved significant distances	 (i) Force (ii) Repetition (iii) Awkward posture (iv) Static postures (v) Contact stress 	Modify the process to eliminate or reduce moves over a sig- nificant distance Convey the object (<i>e.g.</i> , conveyor, ball casters, air) Use fork lifts, hand dollies, carts, or chairs (for people) Use appropriate wheels on carts (and maintain the wheels) Provide handles for pushing, pulling or carrying		
(18) Bending or twisting during manual handling	 (i) Force (ii) Repetition (ii) Awkward postures (iv) Static postures 	Raise work to the appropriate height Lower the employee Arrange workstation so that work is done in front of the worker Use conveyors, chutes, slides, or turntables to change di- rection of the object		
(19) Object is slippery or has no handles	(i) Force(ii) Repetition(iii) Awkward posture(iv) Static posture	Provide good handles Provide belt with handholds to assist in moving patients Provide gloves that assist in holding slippery objects		
(20) Floor surfaces are un- even, slippery or sloped	(i) Force(ii) Repetition(iii) Awkward postures(iv) Static posture	Redesign the handling job to avoid movement over poor surfaces Use surface with treatments or anti-skid strips Provide footwear that improves friction		

Assess controls. The assessment of controls is an effort by employers, with input from employees, to select controls that are reasonably anticipated to eliminate or materially reduce the MSD hazards. The employer may find that there are several controls that would be reasonably likely to reduce the hazard. Multiple control alternatives are often available, especially when several risk factors contribute to the MSD hazard. The employer needs to assess which of the possible controls should be tried. Clearly, a control that significantly reduces several risk factors is preferred over a control that only reduces one of the risk factors. Selection of the risk factor(s) to control and/or control measures to try can be based on numerous criteria. An example of one method involves ranking all of the ergonomic risk factors and/or possible controls according to how well they meet these four criteria:

• Effectiveness—Greatest reduction in exposure to the MSD hazards.

• Acceptability—Employees most likely to accept and use this control.

• Timeliness—Takes least amount of time to implement, train and achieve material reduction in exposure to MSD hazards.

• Cost—Elimination or material reduction of exposure to MSD hazards at the lowest cost.

Where there are several jobs that need to be controlled, the employer may need to consider prioritizing the implementation of controls as part of the assessment process. Although many employers tend to select the most severe problems to control first, the criteria above are another way to prioritize the control of jobs.

Implement Controls. Because of the multifactoral nature of MSD hazards, it is not always clear whether the selected controls will achieve the intended reduction in exposure to the hazards. As a result, the control of MSD hazards often requires testing selected controls and modifying them appropriately before implementing them throughout the job. Testing controls verifies that the proposed solution actually works and what additional changes or enhancements are needed.

There are a number of ways in which employers may test out controls. Many employers modify a single workstation first to ensure that all necessary revisions have been identified and completed. Only then are the modifications applied to other workstations. Some employers with manufacturing operations test out new work methods on training lines or training workstations, which typically have slower line speeds. In addition, employers may have employees test out several different models of new tools, furniture, and equipment to identify the best fit for each employee.

Stakeholders have told OSHA that sometimes it can take a long time to develop, purchase and/or install effective permanent controls (Ex. 26–1370). To ensure that employers have adequate time to identify, assess and test out possible control measures, OSHA is proposing that employers have up to 3 years to implement permanent controls (or 1 year after the compliance start-up times have passed). However, so that employees do not go unprotected for that period of time, OSHA is proposing to require that employers implement interim controls more quickly. Often simple engineering or administrative controls may be implemented quickly, while a better solution is being designed. A number of stakeholders have said that they used administrative controls to reduce exposures during the interim time it took them to design and implement new engineering controls (Ex. 26 - 1370).

3. Paragraph (c)—"Track progress"

Paragraph (c) would require employers to track their progress (*i.e.*, evaluate their progress and success) in eliminating or materially reducing the MSD hazards. OSHA believes this provision is important for several reasons. First, evaluating the effectiveness of controls is the *sine qua non* of an incremental abatement process. Unless they follow up on their control efforts, employers will not know whether the hazards have been adequately controlled or whether the abatement process needs to continue. Simply put, if the job is not controlled, the problem-solving is not complete.

Second, tracking progress is also essential in those cases where employers need to prioritize the control of hazards. It tells employers whether they are on schedule with their abatement plans. Third, tracking the progress of control efforts is a good way of determining whether the elements of the program are functioning properly. For example, evaluating controls, especially work practice controls, is one way to determine whether the ergonomics training has been effective. Many employers evaluate controls within 30 to 60 days after implementation. This gives employees enough time to get accustomed to the controls and to see whether the controls have introduced other problems into the job (Ex. 26–2).

Once again, there are many ways that employers may track their progress in addressing MSD hazards, and OSHA does not intend to require employers to use one particular method. NIOSH says that the evaluation should use the same tool that was used to analyze the problem, or another method that allows employers to compare the before-andafter results (Ex. 26–2). One of the easiest approaches is to follow up with employees in the problem job and ask them whether the controls have reduced the physical difficulties of performing the job, whether the job is more comfortable, or whether the tools and equipment seem to fit them better. Many employers take baseline measurements before the ergonomics program is implemented so they have a way of quantifying their success. Some of the measures they use include:

• Reductions in severity rates, especially at the very start of the program,

- Reduction in incidence rates,
- · Reduction in total lost-workdays and lost-workdays per case,
- · Reduction in job turnover or absenteeism,
- Reduction in workers' compensation costs/medical costs,
- · Increases in productivity or quality,
- Reduction in reject rates,
- Number of jobs analyzed and controlled,
- Number of problems solved.

OSHA is not proposing to require that employers use one of these methods listed to assess the effectiveness of controls. Employers are free to choose their own criteria. The proposed rule would require, however, that whatever measure employers do select, their evaluation of controls must include consulting employees in the problem job.

4. Paragraph (d)—Proactive ergonomics

Paragraph (d) would require employers to identify and evaluate MSD hazards when they make process and equipment changes. Sometimes this concept is referred to as "proactive ergonomics" or "safety through design." The concept encompasses facilities, hardware, equipment, tooling, materials, layout and configuration, energy controls, environmental concerns and products. Designing or purchasing to eliminate or materially reduce MSD hazards in the design process helps to avoid costly retrofitting. It also results in easier and less costly implementation of occupational safety and health needs (Ex. 26–2, Ex. 26– 1418).

OSHA is proposing this requirement, in part, because many stakeholders have said that the best and most costeffective way to control MSD hazards is to prevent them from being introduced into the workplace in the first place (Ex. 26–1370):

Ergonomic principles are most effectively applied to workstations and new designs on a preventive basis, before injuries or illnesses occur. Good design with ergonomics provides the greatest economic benefit for industry. American Industrial Hygiene Association (Ex. 3–197).

Design strategies should emphasize fitting job demands to the capabilities and limitations of employees. To achieve this, decision-makers must have appropriate information and knowledge about ergonomic risk factors and ways to control them. They need to know about the problems in jobs and the causes. Designers of in-house equipment, machine and processes also need to have an understanding of ergonomic risk factors and how to control them. For example, they may need anthropometric data to be able to design to the range of capabilities and limitations of employees.

It is also important that persons involved in procurement have basic knowledge about the causes of problems and ergonomic solutions. For example, they need to know that adjustable chairs can reduce awkward postures and that narrow tool handles can considerably increase the amount of force required to perform a task. In addition, to prevent the introduction of new hazards into the workplace, procurement personnel need information about equipment needs.

Several employers in the meat processing industry have told OSHA that they were able to communicate their common concerns to equipment suppliers and that, as a result, several suppliers are now providing tools and equipment that reduce the likelihood of an MSD. OSHA encourages employers to contact individuals and other companies any time information about the cause of a workplace musculoskeletal disorder could be used to prevent similar incidents. Owens and Garg (Ex. 26–1415) found that manufacturers are often receptive and responsive to recommendations for design changes made by users of their products in the design phase.

Section 1910.920 What kinds of controls must I use?

(a) In this standard, you may use any combination of engineering, administrative and/or work practice controls to eliminate or materially reduce MSD hazards. Engineering controls, where feasible, are the preferred method for eliminating or materially reducing MSD hazards. However, administrative and work practice controls also may be important in addressing MSD hazards.

(b) Personal protective equipment (PPE) may be used to supplement engineering, work practice and administrative controls, but may only be used alone where other controls are not feasible. Where PPE is used, you must provide it at no cost to employees.

Note to § 1910.920: Back belts/braces and wrist braces/splints are not considered PPE for purposes of this standard.

Section 1910.920 permits the employer to use any combination of engineering, administrative, or work practice controls to address the MSD hazards identified in problem jobs. OSHA is proposing to allow employers this flexibility in choice of controls because OSHA's experience and reports from stakeholders both indicate that all of these control approaches have contributed to reductions in the number and severity of workplace MSDs. In addition, the broad range of jobs to which the standard will apply, and the great variation in workplace conditions covered, make compliance flexibility essential.

Paragraph (a) of § 1910.920 does, however, state that engineering controls are the preferred method of eliminating or substantially reducing MSD hazards in cases where these controls are feasible. The proposal defines engineering controls as controls that physically change the job in a way that eliminates or materially reduces the MSD hazard or hazards present. Examples of engineering controls that are used to address ergonomic hazards are workstation modifications, changes to the tools or equipment used to do the job, facility redesigns, altering production processes, and/or changing or modifying the materials used. Engineering controls range from very simple to complex: from putting blocks under a desk to raise the work surface for a taller-than-average worker to providing a lumbar support pillow or rolled-up towel to a video display unit (VDU) operator to redesigning an entire facility to enhance productivity, reduce product defects, and reduce workplace MSDs.

When choosing an engineering control to address a particular ergonomic problem, employers often have many choices, depending on how much they wish to spend, how permanent a solution they seek, how extensive a production process change they need, and employee acceptance and preference. For example, as MacLeod (Ex. 26–1425) points out, an employer whose VDU operators are experiencing neck and shoulder problems has many options available, including the following:

• Raising the height of the monitor by putting it on phone books, building a monitor stand, buying an adjustable monitor stand, buying an adjustable wall-mounted monitor stand, or buying an adjustable desk-mounted monitor stand;

- Putting the desk on blocks; or
- · Providing an adjustable-height desk or workstation.

The ergonomics proposal reflects the preference of ergonomists and safety and health professionals for engineering controls, which is based on the ability of engineering controls to eliminate the MSD hazards posed by the job. The standard ergonomics textbooks and guidance documents emphasize the superiority of engineering controls over other classes of controls, *i.e.*, administrative controls, work practices, or personal protective equipment (PPE) (see, for example, Ex. 26–1487, Ex. 26–1428, Ex. 26– 1424, Ex. 26–2; Ex. 26–1426, Ex. 26–1425, Ex. 26–1408; and Ex. 26–3). According to NIOSH's recent publication, "Elements of Ergonomics Programs":

A three tier hierarchy of controls is widely accepted as an intervention strategy for controlling workplace hazards, including ergonomic hazards. (Ex. 26–2)

A recent ergonomics text states, "Ergonomic hazards can be effectively eliminated by introducing engineering controls and applying ergonomic principles when developing workstations, tools, or jobs * * * only engineering controls eliminate the workplace hazards. Other strategies [work practices, administrative controls] only minimize the risk of injury" (Ex. 26–1408).

Ergonomists endorse the hierarchy of controls, which accords first place to engineering controls, because they believe that control technologies should be selected based on their reliability and efficacy in eliminating or reducing the workplace hazard (risk factors) giving rise to the MSD. Engineering controls are preferred because these controls and their effectiveness are:

- Reliable;
- Consistent;
- Effective:
- Measurable;

• Not dependent on human behavior (that of managers, supervisors, or workers) for their effectiveness;

• Do not introduce new hazards into the process.

In contrast to administrative and work practice controls or personal protective equipment, which occupy the second and third tiers of the hierarchy, respectively, engineering controls fix the problem once and for all. However, because

65828

there is such variability in the workplace conditions covered by the proposed standard, OSHA is permitting employers to use any combination of engineering, work practice, or administrative controls as methods of control for MSD hazards.

Work practice controls involve changes in the way an employee does the job. They are defined by the standard as changes in the way an employee performs the physical work activities of a job that reduce exposure to MSD hazards. Work practice controls involve procedures and methods for performing work safely. Examples of work practices that reduce the potential for exposure to ergonomic risk factors are training workers to use a new or modified tool properly, training workers to vary the tasks they perform throughout the day to minimize muscle fatigue, and training workers to work in positions that reduce risk factors as much as possible (e.g., to hold a tool with their wrists straight, to avoid awkward postures, etc.). In the context of ergonomic programs, work practice controls are essential, both because they reduce ergonomic stressors in their own right and because they are critical if engineering controls are to work effectively. For example, workers need to be trained to use a power grip rather than a trigger grip if a new tool is to be successful, and they need to be trained to adjust an ergonomically designed chair properly if it is to substantially reduce the risk of neck disorders, shoulder tendinitis, or another type of MSD. Work practices, like learning to vary job activities during the day (e.g., moving from filing to sorting mail to using the computer and back again) can often reduce the magnitude and duration of exposure to the risk factor sufficiently to make MSDs unlikely. To be effective, the culture at the workplace and supervisory support and reinforcement are necessary to ensure that safe work practices are routinely observed.

Administrative controls are management-controlled work practices and policies designed to reduce exposures to MSD hazards by changing the way work is assigned or scheduled. Administrative controls reduce the frequency, magnitude, and/or duration of exposure and thus reduce the cumulative dose to any one worker. Examples of administrative controls that are used in the ergonomics context are employee rotation, job enlargement, and employer-authorized changes in the pace of work.

Administrative controls have been effective in addressing MSD hazards in some cases. For example, one case study cited in the Benefits chapter (Chapter IV of the Preliminary Economic Analysis) describes a lift team approach that has been quite effective in reducing work-related back injuries among nursing personnel in a long-term care facility for the elderly (Ex. 26–1091). However, many ergonomists note that these controls should be used with caution. For example, a recent book (Ex. 26–1408) states "* * the biggest disadvantage with administrative controls is that they treat the symptoms and not the cause of biomechanical stress."

Another well-known ergonomics book, MacLeod's "The Ergonomic Edge," cautions:

* * * job rotation is only beneficial if the tasks involve different muscle-tendon groups or if the workers are rotated to a rest cycle * * Poorly structured job rotation programs, may, in fact, *increase* the risk of CTDs. If employees are not properly trained or accustomed to the tasks they are to do, they can increase their exposure to risk factors * * Furthermore, job rotation alone does not change the risk factors present in a facility. It only distributes the risk factors more evenly across a larger group of people. Thus, the risk for some individuals can be reduced, while the risk for others is increased. * * When employees rotate between two jobs the risk of exposure can be thought of as being "averaged." Job rotation may drop the average to within a safe level, or raise the whole group in excess of safe limits * * * Finally, although job rotation may have beneficial effects, engineering changes should remain the goal of the ergonomics program." [Ex. 26–1425]

The proposed standard permits employers to use personal protective equipment (PPE) to supplement engineering, work practice, and administrative controls. However, personal protective equipment may not be used alone, *i.e.*, as the sole means of employee protection unless no other controls are feasible. Any PPE that is provided must be made available to employees at no cost.

PPE is equipment that is worn by the employee and provides an effective barrier between the employee and the MSD hazards in the job. Examples are palm pads and knee pads to reduce contact stress, vibration-attenuation gloves, and gloves worn to protect against cold temperatures.

The hierarchy of controls, which is widely endorsed by ergonomists, occupational safety and health specialists, and health care professionals, accords last place to PPE because:

• Its efficacy in practice depends on human behavior (the manager's, supervisor's and worker's),

• Studies have shown that the effectiveness of PPE is highly variable and inconsistent from one worker to the next,

• The protection provided cannot be measured reliably,

• PPE must be maintained and replaced frequently to maintain its effectiveness,

• It is burdensome for employees to wear, because it decreases mobility and is often uncomfortable,

• It may pose hazards of its own (*e.g.*, the use of vibrationreduction gloves may also force workers to increase their grip strength).

One author (Ex. 26–1408) notes that: "* * * in most cases, the use of PPE focuses attention upon worker responses and not the causes of ergonomic hazards * * * PPE does not eliminate ergonomic hazards * * * [and] must be considered as the last line of defense against ergonomic hazard exposure." Thus, although the proposed standard permits PPE to be used as a supplemental control, it cannot be relied on as a permanent solution to the presence of MSD hazards unless other feasible controls are not available.

A note to proposed section 1910.920 states:

Back belts/braces and wrist braces/splints are not considered PPE.

The proposal includes this note to alert employers to the fact that back belts and wrist braces, which are widely used in U.S. workplaces, are not considered a control to reduce ergonomic hazards under the standard. These devices are being marketed as equipment that can prevent MSDs, although the evidence to support these claims is not available.

The AIHA "White Book" (Ex. 26–1424) cautions: "Back belts have become ubiquitous in the American workplaces. Some employers now require their use by employees. But there is little scientific evaluation available regarding their use in primary prevention." Recently, a NIOSH working group reviewed the available scientific literature on the use of back belts and published a 1994 report evaluating them. NIOSH expressed concern that wearing a belt may alter workers' perceptions of their capacity to lift heavy workloads (*i.e.*, belt wearing may foster an increased sense of security, which may not be warranted or substantiated (Ex. 15–16). NIOSH does not recommend the use of back belts as PPE, and neither do a number of professional societies (Ex. 15–15, Ex. 15–17, Ex. 15–33). NIOSH is currently studying the effect of back belt use on employees engaged in manual handling jobs in WalMart stores.

Wrist splints and braces present even more serious problems:

"Wrist splints or braces used to keep the wrist straight during work are not recommended, unless prescribed by a physician for rehabilitation. * * * using a splint to achieve the same end may cause more harm than good since the work orientation may require workers to bend their wrists. If workers are wearing wrist splints, they may have to use more force to work against the brace. This is not only inefficient, it may actually increase the pressure in the carpal tunnel area, causing more damage to the hand and wrist" (Ex. 26–1424).

OSHA thus believe that the proposed Note to section 1910.920 will alert employers and employees to the lack of evidence demonstrating the effectiveness of these devices.

Section 1910.921 How far must I go in eliminating or materially reducing MSD hazards when a covered MSD occurs?

The occurrence of a covered MSD in a problem job is not itself a violation of this standard. You must comply with one of the following:

(a) You implement controls that materially reduce the MSD hazards using the incremental abatement process in § 1910.922; or

Note to § 1910.921(a): "Materially reduce MSD hazards" means to reduce the duration, frequency and/or magnitude of exposure to one or more ergonomic risk factors in a way that is reasonably anticipated to significantly reduce the likelihood that covered MSDs will occur.

(b) You implement controls that reduce the MSD hazards to the extent feasible. Then, you periodically look to see whether additional controls are now feasible and, if so, you implement them promptly; or

(c) You implement controls that eliminate the MSD hazards in the problem job.

Note to § 1910.921(c): "Eliminate MSD hazards" means that you eliminate employee exposure to ergonomic risk factors associated with the covered MSD, or you reduce employee exposure to the risk factors to such degree that a covered MSD is no longer reasonably likely to occur.

Section 1910.921 of the proposed rule tells employers how far they must go to reduce exposure to MSD hazards to be in compliance with the Ergonomics Program Standard. This section sets forth the control endpoint that employers must achieve. Proposed § 1910.921 includes three control endpoints. Employers are in compliance with this section when they have implemented controls that satisfy one of the following:

- The controls eliminate MSD hazards;
- · The controls reduce MSD hazards to the extent feasible; or
- The controls materially reduce MSD hazards.

Many case studies demonstrate that employers have successfully either eliminated the risk factors in problem jobs or materially reduced the risk factors to a level where an MSD is reasonably unlikely to occur. (See Applied Ergonomics Case Studies Volume 2, Alexander, D.C., ed., 1999; Preliminary Risk Assessment (Chapter V); Preliminary Economic Analysis (Section VIII).)

Section 1910.921 of the proposed rule would not require employers to eliminate the occurrence of all MSDs. OSHA recognizes that, in a number of jobs, workplaces, and physical work activities it may not be possible to eliminate MSDs. OSHA is also aware that employers who have an effective ergonomics program may still receive reports of MSDs. The goal of the proposed rule is to have employers put a good working system into place so that they can take quick and effective action when MSDs do occur. And section 1910.921 tells employers how far they must go in implementing controls after that MSD does occur.

1. Materially Reduce (Paragraph (a))

Paragraph (a) of the proposed rule provides that employers are in compliance if they implement controls that materially reduce MSD hazards in the job using the incremental abatement process in §1910.922. Materially reduce MSD hazards should not be interpreted to mean that the employer may simply make any change, even one for which there is only a nominal expectation that the control will reduce the likelihood that an MSD will occur. The note to paragraph (a) emphasizes that materially reduce requires more. Materially reduce means that the overall effect anticipated to result from implementing controls to reduce risk factor exposure is a significant reduction in the probability that another MSD will occur in that job. For example, if the likely cause of an MSD hazard is regular unassisted manual lifting of 100-pound rolls of roofing material, reducing the weight of the roll to 90 pounds would not significantly change the likelihood that an MSD will occur and would not be considered a material reduction.

To further illustrate, a covered MSD of the lower back occurs in a manual handling job that requires employees to fill and seal a 50-pound bag of lead chromate pigment every 2 minutes, lift the bag and twist to put it on a pallet, and pile the bags as high as 4-feet off the ground. When the pallet is fully loaded, employees push it to the loading area at the far end of the facility. Reducing the risk factors by moving the loading area next to the fill lines cuts out more than 75% of the distance pallets had been moved. This change does materially reduce exposure to pushing and pulling the pallet. However, the hazards caused by pushing and pulling the pallets are not nearly as likely to cause or contribute to the type of MSD reported as the force and repetition risk factors in the job, and therefore the change has done little to address the ergonomic risk factors. Thus, there does not appear to be a reasonable likelihood that the implemented change will achieve a material reduction in the likelihood of injury. On the other hand, changes such as halving the fill weight of the job and/or adding additional employees to the fill line would be reasonably anticipated to materially reduce the probability of injury, because they address the primary risk factors in the manual handling job.

At the same time OSHA recognizes that a number of MSD hazards are complex and it may not always be clear what control(s) will achieve a material reduction in the probability that MSDs will occur. OSHA is aware that it may be necessary in many situations for employers to test a solution to know if it will work. As a result, OSHA is proposing that employers be considered in compliance with the requirement to materially reduce MSD hazards if they select and implement the controls that a reasonable person would anticipate would achieve a material reduction in the likelihood of injury.

The fact that an employer hired a qualified ergonomics consultant to analyze a problem job and then implemented the controls that the consultant said should significantly reduce MSD hazards is good evidence that the employer has taken action reasonably anticipated to materially reduce the likelihood of injury. Examples of other evidence that employers have taken action that could reasonably be expected to significantly reduce the MSD hazards are that the implemented controls have been shown to reduce MSD hazards in other workplaces in the industry; that the controls were identified, evaluated and implemented by a trained ergonomics committee; or that both the MSD hazard and solution were obvious. There are also many other ways of demonstrating that the controls selected could reasonably be anticipated to achieve a material reduction in risk factors.

Employers may materially reduce MSD hazards by reducing the frequency (i.e., how often), duration (i.e., how long) and/or magnitude (i.e., quantity) of exposure to the risk factors. For example, a manufacturing employer may be able to achieve a significant reduction in MSD hazards in an assembly line job by reducing or eliminating awkward postures, even without changing the frequency with which tasks are performed. The employer may also achieve the equivalent level of protection by reducing the length of time employees must perform repetitive tasks without a break, or by adding more workers to the assembly line so that task cycles are not repeated as often. Employers are free to proceed as they wish (e.g., eliminating one risk factor, reducing the frequency and duration but not the magnitude of exposure, or trying a combination of eliminating and reducing risk factors) so long as the overall effect of their actions is to achieve a material reduction in the hazard.

OSHA is also proposing in paragraph (a) that employers use the incremental abatement process in § 1910.922 to materially reduce MSD hazards. As the term indicates, an incremental hazard abatement process relieves employers from having to implement, all at once, the combination of controls that may ultimately prove necessary to control the hazard. Instead, this process allows employers to implement controls in smaller increments, e.g., one at a time, and then to observe whether the control(s) have been successful in materially reducing the hazard before moving on to other controls. If the control(s) is successful, as measured by the resolution of the injured employee's MSD, reports from employees that the job is no longer physically stressful, or by the absence of additional MSDs, the employer would be allowed to stop adding controls and to wait and see whether additional controls will be needed. The proposed rule provides that as long as no MSDs occur (*i.e.*, the injured employee's condition improves and no other MSDs are reported), employers may continue in the wait and see mode. If covered MSDs occur, employers would be required to identify and try out additional controls.

OSHA believes that it is appropriate and reasonable to allow employers to reduce MSD hazards using an incremental process. First, as mentioned above, MSD hazards are complex and there may be a number of situations where employers may not know what will fix the job. Because of this, OSHA believes that employers should be allowed to try out controls in smaller increments so they are more clear about what solutions will work before they have to move on to put in all the necessary controls.

Second, OSHA believes that the incremental abatement process is a cost effective approach for materially reducing MSD hazards. The proposed rule would not require employers to implement more controls than are necessary to achieve a substantial reduction in the MSD hazards. OSHA believes that an incremental test and evaluate approach will help assure that employers will not have to spend \$1,000 in controls if \$100 will fix the problem. In fact, a number of stakeholders who have ergonomics programs have said that many controls cost less than \$100 (Ex. 26– 1370) (see OSHA Web). Given this, OSHA believes it is reasonable to allow employers to test the less-costly solutions that other employers may have identified to see whether those solutions will adequately address the hazards in their workplaces.

Third, OSHA is proposing an incremental abatement process because it is the process that employers with good ergonomics program are using. Many stakeholders have told OSHA that their programs use an incremental abatement process (Ex. 26–1370). In addition, there is strong support for this approach among stakeholders representing a broad range of industries, employers and employees.

Fourth, the Occupational Safety and Health Review Commission has upheld OSHA's authority under a section 5(a)(1) ergonomics enforcement action to require employers:

[T]o engage in an abatement process, the goal of which is to determine what action or combination of actions will eliminate or materially reduce the hazard. *Secretary of Labor* v. *Pepperidge Farm*, 17 OSHC 1993, 2034 (April 26, 1997).

Finally, OSHA believes that an incremental abatement process provides the best fit with the rapidly changing area of ergonomics control technology. New controls and ergonomics equipment come onto the market almost daily. By allowing employers to implement controls incrementally rather than requiring them to implement all feasible controls immediately, employers will have an opportunity and incentive to select the newest and best solutions. As a result, many more MSD hazards are likely to be identified and addressed in the design phase and eliminated before they enter the workplace. It is a well-accepted principle that the best way to address ergonomic hazards is in the design phase. For example, one stakeholder commented that "With ergonomics programs you are never done. The workplace is constantly changing." (Hank Lick, Ford Motor Company, at February 1998 ergonomics stakeholder meeting, Ex. 26-1370)

The concept of incremental hazard abatement may suggest to some that ergonomics is a never-ending process or continuous loop. However, OSHA is proposing a stopping point. In § 1910.944, OSHA is proposing that employers be permitted to suspend large parts of their ergonomics program, including the incremental abatement process, if they have materially reduced the MSD hazards and no covered MSD has been reported for 3 years. Where a 3-year wait and see period has passed without the occurrence of any covered MSDs, the incremental control(s) the employer anticipated would significantly reduce the likelihood that covered MSDs would occur will have been proven in fact to do so. Therefore, there is no need to continue all the elements of the ergonomics program at that time.

2. Reduce to the Extent Feasible (Paragraph (b))

Paragraph (b) of the proposed standard states that employers have implemented all necessary controls, if they have implemented all the controls that are feasible. This control endpoint is statutorily driven. OSHA has no authority to require employers to do what is not feasible or "capable of being done." American Textile Mfrs. Institute v. Donovan (Cotton Dust), 452 U.S. 490, 509, 513 n. 31, 540 (1981). When employers have reached this level, they are not required to be involved in the incremental abatement process since they have already implemented the existing feasible control technology. (As discussed above, controls are considered feasible if they are presently in use for the application in question, can be adapted for such use from technologies that are being used in other applications, can be developed by improving existing technologies, or are on the horizon of technological development.)

However, OSHA is proposing that these employers periodically check to see whether new technology has been developed and is available if they continue to have MSDs in their covered jobs. In addition, these employers must periodically review whether controls that previously may not have been feasible are now capable of being implemented in the problem job. OSHA is not proposing to impose a time period for the periodic review. Rather, as periodically is defined in the proposed rule, employers must establish a regular time period for checking out whether the control situation has changed. The time basis for review must be appropriate for the conditions in the workplace, such as the nature and extent of the MSD hazards. A review of conditions may be necessary where there are significant changes in the workplace that may result in increased exposure to MSD hazards.

When additional feasible controls are identified, the proposed rule requires that employers must implement them promptly. The compliance timetable in § 1910.943 is not applicable to paragraph (b). That schedule incorporates time for identifying and analyzing controls before control implementation deadlines come due. In paragraph (b), on the other hand, the hazards are known and the analysis has been completed. Given this, OSHA does not believe it is necessary or appropriate to give employers a year to implement additional controls after they become available.

3. Eliminate MSD Hazards (Paragraph (c))

Of course, employers are also finished implementing controls when they have eliminated MSD hazards. This control endpoint is also statutorily based. Cotton Dust, 452 U.S. at 505–06; *Industrial Union Dep't, AFL-CIO* v. *American Petroleum Inst. et al.* (Benzene), 448 U.S. 607, 642 (1980).

The phrase "eliminate MSD hazards" incorporates two concepts. First, employers are finished when they have eliminated exposure to the hazard. For example, use of a mechanical lift eliminates forceful exertions, and a voiceactivated computer eliminates highly repetitive motions. Second, it means that controls have been implemented that have reduced exposure to ergonomic risk factors to the extent that employees in the job are no longer exposed to a reasonable likelihood of developing a covered MSD. MSDs are no longer reasonably likely to occur in a parts assembly job where the awkward reaches behind the back for parts has been eliminated and parts are now delivered on a conveyor to employees.

Where employers have eliminated the reasonable likelihood of the occurrence of a covered MSD, they are in compliance with the proposed control endpoint. And even if MSDs are reported in the job, employers who have eliminated MSD hazards have no obligation to take control action because the physical work activities and conditions of the job are no longer reasonably likely to cause or contribute to an MSD. In addition, if no covered MSD is reported for a period of at least 3 years after the employer has eliminated MSD hazards, the employer may stop parts of the ergonomics program in accordance with § 1910.944.

Section 1910.922 What is the "incremental abatement process" for materially reducing MSD hazards?

You may materially reduce MSD hazards using the following incremental abatement process:

(a) When a covered MSD occurs, you implement one or more controls that materially reduce the MSD hazards; and

(b) If continued exposure to MSD hazards in the job prevents the injured employee's condition from improving or another covered

MSD occurs in that job, you implement additional feasible controls to materially reduce the hazard further; and

(c) You do not have to put in further controls if the injured employee's condition improves and no additional covered MSD occurs in the job. However, if the employee's condition does not improve or another covered MSD occurs, you must continue this incremental abatement process if other feasible controls are available.

Section 1910.922 of the proposed rule explains the steps of the incremental abatement process that employers are to use if they want to materially reduce hazards incrementally. The proposed incremental abatement process allows employers to test solutions in a problem job, and wait and see whether the action does significantly reduce the hazards before trying out additional controls. In Pepperidge Farm, the Commission discussed the meaning of an incremental abatement process in upholding OSHA's authority under section 5(a)(1) of the OSH Act to require that an employer engage in this process to control ergonomic hazards:

Incrementalism implies a premium on evaluation of the consequences of initial actions which have been undertaken. Incrementalism also suggests (but does not require) that some steps may await the completion of others, and admits that actions may not have the desired results. Pepperidge Farm, 17 OSHC at 2034 n. 114.

Many stakeholders as well as professionals in the field of workplace safety and health refer to the incremental abatement process as a continuous improvement process (Ex. 26–1370). A comment by the Electronic Industries Association (Ex. 3–230) best sums up the goal of the proposed incremental abatement process:

Ergonomics is a continuous improvement process. If an employer can show that they have made an organized effort to identify ergonomic stressors, to educate their affected employees on ergonomic principles, to implement solutions, and to have a system to identify when a solution is not working and needs to be readdressed, they have met the intent of the law.

1. Paragraph (a)

Paragraph (a) provides that employers may go about addressing MSD hazards by trying out a control(s) to see whether this will take care of the problem. But it also specifies that whatever control(s) the employer wants to start with must be one(s) that a reasonable person would anticipate to be likely to achieve a material reduction in the hazard, or where the efficacy of individual control measures is unclear, it has the potential to significantly reduce the likelihood that covered MSDs would occur in the job.

Under this process, employers have great flexibility to choose the control or controls that would be reasonably likely to materially reduce the hazard. Employers may start where they wish in addressing the hazard so long as their initial action is reasonably anticipated to reduce the hazard. Thus, employers may start with the ergonomic risk factor they prefer to look into first and with the modifying factor (*i.e.*, duration, frequency, magnitude) they wish to address first.

For example, in a manual handling job that requires the worker to quickly lift heavy containers off a low flatbed cart all day and then to turn to put them on a conveyor, an employer is likely to have several options about which risk factor(s) to start with: size or weight of load, vertical height of the lift, turning/twisting motion, or the container design. The employer is also likely to have several ways to modify (or reduce) any of the risk factors: reduce the percentage of the work day spent doing this task, reduce how quickly each load must be moved, reduce the weight of load, reduce the vertical height (*e.g.*, raise height of flatbed), reduce the amount of twisting, add handles to containers, or install mechanical lift or lifting assist devices.

Paragraph (a) provides that if reducing the vertical height that the employee must lift the container does materially reduce the likelihood of injury, the employer is not required at the outset, for example, to purchase and install mechanical lifts. However, if the load weighs more than 100 pounds, for example, it is not reasonable to expect that changing the vertical distance alone would significantly reduce the likelihood that employees performing these physical work activities would develop a back injury (unless the vertical travel distance was reduced to 0 because the requirement to lift was eliminated).

2. Paragraph (b)

Paragraph (b) specifies that if the problem does not resolve or gets worse, employers must try additional feasible controls to achieve a material reduction in the hazard. A problem is not considered resolved if the injured employee's condition does not improve because the employee continues to be exposed to ergonomic risk factors that are reasonably likely to cause, contribute to, or aggravate an MSD of this type. Employers need to install additional controls if another employee in the job reports a covered MSD. The fact that another employee in the job has been injured is a good indication that additional controls are needed to reduce the hazard.

3. Paragraph (c)

Paragraph (c) proposes that, if after the employer implements the initial control(s) designed to materially reduce the hazard, the injured employee's condition gets better, then the employer would not be required to take further control action, provided that no one else in the job develops a covered MSD. This provision would allow the employer, at this point, to wait and see whether the initial action has been adequate. As long as no one in the problem job reports a covered MSD, the employer need not put in any additional controls.

When a covered MSD is reported in that job, however, the waiting process is over. The occurrence of another covered MSD indicates that the initial controls were not adequate. This means that employers must try other feasible controls to materially reduce the MSD hazards in the job. As long as covered MSDs continue to occur and feasible controls exist, employers must be following the steps of the incremental abatement process.

As with the control endpoints discussed in § 1910.921, there also are endpoints to the incremental abatement process. Obviously, employers may stop the incremental abatement process when they have eliminated the MSD hazards because there is nothing remaining in the physical work activities and conditions of the job that would be reasonably likely to cause or contribute to a covered MSD. Likewise, the obligation to continue the process would cease if employers have tried controls and have reduced the hazard to the extent feasible, *i.e.*, they have done everything at this time. The only remaining hazard analysis and control obligation required by the standard in such a situation is to periodically check to see whether a new control that is capable of materially reducing the hazard has become available.

Training (§§ 1910.923-1910.928)

Training is a critical component of an ergonomics program. Training is needed to equip employees in problem jobs, their supervisors, and persons involved in administering the ergonomics program with the knowledge and skills necessary to recognize and control MSDs and MSD hazards. Effectively addressing workplace MSD hazards requires that these individuals possess the ability to identify the physical work activities and job conditions that may increase a worker's risk of developing MSDs, recognize the signs and symptoms of these disorders, and participate in the development and execution of effective strategies to eliminate or materially reduce them.

As has already been discussed, the proposed standard requires that information regarding common MSD hazards, signs and symptoms of MSDs, reporting methods, and the requirements of the standard be provided to at-risk employees. Providing information serves to heighten awareness of employees with regard to MSDs that may occur and the workplace risk factors that can cause them, as well as indicating the means of communicating any relevant observations to the employer. The provision of information alone, however, does not constitute training, because it may not ensure the level of comprehension that is necessary for employees to take an active role in the ergonomics program. The requirements of the proposed standard for training are also broader in scope than the requirements for providing information, extending to methods of control as well as the recognition of MSD hazards.

Section 1910.923 What is my basic obligation?

You must provide training to employees so they know about MSD hazards and your ergonomics program and measures for eliminating or materially reducing the hazards. You must provide training initially, periodically, and at least every 3 years at no cost to employees.

Section 1910.923 proposes to require employers to provide training to employees about MSD hazards, the ergonomics program, and control measures in the workplace. Training would be required to be provided initially, periodically as needed, and at least every three years. Training would be required to be provided at no cost to employees.

Initial training is necessary to ensure that employees in problem jobs, their supervisors, and the individuals who set up and manage the ergonomics program are provided with the knowledge and skills necessary to recognize MSD hazards in their workplace and to effectively participate in the ergonomics program. Periodic training is necessary to address new developments in the workplace and to reinforce and retain the knowledge acquired in initial training. The length and frequency of training would be determined by the needs of the workplace. Individuals would need to be trained sufficiently to understand the subjects specified in §1910.925. An interval of three years between training sessions is proposed as the minimum necessary to preserve the knowledge and understanding acquired in initial training. Employee participation in the ergonomics program, job hazard analysis, and program evaluation all depend on adequate employee training.

The proposed requirement that training be provided at no cost to employees means that the employer would bear any costs associated with training. For example, any training materials given to employees would have to be provided free of charge. Employees would have to be compensated at their regular rate of pay for time spent receiving training, and could not be required to forfeit regularly scheduled lunch or rest periods to attend training sessions. In addition, where training requires employees to travel, the employer would have to pay for the cost of travel, including travel time when 65834

the activities are not scheduled during the employee's normal work hours.

The proposed requirement that training be provided at no cost to employees reflects OSHA's strong belief and past regulatory policy that the costs of complying with safety and health requirements be borne by the employer. The Agency considers training to be essential to the effectiveness of other provisions of the proposed standard: work practice controls, for example, will not be effective if employees are not aware of their proper application, and MSD management cannot be effective if employees do not know when it is appropriate or how to obtain access to it. OSHA believes it is reasonable for employers to bear the cost of training, because, under the Occupational Safety and Health Act of 1970, employers bear the responsibility for providing a safe and healthful workplace. Having the costs borne by the employee would discourage participation in training activities, and would thus limit the effectiveness of the rule's training requirements.

Section 1910.924 Who must I train?

You must train:

(a) Employees in problem jobs;

(b) Supervisors of employees in problem jobs; and

(c) Persons involved in setting up and managing the ergonomics program, except for any outside consultant you may use.

Employees in problem jobs play a key role in the success of an ergonomics program. They are the individuals who have developed or are at risk of developing MSDs. By reporting MSDs and MSD hazards early, making recommendations, and following established control procedures, these workers can assist in protecting themselves.

Early reporting of the development of MSDs would allow the employer to provide appropriate MSD management to the affected employees. Notification of the existence of MSD hazards would alert the employer to the necessity of evaluating and implementing measures to eliminate or control the hazards. The effective control of MSD hazards also often requires the active participation of employees. For example, a work station that can be easily adjusted to accommodate the demands of different tasks or the height and reach limitations of different workers will not be constructively used if the workers are not aware of how to make the adjustments. If employees are not aware of MSD signs and symptoms, or cannot properly use control measures, the ergonomic protection process will not succeed. It is critical that employees have the training they need to perform these functions. The proposed standard therefore would require in § 1910.924(a) that training be provided to all employees in problem jobs.

Supervisors of employees in problem jobs are often in a position to observe MSD hazards and to recognize when MSDs develop in the workers they supervise. As supervisors, they are also in a position to ensure that employees in problem jobs understand and conform with procedures established to control MSD hazards. A supervisor, for example, may observe an employee operating a hand-held vibrating power tool without wearing appropriate vibration-resistant gloves. The supervisor, when prepared by training to understand the significance of this oversight, could take corrective action by ensuring that gloves are provided and used when necessary. If the supervisor was aware that this employee was experiencing numbness, tingling, and loss of sensation in the fingers, training would provide the knowledge necessary to recognize these symptoms as potential indications of an MSD. Training of supervisors would thus provide an additional avenue for the protection of employees who develop MSDs. MSDs and MSD hazards that may be overlooked by the employees who are directly affected may be recognized by their supervisors. Training is necessary for these supervisors to acquire the knowledge necessary for these tasks. For this reason, the proposed standard would require in § 1910.924 (b) that supervisors of employees in problem jobs be provided training.

The effectiveness of the ergonomics program is also dependent on the abilities of those individuals who establish and administer the program. These individuals must be able to identify MSDs and MSD hazards, undertake appropriate interventions to control the hazards, and evaluate the effectiveness of the ergonomics program and controls that have been adopted. The individuals who establish and administer the ergonomics program may be provided by the employer with the authority and resources necessary to accomplish these objectives, but without effective training it is unlikely that they would have sufficient knowledge to accomplish them successfully. For example, a program administrator assigned the task of evaluating the effectiveness of measures instituted to materially reduce MSD hazards in problem jobs would likely need training in order to understand how to assess effectiveness. Section 1910.924 (c) of the proposed standard would therefore require that training be provided to individuals who set up and manage the ergonomics program. Outside consultants do not need to be trained by the employer, because these individuals are responsible to preparing themselves to perform their professional duties.

Section 1910.925 What subjects must training cover?

This table specifies the subjects training must cover:

YOU MUST PROVIDE TRAINING FOR	SO THAT THEY KNOW
(a) Employees in problem jobs and their supervisors.	 How to recognize MSD signs and symptoms; How to report MSD signs and symptoms, and the importance of early reporting; MSD hazards in their jobs and the measures they must follow to protect themselves from exposure to MSD hazards; Job-specific controls implemented in their jobs; The ergonomics program and their role in it; and The requirements of this standard.
(b) Persons involved in set- ting up and managing the ergonomics program.	 (1) The subjects above; (2) How to set up and manage an ergonomics program; (3) How to identify and analyze MSD hazards and measures to eliminate or materially reduce the hazards; and

YOU MUST PROVIDE TRAINING FOR	SO THAT THEY KNOW
	(4) How to evaluate the ef- fectiveness of ergonomics programs and controls.

Training must encompass certain elements in order to provide affected individuals with sufficient knowledge to recognize and control MSDs and MSD hazards in their workplace. The proposed standard presents a number of elements on which training would be required for all employees in problem jobs, their supervisors, and persons involved in setting up and managing the ergonomics program. For persons involved in setting up and managing the ergonomics program, several additional elements would be required to be covered.

Training would address recognition of MSD signs and symptoms, and the method and importance of early reporting when these signs and symptoms develop. This is an elaboration of the information provided to at-risk employees, and an opportunity for the employer to relate the general information provided to the operations at a specific workplace and to site-specific conditions. Training is not intended to prepare workers, supervisors, or managers to medically diagnose or treat MSDs. Rather, the purpose is to instill an understanding of what type of health problems may be work related so that these individuals will be able to recognize when MSD management is necessary.

Since the employees who would be trained are in problem jobs, they are exposed to factors that are associated with a risk of developing MSDs, and may already suffer from MSDs. It is thus particularly important that they be aware of the MSD signs and symptoms that are reasonably likely to occur. The supervisors of employees in problem jobs will often be in position to observe MSD hazards and the development of MSD signs and symptoms among the workers they supervise. In many instances, supervisors may perform the same job tasks as the workers they supervise. Early reporting would help the employer ensure that intervention in the disease process occurs before functional incapacity or permanent disability results, and would assist in identifying MSD hazards so that measures could be taken to eliminate or materially reduce those hazards. In many instances, the workers who perform tasks that involve MSD hazards and their supervisors are also the persons most familiar with the options for controlling those hazards. The recommendations of these individuals are thus an important means of identifying actions that would alleviate MSD hazards.

Employees in problem jobs, their supervisors, and persons involved in setting up and managing the ergonomics program would also be trained to recognize the MSD hazards in jobs and the measures that must be taken to control exposure to these hazards. This would include both general measures and those specific to the job. This training would provide these individuals with the knowledge and skills necessary to take actions to reduce the potential for developing MSDs. Proper understanding of control measures is particularly important because the effectiveness of these measures is dependent on their proper use by employees. All affected parties also need to know what their role in the ergonomics program is, in order to best facilitate the program's successful implementation. Employees, for example, must understand the provisions for MSD management in order to participate appropriately in this process.

The proposed standard includes a requirement that employees in problem jobs, their supervisors, and persons involved in setting up and managing the ergonomics program know the requirements of the standard. This would ensure that workers are aware that specific requirements have been established to protect them from MSDs. Program administrators would be able to ensure that the program meets its legal obligations.

Additionally, program administrators must know how to set up and manage an ergonomics program, recognize and appraise MSD hazards, and select and apply appropriate measures to eliminate or materially reduce MSD hazards in order for the ergonomics program to be effective. The proposed standard would require that training be provided to equip these individuals to perform these assigned functions. The administrators would further be trained to evaluate the effectiveness of ergonomics programs and controls, in order that they be able to identify and rectify any deficiencies that may occur in their workplace's program.

While employees in problem jobs may be able to take some limited actions individually to protect themselves from MSD hazards, the primary responsibility for providing a safe work environment rests with the employer. The individuals who set up and administer the ergonomics program act on behalf of the employer in controlling MSD hazards. Employees cannot be protected from MSD hazards unless these hazards are identified and effective measures are then taken to control them. Accordingly, the individuals who administer the ergonomics program must be properly trained to discern when interventions are needed, decide what intervention methods are appropriate, and examine the results of interventions to determine if further actions are necessary.

Section 1910.926 What must I do to ensure that employees understand the training?

You must provide training and information in language that employees understand. You also must give employees an opportunity to ask questions and receive answers.

The proposed standard would allow employers to use whatever training methodology they consider most useful or appropriate for that particular workplace, provided that the specified elements are addressed. Hands-on training, videotapes, slide presentations, classroom instruction, informal discussions during safety meetings, written materials, or any combination of these methods may be appropriate. The primary concern is that the training be effective.

In order for the training to be effective, the employer must ensure that the training is provided in a manner that the employee is able to understand. Employees have varying educational levels, literacy, and language skills, and training must be presented in a language and at a level of understanding that accounts for these differences in order to meet the proposed requirement that individuals being trained understand the specified training elements. This may mean, for example, providing materials, instruction, or assistance in Spanish rather than English if the workers being trained are Spanish-speaking and do not understand English. The employer would not be required to provide training in the employee's preferred language if the employee understood both languages; as long as the employee is able to understand the language used, the intent of the proposed standard would be met.

In order to ensure that employees comprehend the actions that they must take to protect themselves from exposure to MSD hazards, it is critical that trainees have the opportunity to ask questions and receive answers if they do not fully understand the material that is presented to them. When videotape presentations or computer-based programs are used, this requirement may be met by having a qualified trainer available to address questions after the presentation, or providing a telephone hotline so that trainees will have direct access to a qualified trainer.

Section 1910.927 When must I train employees?

This table specifies when you must train employees:

IF YOU HAVE	THEN YOU MUST PROVIDE TRAINING AT THESE TIMES
(a) Employees in problem jobs and their supervisors	 (1) When a problem job is identified; (2) When initially assigned to a problem job; (3) Periodically as needed (<i>e.g.</i>, when new hazards are identified in a problem job or changes are made to a problem job that may increase exposure to MSD hazards); and (4) At least every 3 years.
(b) Persons involved in setting up and managing the ergonomics program	

Section 1910.927 proposes establishing time frames for the provision of training. Employees in problem jobs and their supervisors would be required to be provided training when a problem job is identified, when they are initially assigned to a problem job, and periodically thereafter as needed, but at least every three years.

The need for initial training is self-evident: employees and their supervisors must be trained prior to the occurrence of covered MSDs in order to recognize the hazards, help to reduce them, and effectively participate in the ergonomics program. If an employee is assigned to a problem job prior to receiving proper training, that employee is not likely to be able to take advantage of protective measures that are available to alleviate MSD hazards.

Periodic training under the proposed standard would be required to be conducted on an as-needed basis. The frequency of routine training would be performance oriented; individuals would need to be trained sufficiently to understand the elements specified in § 1910.925. Periodic training is needed to refresh and reinforce the memories of individuals who have previously been trained, and to ensure that these individuals are informed of new developments in the ergonomics program. For example, training after new control measures are implemented would generally be necessary in order to ensure that employees are able to properly use the new controls as they are introduced. Employees would likely be unfamiliar with new work practices undertaken, with the operation of new engineering controls, or the use of new personal protective equipment; training would rectify this lack of understanding. This would ensure that employees are able to actively participate in protecting themselves under the conditions found in the workplace, even if those conditions change.

At a minimum, the periodic training would be required to take place every three years. This interval is considered by the Agency to represent the maximum reasonable interval for affected individuals to retain the knowledge and understanding initially acquired without some form of reinforcement. More frequent periodic training, such as annual training, has not been proposed because regular communication between employees and management would be ongoing as a result of the proposed requirements for management leadership and employee involvement in the ergonomics program. Employee involvement in developing, implementing, and evaluating each element of the ergonomics program, including training, is included in the requirements of the proposed standard in § 1910.912. Prompt reporting by employees of MSD signs and symptoms and MSD hazards, effective job hazard analysis, and evaluation of the ergonomics program will make employers aware of additional training needs. Periodic training more frequently than every three years is likely to be appropriate in many work situations, for example in a workplace with many problem jobs. A requirement for annual training has not been included in this proposal in order to avoid encumbering those employers whose operations involve more limited exposure to MSD hazards.

Persons involved in setting up and managing the ergonomics program would be required under the proposed standard to be trained upon initial assignment to these duties. Knowledge and understanding of the identification of MSDs and analysis of MSD hazards, measures to eliminate or materially reduce MSD hazards, and the ergonomics program and its evaluation are all needed for the development and operation of the program. Periodic training is needed to provide program administrators with the skills and abilities to adjust the program to account for changes in the workplace, and to correct any significant deficiencies that may be identified in the program. This would assure that the ergonomics program is applicable to current conditions in the workplace, and is optimally effective in protecting workers from MSD hazards. Periodic training would also allow those individuals setting up and managing the program to keep abreast of new developments in the evolving field of ergonomics.

In comments received in response to the ANPR, some concern was expressed by industry regarding the frequency of training. For example, the American Meat Institute wrote (Ex. 3–147):

OSHA should not dictate specific training requirements. Specifically, training frequencies should not be included in a standard.

OSHA intends for the performance oriented approach adopted in the proposal to provide sufficient flexibility so that employees in problem jobs, their supervisors, and individuals involved in establishing and managing the ergonomics program receive sufficient training to effectively participate in the program, without compelling employers to provide training more often than the circumstances of the workplace dictate.

Section 1910.928 Must I retrain employees who have received training already?

No. You do not have to provide initial training to current employees, new employees and persons involved in setting up and managing the ergonomics program if they have received training in the subjects this standard requires within the last 3 years. However, you must provide initial training in the subjects in which they have not been trained.

Proposed §1910.928 would allow training received within the previous three years to fulfill the requirements for initial training. Subsequent periodic training would still be required at least every three years, and more frequently if warranted by the circumstances of the workplace. For example, a baggage handler who has received training from one employer and then moves to another employer six months later to perform the same job may not need to receive initial training in all of the subjects prescribed in §1910.925. Prior training in general topics, such as the recognition of MSD signs and symptoms, may remain relevant in the new workplace. However, site-specific training, for example training in how to perform work safely using the equipment at the new workplace, would generally be required. Allowing prior training in covered topics to be "portable" would apply to both current and newly hired employees, including those who set up and manage the ergonomics program.

The employer must be able to demonstrate that the employee has retained sufficient knowledge to meet the requirements for initial training in order for prior training to be considered sufficient to meet the requirements of §1910.928. This could be determined through discussion of the required training subjects with the employee. Merely having received training during the previous three years would not be sufficient for an exemption from the initial training requirement. If the employer cannot demonstrate that the new employee has been trained and knows the required elements, the new employer would be obligated to train the employee in these elements. In cases where understanding of some elements is lacking or inadequate, the employer would be required to provide training only in those elements. This allowance for prior training is intended to ensure that employees receive sufficient training, without requiring unnecessary repetition of that training.

Evidence in the record clearly shows that training is an essential component of an effective ergonomics program and can help to reduce MSDs. In some instances, training in appropriate work practice controls may serve to reduce the incidence of MSDs. For example, the effectiveness of training in reducing the incidence of MSDs has been reported by Parenmark et al. (Ex. 26-6). Sixteen newly hired assembly workers at a Swedish chain saw plant were trained to perform their jobs using work practices that maintained the muscular load on the upper extremities at 10% or less of maximum voluntary contraction. The same training was also given to a group of assembly workers who had been on the job for one year. Training was not provided to a control group of new hires. After 48 weeks on the job, sick leave due to arm/neck/shoulder complaints was reduced by more than 50% among the new hires provided ergonomic work practice training when compared to the control group of new hires; the difference was statistically significant. For the assembly workers who had been on the job for one year, sick leave due to arm/neck/shoulder complaints was reduced by

over 40% after training, although this result was not statistically significant.

Further evidence of the success of training in proper work practices in controlling MSD hazards in some instances is provided by Dortch and Trombly (Ex. 26-7), who examined the effectiveness of training in reducing the frequency of movements identified as traumatizing to the musculature and connective tissue of the hand, wrist, and forearm and known to be associated with MSDs. Eighteen electronic assembly workers were observed performing their jobs, and the number of MSD-associated movements was recorded for each individual. The workers were then divided into two groups. The first group received awareness training and a printed handout describing job-specific work practice controls. In addition to awareness training and the printed handout, members of the second group discussed the concepts in the handout individually with an instructor and received hands-on training. Each of the groups exhibited statistically significant reductions in the frequency of those movements associated with MSD development during observation one week after the training was administered. The group receiving more extensive training showed the greater reduction, although the difference between the two groups after training was not statistically significant.

Engels et al. (Ex. 26-8) studied the effectiveness of ergonomic work practice training for nurses. Twelve nurses attending an ergonomic education course were compared to a control group of twelve nurses. Participants were videotaped and their performance was assessed by scoring ergonomic errors on a checklist. Included among the activities monitored under standardized conditions were such tasks as transferring a patient from a bed to a wheelchair, washing a patient, and raising a patient from a lying position to sitting up. The nurses who had received training were found to be less likely to make ergonomic errors than the control group; this result was statistically significant. When the ergonomic work practice training was accompanied by other elements of an ergonomics program, the likelihood of making ergonomic errors was found to continue to decrease a year after the training had ended; this result was also statistically significant.

Training in work practices, however, represents only one of the subjects that would be covered in the proposed requirements for ergonomic training. Training in the recognition of MSD signs and symptoms, and methods of reporting development of these signs and symptoms, would allow appropriate medical management to take place. Ergonomics training can also provide employees in problem jobs, their supervisors, and ergonomics program managers with the knowledge necessary to actively participate in the development of appropriate methods of controlling MSD hazards in their workplace, providing a number of benefits for employers. The Joyce Institute, a provider of ergonomic training and consultation services, reported the results obtained by a number of companies when ergonomic improvements were made as a result of training (Ex. 3– 122E–3). Among the outcomes:

• Textron-Davidson Interior Trim experienced a 42% reduction in OSHA recordable injuries, a savings of \$440,000 in labor and materials, and a reduction in employee turnover;

• Spectra-Physics reduced CTDs from 558 to 150 in three years;

• A food processing company found 50% fewer CTDs in the plant where training had been performed and changes

65838

made when compared to other plants doing similar work; and

• Milton Bradley experienced a 90% improvement in quality as measured by customer returns due to damaged packaging.

Responses to the ANPR indicate that the need for ergonomic safety and health training is widely recognized. For example, the National Solid Wastes Management Association (Ex. 3–248) stated:

The Association feels that the training and education of workers is the single most important element of any general industry standard, and is the element most within the resources of the majority of employers within our industry to provide an effective reduction in exposure to ergonomic hazards * * *

If employees are sufficiently educated to avoid or minimize ergonomic hazards within their personal control, to report symptoms early enough to avoid serious medical complications and to understand the need to communicate to their employer regarding a work station, equipment or job duty that presents an ergonomic hazard, then the employer should be in the best possible position to identify and rectify an inappropriate situation.

The Mount Sinai-Irving J. Selikoff Occupational Health Clinical Center (Ex. 3–162) also advocated training for employees:

We believe that training and education of workers about ergonomic hazards should be required under the standard. The training should emphasize the identification of potential ergonomic hazards as well as recognition of symptoms of common ergonomic disorders. Prevention should be strongly emphasized in such programs as part of an aggressive company-wide commitment to work to eliminate these problems as soon as possible.

The Telesector Resources Group (Ex. 3–215) expressed support for training all employees exposed to significant workplace risk factors, and indicated what should be included in this training, particularly job-specific training regarding work practices:

Employees exposed to significant occupationally-related CTD risk factors should be trained in the broad scope of applicable ergonomics principles and in the specific operations of their work tasks and workstations where such training is required to ensure that the task can be performed, and equipment operated as intended. These employees should understand the significant CTD risk factors to which they may be exposed and how to prevent or minimize exposure to them. Education and training in applicable ergonomics principles is especially important for new employees and those employees who are assuming new job tasks where significant CTD risk factors are known to exist.

Similarly, the AFL–CIO also endorsed training as part of an appropriate approach to addressing ergonomics in the workplace (Ex. 3–184):

In order for the standard to be most effective in preventing CTDs, workers must be trained in early identification of CTDs and risk factors for CTDs, proper ways to perform the job, and other information related to the standard.

However, not all stakeholders supported a training requirement. For example, the Society of American Florists (Ex. 3–55) commented:

Additional training and recordkeeping requirements would place yet another burden and layer of bureaucracy upon small businesses and compromise their ability to compete.

Some respondents to the ANPR expressed a desire that training requirements be adaptable to the specific circumstances of the affected employers. US WEST Business Resources, Inc. (Ex. 3–91), while endorsing training as part of the approach to ergonomics, stated that the requirements must be flexible:

US WEST recognizes that employee training is an essential cornerstone of any occupational health and safety program. As with other aspects of an ergonomics program, training needs are highly variable and OSHA must allow employers a high degree of flexibility in establishing training programs that best fit the needs of their employees and operations.

The Synthetic Organic Chemical Manufacturers Association, Inc. (Ex. 3–185) made the same point:

We agree that individuals participating in the CTD program should be trained. However, the level, frequency, and sophistication of the training effort should be performance-based so that the employer can best determine what is appropriate for its workplace.

In the proposed standard, OSHA seeks to provide employees, their supervisors, and those involved in administration of the ergonomics program sufficient training to actively participate in the protective process in their workplace, without creating any unnecessary or undue burden on employers. The Agency recognizes that workplaces vary greatly in the scope and magnitude of MSD hazards present, the number and complexity of control measures implemented, and the extent to which affected individuals must be involved in the control process. The standard, therefore, does not propose a specified format or length of time for training, allowing employers to adjust training to the needs of their workplace. It is anticipated that the training would vary in duration from facility to facility, depending on the extent of the MSD hazards, the type of operation, the controls required, and the involvement necessary on the part of the employee for the control measures to be effective.

MSD Management (§§ 1910.929 through 1910.935)

This discussion of MSD management is divided into three parts. Part A explains the proposed requirements in sections 1910.929 through 1910.935, all of which address aspects of the proposed MSD management process. Part B discusses OSHA's legal authority to require work restriction protection and the Agency's reasons for doing so. Part C deals with alternatives to the proposed work restriction protection requirements that OSHA has considered in developing the proposed rule's work protection provisions.

Part A—Proposed Requirements for Sections 1910.929 through 1910.935

This section of the proposed rule establishes the requirements for setting up a process to manage MSDs when they occur. MSD management is the employer's process for ensuring that injured employees are provided with:

• Prompt access to health care professionals (HCPs) or other safety and health professionals as appropriate;

· Effective evaluation, management, and follow-up; and

• Appropriate temporary work restrictions where needed during the recovery period.

MSD management emphasizes prevention of impairment and disability through early detection, prompt management and timely recovery from covered MSDs (Ex. 26–1264, Ex. 26–921). This early intervention process is important in helping to achieve the goals of the proposed standard reducing the severity as well as the number of work-related MSDs. The MSD management provisions in the proposed standard are built upon the processes that employers with ergonomics programs already are using to help employees who have work-related MSDs. Evidence in the record shows that these companies, through early intervention and management of MSDs, have achieved substantial reductions in areas such as lost-work time, lost-workdays, costs per case, and workers' compensation claims and costs (see, *e.g.*, Ex. 3–147, Ex. 26–1367, Ex. 26–1405).

The proposed MSD management provisions are consistent with and based on OSHA's other ergonomics efforts. MSD management provisions are included in OSHA's Ergonomics Program Management Guidelines for Meatpacking Plants (Ex. 26–3). The Guidelines emphasize that "proper medical management is necessary both to eliminate or materially reduce the risk of development of CTD signs and symptoms through early identification and treatment and to prevent future problems" (Ex. 26–3). In addition, MSD management provisions have been included in all of OSHA's corporate settlement agreements addressing MSD hazards. Finally, to become a member of OSHA's Voluntary Protection Program, employers must include an "Occupational Heath Care Program" in their safety and health programs. This would address MSDs, along with other health hazards.

1. Need for MSD Management

MSD management is recognized by, among others, employers, HCPs, and occupational safety and health professionals as an essential element of an effective ergonomics program (Ex. 26-1, Ex. 26-5, Ex. 26-1264). Among employers who told OSHA they have an ergonomics program, most reported that their programs include MSD management as a key element (Exs. 3-56; 3-59; 3-73; 3-95; 3-113; 3-118; 3-147; 3-175; 3-217; and 26-23 through 26-26). The draft American Standards Committee (ASC) consensus standard on the control of work-related MSDs states that a program to control MSDs "shall" include provisions for the evaluation and management of MSD cases (*i.e.*, MSD management), because such elements "are either recognized and fundamental to injury prevention, or considered minimally essential to the control of [MSDs]" (Ex. 26-1264). The draft ASC consensus standard was developed by a committee comprised of representatives from the medical, scientific, and academic communities, as well as those representing employers and employees.

There are many reasons why MSD management is essential to the success of an ergonomics program. MSD management helps to reduce the severity of MSDs that occur. As mentioned above, MSD management emphasizes the early detection of MSDs, followed by prompt and effective evaluation and management. Identifying and addressing MSD signs and symptoms at an early stage helps to slow or halt the progression of the disorder. When MSDs are caught early they are more likely to be reversible, to resolve quickly, and not to result in disability or permanent damage. The American Meat Institute is on record as saying that MSD management programs that promote early intervention result in a reduction in the number of serious MSDs, fewer surgeries, reduced lost-time from work, and a quicker return to full duty (Ex. 3-147). Two studies by Maurice Oxenburgh also support this. In one study, Oxenburgh found that for employees suffering from upperextremity MSDs (UEMSDs), the earlier they reported signs and/or symptoms of the UEMSDs, the quicker they were able to return fully to work (Ex. 26-1367). Specifically, Oxenburgh found that UEMSDs resulted in 49 days away from work (or on restricted work) for employees who reported within 20 days of the onset of pain, 66 days for

employees who reported within 21–50 days of the onset of pain, and 84 days for employees who reported after 51 days of the onset of pain. In another study, Oxenburgh observed two groups of video display unit (VDU) workers who were exposed to the same ergonomics risk factors. One group ("the MSD management group") received medical screening, training, workstation redesign, treatment, and rehabilitation; the other group ("the control group") received none of these interventions. Oxenburgh compared the two groups and found:

1. Twenty-two percent of the control group cases had second or third stage injuries, compared with 8% for the MSD management group;

2. The mean period of absence from work for the control group workers was 33.9 days, compared with 3.4 days for the MSD management group; and

3. The total amount of time the average worker in the control group lost, either to days away or alternate duty, was 124.9 days, compared to 34.9 days for the MSD management group (Ex. 26–1405).

These studies demonstrate the importance of early reporting and intervention as part of MSD management in reducing the severity of MSDs, as well as accelerating the recovery process for injured employees. In so doing, MSD management also reduces the costs of MSDs to employees and employers alike.

An MSD management process is also important to reduce the use of and need for surgery to repair MSDs (Ex. 26–5). Uniformly, stakeholders have told OSHA that intervention should be made at the earliest possible stage when conservative treatment, rather than surgery, is most likely to resolve MSDs (see Exs. 26–23 through 26–26). For example, the Denton Hand Rehabilitation Clinic stated:

[E]arly intervention and nonsurgical intervention is the more appropriate approach to carpal tunnel syndrome. It is imperative that the high cost of health care be reduced and a program which offers early intervention and nonsurgical intervention with full employer participation, employee understanding, and the medical referral would certainly offer this (Ex. 3–33).

If MSD management is delayed or not provided at all, it may be more difficult to avoid surgery because conservative treatment may not be able to resolve the MSD.

MSD management also helps to reduce the number of MSDs by alerting employers early enough that they can take action before additional problems occur. To illustrate, many employers with ergonomics programs use the report of a single MSD as a trigger for conducting a job hazard analysis (Ex. 26–5). The purpose of analyzing and fixing the job at this stage is to prevent injury to other employees in the same job. An MSD management process that encourages early reporting and evaluation of that first MSD thus helps to ensure that the analysis and control of the job is done before a second employee develops an MSD.

MSD management also reduces MSDs through prevention. Specifically, MSD management helps to prevent future problems through development and communication of information about the occurrence of MSDs. For example, where engineering, design and procurement personnel are alerted to the occurrence of MSDs, they can help to implement the best kind of ergonomic controls: controlling MSD hazards in the design and purchase phase to prevent their introduction into the workplace.

OSHA is using the term "MSD management" in the proposed rule rather than "medical management." "Medical management" is a term that OSHA has used in earlier ergonomics publications (e.g., Ergonomics Program Management Guidelines for Meatpacking Plants (1990)) and stakeholders have become familiar with it. However, OSHA believes that "MSD management" is a more accurate term because it emphasizes that the successful resolution of MSDs may involve professionals from many disciplines. These individuals may include physicians, occupational health nurses, nurse practitioners, physician assistants, occupational therapists, physical therapists, industrial hygienists, ergonomists, safety engineers, or members of workplace safety and health committees. OSHA believes that all of these individuals, along with the employer and employees, may have a role to play in MSD management, depending on the size, organizational structure, or culture of the particular workplace.

In addition, OSHA believes that the term MSD management indicates that many approaches can be successful in resolving MSDs. For example, some employers have developed successful MSD management programs that are built on immediately providing restricted work activity at the first report of MSD signs or symptoms. These employers have said that quick intervention has resulted in dramatic reductions in lost workday injuries as well as reductions in medical treatment costs. Other companies utilize on-site HCPs to provide quick front-line health interventions. Although these approaches are quite different, they have both been shown to be successful. Still other organizations rely on the training and skill of ergonomics committee members to address problems. The MSD management provisions of the proposed rule have been written to recognize that many individuals may be trained and knowledgeable about MSDs and MSD hazards. The choice of approach to MSD management is left to the employer.

Section 1910.929 What is my basic obligation?

You must make MSD management available promptly whenever a covered MSD occurs. You must provide MSD management at no cost to employees. You must provide employees with the temporary "work restrictions" and "work restriction protection (WRP)" this standard requires.

The employer's basic obligation, as stated in section 1910.929, is to make MSD management available promptly to employees with covered MSDs. MSD management is a process that addresses MSDs promptly and appropriately. In other words, MSD management means that an employer has established a process for assuring that employees with covered MSDs receive timely attention for the reported MSD, including, if appropriate, work restrictions or job accommodation and follow-up. Where there is no on-site HCP, the employer may designate an individual to receive and respond promptly to reports of MSD signs, symptoms, and hazards. Where there is an on-site HCP, he or she would be the likely person to have responsibility for MSD management, including referral as appropriate.

An effective MSD management program has:

1. A method for identifying available appropriate work restrictions and promptly providing them when necessary;

2. A method for ensuring that an injured employee has received appropriate evaluation, management, and follow-up in the workplace;

3. A process for input from persons contributing to the successful resolution of an employee's covered MSD; and

4. A method for communicating with the safety and health professionals and HCPs involved in the process.

Many stakeholders stated that early reporting and intervention is absolutely essential for MSD management to be successful. To this end, the MSD management provisions are crafted to encourage employees to report MSDs early and to receive appropriate treatment promptly. In particular, OSHA's work restriction protection requirements (discussed in detail below) are included as part of the MSD management process to encourage employees to report MSDs early.

In its 1997 primer, Elements of Ergonomics Programs, NIOSH stated that, in general, the earlier symptoms are identified and treatment initiated, the less likely a more serious MSD is to develop (Ex. 26–2). Thus, employees need to receive prompt, appropriate help after reporting the signs or symptoms of MSDs that may be work-related. The importance of early reporting and intervention has also been documented in a number of studies (see Exs. 26–912, 26– 913, 26–917, 26–914, 26–915, 26–910, 26–916, 26–911, 26– 1367, 26–1405).

Commenters to OSHA's ANPR also stressed the importance of early reporting. Martin Marietta attributed a drop in the incidence rate of cumulative trauma disorders to early reporting and the education of their workers (Ex. 3–151). Perdue Farms noted a 15% decrease in cumulative trauma disorders, which they attributed to early reporting and intervention (Ex. 3–56). The Mount Sinai-Irving J. Selikoff Occupational Health Center stated: "We cannot overemphasize the importance of the early reporting of symptoms. Based on evaluations of patients from a wide variety of work places, we believe it is essential to intervene medically, and by appropriate modification of the work station or job task, as soon as possible in order to reduce the potential for genesis of permanent impairment " (Ex. 3– 162). (See also Exs. 3–33; 3–147).

For MSD management to be effective, it must be provided promptly," as the proposed rule requires. By "promptly," OSHA means that employers whose employees come forward with reports of MSDs or their signs or symptoms must as soon as possible assess the situation, determine whether temporary work restrictions or other measures are necessary, and/or refer the employee to the ergonomics committee, an ergonomics consultant, other qualified safety and health consultant or an HCP, as appropriate. These actions must be taken promptly to enable the MSD to resolve quickly, to prevent worsening due to further exposure to MSD hazards. For further guidance on what constitutes prompt MSD management, OSHA refers employers to § 1910.943. In that section, OSHA includes start-up deadlines for those employers who may not be covered by the ergonomics rule initially but whose employees subsequently, after the compliance deadlines for the rule have passed, develop MSDs that are covered by this standard. For those employers, OSHA requires that when an employee reports an MSD, MSD management must be provided within 5 days. OSHA believes that this time requirement is also appropriate for all cases of covered MSDs. This is not meant to imply, however, that employers should wait several calendar days after an employee reports experiencing symptoms before assessing the case, providing appropriate work restrictions, or referring the employee to the ergonomics committee, a safety and health professional, ergonomist, or an HCP. OSHA reiterates that prompt MSD management involves responding to employee reports of MSDs as soon as possible to prevent the MSDs from worsening.

MSD management must be provided at no cost to employees. The term "at no cost to employees" includes making MSD management available at a reasonable time and place, *i.e.*, during working hours. In order to increase the likelihood that employees will receive the full benefits provided by the standard, MSD evaluations must be provided in a manner that is reasonably convenient for employees. OSHA has defined "at no cost" the same way in its other health standards.

Employers must also provide employees with temporary work restrictions and work restriction protection as required by this proposed rule. Temporary work restrictions and work restriction protection are discussed in detail below.

The term MSD management in the proposed standard does not cover particular diagnostic tests, treatment protocols, or specific treatments but instead refers to the employer's process of ensuring that injured employees have access to appropriate help when they need it. It is not the purpose of this standard to dictate professional practice for HCPs. An employer is free to establish such protocols in consultation with an HCP, but this is not required by the standard. Many stakeholders urged OSHA to leave the establishment of treatment protocols and procedures for covered MSDs to the HCPs (see, e.g., Ex. 3-154). Where HCP evaluation, treatment, and follow-up is necessary, OSHA believes that HCPs will prescribe treatment and specific therapeutics on the basis of the best available knowledge at the time that care is provided. In addition, OSHA believes HCPs will closely monitor the employee's progress to evaluate the effectiveness of the prescribed treatment. It has also generally not been OSHA's practice, in other health standards, to dictate specific diagnostic procedures or treatment protocols.

Section 1910.930 How must I make MSD management available?

You must:

(a) Respond promptly to employees with covered MSDs to prevent their condition from getting worse;

(b) Promptly determine whether temporary work restrictions or other measures are necessary;

(c) When necessary, provide employees with prompt access to a "health care professional" (HCP) for evaluation, management and "follow-up";

(d) Provide the HCP with the information necessary for conducting MSD management; and

(e) Obtain a written opinion from the HCP and ensure that the employee is also promptly provided with it.

Paragraph (a) requires employers to respond promptly to employees with covered MSDs. Whenever an employee reports an MSD, the key is to take action quickly to help ensure that the MSD does not worsen. As discussed above, stakeholders are in agreement that early reporting and response are the key to resolving MSD problems quickly and without permanent damage or disability. The term "promptly," as used in this section, has the same meaning as in § 1910.929, discussed above. Employers must respond to employees with covered MSDs as soon as possible to determine what action is appropriate to prevent the employee's condition from becoming more severe.

Many employers with ergonomics programs respond to reports of MSDs by immediately placing the employee on restricted work activity, either in the same job or in an alternative assignment. Limiting further exposure to the MSD hazard or hazards associated with the employee's job ensures that the employee's condition does not worsen while the employer analyzes the problem job and, if necessary, makes arrangements for the employee to be evaluated by a safety and health professional, ergonomist, member of the ergonomics committee, or an HCP. Employers using this approach have discovered that the employee's condition will often resolve within a few days without further intervention. This is especially true if the symptom is associated with work hardening or conditioning for a new job, new tool, or new equipment. It could also be the case if a company has instituted a Quick Fix that completely eliminates the MSD hazard or hazards in the job, which ensures that the employee will experience no further exposure or aggravation of the condition.

For other employers, the first response may be to have the affected employee evaluated by an HCP. Where the employer has an on-site HCP, for example, the employee can usually be seen immediately. Immediate attention is particularly important where the employer does not have a policy of immediately limiting the work activities of employees who report MSDs. However, even when employers have on-site HCPs, the HCP may not be available when the employee reports an MSD.

In most cases, however, employers will not have an onsite HCP. In such cases, OSHA is aware that it may take a few days to arrange an appointment with an HCP. In order to assure a prompt response in these cases, employers must ensure that employees have access to the HCP as soon as possible. There are circumstances where immediate evaluation by an HCP is warranted. For example, an employee experiencing severe shoulder pain with numbness down her arm, an inability to sleep due to pain, and decreased range of motion of the arm and shoulder should immediately be referred to an HCP. An employee who describes symptoms that have been present continuously for three weeks should also be referred at the time of initial reporting.

Paragraph (b) requires employers to make an initial determination promptly of whether temporary work restrictions or other measures are necessary. In many workplaces, work restrictions are the first line of defense against progression of the disorder. Work restrictions include any limitation placed on the manner in which an injured employee performs a job during the recovery period, up to and including complete removal from work. Work restrictions are important to resolving most MSDs. The purpose of work restrictions is to facilitate recovery of the affected area by not exposing the injured tissues to the same risk factors. The employer, who must provide temporary work restrictions, where necessary, to employees with covered MSDs, and the employee whose work has been restricted need to understand (1) What jobs or tasks the employee can perform during the recovery period, (2) whether the employee can perform these jobs or tasks for the entire workshift, and/or (3) whether the employee needs to be removed from work entirely. Employees for whom restrictions have been assigned because of a covered MSD must be properly matched with those jobs that involve task and work activities that accommodate the requirements of the restriction and thus facilitate healing.

The employer must also determine whether other measures are necessary to protect the employee with a covered MSD. A company could institute a Quick Fix that completely eliminates the MSD hazard or hazards in the job, ensuring that the employee will experience no further exposure or aggravation of the condition. There are also circumstances where immediate evaluation by an HCP is warranted. In addition, an employer who was not able to provide immediate temporary work restrictions may be able to have an injured employee attend on-site training classes for a few days. The person(s) assigned responsibility for MSD management needs the relevant information to make the decision about what is appropriate for the affected employee.

65842

Section 1910.930 gives employers flexibility to develop an appropriate process for responding to employees with covered MSDs. The proposed rule allows varied approaches because many factors can influence the process and procedures employers establish to deal with MSDs covered by this standard. Such factors may include the severity of the employee's condition and the interventions readily available. For example, some employers immediately place an employee on restricted duty. They take a "wait and see approach" and, if the MSD does not clear up in a few days, the employer moves on to the next level of intervention. Other employers have on-site HCPs. Some employers with on-site HCPs place employees who report signs or symptoms immediately on work restrictions while the HCP does the evaluation. Where necessary, the HCP then develops a treatment and/or return-to-work plan. Whatever the employer's response, it needs to be made promptly.

In paragraph (c) of the proposed rule, employers must provide injured employees with prompt access to an HCP, when necessary, for evaluation, management and follow-up. OSHA used the language "when necessary" in the proposed rule because the Agency recognizes that it is not always necessary for an employer to send the injured employee to an HCP. OSHA recognizes that there are situations in which providing work restrictions immediately and/or taking other measures immediately, such as fixing the job, may be an adequate response to the report. This is particularly true if the MSD is reported very early, that is, before the condition becomes severe. In other situations, however, it will be necessary to send the injured employee to an HCP. For example, employers who do not provide work restrictions and/or other measures at the time the MSD is reported will need to send injured employees to the HCP. In addition, there will be some cases where the reported MSD is so severe that it is essential the employee be evaluated by an HCP at the earliest possible time.

The proposed rule defines health care professional (HCP) as a physician or other licensed health care professional whose legally permitted scope of practice (*e.g.*, license, registration, or certification) allows them to independently provide or be delegated the responsibility to provide some or all of the MSD management requirements of this standard. The proposed rule is flexible enough to allow employers to use a broad range of HCPs, provided the HCP is capable and authorized to provide evaluation, management, and follow-up of MSDs. As defined by this proposal, HCPs are not limited to physicians or nurses. Different HCPs may be involved in the process at different points.

OSHA is proposing a flexible definition of HCP, for several reasons. First, this approach is responsive to the requests of stakeholders, particularly those with establishments in rural locations, who strongly urged that the rule provide maximum flexibility in the selection of HCPs. Specifically, these employers urged OSHA not to limit employers' choice of HCPs to specialists, who are often not available in reasonable proximity, which would delay prompt evaluation, management, and follow-up and make it much more costly. In general, most of the commenters made broad, generic statements on the qualifications of HCPs that were needed to perform MSD management. For example, the American College of Occupational and Environmental Medicine stated, "[a] health care provider is considered to be a licensed/registered health care provider practicing within the scope of their license/registration'' (Ex. 3–105). Other commenters, such as Carol Stuart-Buttle, a wellknown ergonomics consultant, concur with this opinion (Ex. 3–59). The American Feed Industry Association expressed concern that the medical profession in a rural area may not have the expertise to deal with work-related MSDs, and pointed out that compliance may be a problem if OSHA stipulates that the HCP have a specific background (Ex. 3– 73).

Second, OSHA does not want to limit employers' options where the State has determined that an individual is authorized to provide care. The scope of practice for a particular HCP may vary from State to State. OSHA believes that issues of HCP qualifications and scope of practice are adequately addressed by State law and professional organizations, and thus it is appropriate to allow employers to rely on the system developed by the States. OSHA requests comments on these issues and specifically seeks information on the experience of employers in using HCPs with various qualifications in their ergonomics programs.

Some commenters said that the employer should be allowed to determine what HCPs would best be able to direct their occupational health services (Exs. 3–99; 3–104). For example, physician assistants, occupational therapists, and physical therapists said that the proposed ergonomics program rule should not limit the HCPs that are allowed to provide medical management and emphasized the role these professionals play in the management of work-related MSDs (Exs. 3–57; 3–47; 3–64).

Others, however, have urged OSHA to require employers to use only HCPs who have training in and experience with work-related MSDs and MSD hazards. These commenters stressed the need for knowledgeable HCPs. They said that HCPs should be required to have training and experience in occupational medicine, MSD hazards, and the disorders associated with these hazards (Exs. 3–181; 3–106). For example, one commenter stated that HCPs need a background in occupational health and in ergonomics (Ex. 3–59). Another pointed out that the skills of the HCP need to be updated periodically (Ex. 3–137).

To the extent possible, employers should use HCPs who are knowledgeable in the assessment and treatment of workrelated MSDs to ensure appropriate evaluation, management, and follow-up of employees' MSDs. In any event, paragraph (d) of the proposed rule requires the employer to provide information to the HCPs conducting the assessment. If these individuals are already on site, they are likely to be familiar with the jobs in the workplace, the hazards identified in the hazard analysis, and what jobs or temporary alternative duty may be available. It is essential that HCPs charged with the responsibility for MSD management know or be provided this information if they are to successfully manage the cases of the injured workers.

OSHA rules state where an individual other than an HCP is responsible for determining whether temporary work restrictions or other measures are necessary under § 1910.930(b), that individual too must be provided the information necessary to discharge his or her responsibility. This is implicit in § 1910.930(b) and is in any event required by § 1910.912(b). With these materials, the safety and health professional or HCP will be better able to ensure that the employee is properly assessed and is placed in a job that will allow healing to occur during the recovery period.

Paragraph (e) requires the employer who has referred the employee to an HCP to obtain a written opinion from the HCP so it is clear to all parties what needs to be done to resolve the employee's MSD. This opinion must be written because oral communication is more susceptible of misinterpretation. Employers must keep a record, and the easiest way to do this is if the opinion is in writing. In addition, the HCP's opinion is valuable information for employers to have when identifying MSD hazards in jobs and evaluating the ergonomics program and controls.

This paragraph also requires an employer to ensure that the employee promptly receives a copy of the opinion, which is essential if the employee is to participate in his or her own protection. It is particularly important for the employee to be knowledgeable about what work restrictions, if any, he or she has been assigned and for how long they will apply.

Section 1910.931 What information must I provide to the health care professional?

You must provide:

(a) A description of the employee's job and information about the MSD hazards in it;

(b) A description of available work restrictions that are reasonably likely to fit the employee's capabilities during the recovery period;

(c) A copy of this MSD management section and a summary of the requirements of this standard; and

(d) Opportunities to conduct workplace walkthroughs.

Section 1910.931 requires that HCPs receive necessary information so the evaluation, management and follow-up of the injured employee is effective. It is important that employers provide information to HCPs, regardless of whether the HCP has special training or knowledge in dealing with occupational injuries and illnesses or in managing MSD cases. Requirements to provide information to HCPs are not new; they have been included in every medical surveillance provision in other OSHA health standards. In addition, a number of commenters recommended that OSHA's ergonomics rule ensure that HCPs receive the information they need to be familiar with the jobs in the employers' workplaces (Exs. 3-23-A; 3-56; 3–89). OSHA also notes that if employers provide the HCP with the information required in this section, they will have satisfied the requirement in §1910.930(d) that they provide "the HCP with the information necessary for conducting MSD management."

Paragraph (a) requires employers to provide a description of the employee's job and information about the hazards in it. This information is needed to assist HCPs in providing both accurate assessment and effective management of MSDs. Without such information the HCP may not be able to make an accurate evaluation about the causes of the MSD or may not be able to prescribe appropriate restricted work activity. OSHA believes that providing HCPs with information about the results of any job hazard analysis that has been done in that job ensures that the HCP has the most complete and relevant information for evaluating and managing the recovery of the injured employee. Many stakeholders have told OSHA that they already provide this type of information to the treating HCP in order to familiarize the provider with the employee's job and associated workplace risk factors and ultimately to facilitate resolution of the MSD (Exs. 26–23 through 26–26).

Paragraph (b) requires employers to provide information on work restrictions that are available during the recovery period and that are reasonably likely to fit the employee's capabilities during the recovery period. Providing this information to HCPs helps to facilitate the appropriate matching of the employee's physical capabilities and limitations with a job that allows an employee to adequately rest the injured area while still remaining productive in other capacities. Employers with ergonomics programs have discovered that the more detailed information and communication provided to the HCP about available alternative duty jobs, the better the HCP understands the causes of the problem and knows what work capabilities remain. As a result, these employers have found that the HCP is more likely to recommend restricted work activity rather than removal from work during the recovery period. In addition, it is more likely that HCPs are able to recommend much shorter removal periods when removal is combined with restricted work activity as a means of facilitating recovery.

To achieve these kinds of MSD management results, the employer must establish a good communication process with the injured employee and the responsible HCPs, as well as with any other safety and health professionals involved in the MSD management process. In addition, for communication to be effective and helpful to the MSD management process, it needs to be clear, timely, and ongoing. The person(s) the employer assigned to be responsible for working with the injured employee and communicating information to the HCP needs to have authority to coordinate appropriate placement of the affected employee in the workplace during the recovery period (Ex. 26–923, Ex. 26–924).

Paragraph (c) requires employers to give the HCP a copy of the MSD management section and a summary of the requirements of the standard. This summary must highlight how MSD management fits into the ergonomics program this standard requires. For example, it is especially important that the HCP understand that early reporting of MSD signs and symptoms is key to the success of the ergonomics program and that employers must encourage it. HCPs also need to know how quickly employers must provide employees with access to the HCP and that employers must analyze any job in which a covered MSD is reported. Moreover, HCPs need to understand that the effective resolution of MSDs may require the input of different persons, including those like safety and health professionals, ergonomists, and ergonomics committee members, who are in charge of analyzing and implementing measures that will eliminate or control the hazards that caused the MSD.

OSHA intends, in paragraph (d), that employers provide HCPs with opportunities to look at the problem job and the available alternative duty jobs. Not only is it important that the HCP become familiar with the physical work activities the injured employee performs, but also it is important that the HCP see the available alternative duty jobs to ensure that such jobs will allow the employee to rest the injured area during the recovery period. OSHA does not intend to require employers to provide HCPs walkthroughs throughout the entire facility.

Many stakeholders support this provision and have told OSHA that workplace walkthroughs are one of the best ways to obtain knowledge regarding the physical work activities and workplace conditions in the employee's job (Exs. 3–52; 3–107). They are also the best way for the HCP to understand whether the available alternative duty jobs will allow the injured employee to rest the affected area and not be exposed to other conditions that could aggravate rather than resolve the MSD.

Workplace walkthroughs can be either informal or formal. Several stakeholders said that they often invite community HCPs for a tour of the facility. Others conduct the tours one on one. To remain knowledgeable about the specific workplace, jobs, job tasks, and any changes, employers should encourage HCPs to tour the workplace periodically. Finally, where workplace walkthroughs are not possible (*e.g.*, HCP located too far from the workplace), there are other ways HCPs can acquire more in-depth information about the employee's job and the MSD hazards in it. For example, employers can provide HCPs with the results of the job hazard analysis, photographs of the job, or videotapes of the job being performed.

Where possible, employers should use HCPs who have a basic knowledge of the importance of the early recognition, evaluation, treatment, and prevention of work-related MSDs. Since standards of care change over time, it is the responsibility of the treating health care professional to select treatments in accordance with current acceptable standards of practice (Kuorinka and Forcier, Eds. 1995, Ex. 26–638).

Section 1910.932 What must the HCP's written opinion contain?

The written opinion must contain:

(a) The HCP's opinion about the employee's medical conditions related to the MSD hazards in the employee's job.

(1) You must instruct the HCP that any other findings, diagnoses or information not related to workplace exposure to MSD hazards must remain confidential and must not be put in the written opinion or communicated to you.

(2) To the extent permitted and required by law, you must ensure employee privacy and confidentiality regarding medical conditions related to workplace exposure to MSD hazards that are identified during the MSD management process.

(b) Any recommended temporary work restrictions and followup;

(c) A statement that the HCP informed the employee about the results of the evaluation and any medical conditions resulting from exposure to MSD hazards that require further evaluation or treatment; and

(d) A statement that the HCP informed the employee about other physical activities that could aggravate the work-related MSD during the recovery period.

As mentioned above, the HCP must provide a copy of the written opinion to the employer and injured employee. The written opinion must contain the HCP's opinion about the employee's medical condition related to MSD hazards in the employee's job. The written opinion must explain what actions the HCP recommends to resolve an MSD. These recommendations may include temporary work restrictions or the work the employee may do during the recovery period as well as the medical treatment and follow-up necessary to ensure that the MSD resolves.

It is important that the HCP's opinion be provided in writing to the employer or the person(s) at the workplace who are responsible for carrying out the MSD management requirements of the standard. Employers need to know about the employee's medical condition to ensure that the restricted work activity they provide satisfies the HCP's recommendations. Employers also need to know whether the employee requires medical treatment that may necessitate his or her absence from work. The HCP's written opinion is especially important for the on-site person who is responsible for follow-up. That person needs to understand the HCP's plan for follow-up and how to assist in ensuring that follow-up is effective. Paragraph (a) would require that the HCP's written opinion include information on any medical condition the employee has that is related to the MSD hazards in the employee's job. The HCP's opinion addresses issues such as whether the employee has a work-related MSD, whether work restrictions are needed and for how long, and what kind of follow-up is needed.

Note: Some HCPs may classify a medical condition under an International Disease Classification (ICD) code, while other HCPs may provide a more general diagnosis of the condition. The proposed rule is not limited to providing MSD management only for those MSDs that have an ICD–9 classification.

The HCP's opinion must be limited to medical conditions related to MSD hazards in the employee's job. This does not mean that the HCP must determine whether the MSD is work-related (recordable). Rather, this provision means that the written opinion must not contain medical information about the employee that is not related to work or to MSD hazards in the employee's job. This provision has been included to protect the privacy of the employee, who may not, for example, want the employer to know that he or she has been in treatment for a psychological condition.

As stated, the written opinion the HCP provides to the employer must not include medical information (e.g., diagnoses, test results, medical history) that is not related to MSD hazards in the job. Paragraph (a) requires employers to instruct the HCP that any findings, diagnoses, recommendations on treatment or medical follow up, or information not related to workplace exposure to MSD hazards must remain confidential and must not be included in the written opinion or communicated in any way to the employer. This kind of prohibition is important in protecting the employee's privacy, and has been a routine feature of OSHA health standards. Moreover, HCPs have their own independent duty to protect the privacy of patients, even patients who work for the same employer as the HCP does. Cf. Wilson v. IBP, 558 N.W.2d 132, 138-39 (Iowa 1996). This confidentiality provision is necessary to ensure that employees will be willing to provide complete information about their medical condition and medical history. Employees will not divulge this type of personal information if they fear that employers will see it or use it to the employee's disadvantage. For example, employees may fear that their employment status could be jeopardized if employers know that they have certain kinds of medical conditions, which may be completely unrelated to work or exposure to MSD hazards, or if they are taking certain kinds of medication (e.g., seizure medication, an anti-depressant). In this sense, the ergonomics rule is consistent with and is intended to be consistent with the confidentiality requirements of the Americans with Disabilities Act. Paragraph (a), however, recognizes that there may be times where information regarding medical conditions related to workplace exposure to MSD hazards are required to be revealed by some other State or Federal law. The proposed rule does not prohibit release of this confidential information where expressly required by those laws.

In paragraph (b), OSHA is proposing that the written opinion must contain any temporary work restrictions and follow-up that the employee needs during the recovery period. Work restrictions, defined in § 1910.945 of this proposed standard, are limitations placed on the manner in which an employee with a covered MSD performs a job during the recovery period. The proposed rule defines work restrictions to include modifications and restrictions to the employee's current job, such as limiting the intensity or

65844

duration of exposure, reassignment to temporary alternative duty jobs, and/or complete removal from the workplace.

The written opinion should specifically spell out recommended temporary work restrictions, what kind of follow-up is required, and the specific time frame for the follow-up. For example, restrictions on lifting during the recovery period should be as specific as possible: "No lifting of more than 10 pounds above shoulder level." The more specific the temporary restrictions are, the more likely that the employer will be able to identify an alternative duty job that fits the employee's capabilities while still ensuring that the injured area is rested. Specific recommendations give employers needed information about whether employees can remain in their current job, with restrictions on certain of their regular job duties, during the recovery period. Finally, specific recommendations make it possible for onsite safety and health personnel to identify alternative jobs or job changes that will satisfy the temporary work restriction recommendations.

Paragraph (c) would require that injured employees be informed by the HCP about the results of the evaluation and medical conditions resulting from exposure to MSD hazards that may necessitate further evaluation or treatment. This provision ensures that employees know the information that is the basis for the written opinion the HCP provides to the employer. For example, it may include the test results, or physical examination results, that support the recommendations regarding treatment and/or work restrictions.

This provision would also ensure that there is full disclosure to the employee about medical conditions that require the employee's further attention. The written opinion must include a statement that the employee has been informed about the results of the evaluation.

Paragraph (d) is similar to the previous provision. It requires that employees be informed about other activities, including non-work activities, that could aggravate the covered MSD and could delay or prevent recovery. OSHA is proposing this provision because it is important for employees to know how they can facilitate and participate in their own recovery. Although the employer is responsible for ensuring that the employee is not exposed during the recovery period to workplace conditions and physical work activities that are reasonably likely to cause MSDs, the employee should be aware of the actions he or she should take away from work to reduce exposure to ergonomic risk factors. This may include reducing or stopping certain personal work or recreational activities that might be associated with MSDs. It also might include recommendations to wear immobilization devices, such as a wrist brace, during rest periods or while asleep. As discussed above, paragraph 1910.932(a) would require that employers ensure HCPs not include any of these recommendations in the written opinion.

This provision is intended for informational purposes only and does not require employees to refrain from nonwork activities that could aggravate the MSD or delay recovery. OSHA's authority is "limited to ameliorating conditions that exist in the workplace." *Forging Indus. Ass'n* v. *Secretary of Labor*, 773 F.2d 1436, 1442 (4th Cir. 1985).

Section 1910.933 What must I do if temporary work restrictions are needed?

You must:

(a) *Work Restrictions.* Provide temporary work restrictions, where necessary, to employees with covered MSDs. Where you have

referred the employee to a HCP, you must follow the temporary work restriction recommendations in the HCP's written opinion;

(b) *Follow-up*. Ensure that appropriate follow-up is provided during the recovery period; and

(c) *Work Restriction Protection (WRP)*. Maintain the employee's WRP while temporary work restrictions are provided. You may condition the provision of WRP on the employee's participation in the MSD management this standard requires.

Section 1910.933 outlines the requirements employers must follow when it is determined that an employee has a covered MSD that is serious enough to require some kind of work restriction.

Paragraph (a) would require that employers provide temporary work restrictions, where necessary, to employees with covered MSDs. As discussed above, work restrictions are restrictions on the way in which a job is performed or on the activities that the injured employee performs during the recovery period. Work restrictions include changes to the employee's existing job, such as limiting the tasks the employee may perform. Restrictions also include temporary transfer to a restricted duty job or removal from the workplace during the recovery period or a portion of it.

If a HCP has recommended restricted work, employers should consider such restrictions necessary to prevent the employee's condition from worsening and to allow the employee's injured tissues to recover. In those instances where the employer has referred the employee to a HCP, the employer must follow the temporary work restriction recommendations, if any, included in the HCP's written opinion.

The provision of work restrictions to injured employees is a vital component of MSD management. Work restrictions provide the necessary time for the injured tissues to recover. They are often considered the single most effective means of resolving MSDs, especially if they are provided at the earliest possible stage. If work restrictions are not provided, it may not be possible for the employee to recover, and permanent damage or disability may result.

For work restrictions to be effective, employers must ensure that they fit the physiologic needs of the injured employee. For example, work restrictions will only be effective if they reduce or prevent the employee's exposure to workplace risk factors that caused or contributed to the MSD or aggravated a pre-existing MSD. To find the right fit, employers may need to examine potential alternative duty jobs to ensure that the employee will still be able to rest the affected area while performing the alternative job. Identifying appropriate work restrictions may require the collaboration of different persons such as HCPs, safety and health personnel, persons involved in managing the ergonomics program, and the injured employee.

Although some covered MSDs are at such an advanced stage that complete removal from the work environment is the appropriate treatment, it usually should be the recommendation of last resort. Where appropriate, work restrictions that allow the employee to continue working (*e.g.*, in an alternative job, or by modifying certain tasks in the employee's job to enable the employee to remain in that job) are preferable during the recovery period. These types of restrictions allow employees to remain within the work environment. Studies indicate that the longer employees are off work, the less likely they are to return (Exs. 26–685, Ex. 26–919, 26–923, 26–924). If employers provide accurate and detailed information about the job and alternative jobs, it is more likely that the safety and health professional, ergonomist, or HCP will recommend restricted activity at

work rather than complete removal. Employers should communicate with safety and health professionals, HCPs, and others to coordinate the provision of work restrictions.

Under this provision, employers are not required to provide particular alternative jobs or work restrictions that an employee requests. Therefore, if a safety and health professional, ergonomist, or HCP recommends that the employee not perform lifting tasks or engage in repetitive motions during the recovery period, the employer is free to provide any form of work restriction that effectuates that work restriction recommendation. For example, if the recommended work restriction requires fewer repetitive motions, the employer may move the employee to an alternative duty job as a way of achieving this restriction. Or the employer could reduce the number of repetitions expected to be performed in the employee's current job in a number of ways: by reducing the amount of time the employee performs repetitive motions, by reducing the speed at which the employer performs the tasks, or by eliminating certain repetitive tasks during recovery. In the case of lifting jobs, the work restriction may be as simple as limiting the types or weights of objects the employee must move or lift.

Paragraph (b) requires that the employee receive appropriate follow-up during the recovery period. Followup is the process or protocol the employer, safety and health professional, and/or HCP uses to check up on the condition of employees with covered MSDs when they are given temporary work restrictions during the recovery period. Follow-up of injured employees is essential to ensure that MSDs are resolving and, if they are not, that other actions are taken promptly. This process helps to ensure that injured employees do not "slip through the cracks," for example, by being left in alternative duty jobs long after they have recovered, or by being given work restrictions without finding out if the restrictions are helping. If follow-up is not provided, neither the employer nor the safety and health professional or HCP will know that an employee's MSD symptoms are not abating or are becoming worse. Where follow-up is not provided or the healing process is not properly monitored, injured employees, in the end, may never be able to return to their jobs.

To be effective, follow-up may require the efforts of both an HCP and on-site personnel, such as the person(s) responsible for receiving and responding to employee reports. Some employers may use HCPs who already have a follow-up process in place. For example, some occupational medicine clinics have employees contact the clinic almost daily, or, alternatively, the clinic may contact the employee. In many situations, effective follow-up involves a team approach. This is especially true where the ergonomist, HCP or safety and health professional is not onsite and cannot see the employee on a daily basis. In these cases an on-site person (e.g., nurse, person(s) designated to receive and respond to reports, human resources person) regularly checks on the employee and reports the results back to the HCP, ergonomist, or safety and health professional. This approach may be very effective because the HCP can be provided with almost daily reports on the injured employee's condition and respond quickly if the condition becomes worse.

Many stakeholders also recognize the need for effective follow-up and have made the process a standard company practice. Coors Brewing Company, for example, stated that it provides follow-up for injured employees as often as is necessary until the employee is released from care (Ex. 3– 95).

Paragraph (c) requires employers to provide work restriction protection (WRP) to employees on temporary work restrictions. WRP is defined in § 1910.945 of the proposed rule as the maintenance of earnings and other employment rights and benefits of employees who are on temporary work restrictions as though the employees had not been placed on temporary work restrictions. For employees placed on temporary work restrictions short of complete removal from work (e.g., an alternative duty job), WRP includes maintaining 100% of the after-tax earnings the employees were receiving at the time they were placed on work restrictions. For employees removed entirely from the workplace, WRP includes maintaining 90% of their after-tax earnings; the value of 90 percent is considered by OSHA to be a reasonable estimate of the percentage of takehome pay received by workers when awarded a worker's compensation claim. Thus, if an employee needs to be removed from work entirely, either because the employer, an ergonomist, a safety and health professional or the ergonomics committee has initiated it or the employer referred the employee to an HCP who recommended it, the employer must pay the removed employee 90% of the employee's after-tax earnings and maintain the employee's full benefits. If an employee is placed into an alternative duty job, however, that pays less than the employee was earning at the time the MSD occurred, the employer must maintain 100% of the employee's after-tax earnings, with full benefits. The benefits referred to in § 1910.945 include, for example, accrual of vacation time; employer contributions to health insurance; employer contributions to other workplace programs such as profit-sharing, life insurance, and pension; and seniority or "bidding" rights. Paragraph (c) also permits employers to condition the provision of WRP benefits upon an employee's participation in the MSD management required by the proposed standard.

By requiring employers to provide WRP, OSHA intends that employees have some economic protection when they are placed on temporary work restrictions. OSHA believes that this economic protection will encourage employees to come forward to report MSDs early; such reporting helps to ensure that the injured employees, as well as employees in the same "problem" job, are provided with protection from MSD hazards. Because early reporting is so critical to the proposed rule, OSHA has crafted WRP to encourage employees to report as early as possible. By requiring employers to maintain 100% of an employees' after-tax earnings when they are placed on temporary work restrictions short of complete removal from work, OSHA believes employees will have an incentive to report the onset of MSDs early, before their MSDs become so severe that complete removal from work is necessary. OSHA predicts that very few employees with covered MSDs will need to be removed entirely from the workplace during their recovery period. OSHA anticipates that restricted work activity will be sufficient for a large percentage of employees, particularly because the proposed standard requires employers to establish systems for the early reporting of MSDs and to provide prompt MSD management.

In the proposed standard OSHA is referring to this economic protection during temporary work restrictions as "work restriction protection (WRP)." In other OSHA health standards, similar provisions have been called "medical removal protection." OSHA is using the term "work restriction protection (WRP)" because it more accurately describes the typical recovery process for most employees with MSDs and the practical effect this provision will have on employers and employees. Moreover, the term "medical removal protection" implies that removal is necessitated by a diagnosis or recommendation by an HCP. In the proposed rule, some restricted work activity (*i.e.*, immediate placement in alternative duty when an employee reports an MSD) need not be triggered by an HCP's opinion. OSHA does not believe it is appropriate to imply that restricted work activity can only be triggered by an HCP's opinion. OSHA intends that employees who are given restricted work activity even before seeing an HCP have WRP.

Note: When "medical removal protection" provisions in other health standards are discussed in this section, the term "WRP" is also used.

Section 1910.934 How long must I maintain the employee's work restriction protection when an employee is on temporary work restrictions?

You must maintain the employee's WRP until the FIRST of these occurs:

(a) The employee is determined to be able to return to the job,

(b) You implement measures that eliminate the MSD hazards or materially reduce them to the extent that the job does not pose a risk of harm to the injured employee during the recovery period; or

(c) 6 months have passed.

As mentioned above, the proposed rule would only require employers to provide work restrictions that are temporary, meaning that the work restrictions are for MSDs that are temporary and reversible. In this section, OSHA is proposing a time frame for the length of time employers would be required to maintain WRP, and identifies the points at which the employer's obligation to do so would end.

To ensure that WRP is provided only for temporary medical conditions, OSHA is proposing three cutoffs that limit the employer's obligation to provide WRP. The employer's obligation to provide WRP would cease when the first of the cutoffs occurs:

• The employee is able to return fully to the regular job,

• The job is fixed so the employee will not continue to get hurt, and

· WRP has been provided for 6 months

Although the proposed rule would require the employer to maintain WRP for as long as 6 months, evidence shows that the need to provide protection for 6 months is relatively rare. Although the median number of lost workdays for certain MSDs is quite high, as discussed in Chapter IV of the Preliminary Economic Analysis (Ex. 28–1) and Section VII of this preamble, data show that many MSD cases involve only a few days of work restriction before employees are able to return fully to work. In fact, according to the BLS, 50% of all MSD cases that involve days away from work result in less than 7 days away from work (Ex. 26–1413). Assuming no change in these lost workday trends, this evidence indicates that the first WRP cutoff that is likely to occur is that the employee is able to return fully to the regular job.

The second cutoff would occur when the employer fixes the job, either by eliminating or materially reducing the MSD hazards to the extent that the job does not pose a risk of harm to the injured employee during the recovery period. The second cutoff would occur even if the injured employee's MSD has not completely recovered. This cutoff is also likely to occur early in the process because so many ergonomic controls are quick and inexpensive. According to David Alexander, an ergonomist who has provided consultative services for employers in a broad range of industries, most jobs can be fixed for less than \$500 (Alexander, D. and Orr, G. 1999, Ex. 26-1407). In addition, a number of controls involve making simple, low-cost changes in how the job is performed. For example, if a person is not tall enough to perform the task without reaching excessively, the employer could change the height at which the employee stands to perform the task. Or, if the reach for the product is too great, the employer can extend the length of the handle of the tool used to grab the product. If an employee's arm, leg or hand has contact with a hard work surface, the employer can wrap the surface with foam. In a warehousing area, employees can stack smaller amounts of product on each pallet, instead of stacking a large amount of product on one pallet. If an employer installs a fixture or device (a "jig") so that it maintains the correct relationship between a piece of work and the tool used during assembly, the employee does not have to use force or awkward posture to hold the part. Because controls for many jobs are inexpensive and cost less than WRP, this cutoff should create an incentive for employers to implement controls quickly.

The proposed rule itself facilitates the implementation of effective controls. Where a covered MSD occurs, the employer may either set up an ergonomics program for the employee in that job or do a Quick Fix. The Quick Fix provision of the proposed rule (see § 1910.909) essentially allows employers to bypass most of the requirements of the program if they can quickly implement controls that eliminate the hazard.

The final cutoff for WRP is 6 months. OSHA believes that few employers will be required to provide WRP for this length of time, because the overwhelming majority of MSDs resolve well before 6 months have passed. As mentioned above, the median number of days away from work for lost workday MSDs is 7. The 1998 Liberty Mutual data are consistent with the BLS data: only 11% of all UEMSD claims were associated with a length of disability of more than 6 months (Ex. 26–54). With implementation of the early reporting requirements in the proposed rule, that percentage should decrease.

Even though most MSDs involve substantially less than 6 months of recovery time, OSHA is proposing a maximum WRP duration of 6 months for several reasons. First, OSHA believes this is a "fallback" cutoff. Some employees with reversible MSDs may require longer recovery time. This is especially true where employees require surgery or where the employer has not established an aggressive early reporting policy and the MSD was not caught until signs or symptoms were more serious (see Oxenburgh 1984, Ex. 26– 1367). Longer recovery time may also be necessary for employees who already have had an MSD or surgery, have a disability, or have other susceptibilities. OSHA wants to cover those cases that may require more time but nonetheless may still have good expectation of recovery.

At the end of the 6 month WRP period, employers should evaluate the employee's condition to determine whether work restrictions are still necessary and/or whether the employee can return to the job. OSHA seeks comment from interested parties on what protections should be provided to employees if their MSDs have not resolved at the end of the 6 month WRP period and they are not physically able to return to the job.

Section 1910.935 May I offset an employee's WRP if the employee receives workers' compensation or other income?

Yes. You may reduce the employee's WRP by the amount the employee receives during the work restriction period from:

(a) Workers' compensation payments for lost earnings;

(b) Payments for lost earnings from a compensation or insurance program that is publicly funded or funded by you; and

(c) Income from a job taken with another employer that was made possible because of the work restrictions.

Section 1910.935 specifies the offsets employers may make if an injured employee receives workers compensation. This section serves two purposes. First, the provision helps to strike a balance by providing economic protection for employees who are placed on temporary work restrictions, while ensuring that employers need not provide WRP benefits that would result in the injured employee receiving more than current earnings. OŠHA believes that an employer should not have to provide WRP benefits that duplicate the compensation the injured employee receives from other sources for earnings lost during the work restriction period. Although the most likely "other" source would most often be workers' compensation payments for lost earnings, the proposed rule also permits the employer to offset other earnings that would not have been possible but for the work restrictions, for example a job baby-sitting during the day because the injured worker is at home. (The employer would not be entitled to offset earnings the injured employee received from a second job held prior to the injury, except that the employer may offset any additional earnings from a previously held second job if such additional earnings were made possible by the work restrictions (e.g., as a result of the work restrictions, the employee is able to work more hours at the previously held second job).)

Second, this section stresses that OSHA's intention in proposing WRP is not to supersede workers' compensation. If WRP were structured without regard to workers' compensation eligibility, it could be viewed as superseding workers' compensation. The offsets allowed in this paragraph are consistent with those in other OSHA health standards. The offsets for workers' compensation payments for lost earnings are permitted regardless of whether workers' compensation is publicly funded or employerfunded.

Part B—Work Restriction Protection

1. Legal Authority for WRP

The OSH Act authorizes WRP. WRP is authorized by the OSH Act as necessary to protect the health of employees suffering from MSDs. Section 6(b)(5) of the OSH Act directs OSHA to adopt the health standard that "most adequately assures, to the extent feasible, on the basis of the best available evidence, that no employee will suffer material impairment of health or functional capacity" if exposed to a hazard over a working lifetime. 29 U.S.C. 655(b)(5). Section 3(8) of the OSH Act explains that an "occupational health and safety standard [requires] the adoption or use of one or more practices, means, methods, operations, or processes, reasonably necessary or appropriate to provide safe or healthful employment and places of employment.' 29 U.S.C. 652(8). The statutory provisions give OSHA broad authority to require employers to implement practices that are reasonably necessary and appropriate to provide safe and healthful work environments. See United Steelworkers of America v. Marshall (Lead), 647 F.2d 1189, 1230 (D.C. Cir. 1980), cert. denied, 453 U.S. 913 (1981) ("A number of terms of the statute give OSHA almost unlimited discretion to devise means to achieve the congressionally mandated goal."). As discussed in greater detail below, WRP furthers

OSHA's statutory mandate to protect the health of workers. By providing employees with economic protection if they are placed on temporary work restrictions, WRP encourages employee participation in MSD management and increases early reporting of MSDs. This prevents injured employees from suffering more severe injury, including permanent disability. This also helps to protect other employees in the same jobs by ensuring that MSD hazards are identified and controlled before other employees become injured.

WRP also furthers the broad purposes of the OSH Act. In the OSH Act Congress sought "to assure so far as possible every working man and woman in the Nation safe and healthful working conditions." 29 U.S.C. 651(b). To achieve this goal, Congress authorized OSHA to:

• "[Develop] innovative methods, techniques, and approaches for dealing with occupational safety and health problems." 29 U.S.C. § 651(b)(5). WRP is such an innovative technique. WRP is designed to encourage early reporting of MSDs, and employee participation in MSD management and an employer's ergonomics program, thereby protecting the health of all employees.

• "[Build] upon advances already made through employer and employee initiative for providing safe and healthful working conditions." 29 U.S.C. § 651(b)(4). WRP builds upon advances currently found in workplaces. Many employers with existing ergonomics programs provide for economic protection for employees when they are on restricted work activity. In addition, many collective bargaining agreements that already contain ergonomics programs include WRP provisions.

• "[Provide] medical criteria which will assure insofar as practicable that no employee will suffer diminished health, functional capacity, or life expectancy as a result of his work experience." 29 U.S.C. § 651(b)(7). WRP is a critical component of MSD management which helps prevent workers from suffering from diminished health and functional capacity due to MSDs.

Courts uphold OSHA's authority to require WRP. Judicial decisions have upheld OSHA's authority under the OSH Act to require WRP. In *Lead*, the D.C. Circuit directly examined OSHA's authority to include WRP in the Lead standard and held (1) that the OSH Act gave OSHA broad authority to issue WRP, and (2) OSHA's inclusion of WRP in the Lead standard was necessary and appropriate to protect the health of workers. *Lead*, 647 F.2d at 1228–40.

In the Lead decision, the D.C. Circuit first held that OSHA's inclusion of WRP was within its statutory authority. The court found that the OSH Act and its legislative history "demonstrate unmistakably that OSHA's statutory mandate is, as a general matter, broad enough to include such a regulation as [WRP]." Id. at 1230. The court relied upon a number of provisions in the OSH Act in support of this finding, including 29 U.S.C. 651(b)(5) and the definition of an "occupational safety and health standard" discussed above. In short, the court held that OSHA has broad authority to fashion regulatory policies that further the goals of the OSH Act-enhancing worker safety and health and providing for safe and healthful working environments. See Id. at 1230 n. 64 ("[T]he breadth of agency discretion is, if anything, at [its] zenith when the action assailed related primarily * * * to the fashioning of policies * * * in order to arrive at maximum effectuation of Congressional objectives." (citation omitted)).

The court also concluded that the legislative history of the OSH Act supported reading the statute to authorize WRP. *Id.* at 1230–31. The court highlighted a statement by Senator Saxbe explaining how both the House and Senate versions of the OSH Act did not contain a "list of specific 'do's and don'ts' for keeping workplaces safe and healthful"; rather, both versions tasked OSHA with developing regulations to

65848

address the various complexities of America's workplaces. *Id.* at 1230.

After concluding that OSHA had the statutory authority to promulgate WRP in general, the court held that OSHA's inclusion of WRP in the Lead standard was a reasonable exercise of that statutory authority. OSHA established that WRP was a preventive device necessary for the effectiveness of the standard. Id. at 1237. OSHA demonstrated that lead disease is highly reversible if caught in its early stages; however, OSHA provided evidence that employees "would resist cooperating with the medical surveillance program" absent assurances that they would have some economic protection if they were removed from their jobs due to high blood-lead levels. Id. at 1237. For example, employees fearing removal from their normal work without pay if they showed high blood-lead levels would tend to try to evade or cheat the blood test. The court held that WRP in the Lead standard was reasonably necessary and appropriate to protect the safety and health of workers.

Further supporting OSHA's authorization to include WRP in its standards, the D.C. Circuit in *International Union* v. *Pendergrass (Formaldehyde)*, 878 F.2d 389, 400 (D.C. Cir. 1989)) criticized OSHA for not including any WRP in its Formaldehyde standard and remanded the standard to OSHA for reconsideration of the necessity of including WRP. OSHA had claimed that WRP was not appropriate in part because the "nonspecificity of signs and symptoms [made] an accurate diagnosis of formaldehyde-induced irritation difficult," and the health effects from formaldehyde exposure for these employees quickly resolved. *Id.*

The court rejected OSHA's justifications and remanded the issue to OSHA for further examination. OSHA's failure to include WRP in the formaldehyde standard represented a dramatic "swerve" from prior health standards that required extensive explanation; OSHA's "allusions to 'nonspecificity' of symptoms [were] too vague and obscure either to show consistency with OSHA's prior stance or to justify a reversal of position." *Id.* at 400. The court also stated that WRP was particularly appropriate in situations where employees recover quickly from the signs and symptoms of disease. *Id.*

On remand, OSHA included a WRP provision in the formaldehyde standard, explaining:

On reconsideration, the Agency has concluded that [WRP] provisions can contribute to the success of the medical surveillance programs prescribed in the formaldehyde standard. Unlike some other substance-specific standards, the formaldehyde standard does not provide for periodic medical examination for employees exposed at or above the action level. Instead, medical surveillance is accomplished in the final rule through the completion of annual medical questionnaires, coupled with affected employees' reports of signs and symptoms and medical examinations where necessary This alternative depends on a high degree of employee participation and cooperation to determine if employee health is being impaired by formaldehyde exposure. OSHA believes these new [WRP] provisions will encourage employee participation in the standard's medical surveillance program and avoid the problems associated with nonspecificity and quick resolution of signs and symptoms that originally concerned the agency. 57 FR 22290, 22293, May 27, 1992.

Formaldehyde makes clear that OSHA may not decline to include WRP in a health standard absent specific findings justifying such a change in Agency practice.

Other health standards support OSHA's inclusion of WRP. OSHA has included some form of WRP in many other health standards based upon findings that WRP is necessary to encourage employee participation in medical surveillance. See 29 CFR 1910.1025 (Lead); 29 CFR 1910.1027 (Cadmium); 29 CFR 1910.1028 (Benzene); 29 CFR 1910.1048 (Formaldehyde); 29 CFR 1910.1050 (Methylenedianiline); 29 CFR 1910.1052 (Methylene Chloride). OSHA has tailored the WRP provisions in these health standards to address the particular hazards involved. as well as to effectuate the purposes of the standards. In some of these standards, for example, WRP is triggered by a specific finding. In the Lead standard, WRP must be provided when blood-lead levels exceed certain limits. In other standards, however, WRP is provided even though no medical "triggering" test is available. In these instances, WRP must be provided (1) when an employee exhibits signs or symptoms of disease (see, e.g., 29 CFR 1910.1048 (l)(8)(I) (Formaldehyde) "[WRP applies] when an employee reports significant irritation of the mucosa of the eyes or the upper airways, respiratory sensitization, dermal irritation, or dermal sensitization attributed to workplace formaldehyde exposure."), or (2) there is a finding by a physician that an employee must be removed to avoid material impairment of health or functional capacity. Providing WRP based upon a finding by a physician (or HCP) is included in all other OSHA health standards with WRP. OSHA believes that this provision serves as a "backstop": it protects those employees who exhibit signs and/or symptoms of disease at particularly low exposures.

OSHA's inclusion of some form of WRP in other health standards based on findings that WRP is necessary to ensure employee participation in medical surveillance programs demonstrates an established policy that OSHA may not depart from without substantial justification. OSHA is aware of no such justification. To the contrary, OSHA's preliminary view is that WRP is necessary to encourage early and full employee reporting, which is critical if the standard is to reduce the number and severity of MSDs.

2. Necessity Of WRP

As discussed in more detail in the Risk Assessment and Significance of Risk sections of this preamble, many employees currently suffer from MSDs. OSHA believes that WRP is a critical component of the proposed rule for the following reasons:

1. WRP encourages employee participation in MSD management and the ergonomics program;

2. WRP encourages early reporting of MSDs, and/or signs and symptoms of MSDs;

3. The actions required of employers by the proposed rule are determined by reported MSDs; and

4. There is no justification to deviate from past OSHA practice and exclude WRP.

WRP encourages employee participation in MSD management and the ergonomics program.—There is evidence that many employees at present do not report MSDs, and/or signs and symptoms of MSDs, because they fear any or all of the following will happen to them if they report signs and/or symptoms of MSDs, and/or are diagnosed with an MSD:

1. They will be transferred to alternative "light" duty at reduced pay (see Exs. 3–184; 3–186);

2. They will be fired or suffer a great financial loss and lose their benefits (see Exs. 3–151; 3–183; 3–184; 3–186); or

3. They will suffer other forms of job discrimination or retaliation (see Ex. 3–121).

These comments are consistent with those comments OSHA received during other health standards rulemakings where similar WRP provisions were proposed. See, *e.g.*, 43 FR 54354, 54442, November 21, 1978. These fears are particularly acute for the many low-wage employees who live "pay check-to-pay check." Evidence and data show that many of the jobs where ergonomic problems are severe are jobs that pay minimum wage or only slightly above minimum wage. For example, as detailed in the Preliminary Risk Assessment, some of the jobs with the highest incidence of MSDs are those held by nursing aides, orderlies, and attendants; laborers (not construction); stock handlers and baggers; and maids and housemen.

OSHA's concern about the pressure on workers not to come forward to report their MSD signs and symptoms early is heightened by two factors: the large number of employees who do not receive sick leave, and the difficulty employees have in receiving State workers' compensation benefits for work-related MSDs. The BLS reports that only 50% of workers are covered by sick leave benefits, *i.e.*, were paid for work absences due to illness or injury; 64% of blue collar workers are not provided this basic benefit (BLS 1995, Ex. 26–1406).

Each State has a statutory workers' compensation system that controls eligibility for and payment of benefits for State, municipal, and private sector employees. The Federal government operates a workers' compensation system covering Federal workers, and there are Federal statutes that create special compensation schemes for longshore and harbor workers and coal miners. The workers' compensation laws in each State are the result of legislative enactments and interpretations of courts and administrative tribunals, and the laws among States often vary sharply as to what injuries are covered and what benefits are paid.

All States compensate injured or ill workers with MSDs, at least to some degree. However, obtaining workers' compensation for MSDs is complicated by the difficulty of fitting an MSD into the State's definition of an injury caused by accident (an acute, traumatic injury traceable to a particular occurrence at a particular time and place) or an illness meeting the State's definition of occupational illness (often a specific list of diseases or a definition that includes only diseases associated with particular occupations); by the State-imposed statute of limitations on occupational illnesses; and by the high level of litigation associated with these claims.

State statutes have increasingly limited the compensability of MSD claims. In Virginia, for example, the only MSD that is covered is carpal tunnel syndrome (CTS); all other MSD claims are not accepted. Idaho requires the employee to have worked for a single employer for 60 days before a claim for a non-acute injury is considered. In Louisiana, if a claimant was on the job for less than 12 months, he or she needs an "overwhelming preponderance of the evidence" to receive compensation. In Texas, the claimant must prove the disease is inherent in that particular type of employment. The result of this trend can clearly be seen in the substantial underreporting of MSDs reported in a number of peer-reviewed articles (Cannon, *et al.* 1981, Ex. 26–1212; Mazlish, *et al.* 1995, Ex. 26–1186; Silverstein, *et al.* 1997, Ex. 26–28).

Those claims that are filed are often litigated and may drag on for years. For example, the California Workers Compensation Institute reported that 94% of the State's cumulative trauma claims were litigated and that employers in California pay \$0.33 in litigation costs for every \$1 paid in benefits for these cases. For other claims, this figure is \$0.15 per \$1 of benefits paid (Kohn 1997, Ex. 26–1408).

OSHA believes that both factors—the low level of sick leave benefits available to workers and the difficulty employees have in receiving workers' compensation benefits for work-related MSDs—underscore the importance of the proposed standard's WRP provisions. OSHA believes that by providing employees who must be placed on temporary work restrictions with some guaranteed economic protection, WRP will reduce employee anxiety about reporting signs and/or symptoms of MSDs. Thus, OSHA believes that employees will be more willing to participate actively in MSD management and the ergonomics program.

WRP encourages early reporting of MSDs, and/or signs and symptoms of MSDs. WRP also encourages employees to report MSDs, and/or signs and symptoms of MSDs, as early as possible, so that employers can determine whether the MSD is covered and/or whether temporary work restrictions are appropriate. Early reporting of MSDs leads to early detection and successful treatment of MSDs.OSHA has substantial evidence that most MSDs are reversible if treatment is provided early, before the disease becomes debilitating (see Exs. 3-56; 3-59; 3-179; 3-184). In addition, early detection and intervention reduces the severity of MSDs, as well as the treatment required to address the MSDs. An added benefit is that early detection, intervention, and treatment reduce the costs of MSDs for both employers and employees (see Exs. 3-23; 3-33; 3-50; 3-56; 3-59; 3-121; 3-124; 3-151; 3-162; 3-179; 3-184). Conversely, when employees do not report MSDs, and/or the signs or symptoms of MSDs early, they will likely continue working until their MSDs become (1) compensable under workers' compensation statutes, or (2) more severe and/or disabling. This results in more damage to the affected employee, higher costs for the employer, and reduced productivity.

Because early reporting is so important, the proposed WRP requirements are designed to maximize the incentives employees have to report signs and/or symptoms of MSDs early. As stated above, OSHA is requiring employers to maintain 100% of an employee's after-tax earnings if the employee is placed on work restrictions short of complete removal from work. OSHA believes that this will encourage employees to report signs and/or symptoms of MSDs at the earliest possible point, before their conditions become so severe that complete removal from work is necessary.

The early reporting that will result from WRP will not only provide protection for injured employees, it will provide protection to other employees as well. Early reporting allows employers to identify problem jobs early and to take the necessary steps to correct the identified hazards before other employees become hurt. In addition, early reporting may ensure that job fixes are provided more quickly. Since employers bear the costs of providing MSD management and WRP, they will have an incentive to reduce or avoid those costs by implementing effective and appropriate ergonomics programs in their workplaces. See 43 FR 54354, 54449, November 21, 1978 ("One beneficial side effect of [WRP] will be its role as an economic incentive for employers to comply with the inorganic lead standard.").

OSHA has evidence that in current ergonomics programs where employees report signs and/or symptoms of MSDs early, the number of MSDs and the number of lost-time/lostday injuries decreases (see Ranney 1993, Ex. 26–913; Day 1987, Ex. 26–914; see also Oxenburgh 1984, Ex. 26–1367). This evidence demonstrates that where employees report MSDs early: (1) the severity of the MSDs decreases, and (2) greater protection is provided to other employees in the workplace, so that they do not develop MSDs.

During OSHA's public outreach process, every stakeholder who commented on this subject agreed that early reporting of MSDs is critical to preventing disease and to protecting workers. They confirmed that early reporting also reduces the costs to the employee and employer (see Exs. 3–197; 3– 118; 3–124; 3–151; 3–56; 3–68; 3–107). Moreover, many stakeholders that currently have ergonomics programs said that they achieved dramatic reductions in the number and severity of MSDs once they implemented an effective early reporting process (Exs. 26–23 through 26–26). This experience is consistent with the literature and studies conducted on ergonomics programs (see NIOSH 1997, Ex. 26–2; Oxenburgh 1985, Ex. 26–1405).

WRP is necessary where employer action is triggered by reports of MSDs. Whether the proposed rule covers certain jobs is determined, in part, by the reporting of an OSHA recordable MSD. This incident-based "trigger" is unique to OSHA health standards. In other OSHA health standards, employers are required to monitor their workplaces for hazards and control those hazards. In this proposed standard, however, employers will not have to implement certain aspects of an ergonomics program until a covered MSD is reported.

In order for an incident-based rule to be as effective as possible in providing protection for employees, employees must be willing to report MSDs, and/or signs and symptoms of MSDs. If employees are not willing to come forward and report MSDs, serious MSD hazards in that job will go uncontrolled, thus potentially placing every employee in that job at increased risk of harm. Moreover, some stakeholders fear that an incident-based "trigger" will create an incentive for employers to discourage employees from reporting MSDs. There is strong evidence that there currently is significant underreporting of MSDs (see Exs. 2-2; 2-4; 2-22; 3-159; 3-160; Fine et al. 1986, Ex. 26-920; Liss 1992, 26-918; Silverstein, et al. 1997, Ex. 26-28). OSHA believes that WRP in this proposed rule is thus particularly necessary to ensure that employees come forward and report MSDs early. OSHA believes the proposed WRP provision provides the necessary economic protection to ensure such employee reporting and participation.

No justification to deviate from past OSHA practice and exclude WRP. As mentioned above, many OSHA health standards include WRP. These standards are based on findings that workers are less likely to participate in needed medical management programs if they may suffer severe economic loss as a result. The court in Formaldehyde held that this principle evinced a clear policy that is to be followed unless OSHA gives a persuasive justification for deviating from it. Cf. Formaldehyde, 878 F.2d at 400. OSHA believes that it does not have justification for deviating from its past practice of including WRP in health standards where necessary and appropriate to encourage the participation of employees in programs designed to protect the safety and health of workers.

In particular, the fact that there are no unambiguous biological monitoring tests for diagnosing some MSDs is not a sufficient justification for such exclusion. Formaldehyde, 878 F.2d at 400. In addition, the fact that some MSDs resolve quickly is not sufficient to exclude WRP. *Id.* The court in Formaldehyde stated that if affected employees have quick recovery periods, they "surely could benefit from receiving [WRP] during the recovery period." *Id.*

3. Stakeholder Comments on WRP

The issue of WRP has engendered much discussion. OSHA discussed different forms of WRP with its stakeholders, and OSHA has received many comments from industry, labor, and others on WRP generally, as well as on the specific elements of WRP. Many stakeholders, particularly those in the health care profession, support the inclusion of some WRP provision in the proposed rule (see, e.g., Ex. 3–124). These professionals recognize the importance of encouraging employee participation in MSD management. Employees and their representatives also support some form of WRP as being necessary to the effectiveness of the proposed standard generally, and the effectiveness of MSD management specifically (see Exs. 3-184; 3–164). A large number of stakeholders, however, object to the inclusion of any form of WRP in the proposed standard. These stakeholders contend that WRP:

1. Is not necessary for the effective functioning of the standard;

2. Violates section 4(b)(4) of the OSH Act;

3. Poses a significant economic hardship for employers, especially small employers; and

Will be abused by employees.

Is WRP necessary? Some stakeholders argue that WRP is not necessary to get employees to report MSDs. They point to the fact that more than 600,000 MSDs are reported each year. MSDs, they state, account for approximately one of every three dollars paid out in workers' compensation claims. Given these numbers, these stakeholders state that the proposed rule does not need WRP to encourage employees to report MSDs and participate in MSD management. They say that the proposed requirements that employers encourage reporting, train employees in reporting, and refrain from retaliating against employees who do report, are sufficient measures to achieve the objective of early reporting of MSDs.

While OSHA agrees with stakeholders that many MSDs are reported each year, there is also strong evidence that MSDs are significantly underreported (see Exs. 2-2; 2-4; 2-22; 3-159; 3-160, 26-920, 26-918, 26-28). In the last 18 years, many peer-reviewed studies that document underreporting of MSDs in OSHA logs have been published in the scientific literature (Exs. 2-2, 26-1212, 26-1186, 26-28, 26-1258, 26-920, 26-922, 26-1259, 26-1261, 26-1260). These studies document extensive and widespread underreporting on the OSHA logs of occupational injuries and illnesses (Ex. 2-2) and of MSDs (Exs. 26-28, 26-1258, 26-920, 26-922, 26-1259, 26-1261, 26-1260). The studies also show that a large percentage of workers with MSDs that were identified as work-related by health care providers do not file workers' compensation claims (Exs. 26-1258, 26-1212, 26–920). In one early study, only 47 percent of workers with medically diagnosed cases of CTS filed claims (Ex. 26-1212). Fine and his co-authors found that, in two large automobile manufacturing plants, workers compensation claims were filed in less than 1 percent of medically confirmed cumulative trauma cases in one plant and in only 14 percent of such cases in another (Ex. 26-920). A recent study of 30,000 Michigan workers who were identified by a health care provider as having a work-related injury showed that only 9 to 45 percent of workers filed a workers' compensation claim for their injuries (Ex. 26-1258). (For a more detailed discussion of these studies and a table summarizing them, please refer to Section VII of this preamble.) OSHA is including WRP in the standard to cure underreporting and to secure early reporting.

OSHA believes that existing State workers' compensation systems are not sufficient to encourage employees to report MSDs early and to cure this underreporting. As stated earlier, every State has a different workers' compensation system. In many States, obtaining workers' compensation for MSDs is difficult due to the different definitions of "injuries" or "illnesses" in the various States, the different State statutes of limitation, and the contentious litigation that is often associated with claims for compensation for MSDs. In addition, some States provide no compensation for some MSDs (see, e.g., Virginia for rotator cuff tendinitis, epicondylitis, etc.). There is also another reason workers compensation payments may not be adequate to ensure early employee reporting of MSDs. All States have waiting periods ranging from 1 to 7 days before an injury or illness is compensable under workers' compensation. Many employees cannot go even a few days without any pay. This is particularly true for many low-wage employees who live pay check-to-pay check. OSHA believes that existing workers' compensation systems are not adequate to ensure the effectiveness of MSD management.

Some stakeholders contend that WRP is not necessary because many employers do not currently reduce the pay or benefits of employees when they are placed on restricted work duty. OSHA agrees with these stakeholders that many employers with good ergonomics programs and generous benefits policies do not reduce injured employees' pay and benefits when they are given, for example, alternative duty jobs. Other stakeholders, however, have told OSHA that many employers do reduce pay in such cases. Some stakeholders have also said that to create an incentive to return to work quickly, employers may not allow employees to use sick leave if they develop a workplace injury or illness (see Ex. 23). Also, OSHA estimates that approximately 50% of businesses do not even have a sick leave policy (Ex. 26-1406). OSHA believes that these kinds of practices would significantly deter employee reporting and would persist if the ergonomics rule did not include WRP.

Does WRP violate section 4(b)(4) of the OSH Act? Several stakeholders contend that the WRP provision in the proposed rule violates section 4(b)(4) of the OSH Act because it would preempt, replace, and/or overwhelm State workers' compensation laws and systems.

Section 4(b)(4) of the OSH Act provides:

Nothing in this Act shall be construed to supersede or in any manner affect any workmen's compensation law or to enlarge or diminish or affect in any other manner the common law or statutory rights, duties, or liabilities of employers and employees under any law with respect to injuries, diseases, or death of employees arising out of, or in the course of, employment. 29 U.S.C. § 653(b)(4).

Congress included section 4(b)(4) in the OSH Act for a number of reasons. First, the section is intended to bar "workers from asserting a private cause of action against employers under OSHA standards." Lead, 647 F.2d at 1235. See also Ben Robinson Co. v. Texas Workers' Compensation Comm'n., 934 S.W.2d 149, 156 (Tex. App. 1996) ("Ben *Robinson*") (Section 4(b)(4) of the OSH Act sought "to prevent injured workers from circumventing workers compensation by claiming a private cause of action based on the OSH Act" (citing Pratico v. Portland Terminal Co., 783 F.2d 255, 265 (1st Cir. 1985))). Second, this section of the Act is intended to prevent any party in an employee's claim under workmen's compensation law or other State law from asserting that an OSHA regulation or the OSH Act itself preempts any element of State law. Lead, 647 F.2d at 1236. An employee thus cannot obtain relief under State law for

a disablement that is not compensable under that law simply because an OSHA standard provides protection against that disablement. Similarly, when an employee is injured, the employer cannot escape liability under State law simply because OSHA has not regulated the hazard that caused the injury.

The D.C. Circuit has held that WRP does not violate the language or intended purposes of section 4(b)(4). See Lead, 647 F.2d at 1236; cf. Formaldehyde, 878 F.2d 400. In the Lead decision, the court squarely addressed the issue of whether a similar WRP provision violated section 4(b)(4). The WRP provision at issue in *Lead* required employers to maintain an employee's "earnings and seniority rights during removal for a period of 18 months." Lead, 647 F.2d at 1230. In Lead, the opponents of WRP argued that WRP violated section 4(b)(4) because, in practical terms, WRP would "wholly replac[e]" workers' compensation (*i.e.,* federalize workers' compensation). *Id.* at 1234. Opponents claimed that WRP violated workers' compensation because it provided compensation before the point at which workers' compensation recognized the disability. Id. They also argued that WRP would render workers' compensation meaningless because disabled employees receiving full earnings under WRP would never seek workers' compensation. Id.

The court in *Lead* found these arguments unpersuasive. First, the court held that the section's prohibition against "affecting" or "superseding" workers" compensation could not be read too broadly because all OSHA standards are meant in some way to "affect" workers" compensation and ultimately to "supersede" it in the sense that they seek to ensure that employees are protected from injury and never have the need to seek such compensation. *Lead*, 647 F.2d at 1235. *Cf. Ben Robinson*, 934 S.W.2d at 156. The goal of this proposed rule is the same as the goal for the Lead standard: to ensure that employees are protected from developing MSDs and therefore have no need to seek workers' compensation.

Next, the court found that even if WRP were available, injured employees would have incentives to seek workers' compensation because: (1) Workers' compensation would reimburse them for the medical treatment expenses that WRP would not cover; and (2) WRP would only last for several months (e.g., 18 months in the Lead standard; 6 months in the proposed rule), while workers' compensation would compensate them for longer periods of disability, and in certain cases indefinitely. Lead, 647 F.2d at 1235. The court's finding is particularly applicable to the proposed rule. Employees with MSDs would still have several incentives to seek workers' compensation. The only way employees with severe disorders could get reimbursement for medical expenses such as prescription medicines, physical therapy, and surgery, would be by filing a workers' compensation claim. (The proposed rule does not require that employers pay for the medical treatment costs, such as those for surgery or physical therapy, of employees who have covered MSDs.) In fact, employees with MSDs have an even greater incentive to file claims than employees covered by the Lead standard because the proposed rule limits WRP to 6 months (compared to 18 months for the Lead standard).

The court in *Lead* held that even if WRP has a "great practical effect" on workers" compensation, it does not violate section 4(b)(4) as long as it "leaves the state scheme wholly intact, as a legal matter." *Lead*, 647 F.2d at 1236. The proposed WRP provision does not touch the legal scheme of existing State workers' compensation laws, even though it may result in a reduction in workers' compensation claims and payments. The proposed WRP provision would not

require States to cover MSDs that they have excluded from coverage. The proposed WRP provision would not require States to change the percentage of lost wages it will replace. The proposed WRP provision also would not change the legal tests for compensability; that is, it would not require that compensation be awarded when work "contributed" to the MSD if State workers" compensation laws only allow it when work is the "primary cause" of the MSD.

The stakeholders who oppose WRP state that the *Lead* decision's reference to "great practical effect" is not applicable to the proposed WRP provision. They contend that the "practical effect" this provision would have is much greater than that anticipated by the *Lead* court. They argue that this standard, and thus the WRP provision, will cover a significantly greater number of employers and employees than previous OSHA standards. This means, they state, that a significantly larger number of employees will receive WRP. This degree of "practical effect," they state, would either overwhelm workers" compensation or render it meaningless or insignificant.

Although stakeholders are correct that the proposed rule is likely to cover more establishments than many other health standards, OSHA believes that these stakeholders overstate the "practical effect" that the proposed WRP provision would have on workers" compensation as well as individual employers. While the median number of lost workdays for certain MSDs is quite high, as discussed in Sections IV and VII, the median number of lost workdays for all MSDs is 7 (Ex. 26-1413). Thus, in many cases the impact of WRP will be limited because a large percentage of MSDs resolve in a matter of days and many employers allow workers who must stay away from work or be on restricted work to use their sick leave for this purpose. By contrast, in other health standards, such as lead, it usually takes longer, for example, for blood lead levels to decline to acceptable levels. Once the ergonomics standard is final, the percentage of MSDs involving less than 6 days away from work should increase as employees are informed about the importance of early reporting, and employers implement better controls to reduce MSD hazards.

Second, as mentioned above, most MSDs resolve if employees are simply placed in alternative work duty during the recovery period. Where employers provide such work duty, only a very small number of cases ever require complete removal from work for any significant period of time. This suggests that the impact on workers compensation will be much more limited than the stakeholders contend. Furthermore, as employers identify and fix problem jobs and employees are trained to report MSDs as early as possible, the numbers of injured employees requiring complete removal from work during the recovery period should decrease significantly. Companies that have implemented effective ergonomic programs report that losttime/day injuries have decreased significantly or have been eliminated (Ex. 26-5; Ex. 3-147). In addition, the WRP provision itself is crafted to encourage employees to report signs and/or symptoms of MSDs as early as possible, thereby decreasing the number of employees with MSDs that will require complete removal from work.

Third, for many employers, WRP should have little impact. Many employers who have told OSHA that they already have an alternative duty program for employees with MSDs also said that they do not reduce employee pay when employees are placed on restricted work duty during the recovery period.

Finally, the type of "practical effect" many employers believe WRP will have on workers" compensation systems is precisely the effect that the courts have said OSHA standards are intended to have. *Lead*, 647 F.2d at 1234–35. *Cf. Ben Robinson*, 934 S.W.2d at 156. The goal of WRP, as well as other provisions of the proposed rule, is to protect employees from suffering material impairment of health or functional capacity. Achieving that goal will result in reducing or eliminating the need to seek workers' compensation. This effect, however, does not violate section 4(b)(4) of the OSH Act. *Lead*, 647 F.2d at 1234–35.

Will WRP impose substantial economic hardship on employers? Some stakeholders argue that WRP will impose a substantial economic hardship on employers, especially small employers, because it will be so expensive to implement. Stakeholders argue that small employers will not be able to remain in business if they must provide employees with WRP.

OSHA is aware of the stakeholders' concerns, but the Preliminary Economic Analysis and Initial Regulatory Flexibility Analysis show that the proposed rule, which includes the WRP provision, is economically feasible for all of the industries that OSHA is proposing to cover, including small employers in those industries. Available data discussed above indicate that these stakeholders may be overstating the economic impact of the proposed rule. While the median number of lost workdays for certain MSDs is quite high, as discussed above, OSHA estimates that most MSDs do not result in any days away from work, and data on those that do indicate that half of all such reported MSDs (*i.e.*, lost workday MSDs) resulted in 7 or fewer days away from work (Ex. 26-1413). Once the proposed rule's provisions stressing the importance of early reporting become effective, the number of MSDs requiring more than 7 days away from work should decrease further. Thus, OSHA believes that the requirement to provide WRP will encourage employers to more quickly implement an effective ergonomics program (1) to detect MSDs, (2) to institute effective controls, and (3) to prevent other employees in the same job from developing a covered MSD. These actions will reduce the number and severity of MSDs, thus reducing WRP costs.

Will WRP be abused? Some stakeholders stated that WRP will be abused by employees. These stakeholders contend that MSDs are too difficult to reliably diagnose; thus, they contend that WRP will give employees an incentive to report injuries that occur "off-the-job" as injuries that are work-related. Certain stakeholders also fear that an employee could persuade an HCP to write a medical recommendation for six months of removal, even though the employee is not injured or not injured to the extent that such a period of removal is necessary.

OSHA has drafted the proposed standard to reduce any potential for employee abuse that may exist. First, OSHA is only requiring employers to maintain 90% of employees' after-tax earnings if they are removed form work entirely. If an employee is placed in work restrictions short of complete removal, the employer must maintain 100% of the employee's after-tax earnings. OSHA believes that this scheme provides little incentive for employees to persuade an HCP to write an unnecessary removal recommendation for six months or otherwise abuse WRP. To the contrary, OSHA believes that WRP will encourage employees to report signs and/or symptoms of MSDs as early as possible to avoid complete removal from work.

Second, OSHA emphasizes that employers have the ability to prevent abuse. Under the proposed rule, employers make the determination as to whether a reported MSD is covered by the standard, *i.e.*, whether the MSD is an OSHA recordable MSD and meets the screening criteria in § 1910.902. This gives employers the ability to prevent employees from receiving WRP benefits for injuries that are not work-related and covered by this standard. In addition, OSHA believes that implementation of an ergonomics program under this standard will decrease significantly any opportunity for abuse as MSD hazards are removed from the workplace.

Third, the proposed standard only requires that employers provide temporary work restrictions (and thus WRP) where necessary or when recommended by an HCP to whom the employee was referred by the employer. The employer need not remove the employee from work based only on a request made by the employee.

Fourth, when an employer refers an employee to an HCP and that HCP provides recommended temporary work restrictions, the proposed rule only requires the employer to provide the temporary work restrictions that the HCP actually recommends. This means that if the HCP recommends restricted duty, the employee is not entitled to time-off from work. Where employers provide the HCP with information and communicate with them about alternative duty jobs, OSHA believes that the HCP will be more likely to recommend restricted work activity than complete removal. Recent BLS statistics bear this out: since 1992, the percentage of restricted workdays for all occupational injuries and illnesses has increased by 50%, while the percentage of lost workdays has decreased by a substantial amount. This trend, which reflects the influence of returnto-work programs among other factors, shows no signs of abating.

Finally, the proposed standard does not require employers to provide WRP if they correct the hazards associated with the MSD such that there is no risk of harm to the employee during the recovery period. A workplace with hazard controls further reduces any potential for employee abuse associated with WRP.

For all of these reasons, OSHA believes that WRP will not provide employees with an incentive for abuse.

Part C—Alternatives

A number of stakeholders, including some who participated in the SBREFA process, and the SBREFA panel, have recommended that OSHA look at various alternatives to the proposed WRP provisions. OSHA has examined the following alternatives:

• Require employers to maintain 100% of an employee's aftertax earnings whenever the employee is placed on temporary work restrictions, including complete removal from work;

• Reduce the amount of time an employer would be required to provide WRP to an employee with an MSD;

• Propose a WRP provision that includes special provisions or an exemption for small businesses such as those included in the Methylene Chloride standard;

• Phase-in WRP over a period of time ranging from a number of months to as long as three years; and

• Require employers to provide employees with non-monetary incentives to report MSDs, instead of requiring WRP.

OSHA has carefully considered these alternatives. For the reasons that follow, OSHA has preliminarily decided not to include these provisions in the proposed ergonomics rule.

Require employers to maintain 100% of an employee's after-tax earnings whenever the employee is placed on temporary work restrictions, including complete removal from work. As stated, WRP requires employers to maintain 100% of an employee's after-tax earnings, plus full benefits, if the employee is placed on temporary work restrictions short of complete removal from work; however, if an employee is removed entirely from work, the employer must maintain 90% of the employee's after-tax earnings, plus full benefits. This differs from the WRP provisions in other health standards. In other health standards, OSHA requires that employers maintain an employee's full earnings, rights, and benefits when an employee is medically removed from work. See, e.g., 29 CFR 1910.1025 (Lead); 29 CFR 1910.1027 (Cadmium). OSHA considered requiring employers to maintain an employee's full take-home pay and benefits whenever the employee is placed on any temporary work restrictions, including complete removal from work, but OSHA preliminarily has decided not to include this alternative in the proposed rule. As discussed in the Preliminary Economic Analysis (Ex. 28-1), this alternative would increase the costs of WRP by 36 percent.

OSHA believes that the proposed WRP provision provides the requisite economic protection to encourage employees to participate fully in the MSD management program. OSHA anticipates that few employees will require complete removal from work during the recovery period. For those few employees requiring complete removal, maintenance of 90% of their after-tax earnings (and full benefits), coupled with the cost savings from the elimination of such expenditures as commuting expenses, will provide them the requisite economic protection to effectuate the purposes of WRP: encouraging employee participation in MSD management. As stated, OSHA also believes that the proposed WRP design is uniquely suited to encourage employees to report MSDs as early as possible, a critical aspect of the proposed rule.

Reduce the length of time an employer would be required to provide WRP to an employee with an MSD. OSHA is proposing that employers may stop providing WRP benefits when the first of certain cutoff points occurs. The cutoff points are: the ability of the employee to return fully to the job; the successful control of the job; and, as a last resort, 6 months of WRP. OSHA considered reducing the length of time employers would have to provide WRP.

The vast majority of MSDs resolve in substantially less than six months. According to the Liberty Mutual Insurance Company, the largest workers' compensation insurer in the United States, 75% of all UEMSD claims in 1994 did not involve any days away from work and only about 11% of those involving lost workdays resulted in more than 6 months away from work (Ex. 26–54). This evidence indicates that most MSDs, if detected early, can be resolved very quickly. Even for CTS cases, the injury and illness with the highest number of median days away from work, the median number of days away from work in 1996 was 25 days, according to BLS (see Section VII). (The average number of lost workdays for CTS cases is likely to be higher since more than 42% of all CTS cases resulted in more than 30 days away from work.)

For claims for MSDs of the lower back, the most prevalent of all work-related MSDs, according to Liberty Mutual, the median number of days away from work was 7 days in 1996 (Ex. 26–54). Therefore, although the proposed rule provides 6 months of WRP protection, the evidence indicates that it is unlikely that 6 months would be the first cutoff event to occur.

However, there is also evidence that some employees may require an extended period to recover, and that a small percentage may require even more than 6 months. According to Liberty Mutual, for the one-quarter of the UEMSDs that

65854

did involve at least one day away from work, the average length of disability was 294 days and the median was 99 days (Ex. 26–54). One reason for the longer disability period may be that a high percentage of these cases involved surgeries, such as carpal tunnel release surgery, which would require a longer recovery period.

In other health standards that have WRP provisions, OSHA has set the length of WRP based primarily on its "best estimate" as to the rate (*i.e.*, time) at which employees will recover from the adverse health effect. In the Lead standard, the length of the WRP represented the rate at which employees with high blood-lead levels would naturally excrete lead if removed from lead exposure. See 43 FR 54354. 54469, November 21, 1978. Applying that principle, OSHA said in the preamble to the Lead standard that a maximum of 18 months was a reasonable and appropriate length of time, particularly since some workers had high blood lead levels: "Very few workers should require longer than 18 months to decline to acceptable blood lead levels, and 18 months is not in excess of what some long-term lead workers may require." *Id.* at 54469.

The criterion OSHA applied in the Lead standard also supports OSHA's preliminary determination that employers should be required to provide up to 6 months of WRP for employees with MSDs, if necessary. According to BLS, 42% of all reported CTS cases involved more than 30 days away from work in 1992 (see Section VII). Data from Liberty Mutual confirm this. Liberty Mutual reported that for those UEMSDs involving lost-work time, the typical disability duration was more than 3 months (Ex. 26-54). Given these data, OSHA believes that the 6-month maximum time is reasonable because it would allow the majority of employees time to recover before losing WRP benefits. The six-month period is appropriate because this phase of the ergonomics rule is focusing on those jobs where employees have the highest numbers and rates of MSDs that are serious enough to result in days away from work.

In the Preliminary Economic Analysis, OSHA has provided preliminary cost estimates for three alternatives to the 6-month time period for WRP:

• A 3-month WRP provision;

• No WRP during the average workers' compensation waiting period (3 days);

• Providing WRP only for a limited number of days.

3-month WRP Provision. Cutting the WRP period in half to 3 months would reduce WRP costs somewhat. This alternative, however, would not cut the costs of WRP in half. This is because the vast majority of MSDs (75%) do not involve days away from work and the percentage of cases involving employees who are out of work for 3 months is not substantially less than the percentage out of work for 6 months. To illustrate, Liberty Mutual found that 89% of all workers' compensation indemnity cases for UEMSDs involved less than 6 months away from work, while 85% involved less than 3 months away from work—a difference of only 4% (Ex. 26–54).

If the WRP period were reduced to 3 months, however, many employees with UEMSDs that involve more than 3 months away from work would not receive WRP after the original 3 month period. According to Liberty Mutual, a majority of UEMSD workers' compensation claims resulted in more than 3 months away from work. In addition, the median number of lost workdays for these cases was 99 days and the mean was 294 days (Ex. 26–54). Thus, even looking only at UEMSDs, a 3-month WRP period would provide no WRP benefits after the first 3 months to more than 12% of all lost workday cases. This percentage of cases is hardly the equivalent to the "very few" cases of lead-poisoned workers who were estimated to need more than 18 months to recover. If the WRP period is significantly shortened, injured employees may have to return to their jobs before their condition resolves, which increases the likelihood of reinjury or aggravation of the MSD.

No WRP during the average workers' compensation waiting period (3 days). Under this option, WRP would not be provided until an employee has missed three days of work. All State workers' compensation systems have a waiting period. The waiting periods range from 1 to 7 days; most States have a waiting period of either 3 or 7 days. This alternative would not require employers to cover the expenses of an injured employee for the first 3 days, the average workers' compensation waiting period. While this alternative may reduce the costs of WRP somewhat, if adopted, it would reduce employee protection by 75%. Once again, this is because the vast majority of all reported MSDs involve no lost workdays or only a few lost workdays.

OSHA believes that, particularly for employees in lowwage jobs, this alternative would not achieve the goal of WRP: the early reporting of all MSDs. Stakeholders have told OSHA that workers in these low wage jobs are so fearful of the consequences of losing up to a few days of wages that they would not report MSDs or participate in MSD management if faced with the threat of this economic loss. Under this alternative, employers would not be prohibited from sending an employee with an MSD home after three days, even if an alternative duty job would be an effective way of managing the employee's recovery. While OSHA is aware that some employers currently pay employees during the State workers' compensation waiting period (see Exs. 26-23 through 26-26), stakeholders also said that a number of employers do not pay employees during this period, even if they are sent home (see Exs. 26–23 through 26–26). Some employers have policies to send any employee who reports an MSD home without pay for some number of days (see Exs. 26–23 through 26–26). Other employers told OSHA that they do not permit employees to use their sick leave to cover work-related injuries (see Ex. 23). These types of practices indicate that this alternative to the proposed WRP provision is unlikely to reduce employee fears of reporting MSDs early. Again, if employees do not report, it could result in increased harm to that employee and others in the same job. Indeed, this alternative would have the perverse effect of encouraging employees to wait until an MSD is serious enough to warrant more than three days away from work before reporting the MSD.

In only one standard has OSHA delayed the removal of injured employees and the application of WRP benefits. In the Formaldehyde standard, OSHA allows employers to wait two weeks before removing an employee from exposure. 29 CFR 1910.1048 (l)(8). In the preamble to that standard OSHA explained that the delay in removing employees was to give employers an opportunity to ascertain whether the signs or symptoms would subside without treatment or with the use of PPE and first aid (which imposes a barrier between the skin and the irritant). The two-week delay was based on evidence that the initial irritation exposure effects sometimes disappeared as employees became accustomed to working with compounds containing formaldehyde. The opposite exists in dealing with this hazard. WRP is particularly necessary at the onset of an MSD, because that is when the MSD is the least likely to result in permanent damage or disability. As exposure continues, MSD signs and

65856

symptoms get worse rather than abating (with the exception of initial work conditioning periods). As such, limiting WRP until after the employee has additional exposure to workplace risk factors could result in adverse health effects.

WRP only for a limited number of days. Under this option, WRP would only be provided for a limited number of days (*e.g.*, three, five, or seven days). This alternative is designed to provide protection for employees for the short period of time before workers' compensation payments begin.

As stated, the median number of lost-work days from MSDs is 7; thus, requiring employers to provide WRP benefits for three, five, or seven days may provide protection for some employees. At the same time, however, many MSDs are not resolved in those time periods. Even for those MSDs where the median number of days away from work is five, for example, statistically, 50 percent of those cases involve more than five days away from work. In addition, as indicated above, the median number of days away from work for CTS is 25 (see Section VII).

OSHA believes that this alternative would not provide the requisite protection to employees to encourage them to report MSDs early and to actively participate in MSD management. For those employees who have MSDs that do not resolve within the short time period called for by this alternative, this alternative leaves workers only with workers' compensation. In addition, many workers' compensation waiting periods extend beyond three or five days. For those employees in a state with a longer waiting period, if their MSDs do not resolve within the short time period covered by this alternative, they may be without any protection for several days (even though their injury may be covered by their State's workers' compensation system). The loss of even a few days pay is devastating to many employees. Furthermore, for those injured employees whose MSDs are not covered by their respective workers compensation systems, this alternative would only provide protection for three, five or seven days. Because of this great financial strain, these employees may return to work too early, before their MSD is fully resolved, and reinjure themselves. OSHA believes that this alternative would have a chilling effect on early reporting of MSDs.

This alternative also reduces the employer's incentive to fix the job quickly. Under OSHA's proposal, one way an employer can avoid paying for WRP for 6 months is to fix the job so the injured employee can perform it. Under this alternative, however, the WRP payments would generally end before the employer is able to identify and fix the MSD hazards. Without that incentive, employers may opt for a longer timeline for controlling the job.

Apply Methylene Chloride WRP provision to small businesses covered by the ergonomics standard. The proposed WRP provision applies WRP universally to large and small employers. In this respect, WRP is similar to the WRP requirements in other health standards. See, e.g., 29 CFR 1910.1025 (Lead); 29 CFR 1910.1027 (Cadmium); 29 CFR 1910.1028 (Benzene); 29 CFR 1910.1048 (Formaldehyde). To illustrate, the Lead standard applies the WRP requirements to all employers even though a substantial number of industries with lead exposures contain small businesses (e.g., non-ferrous foundries, construction). In construction, for example, more than 75% of all establishments have fewer than 10 employees; however, the Lead standard (29 CFR 1926.62) applies to all employers, regardless of size. OSHA examined applying the feasibility limitations in the WRP provision in the

Methylene Chloride standard to small businesses that would be covered by the ergonomics rule.

The Methylene Chloride standard allows small businesses to make a case-by-case analysis regarding the feasibility of WRP if one or more employees are already receiving WRP benefits and the employer is informed that removal is appropriate for a second employee. 63 FR 50712, 50717, September 22, 1998. If a second employee required removal while the first employee was being paid WRP benefits, the Methylene Chloride standard would not require the employer to remove the second injured employee from the job and pay WRP if:

comparable work is not available and the employer is able to demonstrate that removal and the costs of extending [WRP] benefits to an additional employee, considering feasibility in relation to the size of the employer's business and the other requirements of the standard, make further reliance on [WRP] an inappropriate remedy * * *. *Id.* at 50730 (citing 29 CFR 1910.1052(j)(11)(I)(B)).

In each of the standards that have a WRP provision, the costs of the standards, including those of WRP, were found to be economically feasible for both large and small businesses in all affected industries. The same is true for the proposed ergonomics standard. The Preliminary Economic Analysis discussed below indicates that the proposed standard, including the 6-month WRP provision, is economically feasible for all industries. This is true even for very small businesses (those with fewer than 20 employees). OSHA's Preliminary Economic Analysis indicates that for very small businesses affected by the proposed standard, the impacts of the proposed rule are not likely to affect the viability of firms.

The WRP provision in the Methylene Chloride standard resulted from a settlement resolving several challenges to the final standard. OSHA and the parties to the settlement agreed that the WRP provision noted above was appropriate to the hazards posed by exposure to methylene chloride. The WRP provision agreed to in the settlement is limited to the unique characteristics of methylene chloride exposure. OSHA does not believe that a similar WRP provision would be appropriate here.

Delay or phase-in implementation of the WRP provision. OSHA also considered delaying or phasing-in implementation of WRP, perhaps by up to three years. The proposed standard does not delay or phase-in implementation of either MSD management or WRP. OSHA believes that, because so many workers already are experiencing MSDs every year, it is critical that both MSD management and WRP be implemented as soon as possible. Delaying WRP could result in serious damage or disability for employees who have MSD signs and symptoms but fear severe economic loss if they report an MSD. Moreover, if WRP were delayed for the recommended 3 years, as many as 1.8 million employees that are likely to have lost-workday MSDs over that time period would not have WRP protection. While OSHA acknowledges that some of these employees may be able to use sick leave pay during a recovery period, many employers either do not offer sick leave or prohibit employees from using sick leave for work-related MSDs. In fact, delaying the implementation of WRP could result in injured employees receiving less protection than they currently have. For example, employers who currently do not reduce the wages of employees on restricted duty would not be prohibited from changing their policies in the future, particularly since reports of MSDs will, after the standard's effective date, impose costs on employers for job analysis and control.

With regard to phasing-in WRP, some members of the SBREFA panel recommended that the phase-in be done according to establishment size, that is, phase-in large employers first and delay implementation of WRP for small businesses. However, such a phase-in would not be consistent with past OSHA practice (Ex. 23). The Lead standard is the only rule in which WRP has been phasedin. In that standard, OSHA determined that phase-in was necessary because seriously elevated blood levels were so persistent in the lead-using industries that removal presented feasibility problems:

The weight of the evidence in the lead record demonstrates that immediate imposition of the entire ultimate [WRP] program is not feasible. Put simply, existing worker blood lead levels are so high that major segments of the lead industry would have to immediately remove at least 25 percent to 40 percent of their productive work force from lead exposure. Sufficient transfer opportunities would not exist thus extensive layoffs would result with accompanying [WRP] costs.

OSHA is persuaded that several industry segments could not reasonably be expected to comply with an immediate imposition of the overall [WRP] program. 43 FR 54354, 54452, November 21, 1978.

Given this, OSHA decided to phase-in WRP based on the severity of employees' blood lead levels. By contrast, there is no evidence that immediate implementation of WRP in the ergonomics standard would present feasibility problems for employers, even for very small employers. The Preliminary Economic Analysis indicates that it would be feasible to apply the WRP provision to all covered employers. The Preliminary Economic Analysis shows that the proposed standard will neither affect the economic viability of any industry as a whole, nor of the small or very small establishments in those industries.

Delaying or phasing-in WRP would also render the proposed standard's hazard identification system ineffective. The hazard identification system in the proposed rule does not consist of assessing each job in the workplace to see if employees have excessive exposure to workplace risk factors. Instead, the hazard identification system is based on employees coming forward with reports of MSDs. In order for this hazard identification system to produce accurate results, it is essential that employees voluntarily come forward with their reports. However, if they fear severe economic loss for reporting, employees will not come forward. Phasing in WRP would have a chilling effect on employee's willingness to report MSDs and/or signs and symptoms of MSDs. This "chilling effect" will delay job hazard analysis and identification and the implementation of controls, subjecting employees to workplace risk factors and MSD hazards.

Finally, delaying or phasing-in WRP is not necessary to ease employers' transition because OSHA is already proposing to phase in all but the MSD management provisions of the standard. OSHA is proposing that employers be given a start-up time of up to 3 years to set up a full program and implement controls. These proposed start-up times are longer than the corresponding provisions in almost all other OSHA health standards. If job control is delayed while employers plan ergonomics changes and work those changes into their production cycle changes, it becomes even more important that employees not be without WRP protection in the interim.

Also, OSHA is proposing that general industry employers who are not brought under the scope of the standard until after all compliance deadlines have passed (e.g., there are no covered MSDs among their employers until after compliance deadlines have passed) be given additional time to come into compliance. At that point, employers would have up to one year to put in controls and determine if their program is effective. This extension of compliance deadlines has not been included in other OSHA standards. In other standards, once the deadlines occur, employers must be in compliance from that point forward. For example, in many other OSHA standards, employers who build new facilities must be in compliance with OSHA standards from the very start (e.g., the employer must be in compliance with the PEL when the facility first opens). This would not be the case under this proposed standard. Rather, employers in general industry are given additional time to come into compliance with the standard's requirements after an employee develops a covered MSD.

Use non-monetary incentives, instead of WRP, to increase employee reporting and participation in MSD management. OSHA also considered replacing WRP with non-monetary incentives for employees to report MSDs.

OSHA decided to propose a WRP provision because nonmonetary incentives do not appear to be working. Section 11(c) of the OSH Act already includes a prohibition against employers retaliating against employees who report MSDs and MSD hazards:

No person shall discharge or in any manner discriminate against any employee because such employee has filed any complaint or instituted or caused to be instituted any proceeding under or related to this Act or has testified or is about to testify in any such proceeding or because of the exercise by such employee on behalf of himself or others of any right afforded by this Act. 29 U.S.C. 660(c).

However, despite this provision, several studies show that MSDs are significantly underreported. Although the reasons for such underreporting are believed to be many (including, for example, unintentional and intentional discouragement by employers, failure on the part of employers and employees to recognize the work-relatedness of many MSDs), OSHA believes the fear of severe economic loss is one of the primary reasons for the underreporting. The proposed rule includes a provision prohibiting employers from having practices that discriminate against employees who make a report. Nonetheless, there is evidence that nonmonetary incentives can result in increased rather than decreased underreporting.

A number of stakeholders have said that employers use various non-monetary incentives to achieve a safer and more healthful workplace (see Exs. 26-23 through 26-26; Ex. 23). Some of these incentives include recognition and nominal rewards (company caps, plaques) for reporting hazards or presenting ideas to fix problem jobs or reduce severity rates. These types of incentives can increase employee reporting. There are also other incentives such as "safety bingo" and bonuses for supervisors and/or employees reporting low numbers of injuries or no injuries. According to stakeholders, incentives of this second type can have the unintended result of pressuring employees not to report injuries or other problems. For example, in Wilson v. IBP, 558 N.W.2d 132, 143-44 (Iowa 1996), the court found that the defendants had engaged in the following conduct which could discourage employee reporting and result in discrimination of employees who did report an MSD:

[The registered nurse who was the plant manger of occupational health services] had another reason for responding to workers' injuries as she did. IBP had a financial incentive program, somewhat disingenuously called 'the safety award system.' As part of the safety award system, IBP recorded the number and severity of injuries and the number of work days missed by employees due to work-related injuries. Employees of the division with the lowest injury statistics received gifts or extra year-end bonuses. Through its financial incentives, the safety award system provided strong motivation for management to reduce the number of lost time days.

* * * * *

From the evidence in this record, a reasonable juror could have found the following: [the plant nurse] lied to Dr. Hamsa to keep him from referring [the injured employee] to a neurosurgeon, that IBP and [the plant nurse] would profit financially by getting workers back to work quickly (via IBP's safety award system), and that [the plant nurse] maliciously manipulated [the injured employee's] medical treatment for personal profit, knowing that he had an unstable disc in his back * * *.

A reasonable juror could also have found as follows: IBP actively sought ultra-conservative physicians to avoid surgery costs; it hired a staff of investigators to spy on injured employees, one of whom looked into [the injured employee's] apartment windows; workers who were uncooperative in the company's planned medical treatment were assigned by [the plant nurse] to a light duty job, watching gauges in the rendering plant, where they were subjected to an atrocious smell while hog remains were boiled down into fertilizers and blood was drained into tanks.

This climate of suspicion toward the legitimacy of injuries to workers and their treatment, well known to [the plant nurse], could be found by a reasonable juror to corroborate a finding of willful and wanton disregard for the rights and safety of [the injured employee].

At this point, OSHA has not been able to identify nonmonetary incentives that would be as effective as WRP in encouraging employees to report MSDs early and in protecting employees who do come forward voluntarily.

Requests for Comment

OSHA requests information and comments on the WRP provision in the proposed standard. Specifically, OSHA requests information and comments on the alternatives to WRP discussed in this section as well as other non-monetary alternatives that would achieve the same goals and be as protective as WRP. OSHA is particularly interested in whether commenters believe that for WRP to be effective in encouraging employee participation in MSD management and encouraging early reporting, employees must be guaranteed 100% of after-tax earnings and benefits if they are placed on any type of temporary work restriction, or whether a guarantee of 90 percent or less is sufficient to accomplish this goal.

Program Evaluation (§§ 1910.936-1910.938)

Sections 1910.936–1910.938 of the proposed Ergonomics Program standard would require that employers evaluate their ergonomics program to ensure that it is effective. Good management, as well as common sense, suggest that periodic review of a program's effectiveness is necessary to ensure that the resources being expended on the program are, in fact, achieving the desired results and that the program is achieving these results in an efficient way. Additionally, program evaluation is a tool that can be used to ensure that the program is appropriate for the specific MSD hazards in the employer's problem jobs.

OSHA has long considered program evaluation to be an integral component of programs implemented to address health and safety issues in the workplace. For example, the Ergonomics Program Management Guidelines for Meatpacking Plants ("Meatpacking Guidelines") recommend regular program review and evaluation (Ex. 2–13). These guidelines suggest that procedures and mechanisms be developed to evaluate the implementation of the ergonomics program and to monitor progress accomplished. Program evaluation is included in the Meatpacking Guidelines as a program component that involves both management commitment and employee involvement. OSHA's 1989 voluntary Safety and Health Program Management Guidelines also recommend regular program evaluation as an integral program component (Ex. 2–12). Furthermore, OSHA's Voluntary Protection Programs (VPP) and its Consultation Program also require periodic evaluations of an employer's safety and health program. The following discussion presents OSHA's reasons for proposing the three program evaluation provisions described below.

Section 1910.936 What is my basic obligation?

You must evaluate your ergonomics program periodically, and at least every 3 years, to ensure that it is in compliance with this standard.

Proposed section 1910.936 informs employers of their basic obligation. This section would require employers to 'evaluate [their] ergonomics program periodically, and at least every 3 years, to ensure that it is in compliance with this standard." This means that employers would have to, at a minimum, analyze the functioning of the ergonomics program, compare it to the requirements of this standard, and identify any deficiencies in the program. Employers would be required to make sure that the ergonomics program they have implemented controls the MSD hazards in the problem jobs in their workplace. A program designed for a large site with many different problem jobs, for example, is likely to be more formal and extensive than one designed for a small site with one or two problem jobs. Similarly, an ergonomics program that fits a manufacturing facility may not be appropriate for a work environment in the service sector.

Program evaluation goes beyond a mere inspection or audit of problem jobs. It must ask questions to determine whether the required ergonomics program elements have been adequately implemented and whether they are integrated into a system that effectively addresses covered MSDs and MSD hazards. Such questions include:

• Has management effectively demonstrated its leadership?

• Are employees actively participating in the ergonomics program?

• Is there an effective system for the identification of MSDs and MSD hazards?

Are identified hazards being controlled?

• Is the training program providing employees with the information they need to actively participate in the ergonomics program?

Are employees using the reporting system?

• Are employees reluctant to report covered MSDs or MSD hazards because they receive mixed signals from their supervisors or managers about the importance of such reporting?

• Is prompt and effective MSD management available for employees with covered MSDs?

Program evaluation, in other words, involves a review of how various aspects of an employer's ergonomics program are working together to ensure that employees are protected from MSD hazards.

Program evaluations can be conducted by those responsible for carrying out the employer's program, but

65858

evaluations performed by persons who are not involved in the day-to-day operation of the program are often even more valuable because these individuals bring a fresh perspective to the task. They can often identify program weaknesses that those routinely involved in program implementation may fail to see. In any event, it is important that the ergonomics program be evaluated regularly for effectiveness and that program evaluation be routinely integrated into the program.

The extent of the evaluation that would be required by proposed section 1910.936 will vary from one workplace to another. However, the basic tools of evaluation are the same, even though their application may range from informal to formal. These tools include:

• Review of pertinent records, such as those related to covered MSDs and MSD hazards;

• Consultations with affected employees (including managers, supervisors, and employees) regarding the ergonomics program; and

· Reviews of MSD hazards and problem jobs.

The records to be reviewed would include all available documentation of covered MSDs and MSD hazards. These records might include:

• The OSHA 200 log;

• Reports of workers' compensation claims;

• Reports of job hazard analyses and identification of MSD hazards;

• Employee reports to management of covered MSDs or, for employers with manufacturing or manual handling jobs, persistent MSD symptoms;

Insurance company reports and audits; and

• Reports from any ergonomic consultants engaged by the employer.

If the employer has a written ergonomics program, it should be included in the review of pertinent records.

Some employers may have very few of these records and will have to rely on other methods to assess effectiveness. For example, under § 1904.15 and § 1904.16 of OSHA's recordkeeping regulation (29 CFR part 1904), employers with fewer than 10 employees and employers in certain lowhazard Standard Industrial Classification (SIC) codes are exempt from the requirement to maintain an OSHA log. Therefore, these employers will have fewer records for review and will need to place more emphasis on employee interviews and surveys of MSD hazards and problem jobs when they perform ergonomics program evaluations.

Record review can also reveal valuable information on the effectiveness of an ergonomics program when comparisons are made from year to year and trends are identified. For example, if an employer compares the list of MSD hazards during consecutive program evaluations and finds that the number of identified hazards has decreased over time, then the employer may conclude that the program's job hazard analysis and control activities have been effective. Similarly, a reduction in the number of covered MSDs from year to year suggests that the program may be effective. However, program evaluation must include consideration of the accuracy and reliability of the records under review. It is essential to be sure that the identified trends are real and not the product of underreporting, loss of interest, or carelessness. For example, a downward trend in covered MSDs or MSD hazards may indicate that employees are being discouraged from reporting or that the employees performing job hazard analysis and control are not adequately trained to do so.

Another essential tool in any ergonomics program evaluation is interviews of employees doing, supervising, or managing problem jobs at all levels of the organization. Interviews of employees are designed to elicit information on how well the ergonomics program has been communicated to the people who rely on it the most. If employees cannot explain what MSD hazards they are exposed to in the course of their work, do not know what steps their employer is taking to eliminate or control these hazards, are unclear about the procedures they should follow to protect themselves from these hazards, or do not understand how to report covered MSDs or MSD hazards, the hazard information and reporting and training components of the program are not working. If a supervisor is unclear about how to reinforce proper work practices, the management leadership and training components of the program need improvement. Similarly, if managers are not aware of the covered MSDs and MSD hazards employees are reporting and what corrective actions are being taken, the management leadership and training components of the ergonomics program should be improved. Because interviews allow the program evaluator to assess how the program is actually working, there is no substitute for direct input from employees in the evaluation process.

Program evaluation must also include a review of MSD hazards and problem jobs at the worksite. This review goes beyond inspection and analysis of problem jobs because it is concerned not only with identifying hazards but with identifying the ergonomic program deficiencies that resulted in the continuation of these hazards. If the program evaluation identifies problem jobs that have not been evaluated for ergonomic hazards, the job hazard analysis component of the program needs to be improved. Further, if a previously identified MSD hazard remains uncorrected, the evaluator should conclude that the job hazard control component of the program is not effective. Likewise, if a MSD hazard is identified and controlled in one part of the facility but the same job has not been properly controlled in another part of the facility, two program components may need attention: the management leadership component, which failed to coordinate and disseminate MSD hazard information throughout the facility, and the training component, which failed to provide the employees performing the job hazard analyses with adequate training.

Proposed section 1910.936 also specifies the frequency of the program evaluations. It would require ergonomics program evaluations to be conducted periodically and at least every three years. Given the diversity of workplaces covered by this proposed rule, OSHA has chosen a flexible approach for the frequency of program evaluations. In §1910.945 of this standard, the section that defines key terms, OSHA defines periodically as meaning a process or activity that is "performed on a regular basis that is appropriate for the conditions in the workplace." The definition of periodically further clarifies that "the process or activity is conducted as often as needed, such as when significant changes are made in the workplace that may result in increased exposure to MSD hazards." It is OSHA's intention to reduce unnecessary burden while ensuring that program evaluations, which are essential to program effectiveness, are conducted at some minimal frequency.

OSHA believes that the employer is in the best position to determine how often the ergonomics program at a particular worksite needs to be evaluated to ensure its effectiveness. A site undergoing process or production changes, or one experiencing high turnover, may need more frequent evaluations to ensure program effectiveness. 65860

Similarly, an increase in covered MSDs in the workplace should suggest that a program evaluation is warranted. In work environments with a stable workforce and work operation, program evaluations conducted once every three years may be sufficient.

Guidance on the frequency of ergonomics program evaluations is also available from other sources. For example, the Meatpacking Guidelines (Ex. 2-13) recommends semi-annual reviews by top management to evaluate the success of the program in meeting its goals and objectives. The NIOSH publication, titled Elements of Ergonomics Programs (Ex. 26–2), distinguishes between short-term indicators and long-term indicators for evaluating the effectiveness of controls. According to NIOSH, subsequent to the implementation of controls to eliminate or reduce MSD hazards, a follow-up evaluation is necessary to ensure that the controls were effective and did not introduce new ergonomic risk factors. The follow-up evaluation should use the same measurement tools, for example MSD hazard checklists or MSD symptom surveys, that were used to document the original problem job. NIOSH recommends that this follow-up evaluation take place no sooner than one to two weeks after implementation, with one month being the most preferable time interval.

Section 1910.937 What must I do to evaluate my ergonomics program?

You must:

(a) Consult with employees in problem jobs to assess their views on the effectiveness of the program and to identify any significant deficiencies in the program;

(b) Evaluate the elements of your program to ensure they are functioning properly; and

(c) Evaluate the program to ensure it is eliminating or materially reducing MSD hazards.

Proposed section 1910.937 provides employers with the procedures that would be required to evaluate the effectiveness of the ergonomics program. It answers the question: "What must I do to evaluate my ergonomics program?" Through this proposed requirement, OSHA intends to inform employers of the minimal evaluation procedures necessary to assess whether or not their ergonomics program is working.

Proposed paragraph (a) would require employers to "consult with employees in problem jobs to assess their views on the effectiveness of the program." Additionally, employers would be required to consult with employees "to identify any significant deficiencies in the program." OSHA believes that employee participation in the ergonomics program is critical for success, and the involvement of employees in program evaluation is just one more way that employees can take an active role in the program. A requirement that employers consult with employees regarding program evaluation is not unique to the proposed Ergonomics Program standard. OSHA promulgated a similar provision in the Respiratory Protection final rule (29 CFR 1910.134).

Employees in jobs that have been identified as problem jobs are in the best position to judge whether or not job hazard analysis and control measures are effectively reducing or eliminating MSD hazards. Perhaps even more importantly, they will be most knowledgeable about whether the implemented controls have introduced new, unintended MSD hazards to the job. By consulting with employees, employers can also have direct feedback on the effectiveness of other ergonomics program elements, such as opportunities for employee participation, hazard information and reporting, and training. OSHA is aware that employers sometimes act in good faith to implement ergonomics program elements, but that the actual result experienced by employees can differ markedly from the intention. Thus, by checking directly with their employees, employers can be sure that their ergonomics program resources are being effectively invested.

Through collaboration with their employees, employers will also have the opportunity for input on major program shortcomings. If an ergonomics program is not successfully reducing the incidence of covered MSDs or MSD hazards, employees in problem jobs will most likely have valuable information to share on identifying and correcting the program weaknesses. OSHA believes that employers should have the opportunity to access this input from their employees and use it, together with their own independently collected information, to improve the effectiveness of their ergonomics program.

Proposed paragraph (b) would require employers to "evaluate the elements of [their] program to ensure they are functioning properly." These elements, as identified in this proposed Ergonomics Program standard, include:

- Management leadership and employee participation;
- Hazard information and reporting;
- Job hazard analysis and control;
- Training; and
- MSD management.

OSHA believes that employers are best able to determine which evaluation criteria for these elements are most appropriate for their workplaces. Additionally, OSHA believes that employers should be able to define "functioning properly" according to the specific characteristics of their problem jobs, in particular, and their work environment in general. Thus, OSHA has not proposed specific evaluation criteria or goals for each ergonomics program element.

Proposed paragraph (c) would require employers to "evaluate the program to ensure it is eliminating or materially reducing MSD hazards." The intention of this proposed paragraph is to require employers to evaluate the overall effectiveness of their ergonomics program, in addition to evaluating the individual program elements, as required in proposed paragraph (b). The primary purpose for implementation of an ergonomics program is the elimination or material reduction of MSD hazards. Thus, OSHA would expect employers to establish evaluation criteria to assess success in meeting this goal. There are a wide variety of methods available to employers that will facilitate the observation of trends that document program performance. OSHA believes that employers are best able to determine the specific evaluation criteria that will most effectively tell the story of their efforts to eliminate and materially reduce MSD hazards.

Section 1910.938 What must I do if the evaluation indicates my program has deficiencies?

If your evaluation indicates that your program has deficiencies, you must promptly take action to correct those deficiencies so that your program is in compliance with this standard.

Proposed section 1910.938 informs employers of what to do if their ergonomics program has deficiencies. This proposed section would require that employers "promptly take action to correct those deficiencies so that [their] program is in compliance with this standard." Deficiencies are findings that indicate that the ergonomics program is not in compliance with the standard because, for example, it is not successfully controlling MSD hazards or is not providing needed MSD management. Employers would be required to respond to deficiencies in the ergonomics program by identifying appropriate corrective actions to be taken, assigning the responsibility for these corrective actions to an individual who will be held accountable for the results, setting a target date for completion of the corrective actions, and following up to make sure that the necessary actions were taken. This proposed requirement will help employers to improve their ergonomics program on an ongoing basis.

In anticipation of concerns that employers will be "liable" if their evaluations reveal deficiencies, OSHA emphasizes that the Agency's primary goal is to protect employees from MSD hazards, not to hold employers liable for ergonomics program deficiencies. In fact, OSHA expects that in the process of complying with the requirements of this standard, most employers will find deficiencies in their ergonomics program at one time or another. OSHA's concern will be whether or not employers act on the information obtained during the program evaluation. Employers who act in good faith to correct identified program deficiencies will satisfy this requirement. On the other hand, employers who identify ergonomics program deficiencies through the evaluation process and then do not act on this information may not be in compliance with this requirement.

In order to provide employers with maximum flexibility, OSHA has not specified a time frame in which identified program deficiencies must be corrected. OSHA recognizes that the time needed to correct a program deficiency will vary according to many factors. Such factors include:

- The nature of the MSD hazard;
- Previous attempts to correct the problem;
- The complexity of the needed controls;
- The expense of the needed controls;

• Whether the hazard is a higher or lower priority in the list of identified program deficiencies; and

The expertise needed to control the hazard.

However, OSHA expects that employers will use good faith efforts to correct program deficiencies as quickly as possible.

What Records Must I Keep? (§§ 1910.939-1910.940)

Occupational injury and illness records are a vital part of any ergonomics program. These records provide employers, employees, and consultants with valuable information on conditions in the workplace and can be used to identify trends over time and to pinpoint problems. Nevertheless, OSHA recognizes the need to reduce paperwork burdens for all employers, especially small employers, to the extent that this can be done without reducing safety and health protection. The proposal accordingly limits the records this proposal requires employers to keep. Also, the proposed standard limits the applicability of the proposed recordkeeping requirements to employers with 10 or more employees, which is consistent with the Act's emphasis on minimizing paperwork burdens on small employers.

OSHA is exempting employers with fewer than 10 employees from the proposed standard's recordkeeping requirements because, in these very small workplaces, information can be communicated and retained informally. Larger employers must keep records of employee reports of MSDs and the employer's responses to them; the results of job hazard analysis; records of Quick Fix controls; records of controls implemented in problem jobs; program evaluations; and records of the MSD management process.

The following paragraphs discuss the specific requirements of the recordkeeping sections of the proposed standard.

Section 1910.939 Do I have to keep records of the ergonomics program?

The proposal states, "You only have to keep records if you had 10 or more employees (including part-time employees and employees provided through personnel services) on any one day during the preceding calendar year." In section 1910.939, OSHA is thus proposing to exempt employers with fewer than 10 employees from having to keep any records for this proposed standard. Most of the small business representatives on the SBREFA panel said that they would choose to keep records even if they were not required to do so (Ex. 23). However, OSHA's experience indicates that, because of the absence of management layers and multishift work, informal communication is effective and formal recordkeeping systems are not necessary in very small companies. A small establishment may have a very simple ergonomics program that does not need written records.

This section indicates that part-time employees and employees provided through personnel services must be included in the count of employees for the purpose of this section. These workers are personnel retained and supervised on a daily basis by an employer for a limited time, and they include personnel under contract, written or oral, with the employer. OSHA believes that these employees should be included in the count of employees because many employers today have workforces composed largely of part-time or temporary employees. If these employees were not counted toward the size threshold for recordkeeping, large workplaces that operate with few permanent employees but many temporary employees would not be required to keep records even though the workplace had several levels of management and complex methods of communication.

By "any one day during the preceding calendar year," OSHA means that so long as there are fewer than 10 employees, including employer-supervised part-time and temporary employees, at all times during preceding one-year period, the employer is not required to keep written records under this proposed standard.

Section 1910.940 What records must I keep and for how long?

This proposed section describes the records of the ergonomics program that employers would have to keep. It reflects OSHA's preliminary conclusion that recordkeeping is necessary for employers to measure their progress in establishing an effective program and in controlling MSD hazards.

The proposed standard requires employers to keep records of employee reports, employer responses, the results of job hazard analyses and controls, records of quick fix controls, and MSD management records for the purposes of musculoskeletal injury and illness prevention.

The following paragraphs discuss the specific requirements of the recordkeeping section of the proposed standard.

Section 1910.940 What records must I keep and for how long?

This table specifies the records you must keep and how long you must keep them:

YOU MUST KEEP THESE RECORDS	FOR AT LEAST
Employee reports and your responses	3 years
 Job hazard analysis Hazard control records Quick Fix control records Ergonomics program evaluation 	3 years or until replaced by updated records, which- ever comes first
MSD management records	The duration of the injured employee's employment plus 3 years

Note to § 1910.939: The record retention period in this standard is shorter than that required by OSHA's rule on Access to Employee Exposure and Medical Records (29 CFR 1910.1020). However, you must comply with the other requirements of that rule.

The period the employer is required to keep exposure and medical records (e.g., MSD management records) under this proposed standard is much shorter than is the case for other health standards. Health standards generally require exposure records to be kept for 30 years and medical surveillance records to be kept for the duration of employment plus 30 years, as required by 29 CFR 1910.1020, Access to employee exposure and medical records. These lengthy retention periods are appropriate for many toxic substances and harmful physical agent standards because of the long latency between exposure on the job and the onset of disease. However, for ergonomic disorders, there is a shorter latency period than for many of the chronic conditions and illnesses covered by these other rules. Also, changes in the workplace may make old ergonomics records irrelevant to current jobs and the present workplace environment. An employer's ergonomics program will continue to evolve, with the most recent aspects of that evolution being the most relevant for employee protection.

The three-year retention period in the proposed standard coincides with the required frequency of program evaluations mandated by the proposed standard. OSHA believes that employers will use these records to perform the required evaluations of the effectiveness of their program under this standard, and that records prior to the last evaluation would be of little use.

A note to section 1910.940 states that employers must continue to comply with the other requirements of the records access rule (29 CFR 1910.1020; Access to employee exposure and medical records), although the proposed ergonomics program rule permits a shorter records retention period than would otherwise be required by the records access rule.

When Must My Program be in Place? (§§ 1910.941– 1910.944)

Sections 1910.941 through 1910.944 propose both compliance start-up deadlines and provide future compliance deadlines for certain situations, *i.e.*, for employers who are "triggered" into the scope of the standard after the compliance dates have passed.

OSHA is proposing certain variations in the approach to compliance deadlines that differ from the approach taken in other standards. First, OSHA is proposing a long start-up period so employers have time to get assistance before the compliance deadline comes due. Second, even after the compliance deadlines come due, OSHA is proposing to give employers newly covered by the standard additional time to set up a program and put in controls in certain situations. In other OSHA standards, once the compliance deadlines have occurred, employers must be in compliance with the standard continuously, even on the first day they open a new facility. Third, OSHA is proposing to allow employers to discontinue large portions of their program if no further MSDs are reported for a period of time.

Section 1910.941 When does this standard become effective?

This standard becomes effective 60 days after [publication date of final rule].

Proposed section 1910.941 establishes the effective date of the standard. The effective date is the date on or past which the standard is in effect and the date from which the compliance deadlines in this section are counted. In addition, only covered MSDs reported after the effective would be covered by the ergonomics standard.

Section 1910.942 When do I have to be in compliance with this standard?

This standard provides start-up time for setting up the ergonomics program and putting in controls in problem jobs. You must comply with the requirements of this standard, including recordkeeping, by the deadlines in this table:

YOU MUST COMPLY WITH THESE REQUIREMENTS AND RELATED RECORD- KEEPING	NO LATER THAN
MSD management	Promptly when an MSD is reported
 Management leadership and employee participa- tion Hazard information and reporting 	[1 year after the effective date]
Job hazard analysisInterim controlsTraining	[2 years after the effective date]
Permanent controlsProgram evaluation	[3 years after the effective date]

Note to § 1910.942: The compliance deadlines in this section do not apply if you are using a Quick Fix.

In § 1910.942, OSHA is proposing to give long phased-in start-up times ranging from one to three years for meeting various requirements of the ergonomics program standard. OSHA believes that the long start-up period is appropriate for several reasons.

First, OSHA plans to provide extensive outreach and consultation as soon as the final ergonomics rule is published. OSHA believes that the 3-year start-up period will allow employers to take full advantages of these materials and services, as well as those developed by others, without concern that enforcement action would already be underway.

Second, OSHA also believes that giving employers additional time to comply with the rule will reduce the compliance burden for small employers and will facilitate compliance for all employers. OSHA recognizes that it takes time to put an ergonomics program in place and that small employers, in particular, need additional time to learn about the details of the rule and how to implement it in their workplace. Small employers, in particular, should take full advantage of OSHA's outreach, compliance assistance, and consultation services in meeting the standard's requirements.

At the same time, this section would require employers to begin setting up their ergonomics program step by step so they will have an effective process in place by the time compliance comes due. Without phased start-up, OSHA is concerned that some employers may wait until the last minute to take action. The phase-in of compliance is also important to ensure that those employees who report MSD signs and symptoms during the start-up period are provided with prompt intervention (both MSD management and work restrictions) in order to help the problem resolve quickly and without permanent damage. Finally, the longer start-up period would also allow employers to work needed job modifications into their regular production change schedules or processes. Because the best way to control MSD hazards is often in the design process, allowing additional compliance time will allow establishments of all sizes to make needed changes to their processes as part of regular production changes, and thus to make those changes at less cost.

Finally, the phase-in compliance deadlines fit the structure of the proposed rule. The rule itself envisions two levels of ergonomics programs: a basic program (for manual handling and manufacturing jobs) and the full program, and the compliance start-up deadlines track those phases. The basic program addresses management leadership and employee involvement and hazard information and reporting. Accordingly, the compliance deadlines for these preliminary requirements occur first. Later compliance deadlines correspond with elements of the full program, which requires job hazard analysis, job controls, training, and program evaluation if a covered MSD is reported. (The MSD management deadline is also consistent with this approach. The first start-up deadline for MSD management requires that MSD management be put into place "promptly when an MSD is reported.")

The proposed standard does not contain different compliance deadlines for small and larger employers, because OSHA believes that the proposed deadlines already build in enough time even for very small employers to get information about the rule and ways to implement an ergonomics program. OSHA also believes that the 3-year period is adequate for larger employers who may have more complex processes, more employees, more problem jobs, and more controls to implement.

Section 1910.943 What must I do if some or all of the compliance start-up deadlines have passed before a covered MSD is reported?

If the compliance start-up deadline has passed before you must comply with a particular element of this standard, you may take the following additional time to comply with that element and the related recordkeeping:

YOU MUST COMPLY WITH THESE REQUIREMENTS AND RELATED RECORD- KEEPING	WITHIN
 MSD management 	5 days
 Management leadership and employee participa- tion Hazard information and reporting 	30 days (In manufacturing and manual handling jobs, these requirements must be implemented by [1 year after the effective date])
 Job hazard analysis 	60 days
Interim controlsTraining	90 days
Permanent controlsProgram evaluation	1 year

Note to § 1910.943: The compliance deadlines in this section do not apply if you are using a Quick Fix.

In section 1910.943, OSHA is proposing to give additional compliance time to those employers who do not have any problem jobs until after some or all of the compliance deadlines established in § 1910.942 have passed. This is because the first occurrence of an MSD in a job is unpredictable and may not occur until years after the standard is in effect.

The additional time OSHA is proposing is appropriate in those situations in which employers who do not have any covered MSDs reported until after certain deadlines have passed. The standard permits employers who do not have manufacturing or manual handling jobs to refrain from implementing an ergonomics program until after a covered MSD is reported. Even for employers who have manual handling or manufacturing jobs, extended dates are needed for the requirements that would not be triggered until after a covered MSD occurs.

OSHA believes that the additional time this section proposes is reasonable. This section would require that employers take certain critical preliminary actions very quickly after a covered MSD occurs (i.e., provide MSD management within 5 days, analyze the job with 2 months and put in at least interim controls within 3 months). At the same time, it would allow employers up to a year to get effective permanent controls into place. OSHA believes this time period would be sufficient to allow employers to use the standard's incremental process of trying out one or more controls first to see if they work before moving on to other controls. Finally, to ensure that the additional time is reasonable in those cases in which some of the compliance deadlines have passed, this section would allow employers to comply by the compliance deadlines in this section or those in section 1910.942, whichever comes later.

Section 1910.944 May I discontinue certain aspects of my program if covered MSDs no longer are occurring?

Yes. However, as long as covered MSDs are reported in a job, you must maintain all the elements of the ergonomics program for that job. If you eliminate or materially reduce the MSD hazards and no covered MSD is reported for 3 years, you only have to continue the elements in this table:

IF YOU ELIMINATE OR MATERIALLY REDUCE THE HAZARDS AND NO COV- ERED MSD IS REPORTED FOR 3 YEARS IN	THEN YOU MAY STOP ALL EXCEPT THE FOLLOWING PARTS OF YOUR PROGRAM IN THAT JOB
A manufacturing or manual handling job	 Management leadership and employee participation, Hazard information and reporting, and Maintenance of implemented controls and training related to the controls.
Other jobs in general industry where a covered MSD had been reported	Maintenance of controls and training related to the controls.

In section 1910.944, OSHA is proposing to allow employers to discontinue some significant portions of their ergonomics program when no covered MSD has been reported in a problem job for 3 years after the problem job was controlled. OSHA is proposing this provision because, where employers have implemented controls and those controls have eliminated or materially reduced the MSD hazard to the extent that a covered MSD is not reported for several years, it is reasonable to conclude that the physical work activities and conditions in that job are no longer reasonably likely to cause or contribute to an MSD. When this level of control has been reached, OSHA believes it is appropriate for employers to focus their efforts on maintaining the controls that have corrected the problem (along with the training related to those controls).

OSHA is proposing a 3-year time period to coincide with the timing of other requirements of the proposed standard. For example, in the proposed rule periodic program evaluation must be done every three years, and the start-up deadlines for implementing permanent controls and initially evaluating the program is 3 years. OSHA believes that employers should only be permitted to discontinue parts of the program where permanent controls have been implemented and an evaluation of the program and controls shows that the program and controls have been effective in eliminating or materially reducing the MSD hazards in the job. Without this type of information, employers would not have the knowledge and information necessary to make a determination about whether another MSD is reasonably likely to occur. Allowing employers to discontinue certain elements only after a program evaluation has been done will help to ensure that the employer's decision is based on knowledge that the MSD reporting system has been effective, that the job hazard analysis did identify all of the MSD hazards, and that the permanent controls are in place and working.

If a covered MSD has not been reported in a problem job for 3 years, employers would only be required to maintain the controls in the problem job (including the training related to those controls) and to continue those elements of the program they must have even where no covered MSDs have been reported. Employers with manufacturing and manual handling jobs would be required to implement the management leadership and employee participation, and hazard information and reporting elements of the program. Employers with jobs other than manufacturing and manual handling would not be required to do anything beyond maintaining the controls (and related training).

Definitions (§ 1910.945)

Section 1910.945 What are the key terms in this standard?

The proposed ergonomics program standard includes a number of definitions which should be consulted to properly understand the terms used in the standard. Most of the definitions are straightforward and self-explanatory. Clarification of many terms is provided in the summary and explanation of the sections where those terms are used. Other definitions are explained in greater detail in the following paragraphs.

Musculoskeletal disorders (MSDs) are defined in the proposal as injuries and disorders of the muscles, nerves, tendons, ligaments, joints, cartilage and spinal disks. Examples of some of the more frequently occurring occupationally induced MSDs are given in the definition. These are medical conditions that generally develop gradually over a period of time, and do not typically result from a single instantaneous event. This definition specifically states that MSDs do not include injuries caused by slip, trips, falls, or other similar accidents. They can differ in severity from mild periodic symptoms to severe chronic and debilitating conditions.

No cost to employees means that the employer must bear any costs associated with the proposed requirements. Employees must be compensated at their regular rate of pay for time spent receiving training and medical management, or obtaining personal protective equipment. Where these activities require employees to travel, the employer must pay for the cost of travel, including travel time when the activities are not scheduled during the employee's normal work hours. The intent of this definition is to include any financial or other cost which, if borne by the employee, would serve as a disincentive to participating in the proposed rule's training, medical management, and personal protective equipment activities.

Periodically means on a regular basis appropriate for the conditions in your workplace, or as needed. The proposed standard would require that certain activities occur periodically; these activities include hazard identification, evaluation of the ergonomics program and the effectiveness of controls, and provision of information and training. The term periodically does not establish a specific frequency that is acceptable for conducting these activities; rather, the activities must be performed as often as necessary in order for them to be effective in the particular workplace in question. In some work environments with relatively few MSD hazards and little or no change in the work process over time, for example, refresher training may be adequate if performed every three years. A workplace with more substantial hazards or more complex controls may require training at more frequent intervals to ensure employee retention of information. If significant changes to the job occur, if new MSDs or MSD hazards are identified in the job, or if unsafe work practices are observed, then additional training would be necessary. The same performance orientation would apply to the other activities that the proposed standard would require to be provided periodically.

Physical work activities include any movements of the body or any static exertion involved in performing a job. This term is intended to cover all activities that have the potential to stress or strain muscles, nerves, tendons, ligaments, joints, cartilage or spinal disks.

Work restrictions are limitations prescribed by the employer, other qualified individuals, or health care professional on the work activities of an employee who is recovering from a MSD. Work restrictions are designed to prevent the employee from futher exposure to the MSD hazards that gave rise to the covered MSD. Work restrictions may involve limitations on activities the employee is permitted to perform in the current job, assignments to an alternative job (light duty), or complete removal from the workplace.

V. Health Effects

Activity-related disorders of the musculoskeletal and neuromuscular systems, acquired in the course of adult working life, are common in the population. Unlike acute injuries, these chronic conditions usually cannot be attributed to a single traumatic event. Instead, they often result from repeated episodes of exposure to causal and exacerbating factors.

The purpose of the Health Effects Section is to summarize knowledge in the field of musculoskeletal disorder (MSD) etiology and provide an overview of the multidisciplinary evidence that has established the relationship between work and these disorders. This body of evidence also provides the basis for the growing literature of intervention studies. These studies demonstrate the practical value of applying this well-established etiological knowledge to the reduction of the incidence of musculoskeletal disorders.

A more complete analysis of the studies underlying OSHA's Health Effects section is identified as Exhibit 27–1 in the docket for this rulemaking, (Docket S–777).

Following this introduction are five sections detailing the concepts of risk factors and their effects:

• Section A, Issues of Causation. This section discusses the etiology of MSDs and describes the multifactoral causation and exacerbation of MSDs by exposure to workplace risk factors, the role of personal factors and preexisting disease, and medical and diagnostic issues.

• Section B, Biomechanical Risk Factors for MSDs. This section begins with an examination of the epidemiological criteria used to strengthen the argument for a causal relationship between a risk factor and an adverse health outcome. This is followed by a discussion of the basic biomechanical risk factors and modifying factors involved in MSD etiology.

• Section C, Evidence for the Role of Basic Risk Factors and Modifying Factors in the Etiology of MSDs. This section presents an overview of three bodies of evidence supporting the causal relationship between these risk factors and disease development: epidemiological studies, laboratory/ medical studies, and psychophysical research. The Health Effects Section demonstrates that the sheer volume of evidence, plus the congruence of evidence from very different research traditions, makes a very strong case implicating of workplace biomechanical risk factors in the causation and/or exacerbation of MSDs. The Appendices provide a more detailed treatment of this evidence.

• Section D, Pathogenesis and Pathophysiologic Evidence for Work-Related MSDs. This section presents an overview of the mechanisms through which the risk factors detailed in Section B may cause physiological alterations, anatomical alterations, and disease in different types of soft tissues. Because one of the criteria useful in establishing a causal relationship between a risk factor and disease is the existence of a plausible biologic mechanism, the pathophysiological evidence in this section is an important link in the argument establishing such a relationship between workplace exposures and MSDs. Some redundancy exists between this generic discussion of risk factors and target tissues and the site-specific disorders examined in the Appendices. However, the goal is to underline common exposure and injury patterns without trivializing the complexity of tissue function and remodeling in disease and in health. For example, the ligamentures of the knee and the carpal bones are highly dissimilar in function and structure, requiring both generic and site-specific discussion.

• Section E, Glossary and List of Acronyms. This section provides definitions of terms and acronyms used throughout the document.

These basic overview sections are supported by set of Appendices (Ex. 27–1) that present, in much greater detail, the evidence linking workplace risk factors to outcomes of musculoskeletal disease:

• Appendix I, Epidemiology of MSDs, examines in more detail the epidemiologic evidence for work-related causation and exacerbation of MSDs. The Appendix begins with a summary of the NIOSH publication Musculoskeletal Disorders and Workplace Factors and continues to detail research in specific body areas. This section also contains a detailed overview of individual factors associated with work-related MSDs.

• Appendix II, A Review of Biomechanical and Psychophysical Research on Risk Factors Associated with Upper Extremity Disorders, details laboratory and psychophysical studies as well as the value of using biomechanical modeling to estimate risk associated with low-back and upper-extremity disorders.

• Appendix III, Pathophysiology of Regional MSDs, examines the pathophysiology of common MSDs by body region.

The Health Effects Section focuses on research in which investigators have found sizable and consistent results associating clinical disorders, such as chronic low back pain and injuries to muscle-tendon units in the forearm, with identifiable (extrinsic) work characteristics such as force and posture. There is less attention to conditions in which personal (intrinsic) risk factors or underlying disease status predominate, or in which there is conflict over disease etiology. However, there is widespread agreement in the literature that workplace risk factors play the major, although not the only, role in the development of workrelated MSDs.

The Health Effects Section concentrates on external factors or stressors, because this is where the causes of human disease and discomfort in the workplace have been most clearly identified and where interventions have produced the greatest reduction in injury and illness. Intrinsic or personal factors, such as anthropometry, gender, age, physical conditioning, and general health are treated within each major subject area, where appropriate. Intrinsic predispositions are treated as modifiers of effect, reflecting the variability of their influence and the primacy of the basic risk factors.

The case of aging provides an example. The important body of information on physical performance and injury risk evolving from Finland (Tuomi, 1997) invalidates the notion of a simple relationship between dysfunction and age, even when the complex issues of survivorship are taken into account. Further, it is difficult to separate the effects of aging from the effects of years of exposure to workplace risk factors. The ergonomic literature in general, and the materials cited in this section specifically, have not been designed to explore associations between subtle predisposition and observed risk. Moreover, much of the literature on acquired physical injury has identified particular patterns of susceptibility within each age stratification (Krause *et al.*, 1997).

Finally, the Health Effects Section concentrates on wellrecognized studies and common disorders, and does not address the more unusual disorders and patterns of injury. The study of MSDs is an evolving field that requires improved and broad-based surveillance techniques to identify less common patterns of association between exposure and disease. However, the body of evidence in this Health Effects section makes a convincing case for the workrelatedness of many MSDs and the effectiveness of interventions designed to reduce the risk factors that caused the MSD in the first place.

A. Issues Of Causation

1. Multifactoral Causation and Exacerbation by Extrinsic Risk Factors at Work

MSDs usually result from exposure to multiple risk factors (Putz-Anderson, 1988; Kourinka and Fourcier, 1995, Ex. 26– 432; Bernard and Fine, 1997, Ex. 26–1), with the possible exception of vibration-related disorders, which are discussed in Section D. The present state of knowledge does not allow a clear determination of whether these multiple risk factors act additively or synergistically (*i.e.*, in a true, multiplicative interaction) within the workplace, although some studies suggest the latter (*e.g.*, Silverstein, Fine, and Armstrong, 1986, 1987, Exs. 26–1404 and 26–34). The combination of this multifactoral causation, lack of knowledge about interaction, and the unavoidable difficulty of studying risk factors in isolation makes it difficult to determine a numerical limit for a given type of biomechanical exposure.

A more practical approach, accepting the intricate interplay of risk factors in MSD causation, may be to simultaneously assess all the risk factors in a given workplace. Punnett (1998) has demonstrated the effectiveness of predicting MSD prevalence using an exposure index that combines assessment of multiple risk factors: work pace, grip force, postural stressors, contact (compressive) stress, vibration, and machine-pacing of work. This research found that the prevalence of MSDs (whether defined by symptom reports or physical examination) increased markedly as the number of risk factors contributing to the index increased. The obvious corollary is that multifactoral interventions will reduce MSD incidence more effectively than interventions targeting only a single risk factor or a small subset of the risk factors actually present in the workplace.

2. Multifactoral Etiology and Other Contributions to MSD Causation and Exacerbation

The concept of multifactoral etiology of MSDs can easily lead to confusion. Various literatures define the concept in at least three different ways, as follows:

• "Multifactoral etiology" means that MSDs generally result from simultaneous exposure to, and often synergy among, several different risk factors—*e.g.*, high force

requirements and awkward postures. (This is the meaning of "multifactoral" in Section A.2.a above.)

• "Multifactoral etiology" means that MSDs often result from exposure to and interplay between both work and nonwork risk factors, although work factors are the greater influence in most cases (see Section A.2.b below).

• "Multifactoral etiology" means that MSD incidence and severity are affected by personal characteristics (physiological susceptibility and repair capacity, anthropometry, psychological characteristics, level of fitness, etc.) and underlying or preexisting disease (see Section A.2.b.ii below).

This Health Effects Section primarily uses the first of these definitions, which focuses on the contribution of multiple risk factors in the workplace to MSD etiology. Because the other two definitions can complicate the establishment of worksite MSD causation, the contribution of non-work exposures, personal (intrinsic) factors, and underlying or preexisting disease are briefly addressed here. Other parts of the Health Effects Section address issues of work-relatedness in detail, by specific body location, and also discusses personal factors where appropriate.

a. Non-Work-Related Risk Factors. The risk factors presented in Section B are not encountered solely in the work environment. Non-work risk factors obviously may contribute to disease causation, but they are as likely to exacerbate existing or work-related disease as to cause new disorders. Most non-work activities are not performed with the duration or intensity, or under the time constraints characteristic of occupational exposures. In addition, certain industries, such as meatpacking (OSHA, 1990, Ex. 26-3), demonstrate disease clusters and rates of disease that are substantially above population background rates and rates found in other industries. Franklin et al. (1991, Ex. 26-948) reviewed Washington State workers' compensation claims from 1984 to 1988. These investigators found that, compared to industry-wide carpal tunnel syndrome (CTS) incidence rates, oyster and crab packers demonstrated a relative risk (RR) of 14.8 (95% CI: 11.2–19.5) and the meat and poultry industries had an RR of 13.8 (95% CI: 11.6-16.4). The recent NAS report (National Academy of Sciences, 1998, Ex. 26-37) concludes, "There is a higher incidence of reported pain, injury, loss of work, and disability among individuals who are employed in occupations where there is a high level of exposure to physical loading than for those employed in occupations with lower levels of exposure" (p. 23). The existence of these elevated rates, despite the random variety of non-work risk factors experienced by employees in all industries, suggests the primacy of workplace risks in MSD causation.

MSD genesis represents a complex combination (and possibly interaction) of exposures to work and non-work risk factors, modified by the individual's ability to tolerate physical job stress. It is not the intent of this document to attribute sole causation to the workplace, but to establish work-relatedness. Non-work exposures certainly contribute to disease, but OSHA's mandate to create a safe and healthy workplace does not require that the only diseases to be controlled are those caused solely by work. Since the goal of the Health Effects Section is the clarification of workplace risk factors involved in MSD causation or exacerbation, the epidemiological studies cited generally represent research carried out in occupational settings.

b. Personal Factors and Underlying Disease. The third meaning of "multifactoral," which includes personal factors and pre-existing disease, is also generally beyond the scope

65866

of this document. Again, these factors are irrefutably implicated in MSD development and recovery, as factors that modify the body's response to external risk factors and its ability to recover from insult. But their presence in the equation of etiology does not remove the primary necessity to identify and control external, workplace-based risk factors.

Reparative Capacity of Individuals. The physiological effects of the risk factors and modifiers presented in Section D are themselves modified by the worker's individual capacity to accept and repair the damage caused. This capacity may be likened to the ability of the body to process a chemical exposure. Depending on the body's defenses, a given atmospheric concentration of toxin will result in cells and tissues receiving a particular dose of the toxin. Over time, this dose, modified by the body's capacity to detoxify and/or clear the substance and its metabolites, will result in a measurable body burden.

Although the analogy is simplistic, and other disease mechanisms are probable, it is possible to visualize certain effects of biomechanical risk factors through this model. An exposure to a biomechanical risk factor of given intensity, duration, and temporal profile can result in an internal "dose" that makes demands on the body's reparative capacity for "detoxification" of the dose. The cumulative trauma model suggests that the resultant "body burden" may be seen as partly the result of exposure and repair capacity. Armstrong et al. (1993) proposed a model (called a "cascade" model) of this process that also incorporates a staged series of challenges to the body. The body's response to a particular biomechanical "dose" can itself generate new physiological or anatomical stressors; the effectiveness of the body's response to these new stressors also depends partly on individual capacity. Likewise, pre-existing or underlying disease can also compromise reparative capacity as well as predisposing tissues to further injury.

The components of individual reparative capacity include:

• Genetic factors. These include basic inherited characteristics of the individual, such as body dimensions (anthropometry), physiological variables, and gender. Genetically based personal differences include variation in bone length and tendon attachment points (which affect the mechanical advantage of a muscle in a given posture), muscle mass and distribution of fiber types, laxity of ligaments, intervertebral disk cross-sectional area and nucleus fluidity, tendon size, and carpal tunnel size (Radwin and Lavender, NRC 1998, Ex. 26–37).

Gender may be seen partly as representing anatomical and physiological differences among workers (see summary in Faucett and Werner, 1998, Ex. 26–425). Women's anthropometry may not fit many jobs designed originally for the average male. It is important to understand, however, that gender is also a surrogate for a large complex of social and economic differences among workers, as well a differences in exposure between males and females. Many of these differences influence patterns of disease and recovery (Messing, Chatigny, and Courville, 1998a, Ex. 26– 566; Messing *et al.*, 1998b, Ex. 26–300).

• Acquired characteristics. Acquired characteristics include physical conditioning, previous or concurrent disease status, and the effects of aging. The aging process is strongly influenced by both genetic and acquired characteristics. In any case, OSHA's mandate to assure a safe and healthy workplace is not limited to workers below an arbitrary age threshold but encompasses workers of all ages. Acquired characteristics can modify some genetically based characteristics. For example, type and intensity of exercise can alter muscle mass and fiber type distribution. Likewise, a worker's level of skill and work habits can substantially affect the impact of biomechanical stressors on body tissues.

It is important to recognize that the effects of risk factors and modifiers found in the work environment are modified at the individual level by these personal factors. However, the primary purpose of job analysis and workplace interventions is to make work safe for as many workers as possible. Hence, this document considers the measurement, characterization, and reduction of work environment risks and modifiers to be the most important objective of the ergonomics program rule.

Work Techniques and Skill Level. Personal factors also include work technique and skill level. In some situations, the predominant factors influencing MSDs are individual anatomy, work style, posture, and technique. For example, the well-recognized upper extremity disorders of sign language interpreters (Feuerstein and Fitzgerald, 1992, Ex. 26–1284), or the hand problems of musicians (Amadio and Russotti, 1990, Ex. 26–925; Fry, 1986, Ex. 26–850), are usually addressed on an individual (intrinsic) basis, because either no tool is involved, or the potential for tool modification is limited.

Other situations clearly preclude addressing problems on an individual basis. For example, the vascular and neurologic problems produced by hand-arm vibration occur with such high attack rates and predictability that an effective control strategy necessarily addresses the tool and extrinsic exposure rather than individual susceptibility (Pyykko 1986, Ex. 26–662). In some industries, such as meatpacking, hand and wrist problems have been so prevalent and associated so strongly with particular tasks that identifying cause in a work process is unambiguous (Schottland *et al.*, 1991, Ex. 26–1001; Masear, Hayes, and Hyde, 1986, Ex. 26–983).

In still other settings, the multi-dimensional pattern of personalized risk factors, non-work risk factors, and external, work-related risk factors complicates etiology identification. As with other chronic and sub-chronic diseases, it may be difficult, and sometimes impossible, to differentiate between underlying morbidity and causative, exacerbating, or even disabling features (stressors) in the external environment.

3. Medical and Diagnostic Issues

The development of an ergonomics standard for U.S. workplaces poses specific challenges for disease identification. The relationship between MSDs and exposure to even well-recognized risk factors, such as heavy repetitive lifting and hand-arm vibration, poses different sets of challenges for the recognition of exposures and their control than has been the case for many more traditional workplace exposures and disorders. The inhalation of asbestos fibers, for example, has well-defined and accepted endpoints, such as lung cancer and mesothelioma, and intermediate health effects at the tissue or cellular level are less important objects of dust control. Formaldehyde and other irritants have immediate and recognizable effects on mucosa, so that overexposure is often obvious, and the parameters of acute effects and detection thresholds all fall within a limited range of measurements. Physical hazards such as noise and radiation are highly organ-specific or have universally accepted risk profiles. For such hazards, exposure assessment does not require significant attention to individual work factors or personal factors, or there may be a consensus test for disease (as for noise).

For MSDs, on the other hand, microanatomic injury and repair is often sub-clinical and generally invisible to clinical testing or surveillance measures. Although, the object of much active research, the relationship between subthreshold injury and the onset of recognized clinical disorders is imprecisely understood. Because of regional and individual differences in diagnosis and treatment, disease recognition depends on professional practice, diagnosis, and treatment patterns.

4. References

1. Amadio, P.C., Russoti, G.M. (1990). Evaluation and treatment of hand and wrist disorders in musicians. Hand Clinics, 6:405–416.

2. Armstrong, T.J., Buckle, P., Fine, L.J., Hagberg, M., Jonsson, B., Kilbom, A., Kuorinka, I.A.A., Silverstein, B.A., Sjogaard, G., Viikari-Juntura, E.R.A. (1993). A conceptual model for work-related neck and upper-limb musculoskeletal disorders. Scandinavian Journal of Work, Environment and Health, 19:73–84.

3. Bernard, B., Fine, L., eds. (1997). Musculoskeletal Disorders and Workplace Factors. Cincinnati, OH: U.S. Department of Health and Human Services, Public Health Service, Centers for Disease Control, National Institute for Occupational Safety and Health. DHHS (NIOSH) Publication ##97–141.

4. Bovenzi, M., Petronio, L., Di Marino, F. (1980). Epidemiological survey of shipyard workers exposed to hand-arm vibration. International Archive of Occupational Environmental Health, 46:251–266.

5. Faucett, J., Werner, R.A. (1998). Non-Biomechanical Factors Potentially Affecting Musculoskeletal Disorders. In: National Academy of Sciences. Work-Related Musculoskeletal Disorders: The Research Base. Washington, DC: National Academy Press.

6. Feuerstein, M., Fitzgerald, T. (1992). Biomechanical factors affecting upper extremity cumulative trauma disorders in sign language interpreters. Journal of Occupational Medicine, 34:257–264.

7. Franklin, G.M., Haug, J., Heyer, N., Checkoway, H., Peck, N. (1991). Occupational carpal tunnel syndrome in Washington State, 1984–1988. American Journal of Public Health, 81(6):741–746.

8. Fry, H.J.H. (1986). Overuse syndrome of the upper limb in musicians. Medical Journal of Australia, 144:182–185.

9. General Accounting Office (1997). Worker Protection: Private Sector Ergonomics Programs Yield Positive Results. GAO/HEHS Publication #97–163.

10. Kourinka, I., Forcier, L., eds. (1995). Work Related Musculoskeletal Disorders (WMSDs): A Reference Book for Prevention. London: Taylor and Francis.

11. Krause., N., Lynch, J., Kaplan, G.A., *et al.* (1997). Predictors of disability retirement. Scandinavian Journal of Work, Environment and Health, 23:403–413.

12. Masear, V.R., Hayes, J.M., Hyde, A.G. (1986). An industrial cause of carpal tunnel syndrome. Journal of Hand Surgery, 11A:222–227.

13. Messing, K., Chatigny, C., Courville, J. (1998a). "Light" and "Heavy" work in the housekeeping service of a hospital. Applied Ergonomics, 29(6):451–459.

14. Messing, K., Tissot, F., Saurel-Cubizolles, M.J., Kaminski, M., Bourgine, M. (1998b). Sex as a variable can be a surrogate for some working conditions: factors associated with sickness absence. Journal of Occupational and Environmental Medicine, 40(3), 250– 260.

15. National Academy of Sciences (1998). Work-Related Musculoskeletal Disorders: A Review of the Evidence. Washington, DC: National Academy Press.

16. Occupational Safety and Health Administration (1990). Ergonomics Program Guidelines for Meatpacking Plants. U.S. Department of Labor. OSHA Publication #3123.

17. Punnett, L. (1998). Ergonomic stressors and upper extremity disorders in vehicle manufacturing: cross sectional exposure-

response trends. Occupational and Environmental Medicine, 55:414–420.

18. Putz-Anderson, V., ed. (1988). Cumulative Trauma Disorders: A Manual for Musculoskeletal Diseases of the Upper Limbs. New York: Taylor and Francis.

19. Pyykko, I. (1986). Clinical aspects of the hand-arm vibration syndrome: a review. Scandinavian Journal of Work, Environment and Health, 12:439–447.

20. Radwin, R.G., Lavender, S.A. (1998). Work Factors, Personal Factors, and Internal Loads: Biomechanics of Work Stressors. In: National Academy of Sciences. Work-Related Musculoskeletal Disorders: The Research Base. Washington, DC: National Academy Press.

21. Schottland, J.R., Kirschberg, G.J., Fillingim, R., Davis, V.P., Hogg, F. (1991). Median nerve latencies in poultry processing workers: an approach to resolving the role of industrial "cumulative trauma" in the development of carpal tunnel syndrome. Journal of Occupational Medicine, 33:627–631.

22. Silverstein, B.A., Fine, L.J., Armstrong, T.J. (1986). Hand wrist cumulative trauma disorders in industry. British Journal of Industrial Medicine, 43:779–784.

23. Silverstein, B.A., Fine, L.J., Armstrong, T.J. (1987). Occupational factors and the carpal tunnel syndrome. American Journal of Industrial Medicine, 11:343–358.

24. Tuomi, K., ed. (1997). Eleven-year follow-up of aging workers. Scandinavian Journal of Work, Environment and Health, 23 (Supplement 1):1–71.

25. Webster, B.S., Snook, S.H. (1994). The cost of compensable upper extremity cumulative trauma disorders. Journal of Occupational Medicine, 36:713–727.

26. World Health Organization (1985). Identification and Control of Work-Related Diseases. Report Series 714. Geneva, Switzerland, World Health Organization.

B. Biomechanical Risk Factors and Modifiers

1. Overview

This section has two purposes:

• To present a framework for and classification of major observable and quantifiable workplace risk factors for neuromuscular and musculoskeletal disorders (MSDs).

• To define and explain these risk factors and to briefly explore possible mechanisms by which exposure to these stressors could cause MSDs.

The section begins with a summary exploration of the issues involved in establishing a causal relationship between aspects of the work environment/process and musculoskeletal disorders (Section B.1). It then presents the classification scheme used in the section, with brief reference to possible mechanisms of effect. Sections B.2 and B.3 present current knowledge of the basic physical risk factors and modifying factors identified by epidemiological and laboratory research.

a. Epidemiological Criteria for Establishing Causation. Good epidemiology requires accurate and consistent identification and quantification of both exposure and outcome. In the rapidly evolving fields of research relevant to MSD etiology, there are still problems with measurement, quantification, and even recognition of particular risks and disease outcomes. However, the research referenced in this document demonstrates substantial agreement over a wide range of research methodologies concerning the causal association between a set of commonly recognized stressors and MSD outcomes.

The risk factors discussed in this section have been shown to cause or contribute to MSDs, in accordance with generally accepted criteria for assessing a cause-effect relationship. The following list of such criteria (based on Hill, 1965, Ex. 26–376; Hennekens, Buring, and Mayrent, 1987, Ex. 26–428; Bernard and Fine, 1997, Ex. 26–1; Rothman and Greenland, 1998, Ex. 26–870) is not exhaustive but represents consensus in the field of epidemiology. Note that, with the exception of temporality, none of these criteria is a necessary or sufficient basis for determining causality: the absence of any criterion other than temporality in a study does not necessarily invalidate a causal hypothesis. But the presence of each factor, while not proving causality, does strengthen that hypothesis. Any given study may not satisfy each criterion, but the cumulative burden of evidence, from the many studies cited in this document, strongly argues for a causal relationship between the risk factors presented in this section and MSDs. These criteria are:

• The strength of the association. The larger the association, the less likely is an interpretation invoking undetected bias or unmeasured confounders. If bias or confounding are operative, they would have to be of a larger magnitude to explain the size of the association, making it less likely that the study would have overlooked them.

• Biological plausibility. Knowledge of a known or understandable proposed mechanism aids determination of causality.

• Consistency with other research. Similar results from independent studies, especially with different measurement techniques, strengthen a causality hypothesis.

• Temporality or appropriate time sequence. The proposed exposure (the risk factor) should be present prior to the proposed effect or outcome (here, indicators of MSDs).

• Dose-response relationship (biologic gradient). If higher levels of exposure are associated with higher levels of outcome, this can indicate causality. However, a causal relationship may exist but be hidden by a non-linear doseresponse relationship. The presence of a dose-response relationship can also indicate a confounder with its own biologic gradient.

A sixth criterion, specificity of association, is often added to this list. This term refers to the degree to which a particular outcome is always associated with a particular risk factor. Because of the overwhelming evidence for multifactoral causation of MSDs, the specificity of association is low for most risk factors and musculoskeletal outcomes (Kourinka and Forcier, 1995, Ex. 26–432). Thus, this criterion is generally not useful in assessing causality in MSD etiology (with the possible exception of the specific association of vibration exposure with neurovascular disorders in the hands). In general, a specific risk factor can be associated with a number of different outcomes.

b. Classification of Risk Factors and Modifiers. As much as possible, the risk factor classification employed in this document uses the definitions and concepts defined by NIOSH in the publication, "Musculoskeletal Disorders and Workplace Factors" (Bernard and Fine, 1997, Ex. 26-1), combined with definitions and concepts developed in the draft ANSI ergonomics standard, Z-365 (1998, Ex. 26-1264). This discussion separates the risk factors into two basic families of concepts: basic risk factors and modifiers. The basic risk factors presented here are the aspects of work that most researchers agree cause or exacerbate MSDs. The modifiers are characteristics of a specific exposure to a risk factor that may affect the level or type of strain produced within tissues. Although there is a growing body of evidence linking psychosocial and work organization factors with the development of MSDs, those factors are not addressed here (other than the obvious impact of work organization on work pace). The following sections focus on the biomechanical or physical risk factors:

Basic Biomechanical Risk Factors (Section B.2):

–Force

- -Awkward Postures
- —Static Postures
- —Repetition
- -Dynamic Factors
- -Compression
- -Vibration
- Modifying Factors (Section B.3):
- -Intensity
- -Duration
- -Temporal Profile

—Cold Temperatures

Other classification systems are possible and valid. For instance, Kourinka and Forcier (1995, Ex. 26–432) present a broader system that links force, repetition, and duration as components of "musculoskeletal load." Radwin and Lavender (in NAS, 1998, Ex. 26–37) and the ANSI draft standard Z–365 (1998, Ex. 26–1264) prefer to list repetition as a modifier or "characteristic property" rather than as a basic risk factor. The system used here represents one useful classification scheme; the component terms maintain essentially the same definition in any of the frameworks currently in use. Most importantly, these differences in classification are relatively trivial and do not affect the evidence showing that all of these factors are implicated in the etiology of work-related MSDs.

2. Basic Risk Factors

This section details the definitions, measurement issues, and some of the proposed effect mechanisms associated with basic biomechanical risk factors. No attempt is made to prioritize risk factors by importance, because the relative contribution of each stressor to MSDs depends on the particulars of the work environment and task structure, including the presence or absence of other risk factors. For instance, Radwin and Lavender (in NAS, 1998, Ex. 26-37) note that for a primarily static task, postural risks merit the closest attention in job analysis, while a dynamic manual material handling job requires more attention to dynamic stressors, such as range of motion, velocity, and acceleration of movement. Evidence for the relationship between these risk factors and MSDs is presented in detail in Section V.C of this preamble and the Appendices (Ex. 27-1). This section provides only cursory treatment of the mechanism of tissue injury attributable to these risk factors; Section V-C presents this aspect of MSD etiology in detail.

a. Force. Force is the mechanical effort required to carry out a movement or to prevent movement. Force may be exerted against a work piece or tool, or against gravity, to stabilize body segments. Force does not necessarily imply motion. The dynamic act of lifting a work piece and the static act of holding that work piece in position both require force, generated by muscles, transmitted through tendons, and exerted by body segments on the work piece. In determining the risk posed by force requirements of the task, it is useful to consider muscle force and output force of body segments separately.

Muscle Force. Muscle force is the actual mechanical effort exerted by the combined contraction of muscle fibers. The total force generated by any one muscle is a function of many factors, including the cross-sectional area of the muscle, the length of the muscle during contraction (*i.e.*, where the length range falls between full contraction and

full extension), and the degree of fatigue. Research generally characterizes muscle force by surrogate measures of muscle activity (e.g., amplitude of electromyographic [EMG] signals, generally expressed as a percentage of the amplitude measured at maximum voluntary contraction [MVC]). Because of the electrical activity associated with muscle contraction, muscle force is the most easily measured aspect of tissue involvement. But full characterization of potential tissue damage requires attention to all links in the pathway through which muscle force is transmitted to output force (Section 2.a). Thus, force requirements affect tension on tendons (which transmit muscle force to bones), shear force, friction, and irritation induced by lateral forces on tendons and tendon sheaths (as they are pressed against surrounding anatomical structures) and the strain at the insertion of tendons on bones.

Estimating muscle force from external characteristics of the task can be complicated compared to measuring muscle activity (such as taking EMG measurements with deep wire electrodes implanted directly in the muscle fibers of interest). First, many external job characteristics can affect muscle force requirements, and some of these characteristics may not be recognized in a job analysis. For example, Kourinka and Forcier (1995, Ex. 26–432) note several factors that affect muscle force required for a grip: presence of other risk factors (such as awkward postures required by grip type and handle size), the coefficient of friction of the work piece surface, whether gloves are required, and individual variations in technique.

Second, the lever arm (the distance from point of force application to the fulcrum—the joint center) for most muscles is generally much smaller than that of the external load (Radwin and Lavender, in NAS, 1998, Ex. 26–37). This means that muscle forces are usually several times greater than the external load. Thus, accurate modeling requires precise estimation or modeling of actual lever arm lengths.

Third, fatigue affects muscle fiber recruitment patterns within a single muscle, as well as recruitment (substitution) patterns of alternative muscles (Parnianpour *et al.*, 1988, Ex. 26–1150). When secondary muscles are recruited to assist a fatigued primary muscle, the recruited secondary muscles may be more vulnerable to injury due to less-advantageous lever arm length, smaller size, or less-than-optimal fiber length in the work posture (see Section 2.b).

Despite these difficulties, modeling approaches can often predict internal force requirements accurately. For instance, Marras and Granata (1997a, Ex. 26–1380) showed that measured pressures in the L5S1 intervertebral disk generally match values predicted by modeling. (Internal disk pressure is a result of forces exerted on the disk by muscles and gravity.)

Output Force. The force exerted by body parts to move or hold the work piece (often against gravity) is obviously a function of muscle force. However, the relationship is strongly affected by other variables, the most important being posture. Deviations from a so-called "neutral posture" (see Section 2.b) can dramatically reduce the amount of muscle force translated into output force. The "lost" force is generally seen in inefficient coupling of the contractile proteins in muscle fibers or in force exerted by muscles and tendons against adjacent anatomical structures as the force transmission changes direction. In addition, most holding and moving tasks involve input from several muscles, often working in opposition. Skilled, small-motor activities involve co-contraction of antagonist muscles to generate precisely graded movements, joint stabilization, or holding forces. Thus, substantial muscle activity can be associated

with very little net output force. In addition, these cocontractile forces act additively on the joint components (ligaments, cartilage, and bone). For the researcher, this has important implications. For example, measurements of the weight of a work piece or the finger forces necessary to move a computer mouse may substantially underestimate the potential damage to the muscles, tendons, joints and other soft tissues involved.

Guidelines for manual materials handling (*e.g.*, Snook and Ciriello, 1991, Ex. 26–1008; NIOSH, 1981, 1994, Exs. 26–393 and 26–572) clearly note that the weight of the load, in isolation, is not a sufficient measure of musculoskeletal stress.

b. Awkward Postures. This risk factor is generally conceptualized as postures deviated from a neutral position. In this document, "posture" means the angle between two adjacent body segments. A so-called "neutral posture" angle can be determined for each joint. This term seems to suggest the resting position of the joint, but it actually encompasses two biomechanical criteria necessary for optimal development of muscle force:

• The biomechanical relationship of the two body segments that presents the largest lever arm upon which the muscle force acts.

• The length of the muscle that allows it to develop the greatest force most rapidly. For most muscles, the physiological and physical relationships between the two contractile proteins, known as the length-tension and the length-velocity relationships, mean that maximum force and speed of contraction can be developed when the muscle is in a position between greatest extension and greatest contraction.

However, the term "non-neutral posture" should only be seen as a first approximation of a stressful, awkward posture, for several reasons. First, neutral posture is generally defined in terms of muscle length, although joint angles have implications for other tissues: what is optimal for one tissue may not be the optimal joint angle for another. For example, a roughly 90-degree elbow angle satisfies both criteria above for optimal biceps activity. But that posture may stretch the ulnar nerve against the elbow, suggesting that a more open elbow angle is necessary for optimal nerve function and safety.

Second, most body exertions involve more than one muscle, each of which may be in optimal biomechanical and length relationship at a different joint angle. Third, the body can adopt postures that are not necessarily the optimal biomechanical or length-tension relationships for muscles, but that result in the lowest sum of muscle activation to stabilize body parts against gravity.

Fourth, non-neutral postures are sometimes defined in relation to their association with tissue damage, not to a biomechanically sub-optimal joint angle. For example, a 90-degree abduction of the upper arm may put some shoulder muscles (*e.g.*, the deltoids) in a relatively "neutral" posture, but can expose the brachioplexus to compressive forces from other muscles and anatomical structures. This posture can also entrap the tendon of the supraspinatus muscle between the acromion and the head of the humerus (Hagberg, 1984, Ex. 26–1271). To fully characterize the degree to which a posture is "awkward," it is necessary to take an integrated overview of the tissues involved, defining which muscles and other tissues are involved in the position and what the implications are for tissue damage.

With these concerns in mind, Kourinka and Forcier (1995, Ex. 26–432) separate the term "awkward postures" into

three concepts, which may characterize a particular posture in combination or alone:

• Extreme postures. This term is used in the NIOSH review of epidemiological evidence (Bernard and Fine, 1997, Ex. 26–1). Extreme postures are joint positions close to the ends of the range of motion. They require more support, either by passive tissues (*e.g.*, ligaments and passive elements of the muscles) or increased muscle force. These positions may also exert compressive forces on blood vessels and/or nerves. Note, however, that some joints, such as the knee, are designed to be used close to the range-of-motion extremes.

• Non-extreme postures that expose the joint to loading from gravitational forces, requiring increased forces from muscles and/or load on other tissues. For instance, holding the arm at 90 degrees to the body does not represent an extreme posture in terms of muscle length. But the position allows gravitational forces to exert a pull requiring roughly 10% of maximal strength from the associated muscles (Takala and Viikari-Juntura, 1991, Ex. 26–1014).

• Non-extreme postures that change musculoskeletal geometry, increasing loading on tissues or reducing the tolerance of these tissues. This third factor includes the reduction in available lever arm for muscles, described above. An example of increased loading is provided by experiments (Smith, Sonstegard, and Anderson, 1977, Ex. 26–1006) demonstrating that even non-extreme wrist flexion can press the finger flexor tendons against the median nerve. Experiments by Adams *et al.* (1980, Ex. 26–701) indicate that combined flexion and twisting or bending of the spine reduces tissue tolerance of the intervertebral disks, predisposing them to rupture.

c. Static Postures. Static postures—postures held over a period of time to resist the force of gravity or to stabilize a work piece—are particularly stressful to the musculoskeletal system. More precisely, static postures are usually defined as requiring isometric muscle forceexertion without accompanying movement. Even with some movement, if the joint does not return to a neutral position and continual muscle force is required, the effect can be the same as a non-moving posture. Since blood vessels generally pass through the muscles they supply, static contraction of the muscle can reduce blood flow by as much as 90%. The consequent reduction in oxygen and nutrient supply and waste product clearance results in more rapid onset of fatigue and may predispose muscles and other tissues to injury. The increased intramuscular pressure exerted on neural tissue may result in chronic decrement in nerve function. The viscoelastic ligament and tendon tissues can exhibit "creep" over time, possibly reaching failure thresholds beyond which they are unable to regain resting length.

d. Repetition. Appendix I lists repetition as a basic risk factor. This section follows that categorization. However, repetition can have characteristics of both a basic risk factor and a modifier (the ANSI draft standard, Z–365, 1998, Ex. 26–1264, gives repetition modifier or "characteristic property" status). High repetition may act as a modifying factor, exacerbating the basic risk factors of force and posture. But high repetition also may have its own tissue effects (combined with the dynamic factors described in Section 2.e). For example, increased friction-induced irritation of finger flexor and extensor tendons in their sheaths can result in tendinitis and lead to increased pressure in the carpal canal. A moderate level of repetition can be seen as protective, since it can increase muscle strength and flexibility (this is the concept behind exercise).

It can also assist blood flow through muscles, thus relieving the stressful nature of static muscle contractions. Ideal work cycles keep overall repetition rates in a middle zone between the injurious extremes of static contraction and excessive repetition.

e. Dynamic Factors (Motion). Motion of body segments consists of both linear motion and rotational motion around a joint. Present research addresses the effects of kinematic measures of posture: both angular and linear velocity (speed of motion) and acceleration (rate at which velocity increases or decreases). It is possible that, to a degree, measured acceleration and velocity are surrogates for increased force and postural risk factors. For example, Marras and Granata (1995, 1997b Exs. 26-1383 and 26-169) find that increased velocity and acceleration in trunk lateral bending and twisting result in measurable increases in both compressive and shear forces experienced by the intervertebral disks. But dynamic factors themselves may result in increased tendon travel and irritation. Viscoelastic soft tissues, such as tendons, spinal discs, and ligaments, have a fixed, intrinsic capacity to regain resting dimensions after stretching. Brief movement cycles may involve peak accelerations that can exceed tissue elasticity limits during an otherwise moderate task. The biodynamic literature suggests that, even in tasks performed for a short time, the acceleration and velocity of movements may pose risks that would not be predicted by the muscle forces or joint angles alone.

f. Compression. Compression of tissues can result from exposure that is external or internal to the body. Depending on the tissue compressed, the effects are manifested in quite different ways (see Section V–D of this preamble).

External Compression. Moderately sharp edges, such as tool handles, workbench edges, machine corners, and even poorly designed seating, concentrate forces on a small area of the anatomy, resulting in high, localized pressure. This pressure can compress nerves, vessels, and other soft tissues, resulting in tissue-specific damage (*e.g.*, degraded nerve transmission, reduced blood flow, and mechanical damage to tendons and/or tendon sheaths). These changes may themselves result in disease or predispose other tissues to damage.

The most common sites for compression MSDs are in the hands and wrists. Since natural selection has resulted in well-developed, padded gripping areas on the hands (in particular, finger pads and the thenar and hypothenar pads on the palm), injury is most often seen outside these areas: the sides of the fingers, the palm, and the ventral side of the wrist. For instance, the prolonged use of scissors can cause nerve damage on the sides of the fingers. Compression MSDs have also been identified in the forearm, elbow, and shoulder.

Internal Compression. Nerves, vessels, and other soft tissues may be internally compressed under conditions of high-force exertions, awkward postures, static postures, and/ or high velocity or acceleration of movement. For example, strong abduction or extension of the upper arm, as well as awkward postures of the neck, can compress parts of the brachioplexus under the scalene muscles and other anatomical structures. This compression can result in nerve and/or blood vessel damage or in eventual damage to the tissues served by these nerves and vessels.

There are other sources of internal compression, also the secondary result of exposure to other risk factors noted in this document. Examples include:

• Intramuscular pressure developed during forceful contraction. (This is the main mechanism resulting in

65872

compression of blood vessels internal to the muscles during static contraction).

• Pressure due to reparative swelling of tissues injured in work processes. (For example, the inflammatory swelling of flexor tendon synovial sheaths, in response to friction and irritation, can increase pressure in the carpal tunnel and compress the median nerve.)

g. Vibration. Vibration is normally divided into two categories:

• Segmental vibration or vibration transmitted through the hands. Segmental vibration appears to damage both the small, unmyelinated nerve fibers and the small blood vessels in the fingers, resulting in two specific diseases: vibrationinduced white finger (VWF) and vibratory neuropathy. Together, these are called the hand-arm vibration syndrome (see below). Segmental vibration has also been implicated in carpal tunnel syndrome.

• Whole-body vibration, or vibration transmitted through the lower extremities and/or the back. Whole-body vibration is implicated in low back disorders and a host of less wellunderstood symptoms.

Recent research suggests that vibration should be further subdivided into two types:

• Harmonic or oscillatory vibration (due to a constant driving source, such as a grinding wheel or holding a powered tool such as an electric drill)

• Impact vibration (due to single impact, such as hammering a nail)

• Percussive vibration (bursts of separable impacts, such as those produced by a pneumatic riveting tool or a jackhammer)

It is possible that the thresholds for effects of these three types of vibration are quite different, with impact and percussive vibration having physiological effects at much lower measured exposure times.

Three classes of effect due to vibration are discussed in Section V–D and the Appendices (Ex. 27–1):

• Vascular damage, leading to premature vasoconstriction and insufficient circulation in the fingers. These effects give rise to the original name for occupationally induced Raynaud's syndrome: vibration-induced white finger (VWF). In 1987, a consensus panel, meeting in Stockholm, coined the term hand-arm vibration syndrome (HAVS) to give equal weighting to neurological symptoms (Gemne *et al.*, 1987, Ex. 26–624).

• Neurological effects. These effects involve damage to both the median nerve and to the small, unmyelinated nerve fibers in the fingers.

• Musculoskeletal effects. Kourinka and Forcier (1995, Ex. 26–432) list a number of possible effects in this category, including impaired muscle strength and osteoarthrosis of some upper extremity joints.

Finally, some research suggests that vibration received aurally (*i.e.*, noise) can, itself, result in increased static muscle loading (Kjellberg, Sköldström, and Tesaiz, 1991, Ex. 26–432).

3. Modifying Factors

This section elaborates on the definitions and measurement issues associated with the classification of modifying factors presented in Section B.1. Evidence for the relationship between these modifying factors and MSDs is presented in Section C. The following measures are not risk factors in themselves; rather, they modify the effects of the basic risk factors. To fully characterize exposure, investigators measure both the basic risk factors and the relevant modifiers.

a. Intensity or Magnitude. Intensity or magnitude is a measure of the strength of each risk factor: how much force, how deviated the posture, how great the velocity or acceleration of motion, how much pressure due to compression, how great the acceleration level of vibration, etc.

b. Duration. Duration is the measure of how long the risk factor was experienced. This is a task-specific measure and is generally combined with a comprehensive, job-specific characterization of the temporal profile of the exposure (Section 3.c). Frequency and duration are related, *i.e.*, the more frequently a task is performed, the greater the duration of exposure.

c. Temporal Profile (Recovery Time and Pattern of *Exposure*). The combined effects of the basic risk factors, modified by intensity and duration, tax the recovery and repair capacities of the body. Recovery capacity is strongly related to the time available for tissue repair. Thus, accurate exposure assessment takes into account the way that risk factors vary over time. Excessive metabolic load and inadequate rest schedules deprive the body of recovery time to accomplish repair on strained tissues. The pattern of exposure can be as important as total magnitude or cumulative exposure. For instance, a cumulative exposure duration of 4 hours, spread over two 8-hour work days, can be associated with substantially different health effects than a single, one-time exposure of 4 hours. Kourinka and Forcier (1995, Ex. 26-432) note that assessment of temporal profile would include:

• Task variation over a given time period (hour, day, week)

• Characteristics of the duty cycle: the proportion of the task in which stressors are high, compared to when they are low

• Schedule of micropauses (of a few seconds) every few minutes

- · Distribution of formal rest breaks
- Shift and overtime schedules

d. Cold Temperatures. Cold is a well-established exacerbating factor in the development of vibration-related disease. In addition to aggravating pre-existing disease and injury, cold environments compromise muscle efficiency. Cold-related injuries to the hands result in several vascular and neurological disorders. Perhaps the most common effect of cold is its ability to reduce cutaneous sensory sensitivity and thus compromise manual dexterity. Workers with colddesensitized fingers may grasp loads with more force than necessary, due to reduced sensory feedback, thus exposing muscles, soft tissues, and joints to increased tensile and compressive forces.

4. References

• Adams, M.A., Hutton, W.C., Stott, J.R.R. (1980). The resistance to flexion of the lumbar intervertebral joint. Spine, 5(3):245–253.

• American National Standards Institute. (1998). ANSI Z-365 Control of Work-Related Cumulative Trauma Disorders (Draft). New York: ANSI.

• Bernard, B., Fine, L., eds. (1997). Musculoskeletal Disorders and Workplace Factors. Cincinnati, OH: U.S. Department of Health and Human Services, Public Health Service, Centers for Disease Control, National Institute for Occupational Safety and Health. DHHS (NIOSH) Publication #97–141. • Gemne, G., Pyykko, I., Taylor, W., Pelmear, P. (1987). The Stockholm Workshop scale for the classification of cold-induced Raynaud's phenomenon in the hand-arm vibration syndrome (revision of the Taylor-Pelmear scale). Scandinavian Journal of Work, Environment and Health, 13:275–278.

• Hagberg, M. (1984). Occupational musculoskeletal stress and disorders of the neck and shoulder: a review of possible pathophysiology. International Archives of Occupational and Environmental Health, 53(3):269–278.

• Hagberg, M., Morgenstern, J., Kelsh, M. (1992). Impact of occupations and job tasks on the prevalence of carpal tunnel syndrome: a review. Scandinavian Journal of Work, Environment and Health, 12:337–345.

• Hennekens, C.H., Buring, J.E., Mayrent, S.L. (1987). Epidemiology in Medicine. Boston: Little, Brown.

• Hill, A.B. (1965). The environment and disease; association or causation? Proceedings of the Royal Society of Medicine, 58:295–300.

• Kjellberg, A., Sköldström, B., Tesaiz, M. (1991). Equal EMG Response Levels to a 100 and 1000 Hz Tone. In Proceedings of Internoise, pp. 847–850.

• Kourinka, I., Forcier, L., eds. (1995). Work Related Musculoskeletal Disorders (WMSDs): A Reference Book for Prevention. London: Taylor and Francis.

• Marras, W.S., Granata, K.P. (1995). A biomechanical assessment and model of axial twisting in the thoracolumbar spine. Spine, 20:1440–1451.

• Marras, W.S., Granata, K.P. (1997a). The development of an EMG-assisted model to assess spine loading during whole-body freedynamic lifting. Journal of Electromyography and Kinesiology, 17(4):259–268.

• Marras, W.S., Granata, K.P. (1997b). Spine loading during trunk lateral bending motions. Journal of Biomechanics, 30:697–703.

• National Institute for Occupational Safety and Health (1981). Work Practices Guide for Manual Lifting. Cincinnati, OH: U.S. Department of Health and Human Services, Public Health Service, Centers for Disease Control, National Institute for Occupational Safety and Health. DHHS (NIOSH) publication #81–122.

• National Institute for Occupational Safety and Health (1994). Revised NIOSH Lifting Equation. Cincinnati, OH: U.S. Department of Health and Human Services, Public Health Service, Centers for Disease Control, National Institute for Occupational Safety and Health. DHHS (NIOSH) Publication #94–110.

• Parnianpour, M., Nordin, M., Kahanovitz, N., Frankel, V. (1988). The triaxial coupling of torque generation of trunk muscles during isometric exertions and the effect of fatiguing isoinertial movements on the motor output and movement patterns. Spine, 13:982–992.

 Radwin, R.G., Lavender, S.A. (1998). Work Factors, Personal Factors, and Internal Loads: Biomechanics of Work Stressors. In National Academy of Sciences. Work-Related Musculoskeletal Disorders: The Research Base. Washington, DC: National Academy Press.

• Rothman, K.J., Greenland, S. (1998). Modern Epidemiology. Philadelphia: Lippincott-Raven.

• Smith, E.M., Sonstegard, D., Anderson, W. (1977). Carpal tunnel syndrome: contribution of the flexor tendons. Archives of Physical and Medical Rehabilitation, 58:379–385.

• Snook, S.H., Ciriello, V.M. (1991). The design of manual handling tasks: revised tables of maximum acceptable weights and forces. Ergonomics, 34(9):1197–1214.

• Takala, E., Viikari-Juntura, E. (1991). Muscle force endurance and neck-shoulder symptoms of sedentary workers: an experimental study on bank cashiers with and without symptoms. Amsterdam, The Netherlands: Elsevier Science Publishers, B.V., pp. 123–132.

C. Evidence for the Role of Basic Risk Factors and Modifying Factors in the Etiology of MSDs

This section summarizes the extensive body of evidence for the involvement of workplace stressors in musculoskeletal disorder (MSD) causation. For each of the basic risk factors and modifying factors described in Section V–B, this section presents highlights from the relevant epidemiological, laboratory, and psychophysical studies, as well as a summary of the evidence. Section V–D and the Appendices (Ex. 27–1) explore this body of evidence in much greater detail.

1. Quality of the Evidence

The evidence from epidemiologic, laboratory, and psychophysical studies in the Health Effects Section supports a causal relationship between workplace stressors and MSD outcomes. The proposed mechanisms of effect, detailed in Section V–D of the preamble and in the Appendices (Ex. 27–1), support the biological plausibility of the link between stressors and disease—one of the five criteria useful in establishing causality (see Section B.1.a). These criteria require attention to population studies relating exposure and effect (epidemiology), to physiological measurements that show a plausible mechanism for disease causation or exacerbation (laboratory studies), and to subjective perceptions of fatigue and pain (psychophysical studies).

The epidemiological studies in this field have been criticized because they tend to feature cross-sectional research design and rely on worker self-reports. These studies may have an increased risk of common-instrument bias (if based on self-report) and present obstacles to determining causality, due to their inability to establish temporality. The NIOSH review discussed below (Bernard and Fine, 1997, Ex. 26-1) selected the studies with the best design and further weighted these studies' contributions to the review's conclusions by methodological quality. Still, some investigators feel that NIOSH was not exclusive enough in its selection of acceptable studies. (Note that although Gerr [1998, Ex. 26-426] makes this criticism in the NAS symposium [1998, Ex. 26-37], he also states that he doubts whether the exclusions he suggests would make a substantial difference in the overall conclusions NIOSH reaches about work-relatedness.) NIOSH notes that "The document represents a first step in assessing workrelatedness of MSDs.³

It is useful, however, to look more deeply at the criticisms of self-reported studies. Punnett (1998, Ex. 26-442) reviews the wide variety of studies that demonstrate the validity of self-report measures. These studies further suggest that common-instrument bias (the notion that a worker's perception of high exposure might lead him/her to report higher symptom status, or vice versa) may pose less of a problem than critics suppose. Punnett notes that a number of well-designed keyboard studies found differences between self-reported and observed keying times, but these differences were non-differential between cases and controls. Symptom status, in other words, did not bias overall reporting of exposure one way or the other. The NIOSH summary of epidemiological evidence for low-back MSDs (Bernard and Fine, 1997, Ex. 26-1) does not support the assumption that self-reported bias inflates associations. Of the 13 studies (out of 18 reviewed) with a positive relationship between work-related lifting and forceful movements, those relying on objective measures of exposure showed higher odds ratios (ORs) (2.2-11) than those relying on subjective measures (1.2-5.2).

Likewise, looking at objectively measured as opposed to self-reported MSD outcomes, self-reported symptoms do correlate with objectively measured disease. Bernard *et al.* (1993, Ex. 26–439), for example, found that when compared to non-cases for increased median nerve latency, subjects defined as CTS cases on the basis of self-reported symptoms showed an OR of 42.5 (with a wide 95% CI: 1.61–1122, due to small sample size).

Although other types of bias are difficult to detect in crosssectional studies, when they occur they are likely to underestimate rather than overestimate the relationship between exposure to stressors and disease. For instance, the "healthy worker" bias, the preferential departure of symptomatic workers from high-exposure jobs, artificially lowers the disease prevalence in these jobs, reducing the calculated association of stressor exposure to MSD in analysis. The clear association noted by the NAS report (1998, Ex. 26-37) between MSDs and jobs with high physical load is thus derived despite the effect-reducing influence of the "healthy worker" bias. This example also demonstrates that a researcher can make plausible hypotheses about the direction of effect in some crosssectional studies. It is highly unlikely that workers experiencing MSD symptoms would preferentially transfer into jobs with higher physical exposure (which would artificially elevate epidemiological estimates of effect). It has, in fact, been shown that symptomatic workers do tend to leave jobs that have high levels of MSD risk (Punnett, 1998, Ex. 26-442). Silverstein et al. (1988, Ex. 26-1004), in a follow-up study at one of the plants examined in their earlier studies, found that those subjects in the high-force/ high-repetition exposure category who were symptomatic in the original study were no longer in that exposure category at the time of follow-up.

This section does not evaluate the growing body of intervention research relating reduction in the number and severity of MSDs to intentional reductions in exposures. However, the recent NIOSH study of MSDs and workplace factors (Bernard and Fine, 1997, Ex. 26-1) includes studies that demonstrate a reduction in disease as a result of interventions that reduce exposures. Goldenhar (1994, Ex. 26-126) and Smith, Karsh, and Moro (1998, Ex. 26-445) carried out reviews of the intervention literature. While noting the potential value of intervention research, both reviews note substantial deficits in research sample size and study design. Despite these drawbacks, Smith, Karsh, and Moro find evidence for the injury-reduction potential of redesigned hand tools, weight-handling devices (e.g., hoists, articulated arms), and other work station alterations, as well as exercise and training. The General Accounting Office study (1997, Ex. 26-5) of ergonomic program effectiveness (focusing on five case studies) found that successful programs were based on a core set of elements: management commitment and employee involvement, identification of problem jobs, development of solutions, training and

education, and medical management. Programs based on these elements showed reductions in injuries, illnesses, lost work days, and associated workers' compensation costs. Qualitative evidence from these case studies showed improvements in worker morale, productivity, and product quality.

Psychophysical experiments, explored in Appendix II, (Ex. 27–1) measure subjective responses of individuals performing various laboratory tasks designed to mimic real work procedures. The measures are self-reports of discomfort, fatigue, level of exertion, etc. These measures have been found to correlate well with objective measures of injury frequency in workplaces (Snook, Campanelli, and Hart, 1978, Ex. 26–35; Herrin, Jaraiedi, and Anderson, 1986, Ex. 26–961).

2. NIOSH Summary of the Epidemiological Evidence

The following sections present selected epidemiological evidence organized by risk factor. However, it is helpful first to look at a summary of this evidence, taken from the very thorough analysis carried out by NIOSH (Bernard and Fine, 1997, Ex. 26–1). NIOSH lists reasonable and consistent criteria for including studies in this summary. The Workshop Summary and Papers document from the recent NAS symposium on MSDs (National Academy of Sciences, 1998, Ex. 26–37) contains assessments of the NIOSH analysis by seven respected epidemiologists. This group noted the drawbacks to many of the studies included in the analysis:

• Difficulty in establishing causal direction from any one study.

• Variability in assessment measures (also a strength of the combined body of studies).

• Lack of information concerning disease prevalence in non-working populations.

• The common epidemiological problem of possible unmeasured factors contributing to the effects seen.

However, the group concluded that:

• The NIOSH criteria for study inclusion in the summary were, in general, adequate.

• The preponderance of evidence, particularly from studies with high exposure contrasts among study groups, supports the association between work-related stressors and MSD development.

• The demonstrated reduction of MSDs in workplaces where stressors were reduced also strongly supports this association.

Bernard and contributors (1997, Ex. 26–1) established a four-part classification system to characterize the strength of evidence for work-relatedness, examining the contribution of each risk factor to MSDs, categorized by body location (see Tables V–1 and V–2).

	NUMBER	RISK FACTOR						
MSD LOCATION OR DIAGNOSIS	OF STUDIES	FORCE	STATIC OR EXTREME POSTURES	REPETITION	VIBRATION (SEGMENTAL)	COMBINATION		
Neck and Neck/								
Shoulder	>40	++	+++	++	+/0	(—)		
Shoulder	>20	+/0	++	++	+/0	i i		
Elbow	>20	++	+/0	+/0	(—)	+++		
Carpal Tunnel	>30	++	+/0	++	++	+++		
Hand/Wrist Tendinitis	8	++	++	++	(—)	+++		
Hand-Arm Vibration	20	(—)	(—)	(—)	+++	(—)		

Table V-1.—Upper-Extremity MSDs

Note: (---) means the association is not reported in the NIOSH publication.

Table V–2.—Lower-Back MSDs

MSD LOCA-	NUMBER			RISK FACTOR		
TION OR DI- AGNOSIS	OF STUDIES	HEAVY PHYS- ICAL WORK				
Low Back	>40	++	+++	+/0	++	+++

In this determination, the investigators weighted the contribution of individual studies by the quality of the study design:

• Strong evidence of work-relatedness (+++): a very likely causal relationship between exposures of high intensity and/ or duration and an MSD, using the epidemiologic criteria for causality (similar to those presented above).

• Evidence of work-relatedness (++): some convincing evidence of a causal relationship.

• Insufficient evidence of work-relatedness (+/0): some suggestion of causality, but most studies lack sufficient quality, consistency, or statistical power; study quality may be lower.

• Evidence of no effect of work factors (-): Adequate studies consistently and strongly show a lack of association between a risk factor and MSDs.

The study considered five categories of risk factors for upper-extremity MSDs (see Table V-1):

• Forceful exertions.

• High levels of static contraction, prolonged static loads or extreme working postures (termed "awkward postures" in Section B).

- Highly repetitive work.
- Vibration.
- A combination of these factors.

Table V–1 also shows that there is evidence or strong evidence of work-relatedness for most MSDs and risk factors.

The NIOSH study presents a somewhat different set of risk factors for low-back MSDs (see Table V–2). The classification:

• Looks at static and awkward postures separately, explicitly substituting "awkward postures" for extreme postures.

• Inserts "heavy physical work" and "lifting and forceful movements" in place of "force."

Assesses whole-body vibration instead of segmental vibration.

• Removes assessment of repetition as a separate risk factor.

• Does not address combinations of risk factors.

This modified selection of risk factors is, overall, appropriate to the particular nature of back exposures and injury and reflects the foci of attention in the epidemiological research literature. The last two omissions are unfortunate, however, because both repetition rate and combined exposures to stressors are relevant to the etiology of low-back disorders. In practice, the studies that assessed heavy physical work used definitions of this stressor that include "high energy demands * * * heavy tiring tasks, manual materials handling tasks, and heavy, dynamic, or intense work' (Bernard and Fine, 1997, p. 6–4, Ex. 26–1). These stressors probably implicitly include both repetition and a combination of risk factors. Table V-2, like Table V-1, shows that there is evidence or strong evidence of workrelatedness for low back MSDs. Due to the multifactoral nature of MSD causation, the separation of evidence by individual risk factor is artificial. But this separation is useful for clarity and is continued in this section, which presents other epidemiological studies as well as evidence from laboratory and psychophysical studies pointing to the role of workplace stressors in the causation or exacerbation of MSDs.

3. Workplace Risk Factors and MSDs

a. Force.

Epidemiological Evidence. The NIOSH summary (Bernard and Fine, 1997, Ex. 26–1) of upper-extremity MSDs found evidence of a causal relationship between exposure to force and disorders of the neck and elbow, as well as carpal tunnel syndrome (CTS) and hand/wrist tendinitis. (In general, the evidence for work-related MSDs at the elbow has been less convincing than that for other body locations. Although the NIOSH review finds evidence for a relationship between force and epicondylitis, Kourinka and Forcier (1995, Ex. 26–

432) conclude that the evidence is not yet convincing.) Silverstein, Fine, and Armstrong (1987, Ex. 26–34), studying CTS as an outcome, found an OR of 15.5 (95% CI: 1.7-142) for high-force/high-repetition jobs, compared to jobs with low levels of both. The interaction of force and repetition was important in this study; in separate models, force alone had a non-significant OR of 2.9 and repetition alone had an OR of 5.9 (p < .05). Nathan *et al.* (1988, Ex. 26–990) also found elevated prevalences of CTS in workers holding highforce/high-repetition jobs. The case definition of these authors did not include self-reported symptoms but only measurable decrements in nerve conduction velocity. This is a stricter case definition than that of Silverstein et al. (1987, Ex. 26-34), which was based on self-reported symptoms and physician examinations. This stricter case definition resulted in a smaller but more rigorously defined set of cases; the calculated OR was correspondingly lower (2.0, 95% CI: 1.1–3.4, comparing the highest-force/repetition group to the lowest). Note that this author did not find significant relationships between force and CTS in subsequent work (Nathan et al., 1992, Ex. 26-988).

In addition to the NIOSH summary, other epidemiological studies point to an association between force requirements and work-related MSDs. Silverstein's 1985 cross-sectional research on male and female industrial workers is suggestive, although the NIOSH summary found insufficient evidence for an association between force and shoulder MSDs and did not include this study (Ex. 26-1173). The study compared workers in jobs characterized by a combination of high force and high repetition, measured at the wrist, to those in jobs with low levels of both exposures; the authors calculated an OR of 5.4 (95% CI: 1.3-23) for prevalence of shoulder tendinitis and degenerative joint disease (thus using wrist measurements as a surrogate for shoulder exposure, a possible source of criticism). This study also found an OR for hand/wrist tendinitis of 29 (CI not reported).

Vingärd *et al.* (1991, Ex. 26–1400), in a registry-based cohort study of people hospitalized for osteoarthrosis over 3 years, compared men and women with high exposure to dynamic and static forces at the knee to those with low exposure. Occupations with significantly elevated relative risk were firefighter, farmer, and construction worker for men, and cleaner for women.

Coggon *et al.* (1998, Ex. 26–1285) carried out a casecontrol study of 611 subjects with hip replacements due to osteoarthritis, compared to matched controls. Men who reported lifting more than 25 kilograms at least 10 times per week for 10 years prior to age 30 or for more than 20 years over their working life had higher rates of surgery (OR 2.7 and 2.3, respectively significant at a 0.05 level). The association did not hold for females.

Laboratory Evidence. Ashton-Miller (1998, Ex. 26–414), summarizing a large body of laboratory evidence assessing the effects of loading on body tissues, concludes that muscle, tendon, and ligamentous tissues can fail when subjected to sufficient force under certain conditions. Faulkner and Brooks (1995, Ex. 26–1410) found that excessive force can cause muscle fiber damage, either by disruption of the actinmyosin (the contractile proteins) interdigitation or of the Z-lines between single sarcomeres (the contractile units in the muscle fibril). Muscles are particularly likely to be injured through exertion of excessive force in eccentric contractions (*i.e.*, as the muscle is being lengthened, such as when stopping the motion of the body or an external object) (Brooks, Zerba, and Faulkner, 1995, Ex. 26–87). Ashton-Miller (1998, Ex. 26–414) suggests that these injuries,

although seemingly traumatic, commonly occur in combination with accumulated strain from lower levels of repeated forceful exertions (Wren, Beaupre, and Carter, 1998, Ex. 26–245).

Laboratory evidence for viscoelastic strain in tendons and ligaments under forceful loading is suggestive (*e.g.*, Goldstein *et al.*, 1987, Ex. 26–953; Crisco *et al.*, 1997, Ex. 26–1373). However, more research is necessary to establish whether this strain progresses to MSDs. Animal studies have shown that forceful loading of tendons can produce structural changes similar to those found in MSDs (Rais, 1961, Ex. 26–1166; Backman *et al.*, 1990, Ex. 26–251).

Forceful muscle contraction raises intra-muscular pressure, potentially increasing pressure on nerves and vessels within the active muscle. Abundant animal studies (see summary, Rempel et al., 1998, Ex. 26-444) demonstrate that increased pressure on neurons can reduce blood flow around, and inhibit transport in, axons. Pressure elevations can impair nerve function, increase neural edema, and even alter myelin sheath structure. Many of these changes can occur over relatively short exposure times and in the presence of relatively low pressure elevations. These changes demonstrate a dose-response relationship. This suggests that elevated pressure around nerves during work tasks might cause decrements in nerve function. Both human cadaver studies (Cobb et al., 1996, Ex. 26-98) and work with healthy volunteers (Rempel et al., 1997, Ex. 26-889; Keir et al., 1998, Ex. 26-289) demonstrate that forceful loading of fingertips results in elevated carpal tunnel pressures, well within the range demonstrated to cause damage to animal neurons.

Psychophysical Evidence. Experiments performed over many years at the Liberty Mutual laboratories in Hopkinton, Massachusetts (Snook, 1996, Ex. 26-1353), have examined, in detail, the effects of different biomechanical stressors on subjects' reports of acceptable lifts, carries, pushes, pulls, etc. In general, the experimenter sets all parameters of a simulated task, with the exception of the load, which can be varied by the subject. The subjects are asked to rate task acceptability as if they were performed for a full day, so that the ratings of acceptable load include allowances for fatigue over the course of a workday. The research group has published extensive tables of these acceptable loads (Snook and Ciriello, 1991, Ex. 26-1008). Although there is great individual variation, these experiments generally show the subjects' ability to precisely estimate and regulate the load that would allow them to work a full day without becoming overtired or out of breath. These studies demonstrate the interrelatedness of the biomechanical stressors examined in the Health Effects Section. They show that acceptable load estimates are very sensitive to variations in posture, frequency, and the distance the load is moved.

Klein and Fernandez (1997, Ex. 26–1357) administered a variant of this study design, allowing subjects to adjust the frequency of a repeated pinch grip (determining the maximum acceptable frequency [MAF]) under varying conditions of force, wrist posture, and pinch duration. They found that, as the force of the pinch grip was experimentally increased, the MAF fell.

Summary: Force and Work-Related MSDs. The NIOSH findings of evidence for force-related MSDs in most upperextremity locations, combined with the few studies addressing lower-extremity MSDs, make a case for a causal association of between increased workplace force requirements and disease. The large number of laboratory studies (see Appendix II, Ex. 27–1) provides evidence for several plausible and repeatable mechanisms by which forceful exertions could cause MSDs. The psychophysical studies lend support to these conclusions, due to the demonstrated correlation between subjective workload estimates (discomfort, fatigue, and level of exertion) and objectively measured outcomes of injury frequency in workplaces (Snook *et al.*, 1978, Ex. 26–35; Herrin *et al.*, 1986, Ex. 26–961). These studies also demonstrate the interrelatedness of force exposures with several other risk factors for MSDs—in particular, repetition and awkward postures. Taken as a whole, the evidence is consistent and makes a strong case for force as a risk factor for work-related MSDs.

b. Awkward Postures.

Epidemiological Evidence. The NIOSH summary of upperextremity MSDs (Bernard and Fine, 1997, Ex. 26-1; see Table V-1 above) did not separate static and awkward postures in their conclusions. The summary found evidence of a causal relationship between exposure to static or extreme postures and disorders of the shoulder and hand/ wrist tendinitis. There is strong evidence of a causal relationship between postural stressors and neck MSDs. The summary found insufficient evidence for a relationship between these risk factors and elbow disorders or CTS. Of the 15 studies that addressed postures, many with positive results were carried out on VDT workers (e.g., Bernard et al., 1993, Ex. 26-439; Kukkonen et al., 1983, Ex. 26-1138). The research on the largest study population (Linton, 1990, Ex. 26-977) examined combined biomechanical and psychosocial exposures. The study looked at 22,180 Swedish employees undergoing screening examinations at their occupational health care service. Combined exposures to "uncomfortable posture" and poor psychosocial work environment showed an OR of 3.5 (95% CI: 2.7–4.5) for neck pain cases (defined as those who reported a visit to a health care professional in the last year for neck pain) compared to low-exposure jobs. The studies in the NIOSH summary support the conclusion that a combination of risk factors carries increased risk. In particular, the studies reviewed provide strong evidence for the causal relationship of combined risk factors (especially force, postural stressors, and repetition) with disorders of the elbow, CTS, and hand/ wrist tendinitis.

Other epidemiological studies demonstrate an association between awkward or extreme postures and work-related MSDs. Bjelle *et al.* (1979, Ex. 26–1112) found a strong relationship between industrial work with hands at or above shoulder level and outcomes of shoulder tendinitis (OR: 11; 95% CI: 2.7–42). Similar findings appeared in studies by Herberts *et al.* (Ex. 26–960) on shipyard welders (1981; OR: 13; 95% CI: 1.7–95) and shipyard plate workers (1984; OR: 11; 95% CI: 1.5–83). The referent group in these studies consisted of office workers. A cross-sectional study of female assembly line packers, compared with department store shop assistants (Luopajärvi *et al.*, 1979, Ex. 26–56), found an OR of 7.1 for hand/wrist tendinitis (95% CI: 3.9–12.8). In this study, exposure was a combination of awkward postures, static postures and repetitive motions.

The bulk of the NIOSH-reviewed studies (Bernard and Fine, 1997, Ex. 26–1) do not provide sufficient evidence for the link of postural factors with CTS. However, de Krom *et al.* (1990, Ex. 26–102) found associations between awkward (flexed and extended) wrist postures and CTS. The strength of association increased with hours of exposure. Marras and Schoenmarklin (1993, Ex. 26–172) were able to distinguish between jobs carrying a high and low risk of CTS, using a combination of measured wrist flexion and two dynamic

factors (wrist extension angular velocity and wrist flexion angular acceleration).

Laboratory Evidence. Ashton-Miller (1998, Ex. 26–414) cites a number of studies demonstrating that a change of force direction over bony or ligamentous structures creates transverse or shear forces and increases in friction experienced by tendons and tendon sheaths. Increased angles adopted by tendons as they pass around a tendon pulley (related to awkward posture) and increased longitudinal tension (related to the required muscle force) combine to increase friction on the tendon (Uchiyama *et al.*, 1995, Ex. 26–339).

In addition, extreme postures can require elevated muscle activity simply to overcome the resistance of passive tissues. Zipp *et al.* (1983, Ex. 26–1270) found that adopting an extremely pronated forearm position (such as that required by computer keyboard operation) requires high muscle activity, even without any external loading. Non-extreme postures can still trap tissues in injurious positions. Smith, Sonstegard, and Anderson (1977, Ex. 26–1006) demonstrated that even non-extreme wrist flexion can cause the finger flexor tendons to compress the median nerve. Buchholz *et al.* (1988, Ex. 26–1297) detail a sophisticated modeling approach that explains the measured increased muscle force demands associated with non-optimal grip diameters (putting the fingers into awkward biomechanical relationships).

Nerve tissue may also be at risk in anatomical sites associated with awkward posture. Any posture that compresses or crushes a nerve may cause the histological changes noted in Section C.3.a. Human studies (Armstrong et al., 1984, Ex. 26-1293) have shown that histological changes (edema, thickening, fibrosis) occur in nerves at the site of compression injury and possibly at sites of bending (e.g., the ulnar nerve at the elbow). The human cadaver studies (Cobb et al., 1996, Ex. 26-98) and healthy volunteer studies (Rempel et al., 1997, Ex. 26-889; Keir et al., 1998, Ex.26–289) cited above also demonstrate that non-neutral hand postures, combined with forceful loading of fingertips, result in elevated carpal tunnel pressures, well within the range demonstrated to cause damage to animal neurons. Rempel et al. (1998, Ex. 26-444) cite eight human studies measuring pressure in the carpal tunnel when the wrist is in a flexed or extended posture relative to a neutral posture. Most of these studies show elevation of carpal pressure, again into the range that causes damage in the animal studies.

Studies of the spine demonstrate similar negative effects of awkward postures. Marras et al. (1993, Ex. 26-170) include maximum sagittal trunk flexion angle as one of the five predictors of high risk for low-back injury. In a study by Hutton and Adams (1982, Ex. 26-1381), intervertebral disks in undeviated cadaver spines did not fail until loads exceeded 10,000 Newtons (N). However, disks in extremely flexed spines failed at roughly half that loading (average 5400 N-Adams and Hutton, 1982, Ex. 26-1379). Repetitive loading reduced this average failure point to 3800 N (Adams and Hutton, 1985, Ex. 26–1315). Although the relative magnitude of these forces is important, they may suggest lifting limits that are too high for many living workers. NIOSH, noting the large variability in compression forces associated with disc failure, estimated that 21% of spinal segment specimens would fail at the 3400 N level used as a basis for the NIOSH lifting equation (Waters et al., 1991, Ex. 26-521). Adams et al. (1980, Ex. 26-701) report experimental and modeling evidence suggesting that combined forward flexion and lateral bending of the lumbar

spine reduce the injury tolerance of intervertebral disk fibers, possibly increasing chance of rupture. A possible mechanism for disk injury may relate to the fact that lateral flexion and axial rotation of the lumbar spine increase antagonistic muscle activity, thereby increasing the overall disk loading. This is consistent with observations that the combination of lifting, twisting, and bending is one of the most frequent causes of low-back pain (Rowe, 1983, Ex. 26– 699).

Psychophysical Evidence. The Liberty Mutual studies cited in Section C.3.a also demonstrate the subjective effect of awkward postures. The maximum acceptable weight (MAW) arrived at by the subjects in these experiments decreased if the lifts were carried out above shoulder height. The MAW was also inversely related to object size (reflecting the fact that moving bulkier loads generally requires more awkward postures).

As described in Section C.3.a, Klein and Fernandez (1997, Ex. 26–1357) allowed subjects adjust to the frequency of a repeated pinch grip (determining the MAF) under varying conditions of force, wrist posture, and pinch duration. They found that the MAF at two-thirds the maximum wrist flexion was significantly less than in a neutral wrist posture. Wrist flexion angle was a significant factor for several variables.

Marley and Fernandez (1995, Ex. 26–863), looking at the stressors associated with hand-held tools, assessed MAF for a simulated drilling task. Compared to ratings in a neutral wrist posture, when the wrist was at one-third maximum flexion, MAF was 88%; at two-thirds maximum flexion, MAF was 73% of the neutral posture value. Subjects used Borg RPE ratings (self-reported ratings of perceived exertion) (Borg, 1982, Ex. 26–705) to estimate required exertion at various body locations. Compared to a neutral wrist position, subjects performing the task with the wrist in two-thirds maximum flexion reported increases in exertion in the wrist, forearm, shoulder, and whole body.

Asymmetrical lifting postures also resulted in a reduction in the MAW. Garg and Badger (1986, Ex. 26–121) asked subjects to carry out a floor-to-table lift twisted 30, 60 and 90 degrees from neutral trunk posture. The MAWs showed significant decreases of 7%, 15%, and 22%, respectively.

Summary: Awkward Postures and Work-Related MSDs. The epidemiological evidence for a causal association between awkward postures and MSDs is strong, especially for neck disorders. Although the NIOSH review (Bernard and Fine, 1997, Ex. 26-1) found insufficient evidence that posture alone can cause CTS, the studies found strong evidence for CTS causation by a combination of risk factors. This suggests that the harmful effects of exposure to awkward posture may be experienced primarily in combination with other risk factors. The numerous laboratory studies examining the relationship between postural stressors and CTS, in particular, strengthen the evidence for a combination of awkward postures and force as risk factors for this outcome. Likewise, extensive epidemiological and laboratory evidence for increased risk of low-back injury due to bending and twisting also demonstrates the important role that postural stressors play in MSD causation.

This evidence is further strengthened by the sensitivity to postural variables of subject-estimated safe loads in the psychophysical literature. These psychophysical studies lend support to these conclusions, due to the demonstrated correlation between subjective workload estimates (discomfort, fatigue and level of exertion) and objectively measured outcomes of injury frequency in workplaces (Snook *et al.*, 1978, Ex. 26–35; Herrin *et al.*, 1986, Ex. 26–961). These studies also demonstrate the interrelatedness of postural exposures with several other risk factors for musculoskeletal disorders, in particular, repetition and force. The convergent evidence from these diverse areas, with very different methodological approaches, strongly supports the hypothesis that awkward postures have a causal role in the etiology of MSDs.

c. Static Postures.

Epidemiological Evidence. Since the NIOSH summary (Bernard and Fine, 1997, Ex. 26-1) did not distinguish between awkward and static postures, the summary in section C.3.b applies here as well. In addition to the NIOSH summary (see Tables V-1 and V-2 above), other epidemiological studies demonstrate an association between static contractions or prolonged static load and work-related MSDs. In a review of the epidemiological evidence for three neck-related MSDs, the contributors to Kourinka and Forcier (1995, Ex. 26-432) report consistent associations between exposures to static head and arm postures and outcomes of tension neck syndrome. Grieco et al. (1998, Ex. 26-627) also report associations between static work and tension neck syndrome in several different occupations. Looking at the neck region more generally, Hales and Bernard (1996, Ex. 26-896) report several studies showing consistent association between neck disorders and work involving static or constrained postures. A review of neck studies by Hidalgo et al. (1992, Ex. 26-631) proposes that prolonged static contraction of neck muscles be limited to force levels at or below 1% of maximum voluntary contraction (MVC). In an intervention study, Aaras et al. (1998, Ex. 26-597) found that introduction of a workstation arrangement that allowed forearm support (thus lowering static load on the shoulders) reduced trapezius muscle activity from 1.5% to 0.3% of MVC and was associated with a reduction in neck pain.

A cross-sectional study of 152 female assembly line packers, compared with department store shop assistants (Luopajärvi *et al.*, 1979, Ex. 26–56), found an OR of 7.1 for hand/wrist tendinitis (95% CI: 3.9–12.8). In this study, exposure was a combination of static postures, awkward postures and repetitive motions.

A population-based case-control study (Cooper *et al.*, 1994, Ex. 26–460), comparing cases with knee osteoarthritis to matched controls with non-arthritic knee pain, found that squatting more than 30 minutes per day was associated with an increased prevalence of osteoarthritis (OR: 6.9, 95% CI 1.8–26.4). Vingärd *et al.* (1991), in a registry-based cohort study of people hospitalized for osteoarthrosis over 3 years, compared men and women with high exposure to static and dynamic forces at the knee to those with low exposure. Occupations with significantly elevated relative risk were firefighter, farmer, and construction worker for men, and cleaner for women.

Laboratory Evidence. In general, the laboratory literature cited above for force and awkward posture is relevant to the prolonged exposures involved in static postures (Zipp *et al.*, 1983, Ex. 26–1270; Buchholz *et al.*, 1988, Ex. 26–1297; Smith, Sonstegard, and Anderson, 1977, Ex. 26–1006). Many of the same mechanisms apply, but the duration is increased and the temporal profile of exposure is made worse by the reduction in rest breaks and opportunity for recovery time. Lundborg *et al.* (1982, Ex. 26–979) showed that a constant hydrostatic pressure (*i.e.*, during a static muscle contraction) of between 30 and 60 mm Hg reduces microcirculation of the nerve and compromises nerve conduction.

65878

Rohmert (1973, Ex. 26–580) found that muscle contractions can be maintained for prolonged periods if kept below 20% of MVC. But other investigators (Westgaard and Aarås, 1984, Ex. 26–1026) found chronic deleterious effects of contractions even if they are lower than 5% of MVC. This latter finding is supported by the observation that low-level static loading (such as shoulder loading in keyboard tasks) is associated with shoulder MSDs (Aarås *et al.*, 1998, Ex. 26– 597). The supraspinatus muscle, a muscle severely constrained by bone and ligamentous tissue, demonstrates increased intramuscular pressure during small amounts of shoulder abduction or flexion (Järvholm *et al.*, 1990, Ex. 26– 285). This suggests the possibility of chronic blood vessel and nerve compression during static tasks.

Chronic reduction of blood flow may be a mechanism by which static muscle contractions lead to MSDs. Several studies have found that the small, slow motor units in patients with chronic muscle pain show changes consistent with reduced local oxygen concentrations (Larsson *et al.*, 1988, Ex. 26–1140; Dennett and Fry, 1988, Ex. 26–104). Reduced blood flow and disruption of the transportation of nutrients and oxygen can produce intramuscular edema (Sjogaard, 1988, Ex. 26–206). The effect can be compounded in situations where recovery time between static contractions is insufficient. Eventually, a number of changes can result: muscle membrane damage, abnormal calcium homeostasis, an increase in free radicals, a rise in other inflammatory mediators, and degenerative changes (Sjogaard and Sjogaard, 1998, Ex. 26–1322).

Psychophysical Evidence. Several studies have evaluated the maximum acceptable weight (MAW) in conditions requiring prolonged stooping (low ceiling height). Smith *et al.* (1992, Ex. 26–1007) performed laboratory experiments on 100 subjects (50 male, 50 female) recruited from a college-age population at Texas Tech University. The study collected data on a number of awkward postures, such as twisting, lying down, kneeling, squatting, and carrying loads with a restricted ceiling. The authors found that the MAW decreased with decreasing ceiling height (which requires forward flexion during lifting) as well as with twisted postures.

Klein and Fernandez (1997, Ex. 26–1357) allowed subjects to adjust the frequency of a repeated pinch grip (determining the MAF) under varying conditions of force, wrist posture and pinch duration. They found that, as the pinch grip was held for longer increments of time (1, 3, and 7 seconds), the MAF fell.

Summary: Static Postures and Work-Related MSDs. The epidemiological evidence is particularly strong for the causal role of static postures in MSDs of the neck and shoulder region. This evidence is suggestive but less convincing for disorders of the distal upper extremities. Laboratory evidence for muscle and tendon damage in these areas, as well as secondary compression of blood vessels and nerves, lends support to the connection between workrelated static postural requirements and the development of these disorders. The psychophysical studies have not generally focused on static postures, but the two studies cited in section C.3.c provide evidence of increased fatigue and discomfort related to static postures of the back and fingers. These psychophysical studies lend support to the conclusions of work-relatedness, due to the demonstrated correlation between subjective workload estimates (discomfort, fatigue, and level of exertion) and objectively measured outcomes of injury frequency in workplaces (Snook et al., 1978, Ex. 26-35; Herrin et al., 1986, Ex. 26-961). These studies also demonstrate the interrelatedness of

postural exposures with several other risk factors for musculoskeletal disorders, in particular repetition and force. Taken as a whole, the evidence suggests that static postures are causal factors in the etiology of MSDs, both through exacerbation of the mechanisms explored under other risk factors (*e.g.*, awkward postures, force) and through chronic reductions in blood flow and neural function caused by prolonged elevations of intramuscular pressure.

d. Repetition. Repetition has qualities of both a risk factor and a modifying factor (or "characteristic property" (ANSI, 1998, Ex. 26–1264)). Because of this borderline position, repetition is often reported as an exposure intensifier (e.g., Radwin and Lavender, 1998, Ex. 26-37) and often as a risk factor in itself (e.g., Kourinka and Forcier, 1995, Ex. 26-432). Thus, a substantial portion of the evidence presented in subsequent sections, supporting the association of repetition with work-related MSDs, examines repetition in combination with other risk factors. In fact, the NIOSH summary (Bernard and Fine, 1997, Ex. 26-1) found that a combination of risk factors increases the strength of the evidence for work-relatedness. This suggests that each individual risk factor has characteristics of both a basic risk factor and a modifier, and the distinction becomes somewhat academic.

Epidemiological Evidence. The NIOSH summary (Bernard and Fine, 1997, Ex. 26-1; see Table V-1 above) found evidence for work-related MSDs connected with exposure to repetitive work for all body locations considered except the elbow. Of the 16 selected studies that addressed repetition exposure and found a positive association with neck disorders, 11 found associations that were statistically significant. Ohlsson et al. (1995, Ex. 26-868) compared 82 female industrial workers exposed to short-cycle tasks (less than 30 seconds) to 64 referents with no exposure to repetitive work. The OR for tension neck syndrome was 3.6 (95% CI: 1.5–8.8), and the OR for shoulder symptoms (several types of tendinitis, frozen shoulder, acromioclavicular syndrome) was 5.0 (95% CI: 2.2-11.0). Silverstein et al. (1987, Ex. 26-34), studying CTS as an outcome, found an OR of 15.5 (95% CI: 1.7-142) for highforce/high-repetition jobs, compared to jobs with low levels of both. Jobs with only high-repetition exposure still demonstrated an OR of 5.5, compared to low-force/lowrepetition jobs. Nathan et al. (1988, Ex. 26-990) also found an elevated prevalence of CTS in workers holding highforce/high-repetition jobs. Their stricter case definition was based on nerve conduction velocity decrements, and the calculated OR was correspondingly lower (2.0, 95% CI: 1.1-3.4). Note that subsequent investigations by this investigator did not find a significant association of repetition with CTS (Nathan et al., 1992, Ex. 26–988).

Other epidemiological studies demonstrate an association between repetitive movements and work-related MSDs. The contributors to Kourinka and Forcier (1995, Ex. 26–432), in a review of the epidemiological evidence for three neckrelated MSDs, report weak-to-moderate, but consistent associations between exposures to repetitive work and outcomes of tension neck syndrome and thoracic outlet syndrome (TOS). They and other reviewers (*e.g.*, Grieco *et al.*, 1998, Ex. 26–627) did not find convincing evidence of a connection between repetition and cervical radiculopathy. Looking at the neck region more generally, Hales and Bernard (1996, Ex. 26–896) report several studies showing consistent association between neck disorders and repetitive work/forceful repetitive work.

Silverstein's (1985, Ex. 26–1173) cross-sectional study of male and female industrial workers compared workers in

jobs characterized by a combination of high force and high repetition to those in jobs with low levels of both exposures. She calculated a risk ratio of 5.4 (95% CI: 1.3–23) for prevalence of shoulder tendinitis and degenerative joint disease. This study found an OR for hand/wrist tendinitis of 29 (CI not reported). A cross-sectional study of female assembly line packers, compared with department store shop assistants (Luopajärvi *et al.*, 1979, Ex. 26–56), found an OR of 7.1 for hand/wrist tendinitis (95% CI: 3.9–12.8). In this study, exposure was a combination of awkward postures, static postures and repetitive motions. Other studies have also demonstrated a strong association between CTS and repetition (reviewed in Kourinka and Forcier, 1995, Ex. 26–432).

A population-based case-control study (Cooper *et al.,* 1994, Ex. 26–460), comparing cases with knee osteoarthritis to matched controls with non-arthritic knee pain, found that climbing more than 10 flights of stairs per day was associated with increased prevalence of osteoarthritis (OR: 2.7, 95% CI 1.2–6.1).

Laboratory Evidence. In 1951, Sperling (Ex.26–1411) subjected his own fingers to a series of prolonged, repetitive movements, against resistance. In all cases, the area around the affected tendon became tender and swollen, and in most cases, he began to notice snapping and thickening. These symptoms remained for several months. Sperling concluded that tendon injury could be caused by simple, repetitive loading, without the necessity for traumatic injury. Rais (1961, Ex. 26-1166) performed two experiments subjecting rabbits to varying degrees of stressful, repetitive leg movement. Overall, he found evidence of peritendinitis, localized to the area of the myotendinous junction. The changes indicated cellular damage and restorative activities. In the muscles themselves, he also observed degeneration of varying degrees, fibrin deposition, and evidence of regeneration.

Experimentally, Hagberg (1981, Ex. 26–955) demonstrated that a 1-hour course of repetitive shoulder flexion movements could induce acute shoulder tendinitis. Several investigators found an increase in shoulder muscle activity and/or pain when assembly line work pace was increased (*e.g.*, Odenrick *et al.*, 1988, Ex. 26–576; Ohlsson *et al.*, 1989, Ex. 26–1290). These findings should be interpreted with caution: Shoulder tension is strongly affected by psychosocial factors (although it should be noted that the overall effect is still the increase of shoulder muscle activity).

A few investigators have studied the effects of repeated loading on cadaver spinal segments (Brinckmann, *et al.*, 1987, Ex. 26–1318; 1988; Hansson, *et al.*, 1987, Ex. 26–279). These studies applied a submaximal load (a percentage of the load associated with failure in a single application). A strong dose-response relationship emerged. Even with compressive loads set at 55% of the single trial failure load, mechanical failure occurred in 92% of the specimens after 5000 cycles. At 65% of this load, 91% of the specimens failed after only 500 cycles. At 75% of this load, some specimens failed after only 10 cycles. Although cadaver tissue probably acts differently from living tissue, these results do suggest that repetition is a risk factor for spinal injury.

Psychophysical Evidence. The Liberty Mutual studies cited in Section C.3.a.iii also demonstrate the subjective effect of repetition rates on subject estimates of tasks that could be performed over the course of a work day without undue fatigue, discomfort, or overexertion (Snook, 1996, Ex. 26–1353). As noted above, the experimenter sets all

parameters of a simulated task, with the exception of the load, which can be varied by the subject. The subjects are asked to rate task acceptability as if they were performing the task for a full workday, so the ratings of acceptable load include allowances for fatigue over the course of a workday. The research group has published extensive tables of these acceptable loads (Snook and Ciriello, 1991, Ex. 26–1008). Although there is great individual variation, these experiments in general show the subjects' ability to precisely estimate and regulate the load that would allow a full day of work without becoming overtired or out of breath. These studies show that acceptable load estimates are very sensitive to variations in the repetition rate of the task. In all variations, the MAW that was estimated by the subjects in these experiments decreased as the frequency of the lift, lower, push, or pull increased.

Separate studies by Garg and Banaag (1988, Ex. 26–951) and Mital and Fard (1986, Ex. 26–182), in addition to replicating the MAW decrements attributable to asymmetric lifting noted under "awkward postures," also found that increased frequency of lifting reduced the MAW reported by their subjects. Klein and Fernandez (1997, Ex. 26–1357) administered a variant of this study design, allowing subjects to adjust the frequency of a repeated pinch grip (determining the MAF) under varying conditions of force, wrist posture, and pinch duration. They found that, as force of the pinch grip was experimentally increased, the MAF fell.

Summary: Repetition and Work-Related MSDs. Despite the difficulties in assessing repetition in isolation from other risk factors, the epidemiological evidence strongly implicates repetitive motions in the etiology of work-related MSDs. A large body of laboratory studies demonstrates a biological plausibility for this relationship. The psychophysical research lends support to the epidemiological and laboratory results: it demonstrates a correlation between subjective workload estimates (discomfort, fatigue, and level of exertion) and objectively measured outcomes of injury frequency in workplaces (Snook et al., 1978, Ex. 26-35; Herrin et al., 1986, Ex. 26-961). These studies also demonstrate the interrelatedness of repetition with several other risk factors for musculoskeletal disorders, in particular, force and awkward postures. In sum, the congruence of evidence from several different research traditions, with different methodologies, strongly implicates repetition in the etiology of work-related MSDs.

e. Dynamic Factors.

Epidemiological Evidence. The contributors to the NIOSH summary (Bernard and Fine, 1997, Ex. 26-1) did not examine evidence linking dynamic factors with work-related MSDs. Most research on dynamic factors has been carried out on low-back injury. Sudden maximal lifting effort and unguarded movements appear to be risks for developing work-related low-back pain (Magora and Schwartz, 1976, Ex. 26-389). Marras and Granata (1995, Ex. 26-1383) categorized jobs into three levels of risk (meaning risk of low-back injury, assessed by medical reports). They then calculated ORs of a job, characterized by five measures of exposure falling into the high-risk category. The OR of a job with the highest combined exposure score, compared to the lowest combined score, was 10.7 (95% CI: 4.9-23.6). These exposure measures (assessed by sophisticated electrogoniometry) include dynamic factors: linear and angular velocity and acceleration of the lumbar spine. Marras and Schoenmarklin (1993, Ex. 26-172) also implicate dynamic factors in wrist MSDs. Using a similar, job-based analytic design, they found that angular velocity of wrist

extension and angular acceleration of wrist flexion could distinguish between jobs having high and low prevalence of CTS.

Laboratory Evidence. The most persuasive evidence for the risks associated with dynamic factors comes from work on the intervertebral disks. Marras and Granata demonstrated that the magnitude of compressive and shear forces on the disks is related to the speed and acceleration of movement in both lateral bending (1997, Ex. 26–169) and twisting (1995, Ex. 26–1383). Degree of asymmetry also affects the trunk motion characteristics associated with increased risk of back injury (Marras *et al.*, 1993, Ex. 26– 170). Velocity and acceleration measures were all higher with one-handed lifts, the size of increase being proportional to the angle of asymmetry.

Szabo and Chidgey (1989, Ex. 26–1168) found that repetitive, passive wrist flexion and extension resulted in higher pressures in the carpal tunnel. These elevated pressures took longer to return to normal in their CTS patients than in normal subjects. These investigators also found evidence that, if the wrist and finger motions are active (in other words, if the subject rather than the investigator moves the wrist), the effect may be larger.

Psychophysical Evidence. The psychophysical laboratory studies have not explicitly examined the impact of dynamic factors, although it is likely that the studies of repetition (Section C.3.d) do address dynamic factors by proxy (Snook, 1996, Ex. 26–1353; Snook and Ciriello, 1991, Ex. 26–1008; Garg and Banaag, 1988, Ex. 26–951; Mital and Fard, 1986, Ex. 26–182; Klein and Fernandez, 1997, Ex. 26–1357). Increased repetition rates necessarily entail increases in angular and linear velocity and acceleration of some body segments. The resultant increases in forces experienced by body tissues (*e.g.,* Marras and Granata, 1995, 1997 Exs. 26–1383 and 26–169) might explain the subjective perceptions of fatigue and discomfort that result in a particular estimated MAW.

Summary: Dynamic Factors and Work-Related MSDs. Attention to dynamic factors in their own right (as opposed to the proxy representation of repetition) is very recent. The bodies of epidemiological and laboratory evidence relating dynamic stressors to MSD development are consistent with each other and with research centered on the other risk factors. But the existing studies are limited in number and in scope. As a result, the literature does not allow quite as much confidence in connecting these factors with workrelated MSDs as can be demonstrated for the other risk factors addressed in this section. Further research is needed to more firmly establish the link between dynamic factors and work-related MSDs.

f. Compression. The classification of risk factors presented in Section B separated compression into external and internal compression. Internal compression has been addressed above, as the consequence of other biomechanical exposures, such as force, awkward and static postures, and repetition. This section only addresses externally applied compressive forces.

Epidemiological Evidence. The NIOSH summary (Bernard and Fine, 1997, Ex. 26–1) did not examine the association of compressive forces with MSDs. A few epidemiological studies have assessed the role of compression as a risk factor. Hypothenar hammer syndrome, characterized by signs of blood deprivation in the fingers, is caused by thrombosis or aneurysm in the ulnar artery or the superficial palmar arterial arch. This condition has been linked to the practice of using the palm as a hammer, exposing the palm to repetitive, forceful compression. Little and Ferguson (1972, Ex. 26–1144) calculated an OR of 16.3 (95% CI: 2.7–100) for objectively verified (by a Doppler flow detector) ulnar artery block, comparing vehicle maintenance workers who used their hands as a hammer (n=79) to those who did not (n=48). Nilsson *et al.* (1989, Ex. 26–1148) found a smaller effect (OR: 2.8; 95% CI: 1.3–6.2), comparing 890 plate workers to 61 office workers in the same plant. This study also found a dose-response relationship, with the OR increasing with increasing years on the job. However, inappropriate palm use and vibration exposure occurred together in this population.

Two studies also link bursitis of the knee with jobs that require a substantial amount of time in a kneeling position. Thun *et al.* (1987, Ex. 26–60) found a non-significant prevalence ratio for bursitis of 3.2 (90% CI: 0.8–3.9), comparing tile and terrazzo setters to bricklayers and millwrights. Kivimäki *et al.* (1992, Ex. 26–1137), comparing carpet layers to painters, calculated an OR of 11.2 (95% CI: 3.4–38) for doctor-diagnosed prepatellar bursitis. A population-based case-control study (Cooper *et al.*, 1994, Ex. 26–460) compared cases with knee osteoarthritis to matched controls with non-arthritic knee pain. They found that kneeling more than 30 minutes per day was associated with increased prevalence of osteoarthritis (OR: 3.4; 95% CI: 1.3– 9.1).

Laboratory Evidence. Most of the research concerning the relationship of mechanical compression to MSDs has been conducted in the laboratory. Researchers have known for years that tools with inappropriately short handles, such as pliers and paint scrapers, can apply substantial compressive force to the blood vessels and nerves in the palmar area, resulting in occlusion of the ulnar artery, in particular, and possible neuropathy (Tichauer; 1966, Ex. 26-1172; Tichauer and Gage, 1977, Ex. 26-1269). There is medical evidence for compression-related MSDs. Finelli (1975, Ex. 26–115) describes the compression of an ulnar nerve branch in the palm by both occupational (tool handles) and nonoccupational (bicycle handle grips) exposures. Sauter et al. (1987, Ex. 26–199) present a case example of injury due to wrist compression at a keyboard job. Several investigators describe compression of the ulnar nerve at the elbow, caused by leaning the ulnar side of the elbow on a hard surface (e.g., Aguayo, 1975, Ex. 26-702). Nevasier (1980, Ex. 26-394) found examples of shoulder tenosynovitis in individuals who habitually carried heavy loads (such as lumber) on their shoulder.

Psychophysical Evidence. Psychophysical studies have not examined the effects of compression.

Summary: Compression and Work-Related MSDs. Despite the long history of recognition (particularly the relationship between tool handles and palmar compression), relatively little research has been performed on this risk factor. The existing epidemiological and laboratory evidence is congruent in suggesting the linkage between compression and at least two medical conditions. Particularly in the case of hypothenar hammer syndrome, a plausible physiologic mechanism exists.

g. Vibration.

Epidemiological Evidence. The NIOSH summary (Bernard and Fine, 1997, Ex. 26–1; see Table V–1 above) finds strong evidence for a causal relationship between segmental vibration and hand-arm vibration syndrome (HAVS). The only study to meet all four of the NIOSH inclusion criteria (Bovenzi *et al.*, 1995, Ex. 26–354) compared forestry workers with more than 400 hours of sawing to shipyard workers

with no vibration exposure. These authors found increasing effect sizes, depending on the intensity of vibration exposure. The OR for forestry workers using anti-vibration saws was 6.2 (95% CI: 2.3–17.1); the OR for workers using no anti-vibration measures was 32.3 (95% CI: 11.2–93). This study also found a dose-response relationship to number of years exposed. Nilsson *et al.* (1989, Ex. 26–1148), comparing platers with current vibration exposure to office workers in the same workplace, calculated an OR of 85 (95% CI: 15–486). The high ORs in these studies have large confidence intervals but demonstrate the strength of effect that is characteristic of many vibration studies.

Other epidemiological studies demonstrate an association between vibration and work-related MSDs. Most work reported in the Health Effects Section addresses segmental vibration exposure of HAVS or occupational Raynaud's syndrome. Studies of select populations using vibrating tools find high concentrations of vascular and neurological symptoms compared to these in other working populations. Examples include shipyard workers (Cherniack *et al.*, 1990, Ex. 26–1116), surgeons (Cherniack and Mohr, 1994, Ex. 26– 1341), and dental technicians (Hjortsburg, 1989, Ex. 26– 1131).

The NIOSH summary also found evidence for a causal link between segmental vibration and CTS. Chatterjee et al. (1982, Ex. 26-941) compared 16 rock drillers to 15 controls unexposed to vibration. The OR for CTS, identified by nerve conduction studies, was 10.9 (95% CI: 1.02-524). Weislander et al. (1989, Ex. 26–1027), comparing 32 male CTS patients to population referents, found an OR for vibrating tool use of 6.1 (95% CI: 2.4-15). Several other studies have also found an association between CTS and vibration exposure in jobs involving the use of vibrating tools, such as grinders and chipping hammers (e.g., Nathan et al., 1988, Ex. 26-990; Hagberg et al., 1992, Ex. 8-1). In this literature, however, it is extremely difficult to separate the association of CTS and vibration from the association of CTS and the other biomechanical stressors that often are associated with these tools: awkward and static postures, repetition, and high force requirements.

Some literature has addressed the consequences to other body parts of whole-body vibration exposure to other body parts. Hedlund (1989, Ex. 26-1279) found a foot analogue of HAVS in miners exposed to whole-body and segmental vibration. However, other research suggests that foot symptoms may be a more generalized sympathetic nervous system response to segmental exposure in the upper extremities (Sakakibara et al., 1991, Ex. 26-1356). Other studies of whole-body vibration have suggested links to driving. Jensen et al. (1996, Ex. 26-145), studying a cohort of more than 89,000 drivers hospitalized for prolapsed cervical disks over 10 years, found a Standardized Hospitalization Ratio (SHR) of 142 (95% CI: 126.8-159.6), compared to other male workers. They also reported a prevalence ratio for self-reported vibration exposure of 7.1 (95% CI: 4.1–11.7) for the drivers. This research did not directly link vibration exposure with outcomes of prolapsed cervical disk.

Laboratory Evidence. Short-term and long-term changes to human neural tissue have been demonstrated by a number of researchers. These effects include intraneural edema, structural changes in non-myelinated fibers, demyelination, fibrosis, and even loss of axons (Takeuchi *et al.*, 1988, Ex. 26–682; Stromberg *et al.*, 1997, Ex. 26–894). Chang *et al.* (1994, Ex. 26–357) found similar changes in rat peripheral nerves. Finger biopsies of workers heavily exposed to local

vibration have shown signs of significant endothelial injury (Takeuchi *et al.*, 1986, Ex. 26–681).

In the back, vibration may diminish the blood flow to the intervertebral disks. This has been demonstrated by Hirano, Tsuji, and Oshima (1988, Ex. 26–140) in rabbit intervertebral disks exposed to in vivo vibration. This could predispose the spine to injury by reducing both the transport of nutrients to the disk interior and the degree of hydration necessary to support the spine under load.

Psychophysical Studies. Although the weighting curves established for vibration exposure rely heavily on perceived discomfort, no formal psychophysical laboratory work has been performed on vibration.

Summary: Vibration and Work-Related MSDs. Vibration is the one biomechanical stressor that may be able to cause a specific disease (HAVS) as the only exposure. The epidemiological evidence is considered strong for vibration as the only causal factor for this outcome. Epidemiological evidence also exists for a causal link between vibration exposure and CTS.

The laboratory evidence supports these conclusions with findings of anatomical and physiological changes, due to segmental vibration, that are consistent with the symptoms and signs of HAVS. This congruent evidence strongly supports the implication of segmental vibration as the risk factor for the development of HAVS.

The evidence supporting the association between wholebody vibration exposure and disk degeneration is not as strong, but it is suggestive. More research into this association is required.

4. Modifying Factors and MSDs

Many of the studies cited above also indicate the importance of the modifying factors in this section's classification scheme: intensity/magnitude, duration, temporal profiles, and cold temperatures. Much of the research summarized by Bernard and Fine (1997, Ex. 26–1) finds that exposures characterized by high intensity and/or duration are associated with higher levels of MSD outcome than those with lower levels of these modifiers. These two modifiers are examined more fully in Section C.5, below.

a. Intensity. Intensity is included in many of the epidemiological and laboratory studies cited above. In particular, studies assessing the effects of high and low force are based in measures of intensity. The evidence for intensity as an important modifier of exposure in MSD etiology is presented below, in Section C.5.

b. Duration. As with intensity, duration is often the measure of high and low exposure in studies cited above. Much epidemiologic research measures the hours of exposure and has documented a dose-response relationship between duration and MSD outcomes. For example, Brisson et al. (1989, Ex. 26-937) found that the length of exposure to piecework in the garment industry was associated with increased MSD levels. de Krom et al. (1990, Ex. 26-102) found that hours of exposure increased the association of awkward, flexed wrist postures with CTS. Hagberg et al. (1990, Ex. 26-1317) demonstrated a duration/MSD association for vibration exposure. Kourinka and Forcier (1995, Ex. 26–432) summarize a collection of similar studies, all of which find that length of exposure, either per day or over a lifetime, increases the size of the association between exposure and work-related MSD outcome.

Duration may be measured in much longer time spans than hours. Anderson and Felson (1988, Ex. 26–926), analyzing the First National Health and Nutrition Examination Survey (HANES I) data, found that an increased risk of osteoarthritis related to job characteristics appeared only in older workers, suggesting that lifelong exposure may be a part of the etiology.

The evidence linking duration with MSD causation is presented in detail below, in Section C.5.

c. Temporal Profile (Fatigue/Inadequate Recovery Time). In general, repeated damage to body tissues without adequate recovery time for repair may create permanent structural damage. Fatigue has been shown to modify muscle response to external load. As noted above, when muscles fatigue, the characteristics and effects of internal muscle loading can be changed in two ways. Within a given muscle, fiber recruitment generally proceeds from small to large fibers. Some small, slow-twitch fibers may be almost constantly in use and become fatigued and possibly injured, even during very-low-force contractions (see Section C.3.c) (Radwin and Lavender, in NAS, 1998, Ex. 26–37). This phenomenon, termed the "Cinderella fiber theory," is discussed in more detail in later sections. This theory suggests one physiological reason that adequate rest cycles in work activities are important.

d. Cold Temperatures. Research has strongly linked cold to the exacerbation of effects due to vibration exposure. Lundström and Johansson (1986, Ex. 26–164) demonstrated the reduction in mechanoreceptor sensitivity with combined exposure to vibration and cold. This was accompanied by an increase in finger force exerted by subjects, creating better coupling between hand and vibration source and increasing the amount of vibration absorbed by the upper extremities. Simultaneously, this increased force is itself a possible risk factor for CTS.

Cold temperatures may also increase muscle activation required for a given task. Hammerskjöld *et al.* (1992, Ex. 26– 957) found increased EMG signals in carpenters after hand exposure to cold, as well as increased perceived exertion and increased time required to carry out nailing tasks. Riley *et al.* (1983, Ex. 26–1358) showed that exposure to cold temperatures resulted in decreased performance on an assembly task. The experimentally demonstrated decrease in strength and coordination of the hands after exposure to cold (*e.g.*, Vangaard, 1975, Ex. 26–506; Vincent and Tipton, 1988, Ex. 26–592) may be the mechanism through which greater force requirements are made on muscles and tendons, causing or exacerbating MSDs.

e. Summary: Modifiers and Work-Related MSDs. The evidence for the effects of these modifying factors is contained within each risk factor section, as well as in the brief review above. Section C.5 below explores the evidence for the roles of intensity and duration in modifying the relationship of stressors to MSD outcomes. This evidence makes a strong case for the impact that each of these workplace modifiers has on the way the body tissues receive a given "dose" of a biomechanical stressor and the way in which that tissue can process, repair, and recover from this dose.

5. Evidence for the Relationships Between Exposure Intensity and MSD Prevalence

This section reviews studies designed to examine the relationships between intensity and/or duration of exposure to workplace risk factors and the magnitude of the risk for developing a work-related MSD (typically measured as an OR). In this capacity, the section reviews some of the studies presented above in greater detail. Data demonstrating a positive relationship between exposure and response provide evidence for a causal relationship between exposure to the hazard in the workplace and an increase in the occurrence and/or severity of the adverse response. Often, regression analysis is used to verify that the relationship is statistically significant even when potential confounding factors, such as gender and age, are taken into consideration. The strength of the association between exposure and response is reflected in the slope of the exposure-response curve; as the slope increases, the strength of the association increases and provides greater evidence of a causal relationship between exposure to the hazard of interest and increased risk of injury or illness.

Generalized models do not exist that would permit OSHA to use these data to quantify risk across all working populations. Nevertheless, these studies are useful to illustrate the extent to which risk can be reduced by reducing the intensity and duration of exposures to workplace risk factors.

The relationship between duration of exposure to workplace risk factors and prevalence of MSDs has been demonstrated in numerous studies. For example, the 1988 Occupational Health Supplement to the National Health Interview Survey (NHIS-OHS) conducted by the National Center for Health Statistics (NCHS) showed a clear doseresponse relationship between hours engaged in manual handling and episodes of back pain lasting 7 days or longer. NCHS interviewed 27,408 currently employed workers between 18 and 64 years of age to gather information on the health conditions of the currently employed noninstitutionalized civilian population and to develop weighted national estimates of the incidence of health conditions, including episodes of back pain, known to occur in association with employment. All estimates were based on self-reports.

NIOSH (Exs. 26–1104, 26–1105, 26–1106) used the NCHS data to develop weighted national estimates of the number of currently employed workers by the status of back pain episodes lasting 1 week or longer, and by number of hours exposed to some of the workplace risk factors associated with MSDs of the back: strenuous physical activity and repeated bending, twisting, or reaching. Exposure was divided into categories of 0 hours, 0 to less than 2 hours, 2 to less than 4 hours, 4 to less than 6 hours, 6 to less than 8 hours, and 8 hours or more.

Of particular interest were:

• The number of currently employed workers experiencing no episodes of back pain.

• The number of currently employed workers experiencing an episode of back pain lasting 1 week or longer due to repeated activities at their current or most recent job and not due to any accident.

With these data categorized by hours of exposure to workplace risk factors, ORs could be calculated for episodes of back pain due to repeated activities at work for each of the exposure categories and each of the workplace risk factors considered.

Table V–3 presents the estimated number of currently employed workers engaged in strenuous physical activity such as lifting, pushing, or pulling heavy objects. Table V– 4 presents the estimated number of currently employed workers engaged in repeated bending, twisting, or reaching. In each table the estimated numbers are broken down by hours per day engaged in each of the work activities, and by back pain status (either none or an episode lasting at least 1 week due to repeated activities at a current or most recent job and not due to any accident). In addition, ORs are presented. The ORs in Table V–3 clearly indicate that exposure to strenuous physical activity increases the risk of episodes of back pain. The data show a clear positive exposure-response trend: the risk of episodes of back pain increases with an increase in the daily number of hours engaged in strenuous physical activity. Table V–4 shows the same results: the risk of episodes of back pain increases as the number of hours engaged in repeated bending, twisting, or reaching increases. These results are shown graphically in Figure V–1. They indicate that the risk of severe back pain can be reduced substantially by reducing the daily duration of exposure to these risk factors. For example, the risk can be reduced by about half if exposure to these risk factors is reduced from 6 to 8 hours to 2 hours or less per day.

65884

Table V–3 shows that for some exposure categories, the ORs do not increase as exposure increases. The OR for workers engaged in strenuous physical activity for 6 to 8 hours is lower than the OR for workers engaged in strenuous physical activity for 4 to 6 hours. This deviation from an increasing trend, however, does not mean that there is no such trend. NIOSH used its estimated numbers to conduct a logistic regression of episodes of back pain on duration of exposure, adjusting for age and gender. The parameter estimates for each of the two types of exposure were positive and highly statistically significant (p < .01). This means that the increasing trend observed in the relationships between episodes of back pain and duration of exposure is statistically significant.

Table V–3.—Estimated Number of Currently Employed Workers Engaged in Strenuous Physical Activity Such as Lifting,
Pushing, or Pulling Heavy Objects, by Duration and Back Pain Status ¹

		BACK				
HOURS ENGAGED	RS ENGAGED NONE		AT LEAST 1 W REPEATED AC WOR	TIVITIES AT	PERCENT	ODDS RATIO ⁴
	#	% 5	#	% 5		
0	70.960,000	71.7	1,233,700	26.8	1.7	1.00
0–2	7,431,700	7.5	549,200	11.9	6.9	4.25
2–4	5,776,000	5.8	566,100	12.3	8.9	5.64
4-6	4,955,800	5.0	749,500	16.3	13.1	8.70
6–8	3,235,600	3.3	431,800	9.4	11.8	7.68
Over 8	6,669,300	6.7	1,072,200	23.3	13.9	9.25
Total	99,028,400		4,602,500		4.4	

¹Numbers estimated by NIOSH using data from the 1988 NHIS-OHS conducted by NCHS (Exs. 26-1104, 26-1105, 26-1106).

² Estimated number of currently employed workers experiencing no episodes of back pain every day for 1 week or more during the 12 months prior to the survey.

³Estimated number of currently employed workers experiencing an episode of back pain every day for 1 week or more due to repeated activities at their current or most recent job during the 12 months prior to the survey.
⁴The odds ratio approximates the risk of an episode of back pain lasting 1 week or more due to repeated activities at work for

⁴ The odds ratio approximates the risk of an episode of back pain lasting 1 week or more due to repeated activities at work for workers engaged in strenuous physical activity such as listing, pushing, or pulling relative to the risk of an episode of back pain for workers with no such exposure.

⁵ Percentage may not add to 100 due to rounding.

Table V-4.—Estimated Number of Currently Employed Workers Engaged in Repeated Bending, Twisting, or Reaching, by Duration and Back Pain Status¹

		BACK	(PAIN			
HOURS ENGAGED			AT LEAST 1 WEEK DUE TO REPEATED ACTIVITIES AT WORK ³		PERCENT	ODDS RATIO 4
	#	% 5	#	% 5		
0	57,020,000	58.1	501,100	11.0	0.9	1.00
0–2	5,664,100	5.8	288,200	6.3	4.8	5.79
2–4	7,478,000	7.6	553,500	12.2	6.9	8.42
4–6	8,088,800	8.2	736,600	16.2	8.3	10.36
6–8	6,556,800	6.7	766,500	16.9	10.5	13.30

Table V-4.—Estimated Number of Currently Employed Workers Engaged in Repeated Bending, Twisting, or Reaching, by Duration and Back Pain Status 1-Continued

		BACK				
HOURS ENGAGED	NON	IE	AT LEAST 1 WEEK DUE TO REPEATED ACTIVITIES AT WORK ³		ATED ACTIVITIES AT PERCENT	
	#	% 5	#	% 5		
Over 8	13,340,000	13.6	1,697,100	37.4	11.3	14.08
Total	98,148,600		4,543,000		7.1	

¹Numbers estimated by NIOSH using data from the 1988 NHIS-OHS conducted by NCHS (Exs. 26-1104, 26-1105, 26-1106).

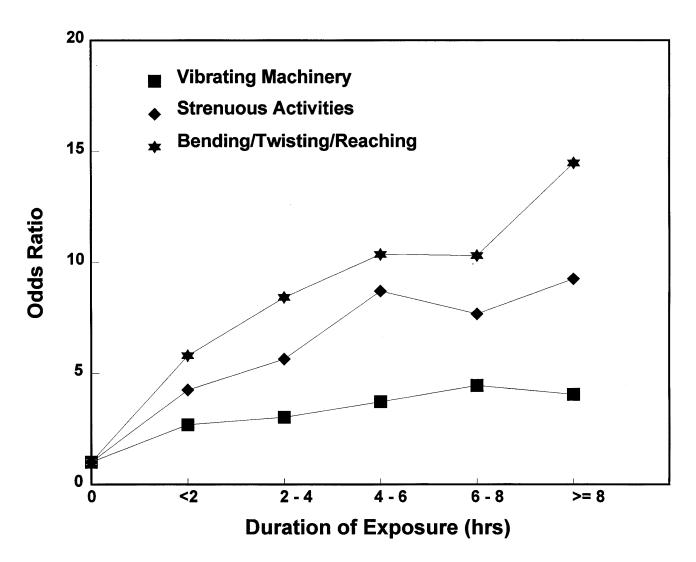
² Estimated number of currently employed workers experiencing no episodes of back pain every day for 1 week or more during the 12 months prior to survey.

³Estimated number of currently employed workers experiencing an episode of back pain every day for 1 week or more due to repeated activities at their current or most recent job during the 12 months prior to the survey. ⁴The odds ratio approximates the risk of an episode of back pain lasting 1 week or more due to repeated activities at work for workers engaged in repeated bending, twisting, or reaching relative to the risk of an episode of back pain for workers with no such exposure.

⁵ Percentage may not add to 100 due to rounding.

BILLING CODE 4510-26-P

Figure V-1. Relationship Between Duration of Exposure and Risk of Back Pain



Source: NIOSH analysis of data (Exs. 26-1104, 26-1105, 26-1106, 26-1107) from the National Health Interview Survey conducted by the National Center for Health Statistics.

Note: The odds ratio approximates the risk of an episode of back pain lasting 1 week or more due to repeated activities at work relative to the risk of an episode of back pain for workers with no such exposure. Work-related exposures include strenuous physical activity; repeated bending, twisting, or reaching; or the hand operation of vibrating machinery. Data excludes bac pain reported from acute injury or trauma.

BILLING CODE 4510-26-C

The ORs calculated from the data provided by NIOSH are very conservative. It is highly likely they underestimate the true ORs for the currently employed population. Only workers suffering episodes of back pain due to repeated activities at their current or most recent job are included. Workers who suffered episodes of back pain at a previous job are excluded. Workers who suffered episodes of back pain due to repeated activities on the job and due to an accident are also excluded. Finally, as observed by Bernard et al. (1993, Ex. 26-439), workers tend to overestimate the amount of time they spend daily at specific activities, particularly when such activities are hard and/or painful. Therefore, exposure is likely to be overestimated, meaning that risks at the lower exposure levels are likely to be underestimated. Despite the limitations of this analysis, the NCHS data clearly show a relationship between episodes of back pain lasting 1 week or longer and duration of exposure to workplace risk factors.

A similar analysis was conducted by Punnett et al. (1991, Ex. 26–39), using data from a case-control study of automobile assembly workers. To determine the relationship between back disorders and both postural stress and daily duration of exposure, the authors estimated the ORs from a logistic regression analysis. Duration of exposure was divided into two categories: 0 to 10% of cycle time and 10% or more of cycle time. Three types of postural stress were examined: any postural stress, mild flexion, and severe flexion. The results of this study, presented in Table V-5 and Figure V-2, show that for any postural stress and for mild flexion, the risk of back disorders was approximately 1.4 times greater for workers exposed for 10% or more of cycle time compared to workers exposed less than 10% of cycle time. For severe flexion, the risk of back disorders was approximately 2 times greater for workers exposed for 10% or more of cycle time than it was for workers exposed less than 10% of cycle time. The greatest increase in risk was seen among workers exposed to severe trunk flexion for more than 10% of cycle time (OR = 8.9 compared to unexposed workers). Thus, this study suggests that reductions in severity or duration of exposure to awkward

trunk postures, even where exposure cannot be eliminated, may reduce risk of back disorders up to 2-fold.

Holmstrom, Lindell, and Moritz (1992, Ex. 26–36) estimated age-standardized prevalence rate ratios to examine the relationship between duration of exposure to different working postures and low-back and neck/shoulder pain in construction workers. Age standardization ia a statistical approach that controls for the effect of age on the health outcome being studied. This is usually done by selecting control subjects that match the ages of the individuals in the study cohort, or by using standardized illness rates for local or national populations. Controlling for age permits the investigator to compare the effect of other variables, such as degree of exposure to a hazard. The age-standardized prevalence ratio is comparable to an age-adjusted odds ratio.

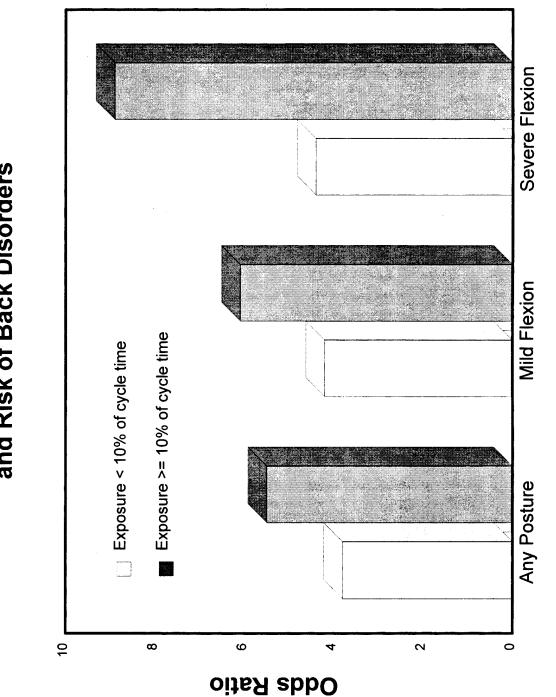
Table V–5.—Estimated Odds of Back Disorders in Workers With Varying Durations and Severities of Exposure¹

TRUNK POSTURE	PERCENT OF CYCLE TIME	ODDS RATIO
Any posture	0–10%	3.8
	>10%	5.5
Mild Flexion	0 to 10%	4.2
	>10%	6.1
Severe Flexion	0 to 10%	4.4
	>10%	8.9

¹ Punnett et al., 1991, Ex. 26-39.

BILLING CODE 4510-26-P

65888



Source: Punnett et al., 1991 (Ex. 26-39)

BILLING CODE 4510-26-C

The results of the Holmstrom study are presented in Tables V–6 and V–7, and in Figure V–3. Three working postures were found to be associated with low-back pain: hands above shoulder level, stooping, and kneeling. In each case, the risk of severe back pain increases with exposure, with the largest increases in risk being associated with more than 4 hours per day of exposure to kneeling or stooping. Table V–6 shows that the greatest risk, associated with kneeling more than 4 hours per day, is 3.5 times greater among exposed workers than among workers with no exposure. These three working positions are also associated with considerable neck/shoulder pain. For this outcome, risk increases with duration of exposure as well. Table V– 7 shows that for neck/shoulder pain, however, the greatest risk is associated with a posture of hands above shoulder level for more than 4 hours per day.

Table V–6.—Estimated Prevalence Rate Ratios of Severe Low-Back Pain in Construction Workers Engaged in a Variety of Postures, by Duration of Exposure¹

POSTURE	HOURS OF EXPOSURE PER DAY	ODDS RATIOS	CONFIDENCE INTERVAL
Hands Above Shoulder Level	<1	1.09	0.8–1.5
	1–4	1.46	1.1–2.0
	>4	1.61	1.0–2.6
Stooping	<1	1.31	0.9–1.8
	1–4	1.88	1.4–2.6
	>4	2.61	1.7–3.8
Kneeling	<1	2.4	1.7–3.3
	1–4	2.6	1.9–3.5
	>4	3.5	2.4–4.9

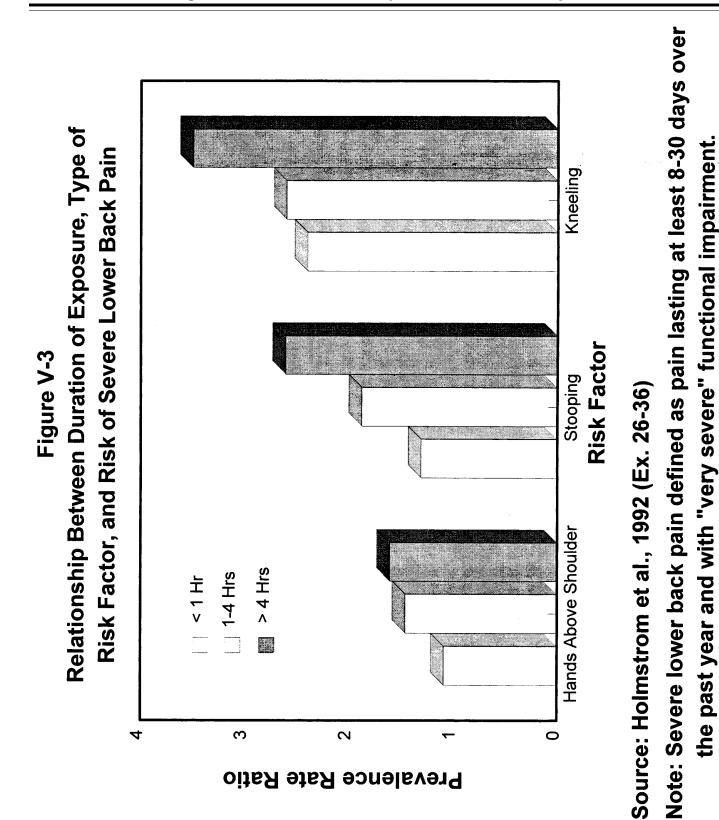
¹ Holmstrom, Lindell, and Moritz, 1992, Ex. 26–36.

Table V–7.—Estimated Prevalence Rate Ratios of Neck/Shoulder Pain in Construction Workers Engaged in a Variety of Postures, by Duration of Exposure¹

POSTURE	HOURS OF EXPOSURE PER DAY	ODDS RATIOS	CONFIDENCE INTERVAL
Hands Above Shoulder Level	<1	1.1	0.8–1.5
	1–4	1.5	1.2–1.9
	>4	2.0	1.4–2.7
Stooping	<1	1.0	0.8–1.3
	1–4	1.4	1.1–1.8
	>4	1.5	1.1–2.1
Kneeling	<1	1.4	1.1–1.8
	1–4	1.4	1.1–1.8
	>4	1.5	1.1–2.1

¹ Holmstrom, Lindell, and Moritz, 1992, Ex. 26–36.

BILLING CODE 4510-26-P



BILLING CODE 4510-26-C

A prospective study by Liles et al. (1984, Ex. 26-33) demonstrated a clear relationship between intensity of exposure to manual handling risk factors and incidence of both total and lost-work-day back injuries. The study is unusual in that healthy workers were followed for over 1 year to determine the annual rate of back disorders. Exposure to manual handling risk factors was measured using a job severity index (JSI). A JSI is a measure of musculoskeletal strain based on weight handled, frequency of lifting, and a worker's physical capacity for lifting. A JSI of 1 or less means that the work task involved handling loads at or less than the worker's physical capacity for lifting. There was no apparent increase in either total or lostwork-day back injuries among workers whose jobs scored below a JSI of 1.5. Above this level, both total and lost-workday injury rates increased dramatically, about 5-fold. The authors interpreted this finding as indicating that there is a threshold exposure level for back injuries due to manual handling and that back injuries can be expected to increase when workers handle loads exceeding their capacities by 50%. These data also suggest that back injury rates can be reduced by as much as 5-fold in manual handling tasks if they are designed to impart a physical load below 1.5 times the physical capacity of the worker, either by reducing

duration of exposure or by reducing load weights or geometries. Figure V–4 graphically presents the relationship between the JSI and back injury rates.

Exposure-response relationships have also been demonstrated for upper-extremity MSDs. As with back disorders, studies have demonstrated that the risk of these illnesses increases dramatically with increasing daily duration of exposure to risk factors. For example, de Krom et al. (1990, Ex. 26-102) used ORs from a case-control study to assess the relationship between duration of exposure and MSDs. The authors estimated ORs from a logistic regression analysis that controlled for sex, age, and the interaction between age and sex to determine whether there was a relationship between CTS and the amount of time workers were engaged weekly in activities requiring a flexed wrist position, and between CTS and the amount of time workers were engaged weekly in activities requiring an extended wrist position. The results of this study, presented in Table V-8 and in Figure V-5, show that for both of these workplace risk factors—activities requiring a flexed wrist position and activities requiring an extended wrist position-the risk of CTS clearly increases as the number of hours spent each week in these activities increases.

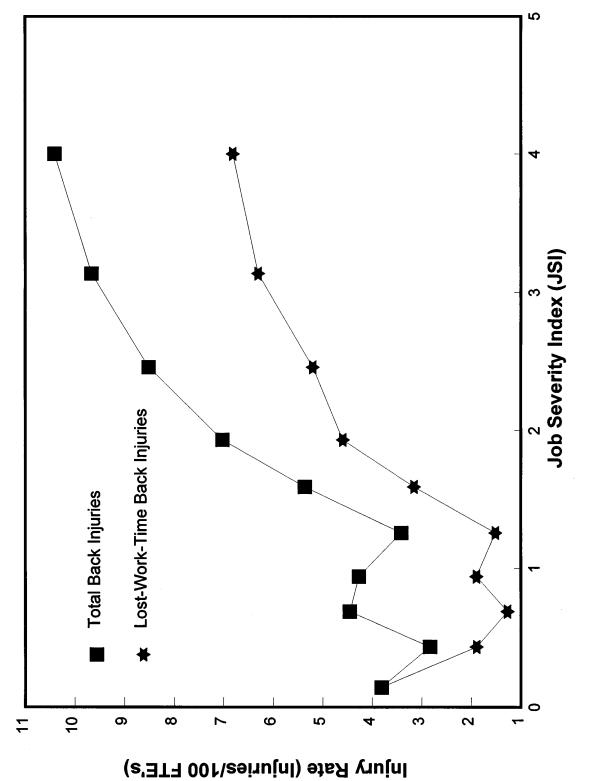
Table V-8.—Estimated Odds of Carpal Tunnel Syndrome in Workers Engaged in Flexed Wrist and Extended Wrist
Activities, by Duration of Exposure ¹

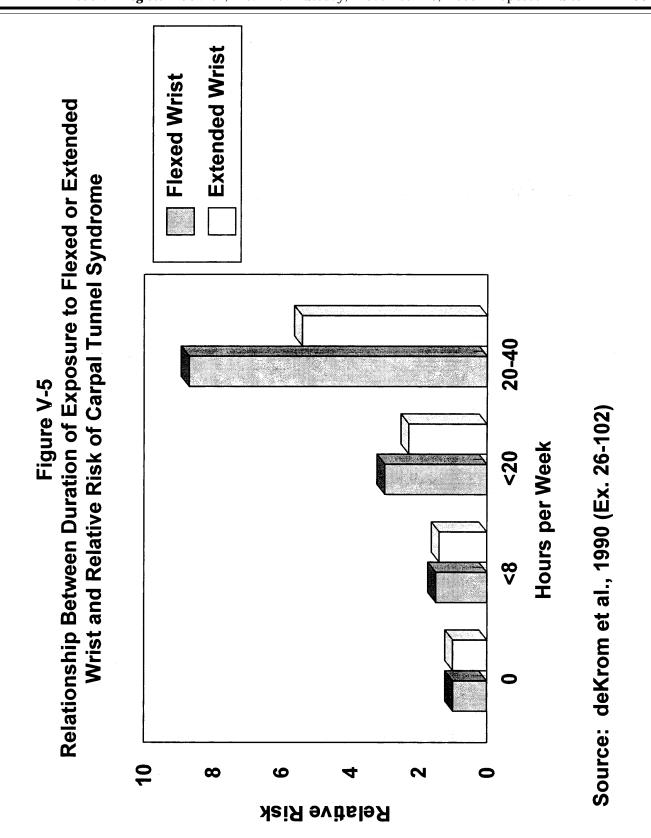
ACTIVITY	HOURS OF EXPOSURE PER WEEK	ODDS RATIOS	CONFIDENCE INTERVAL
Flexed Wrist	0	1.0	
	1–7	1.5	1.3–1.9
	8–19	3.0	1.8–4.9
	20–40	8.7	3.1–24.1
Extended Wrist	0	1.0	
	1–7	1.4	1.0–1.9
	8–19	2.3	1.0–5.2
	20–40	5.4	1.1–27.4

¹ de Krom *et al.*, 1990, Ex. 26–102.

BILLING CODE 4510-26-P





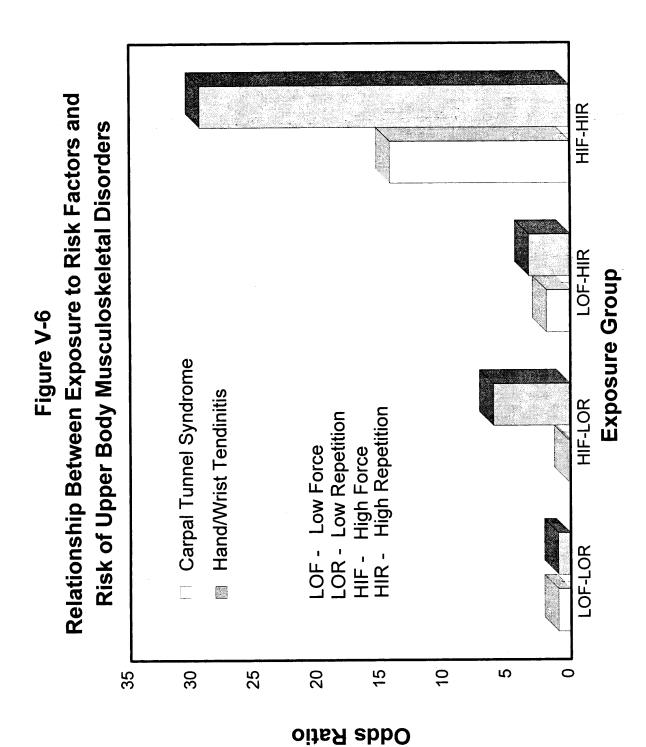


BILLING CODE 4510-26-C

For workers engaged in activities requiring flexed wrists for as few as 8 to 19 hours per week (averaging approximately 1.5 to 4 hours per day), the odds of suffering CTS were three times greater than for workers engaged in activities that did not require flexed wrists. In contrast, the odds of suffering CTS in workers with average daily exposure to activities requiring flexed wrists in excess of 4 hours per day was 8.7 times greater than in workers with no exposure, or almost 3 times greater than for workers exposed less than 4 hours per day. Similarly, for workers engaged in activities requiring extended wrists for as few as 8 to 19 hours per week, the odds of suffering CTS were 2.3 times greater than for workers engaged in activities that did not require extended wrists. The odds of suffering CTS in workers with average daily exposure to activities requiring flexed wrists in excess of 4 hours per day was 5.4 times greater than in workers with no exposure. Thus, for workers engaged in tasks involving flexed or extended wrists for more than 4 hours daily, this study suggests that the risk of CTS can be reduced 2- to 3-fold by reducing daily exposure to less than 4 hours.

The duration of exposure to workplace risk factors is not the only factor associated with increased risk of work-related MSDs. Exposure to multiple workplace risk factors has also been found to be associated with increased risk. For example, in a study of workers at six industrial sites, Silverstein et al. (1986, Ex. 26-1404) studied the relationship between hand/wrist cumulative trauma disorders and exposure to activities requiring low force and low repetition, high force and low repetition, low force and high repetition, and high force and high repetition. Using logistic regression analysis to estimate ORs, these authors reported that the odds of suffering hand/wrist cumulative trauma disorders were 1.0 for workers engaged in low-force and low-repetition activity (*i.e.*, the control group), 3.3 for workers engaged in low-force and high-repetition activity, 5.2 for workers engaged in high-force and low-repetition activity, and 29.1 for workers engaged in high-force and high-repetition activity (see Figure V-6).

BILLING CODE 4510-26-P



Source: Armstrong et al., 1987 (Ex. 26-48); Silverstein et al., 1987 (Ex. 26-34)

BILLING CODE 4510-26-C

Similar findings for CTS were reported for workers in seven industrial sites (also shown in Figure V-6). Using logistic regression analysis to estimate ORs, these authors reported that the odds of suffering CTS were 1.0 for workers engaged in low-force and low-repetition activity (i.e., the control group), 1.8 for workers engaged in high-force and low-repetition activity, 2.7 for workers engaged in low-force and high-repetition activity, and 15.5 for workers engaged in high-force and high repetition activity. Thus, the risk to workers exposed to two risk factors (high repetition and high force) was 7 to almost 10 times higher than the risk to workers exposed to only one risk factor. These data also suggest that risk increases more than linearly with increasing duration or intensity of exposure. Moore and Garg (1994, Ex. 26-1033) reported a similar finding among meat processing workers at risk for upper-extremity disorders. They found that the incidence of all upper-extremity disorders increased by the square of the amount of hand force applied in the job.

Loslever and Ranaivosoa (1993, Ex. 26–161) examined 17 jobs at high risk for CTS. For each job, they measured the amount of time the workers spent with flexed or extended wrists, the degree of flexion or extension, and the amount of force exerted. They found that the prevalence across jobs of CTS in both wrists increased in a dose-dependent manner as the combined exposure to force and flexion across jobs increased. In addition, the combination of force and flexion in the prevalence of bilateral CTS across jobs.

Other supporting evidence for the existence of exposureresponse relationships for upper-extremity disorders includes studies by Viikari-Juntura *et al.* (1994, Ex. 26–873) of neck disorders among machine operators, construction carpenters, and office workers, and a case-control study by English *et al.* (1995, Ex. 26–848) showing an exposureresponse relationship between the rate of wrist flexion/ extension and the ORs for disorders of the thumb.

Punnett (1998, Ex. 26-442) conducted a cross-sectional study in an automobile stamping plant and an engine assembly plant using an exposure-scoring protocol that reflected the intensity and duration of exposure to any of several workplace risk factors (e.g., lifting/lowering, pushing/pulling, repetitive hand motion, awkward postures). The total exposure score had a possible range from 0 to 25 and was divided into quartiles, as indicated in Tables V-9 and V-10. The results are quite consistent, indicating that regardless of whether a case was defined by a physical examination or by self-reported symptoms, the prevalence of illness increased in a dose-dependent manner through exposure levels 13 to 18. Above that level, prevalence appears to hit a plateau. The author suggests that this plateau may be due to a "healthy worker" effect. By this she means that exposures at this level are so severe that workers move out of these jobs quickly, either to other jobs or to disability status. As a result of this relatively high turnover, healthy workers are frequently moved into these jobs. Thus the observed prevalence does not conform to a monotonic dose-response model.

Table V–9.—Prevalence Ratios for MSDs

[Based on Physical Exam]

EXPOSURE SCORE BASED ON CHECKLIST	SHOULDER/UPPER-ARM MSDs	HAND/WRIST MSDs	ALL UPPER- EXTREMITY MSDs
0–6	1.0	1.0	1.0
7–12	2.6	1.9	2.0
13–18	3.6	2.4	2.6
19–25	2.3	2.3	2.8

Table V–10.—Prevalence Ratios for MSDs

[Based on Symptom Reporting]

EXPOSURE SCORE BASED ON CHECKLIST	SHOULDER/UPPER-ARM MSDs	HAND/WRIST MSDs	ALL UPPER- EXTREMITY MSDs
0–6	1.0	1.0	1.0
7–12	2.5	2.0	1.8
13–18	3.8	2.5	2.4
19–25	3.5	2.5	2.3

Source: Punnett, 1998, Ex. 26-442.

Taken together, these studies provide compelling evidence of a causal relationship between exposure to workplace risk factors and an increased risk of developing MSDs. Furthermore, these studies demonstrate that the risk of work-related MSD can be substantially reduced by reducing the frequency or duration of exposure to any workplace risk factor, and by reducing the number of workplace risk factors to which workers are exposed.

6. Summary

The evidence summarized in this section is convincing and consistent. Studies from very different research traditions, and incorporating very different research methodologies, strongly support the causal association of force, awkward postures, static postures, repetition, and vibration with work-related MSD outcomes. The evidence also strongly supports the effects of the four modifying factors on the impact of the exposures and the body's ability to repair the damage. The evidence is less strong in the case of external compression and dynamic factors, partly because of a relative shortage of studies in these areas. But the evidence that does exist is congruent.

In sum, although not all the epidemiological studies reviewed demonstrate significant associations, the overwhelming majority justify a conclusion that the risk factors noted in this section, with effects adjusted by the four modifying factors, cause or exacerbate work-related MSDs. The laboratory evidence in each case provides plausible and demonstrable biologic mechanisms through which these exposures can cause the anatomical and physiological changes characteristic of these disorders. The psychophysical evidence, relying on research that has linked subjective reports of fatigue, discomfort, and exertion to measurable disease rates in industry, further strengthens this conclusion.

7. References

1. Aarås, A., Horgen, G., Bjorset, H.H., Ro, O., Thoresen, M. (1998). Musculoskeletal, visual and psychosocial stress in VDU operators before and after multidisciplinary ergonomic interventions. Applied Ergonomics, 29(5):335–354.

2. Adams, M.A., Hutton, W.C., Stott, J.R.R. (1980). The resistance to flexion of the lumbar intervertebral joint. Spine, 5(3):245–253.

3. Adams, M.A., Hutton, W.C. (1982). Prolapsed intervertebral disc: a hyperflexion injury. Spine, 7:184–191.

4. Adams, M.A., Hutton, W.C. (1985). Gradual disc prolapse. Spine, 10:524–531.

5. Aguayo, A.J. (1975). Neuropathy Due to Compression and Entrapment. In: Dyck, P.J., Thomas, P.K., Lambert, E.H., eds. Peripheral Neuropathy. Philadelphia: W.B. Saunders Co., pp. 688– 713.

6. American National Standards Institute. (1997). ANSI Z–365 Control of Work-Related Cumulative trauma Disorders (Draft). New York: ANSI.

7. Anderson, J.J., Felson, D.T. (1988). Factors associated with osteoarthritis of the knee in the First National Health and Nutrition Examination Survey (HANES I): evidence for an association with overweight, race, and physical demands of work. American Journal of Epidemiology, 128(1):179–189.

8. Armstrong, T.J., Castelli, W.A., Evans, F.G., Diaz-Perez, R. (1984). Some histological changes in carpal tunnel contents and heir biomechanical implications. Journal of Occupational Medicine, 26(3):197–201.

9. Ashton-Miller, J.A. (1998). Response of Muscle and Tendon to Injury and Overuse. In: National Academy of Sciences. Work-Related Musculoskeletal Disorders: The Research Base. Washington, DC: National Academy Press.

10. Backman, C., Boquist, L., Friden, J., Lorentzon, T., Toolanen, G. (1990). Chronic achilles paratenonitis with tendinosis: an experimental model in the rabbit. Journal of Orthopaedic Research, 8:541–547.

11. Bernard, B., Fine, L., eds. (1997). Musculoskeletal Disorders and Workplace Factors. Cincinnati, OH: U.S. Department of Health and Human Services, Public Health Service, Centers for Disease Control, National Institute for Occupational Safety and Health. DHHS (NIOSH) Publication #97–141.

12. Bernard, B., Sauter, S., Petersen, M., Fine, L., Hales, T. (1993). Health Hazard Evaluation Report. Los Angeles Times, Los Angeles, California. U.S. Department of Health and Human Services, Public Health Service, Centers for Disease Control, National Institute for Occupational Safety and Health. HETA Publication #90–013–2277. 13. Bjelle, A., Hagberg, M., Michaelsson, G. (1979). Clinical and ergonomic factors in prolonged shoulder pain among industrial workers. Scandinavian Journal of Work, Environment and Health, 5:205–210.

14. Borg, G.A.V. (1982). Psychophysical bases of perceived exertion. Medicine and Science in Sports and Exercise, 14:377–381.

15. Bovenzi, M., Franzinelli, A., Mancini, R., Cannava, M.G., Maiorano, M., Ceccarelli, F. (1995). Dose-response relation for vascular disorders induced by vibration in the fingers of forestry workers. Occupational and Environmental Medicine, 52:722–730.

16. Brinckmann, P., Johannelweling, N., Hilweg, D., Biggemann, M. (1987). Fatigue fracture of human lumbar vertebrae. Clinical Biomechanics, 2:94–97.

17. Brinckmann, P., Biggemann, M., Hilweg, D. (1988). Fatigue fracture of the human lumbar vertebrae. Clinical Biomechanics, 3(Supplement 1):51–53.

18. Brisson, C., Vinet, A., Vezina, M., Gingras, S. (1989). Effect of duration of employment in piecework on severe disability among female garment workers. Scandinavian Journal of Work, Environment & Health, 15:329–334.

19. Brooks, S.V., Zerba, E., Faulkner, J.A. (1995). Injury to fibers after single stretches of passive and maximally-stimulated muscles in mice. Journal of Physiology, 488:459–469.

20. Buchholz, B., Wells, R.P., Armstrong, T.J. (1988). The Influence of Object Size on Grasp Strength: Results of a Computer Simulation of Cylindrical Grasp. In: Hubbard, M., ed. Proceedings of the 12th Annual Meeting of the American Society for Biomechanics. Held in Urbana, Illinois, September 28-30. Oxford: Pergamon, pp. 851–885.

21. Byström, S. (1991). Physiological Response and Acceptability of Isometric Intermittent Handgrip Contractions. Stockholm, National Institute of Occupational Health. (Arbete och Hälsa, 38).

22. Chang, K.Y., Ho, S.T., Yu, H.S. (1994). Vibration induced neurophysiological and electron microscopical changes in rat peripheral nerves. Occupational and Environmental Medicine, 51:130–135.

23. Chatterjee, D.S., Barwidk, D.D., Petrie, A. (1982). Exploratory electromyography in the study of vibration-induced white finger in rock drillers. British Journal of Industrial Medicine, 39:89–97.

24. Cherniack, M.G., Letz, R., Gerr, F., Brammer, A., Pace, P. (1990). Detailed clinical assessment of neurological function in symptomatic shipyard workers. British Journal of Industrial Medicine, 47:566–572.

25. Cherniack, M., Mohr, S. (1994). Raynaud's phenomenon associated with the use of pneumatically powered surgical instruments. Journal of Hand Surgery, 19A:1008–1015.

26. Cobb, T.K., Cooney, W.P., An, K.-N. (1996). Aetiology of work-related carpal tunnel syndrome: the role of lumbrical muscles and tool size on carpal tunnel pressure. Ergonomics, 39:103–107.

27. Coggan, D., Kellingray, S., Inskip, H., Croft, P., Campbell, L., Cooper, C. (1998). Osteoarthritis of the hip and occupational lifting. American Journal of Epidemiology, 147(6):523–528.

28. Cooper, C., McAlindon, T., Coggon, D., Egger, P., Dieppe, P. (1994). Occupational activity and osteoarthritis of the knee. Annals of the Rheumatic Diseases, 53:90–93.

29. Crisco, J.J., Chelikani, S., Brown, R.K., Wolfe, S.W. (1997). The effects of exercise on ligamentous stiffness in the wrist. Journal of Hand Surgery, 22A:44–48.

30. de Krom, M., Kester, A.D.M., Knipschild, P.G., Spaans, F. (1990). Risk factors for carpal tunnel syndrome. American Journal of Epidemiology, 132(6):1102–1110.

31. Dennet, X., Fry, H.J.H. (1988). Overuse syndrome: a muscle biopsy study. Lancet, 1(8581):905–908.

32. English, C.J., Maclaren, W.M., Court-Brown, C., Hughes, S.P.F., Porter, R.W., Graves, R.J., Wallace, W.A., Pethick, A.J. (1995). Relations between upper limb soft tissue disorders and repetitive movements at work. American Journal of Industrial Medicine 27(1):75–90. 33. Faulkner, J.A., Brooks, S.V. (1995). Muscle fatigue in old animals: Unique aspects of fatigue in elderly humans. Advances in Experimental Medicine and Biology, 384: 471–480.

34. Finelli, P.F. (1975). Mononeuropathy of the deep palmer branch of the ulnar nerve. Archives of Neurology, 32:564–565.

35. General Accounting Office (1997). Worker Protection: Private Sector Ergonomics Programs Yield Positive Results. GAO/HEHS–97–163.

36. Garg, A., Badger, D. (1986). Maximum acceptable weights and maximum voluntary isometric strengths for asymmetric lifting. Ergonomics, 29:879-892.

37. Garg, A., Banaag J. (1988). Maximum acceptable weights, heart rates, and RPEs for one hour's repetitive asymmetric lifting. Ergonomics, 31:77–96.

38. Gerr, F. (1998). Panel on Epidemiology: Risk Factors. In: National Academy of Sciences. Work-Related Musculoskeletal Disorders: The Research Base. Washington, DC: National Academy Press.

39. Goldenhar, L.M., Schulte, P.A. (1994). Intervention research in occupational health and safety. Journal of Occupational Medicine, 36(7):763–775.

40. Goldstein, S.A., Armstrong, T.J., Chaffin, D.B., Matthews, L.S. (1987). Analysis of cumulative strain in tendons and tendon sheaths. Journal of Biomechanics, 20:1–6.

41. Grieco, A., Molteni, G., De Vito, G., Sias, N. (1998). Epidemiology of musculoskeletal disorders due to biomechanical overload. Ergonomics, 41(9):1253–1260.

42. Hagberg, M. (1981). Work load and fatigue in repetitive arm elevations. Ergonomics, 24:543–555.

43. Hagberg, M., Hansson-Risberg, E., Jorulf, L., Lindstrand, O., Milosevich, B., Norlin, D., Thomasson, L., Widman, L. (1990). High risk of problems with the hands in certain occupations. Läkartidningen, 87(4):201–205.

44. Hagberg, M., Morgenstern, J., Kelsh, M. (1992). Impact of occupations and job tasks on the prevalence of carpal tunnel syndrome: a review. Scandinavian Journal of Work, Environment and Health, 12:337–345.

45. Hales, T.R., Bernard, B.P. (1996). Epidemiology of work-related musculoskeletal disorders. Orthopedic Clinics of North America, 27(4):679–709.

46. Hammerskjöld, E., Harms-Ringdahl, K., Ekholm, J. (1992). Reproducibility of carpenters' work after cold exposure. International Journal of Industrial Ergonomics, 9:195–204.

47. Hansson, T., Keller, T.S., Spengler, D.M. (1987). Mechanical behavior of the human lumbar spine. Fatigue strength during dynamic compressive loading. Journal of Orthopaedic Research, 564:479–487.

48. Hedlund, U. (1989). Raynaud's phenomenon of fingers and toes of miners exposed to local and whole-body vibration and cold. International Archives of Occupational and Environmental Health, 61:457–461.

49. Herberts, P., Kadefors, R., Andersson, G., Petersen, I. (1981). Shoulder pain in industry: an epidemiological study on welders. Acta Orthopaedica Scandinavica, 52:299–306.

50. Herberts, P., Kadefors, R., Boman, H. (1980). Arm positioning in manual task: electromyographic study of localized muscle fatigue. Ergonomics, 23:655–665.

51. Herrin, G.D., Jaraiedi, M., Anderson, C.K. (1986). Prediction of overexertion injuries using biomechanical and psychophysical models. American Industrial Hygiene Association Journal, 47:322– 330.

52. Hidalgo, J.A., Genaidy, A.M., Huston, R., Arantes, J. (1992). Occupational biomechanics of the neck: a review and recommendations. Journal of Human Ergology, 21(2):165–181.

57. Hirano, N., Tsuji, H., Oshima, H., *et al.* (1988). Analysis of rabbit intervertebral disc physiology based on water metabolism: changes in normal intervertebral discs under axial vibratory load. Spine, 13:1297–1302.

58. Hjortsberg, U., Rosen, I., Orbaek, P., Lundborg, G., Valogh, I. (1989). Finger receptor dysfunction in dental technicians exposed to high-frequency vibration. Scandinavian Journal of Work, Environment and Health, 15:339–344.

59. Holmstrom, E.B., Lindell, J., Moritz, U. (1992). Low back and neck/shoulder pain in construction workers: occupational workload and psychosocial risk factors. Spine, 17(6):663–671.

60. Hutton, W.C., Adams, M.A. (1982). Can the lumbar spine be crushed in heavy lifting? Spine, 7:586–590.

61. Järvholm, U., Palmerud, G., Karlsson, D., Hergberts, P., Kadefors, R. (1990). Intramuscular pressure and electromyography in four shoulder muscles. Journal of Orthopaedic Research, 9:609– 619.

62. Jensen, M.V., Tuchsen, F., Orhede, E. (1996). Prolapsed cervical intervertebral disc in male professional drivers in Denmark, 1981–1990. A longitudinal study of hospitalizations. Spine, 21(20):2352–2355.

63. Kier, P., Bach, J., Rempel, D.M. (1998). Fingertip loading and carpal tunnel pressure: differences between a pinching and a pressing task. Journal of Orthopaedic Research, 16:112–115.

64. Kivimäki, J., Riihimäki, H., Hänninen, K. (1992). Knee disorders in carpet and floor layers and painters. Scandinavian Journal of Work, Environment and Health, 18:310–316.

65. Klein, M.G., Fernandez, J.E. (1997). The effects of posture, duration, and force on pinching frequency. International Journal of Industrial Ergonomics, 20:267–275.

66. Kourinka, I., Forcier, L., eds. (1995). Work Related Musculoskeletal Disorders (WMSDs): A Reference Book for Prevention. London: Taylor and Francis.

67. Kukkonen, R., Luopajärvi, T., Riihimäki, V. (1983). Prevention of Fatigue Amongst Data Entry Operators. In: Kvalseth, T.O., ed. Ergonomics of Workstation Design. London: Butters worth, pp. 28– 34.

68. Larsson, S.-E, Bengtsson, A., Bodegård, L., Hendriksson, K.G., Larsson, J. (1988). Muscle changes in work related chronic myalgia. Acta Orthopaedica Scandinavica, 59(5):552–556.

69. Liles, D.H., Deivanayagam, S., Ayoub, M.M., Mahajan, P. (1984). A job severity index for the evaluation and control of lifting injury. Human Factors, 26(6):683–693.

70. Linton, S.J. (1990). Risk factors for neck and back pain in a working population in Sweden. Work and Stress, 4(1):41–49.

71. Little, J.M., Ferguson, K.A. (1972). The incidence of the hypothenar hammer syndrome. Archives of Surgery, 105:684–685.

72. Loslever, P., Ranaivosoa, A. (1993). Biomechanical and epidemiological investigation of carpal tunnel syndrome at workplaces with high risk factors. Ergonomics, 36(5):537–555.

73. Lundborg, G., Gelberman, R.H., Minteer-Convery, M., Lee, Y.F., Hargens, A.R. (1982). Median nerve compression in the carpal tunnel: functional response to experimentally induced controlled pressure. Journal of Hand Surgery, 7(3):252–259.

74. Lundström, R., Johansson, R.S. (1986). Acute impairment of the sensitivity of skin mechanoreceptive units caused by vibration exposure of the hand. Ergonomics, 29(5):687–698.

75. Luopajärvi, R., Kourinka, I., Virolainen, M., Holmberg, M. (1979). Prevalence of tenosynovitis and other injuries of the upper extremities in repetitive work. Scandinavian Journal of Work, Environment and Health, 5(3):48–55.

76. Magora A., Schwartz, A. (1976). Relation between the lowback pain syndrome and x-ray findings: degenerative osteoarthritis. Scandinavian Journal of Rehabilitation Medicine, 8:115–125.

77. Marley, R.J., Fernandez, J.E. (1995). Psychophysical frequency and sustained exertion at varying wrist postures for a drilling task. Ergonomics, 38(2):303–325.

78. Marras, W.S., Schoenmarklin, R.W. (1993). Wrist motions in industry. Ergonomics, 36(4):341–351.

79. Marras, W.S., Lavender, S.A., Leurgans, S.E., Rajulu, S.L., Allread, W.G., Fathallah, F.A., Ferguson, S.A. (1993). The role of

three-dimensional trunk motion in occupationally-related low back disorders. Spine, 18:617–628.

80. Marras, W.S., Lavender, S.A., Leurgans, S.E., Fathallah, F.A., Ferguson, S.A., Allread, W.G., *et al.* (1995). Biomechanical risk factors for occupationally related low back disorders. Ergonomics, 38(2):377–410.

81. Marras, W.S., Granata, K.P. (1995). A biomechanical assessment and model of axial twisting in the thoracolumbar spine. Spine, 20:1440–1451.

82. Marras, W.S., Granata, K.P. (1997). Spine loading during trunk lateral bending motions. Journal of Biomechanics, 30:697–703.

83. Mital, A., Fard, H.F. (1986). Psychophysical and physiological responses to lifting symmetrical and asymmetrical loads symmetrically and asymmetrically. Ergonomics, 29:1263–1272.

84. Moore, J.S., Garg, A. (1994). Upper extremity disorders in a pork processing plant: Relationship between job risk factors and morbidity. American Industrial Hygiene Association Journal, 55 (8):703–715.

85. Nathan, P.A., Meadows, K.D., Doyle, L.S. (1988). Occupation as a risk factor for impaired sensory conduction of the median nerve at the carpal tunnel. Journal of Hand Surgery, 13B(2):167–170.

86. Nathan, P.A., Kenniston, R.C., Myers, L.D., Meadows, K.D. (1992). Longitudinal study of median nerve sensory conduction in industry: relationship to age, gender, hand dominance, occupational hand use, and clinical diagnosis. Journal of Hand Surgery, 17A(5):850–857.

87. National Academy of Sciences (1998). Work-Related Musculoskeletal Disorders: The Research Base. Workshop Summary and Papers. Washington, DC: National Academy Press.

88. Neary, D., Eames, R.A. (1975). The pathology of ulnar nerve compression in man. Neuropathology and Applied Neurobiology, 1:69.

89. Nevasier, J.S. (1980). Adhesive capsulitis and the stiff and painful shoulder. Orthopedic Clinics of North America, 11:327–331.

90. Nilsson, T., Burström, L., Hagberg, M. (1989). Risk assessment of vibration exposure and white fingers among platers. International Archives of Occupational and Environmental Health, 61:473–481.

91. Nilsson, T., Hagberg, M., Burström, L. (1990). Prevalence and Odds Ratios of Numbness and Carpal Tunnel Syndrome in Different Exposure Categories of Platers. In: Okada, A., Dupuis, W.T.H., eds. Hand-Arm Vibration. Kanazawa, Japan: Kyoei Press Co., pp. 235– 239.

92. National Institute of Occupational Safety and Health (1994). Revised NIOSH Lifting Equation. Cincinnati, OH: U.S. Department of Health and Human Services, Public Health Service, Centers for Disease Control, National Institute for Occupational Safety and Health. DHHS (NIOSH) Publication #94–110.

93. Odenrick, P., Eklund, J., Malmkvist, A.-K., Örtengren, R., Parenmark, G. (1988). Influence of Work Pace on Trapezius Muscle Activity in Assembly-Line Work. In: Ergonomics International 88: Proceedings of the 10th Congress of the International Ergonomics Association. Held in Sydney, Australia, August 1–5. London: Taylor and Francis, pp. 418–420.

94. Ohlsson, K., Attewell, R., Skerfving, S. (1989). Self-reported symptoms in the neck and upper limbs of female assembly workers. Scandinavian Journal of Work, Environment and Health, 15:75–80.

95. Ohlsson, K., Attewell, R., Paisson, B., Karsllon, B, Balogh, I., Johnsson, B., *et al.* (1995). Repetitive industrial work and neck and upper limb disorders in females. American Journal of Industrial Medicine, 27(5):731–747.

96. Punnett, L. (1998). Epidemiologic Studies of Physical Ergonomic Stressors and Musculoskeletal Disorders. In: National Academy of Sciences. Work-Related Musculoskeletal Disorders: The Research Base. Washington, DC: National Academy Press.

97. Punnett, L., Keyserling, W.M., Chaffin, D.B., Fine, L.T., Herin, G.D. (1991). Back disorders and nonneutral trunk postures of automobile assembly workers. Scandinavian Journal of Work, Environment & Health, 17:337–346.

98. Radwin, R.G., Lavender, S.A. (1998). Work Factors, Personal Factors, and Internal Loads: Biomechanics of Work Stressors. In: National Academy of Sciences. Work-Related Musculoskeletal Disorders: The Research Base. Washington, DC: National Academy Press.

99. Rais, O. (1961). Heparin treatment of peritendinitis crepitans. Acta Chirurgica Scandinavica, 268 (Supplementum).

100. Rempel, D., Keir, P.J., Smutz, W.P., Hargans, A.R. (1997). Effects of static fingertip loading on carpal tunnel pressure. Journal of Orthopaedic Research, 15:422–426.

101. Rempel, E., Dahlin, L., Lundberg, G. (1998). Biological Response of Peripheral Nerves to Loading: Pathophysiology of Nerve Compression Syndromes and Vibration Induced Neuropathy. In: National Academy of Sciences. Work-Related Musculoskeletal Disorders: The Research Base. Washington, DC: National Academy Press.

102. Riley, M.W., Ballard, Cochran, D., Chang (1983). Assembly task performance and ambient temperature: a reliability model. International Journal of Reliability Engineering, 4:61–74.

103. Rohmert, W. (1973). Problems of determination of rest allowances, part 2: determining rest allowances in different human tasks. Applied Ergonomics, 4(3):158–162.

104. Rowe, M.L. (1983). Backache at Work. Fairport, NY: Perington Press.

105. Sakakibara, H., Hashiguchi, T., Furuta, M., Kondo, T., Miyao, M., Yamada, S. (1991). Circulatory disturbances of the foot in vibration syndrome. International Archives of Occupational and Environmental Health, 61:145–148.

106. Sauter, S.L., Chapman, L.J., Knutson, S.J., Anderson, H.A. (1987). Case example of wrist trauma in keyboard use. Applied Ergonomics, 18:183–186.

107. Silverstein, B.A. (1985). The Prevalence of Upper Extremity Cumulative Trauma Disorders in Industry. Ph.D. dissertation, University of Michigan, Ann Arbor.

108. Silverstein, B.A., Armstrong, T., Longmate, A., Woody, D. (1988). Can in-plant exercise control musculoskeletal symptoms? Journal of Occupational Medicine, 30(12):922–977.

109. Silverstein, B.A., Fine, L.J., Armstrong, T.J. (1986). Hand wrist cumulative trauma disorders in industry. British Journal of Industrial Medicine, 43:779–784.

110. Silverstein, B.A., Fine, L.J., Armstrong, T.J. (1987). Occupational factors and the carpal tunnel syndrome. American Journal of Industrial Medicine, 11:343–358.

111. Sjogaard G. (1988). Muscle energy metabolism and electrolyte shifts during low-level prolonged static contraction in man. Acta Physiologica Scandinavica, 134:181–187.

112. Sjogaard G, Sogaard K. (1998). Muscle injury in repetitive motion disorders. Clinical Orthopaedics and Related Research, 351:21–31.

113. Smith, E.M., Sonstegard, D., Anderson, W. (1977). Carpal tunnel syndrome: contribution of the flexor tendons. Archives of Physical and Medical Rehabilitation, 58:379–385.

114. Smith, J.L., Ayoub, M.M., McDaniel, J.W. (1992). Manual materials handling capabilities in non-standard postures. Ergonomics, 35:807–831.

115. Smith, M.J., Karsh, B.-T., Moro, F.B.P. (1998). A Review of Research on Interventions to Control Musculoskeletal Disorders. In: National Academy of Sciences. Work-Related Musculoskeletal Disorders: The Research Base. Washington, DC: National Academy Press.

116. Snook, S.H., Campanelli, R.A., Hart J.W. (1978). A study of three preventive approaches to low back injury. Journal of Occupational Medicine, 20:478–481.

117. Snook, S.H., Ciriello, V.M. (1991). The design of manual handling tasks: revised tables of maximum acceptable weights and forces. Ergonomics, 34(9):1197–1214.

65900

118. Snook, S.H. (1996). A Brief History of Psychophysics. Hopkinton, MA: Liberty Mutual Research Center for Safety and Health.

119. Sperling W.P. (1951). Snapping finger: Roentgen treatment and experimental production. Acta Radiologica, 37:74–80.

120. Stromberg, T., Dahlin, L.B., Brun, A., Lundborg, G. (1997). Structural nerve changes at wrist level in workers exposed to vibration. Occupational and Environmental Medicine, 54:307–311.

121. Syogaard, G. (1996). The Significance of Sustained Muscle Loading Versus Dynamic Muscle Loading at Low Forces in Workplace Design. In: Rempel, D., Armstrong, T., eds. Marconi Computer Input Device Research Conference Proceedings. Berkeley: University of California at Berkeley, p.19.

122. Szabo, R.M., Chidgey, L.K. (1989). Stress carpal tunnel pressures in patients with carpal tunnel syndrome and normal patients, Journal of Hand Surgery, 14A(4):624–627.

123. Takala, E.P., Viikari-Juntura, E (1991). Muscle force, endurance and neck-shoulder symptoms of sedentary workers: an experimental study on bank cashiers with and without symptoms. International Journal of Industrial Ergonomics, 7:123–132.

124. Takeuchi, T., Futatsuka M., Imanishi H., Yamada, S. (1986). Pathologic changes observed in the finger biopsy of patients with vibration-induced white finger. Scandinavian Journal of Work, Environment and Health, 12:280–283.

125. Takeuchi, T., Imanishi, H. (1984). Histopathologic observations in finger biopsy from thirty patients with Raynaud's phenomenon of occupational origin. Journal of the Kumamoto Medical Society, 58:56–70.

126. Takeuchi, T., Takaya, M., Imanishi, H. (1988). Ultrastructural changes in peripheral nerves of the fingers of three vibration-exposed persons with Raynaud's phenomenon. Scandinavian Journal of Work, Environment and Health, 14:31–35.

127. Tichauer, E.R. (1966). Some aspects of stress on forearm and hand in industry. Journal of Occupational Medicine, 8(2):63–71.

128. Tichauer, E.R., Gage, H. (1977). Ergonomic principles basic to hand tool design. American Industrial Hygiene Association Journal, 38:622–634.

129. Thun, M., Tanaka, S., Smith, A.B., Halperin, W.E., Lee, S.T., Luggen, M.E., Hess, E.V. (1987). Morbidity from repetitive knee trauma in carpet and floor layers. British Journal of Industrial Medicine, 44: 611–620.

130. Uchiyama, S., Coert, J.H., Berglund, L., Amadio, P.C., An, K.-N. (1995). Method for measurement of friction between a tendon and its pulley. Journal of Orthopaedic Research, 13:83–89.

131. Vangaard, L. (1975). Physiological reactions to wet-cold. Aviation, Space and Environmental Medicine, 46:33–36.

132. Viikari-Juntura, E., Riihimäki, H., Tola, S., Videman, T., Mutanen, P. (1994). Neck trouble in machine operating, dynamic physical work and sedentary work: a prospective study on occupational and individual risk factors. Journal of Clinical Epidemiology, 47(12):1411–1422.

133. Vincent, M.J., Tipton, M.J. (1988). The effects of cold immersion and hand protection on grip strength. Aviation, Space and Environmental Medicine, 59:738–741.

134. Vingärd, E., Alfredsson, L., Goldie, I., Hogstedt, C. (1991). Occupation and osteoarthrosis of the hip and knee: a register-based cohort study. International Journal of Epidemiology, 20(4):1025– 1031.

135. Waters, T.R., Putz-Anderson, V., Garg, A., Fine, L.J. (1991). Revised NIOSH lifting equation for the design and evaluation of manual lifting tasks. Ergonomics, 36(7):749–776.

136. Westgaard, R.H., Aarås, A. (1984). Postural muscle strain as a causal factor in the development of musculo-skeletal illness. Applied Ergonomics, 15(3):162–174.

137. Wieslander, G., Norbäck, D., Göthe, C.J., Juhlin, L. (1989). Carpal tunnel syndrome (CTS) and exposure to vibration, repetitive wrist movements, and heavy manual work: a case-referent study. British Journal of Industrial Medicine, 46(1):43–47. 138. Wren, T.R., Beaupre, G.S., Carter, D.R. (1998). A model for loading-dependent growth, development, and adaption of tendons and ligaments. Journal of Biomechanics, 31:107–114.

139. Zipp, P., Haider, E., Halpern, N., Fohmert, W. (1983). Keyboard design through physiological strain measurements. Applied Ergonomics, 14(2):117–122.

D. Pathogenesis and Pathophysiologic Evidence for Work-Related Musculoskeletal Disorders

1. Overview

An extensive body of scientific research and information has led to the conclusion that specific work factors, combinations of these factors, and modifying attributes or conditions contribute to the development and manifestation of work-related musculoskeletal disorders (MSDs). The term "work-related" refers to the performance of work tasks or working in a specific work environment that significantly contributes to the pathogenesis or manifestation of these multifactoral conditions (World Health Organization, 1985, Ex. 26–1040). The multifactoral nature of many of these MSDs, including the potential contribution of pre-existing or non-work factors to the pathogenesis of some workrelated MSDs, is recognized. Other sections of this document present epidemiologic and biomechanical evidence that addresses the association of work factors and certain MSDs. This section describes the pathogenic and pathophysiologic mechanisms that establish the biological plausibility of the findings of the epidemiologic and biomechanical observations included in the earlier sections and in the Appendices (Ex. 27-1).

The pathogenesis of work-related MSDs can refer to either single, point-in-time injuries, associated with work tasks that result in activities in which tissue tolerance is acutely exceeded, or circumstances in which the performance of specific work tasks or combinations of tasks over a prolonged period of time results in small and repeated tissue damage to muscles, tendons, joints, or nerve structures (Association of Schools of Public Health/NIOSH, 1986, Ex. 26-1323; Putz-Anderson, Doyle, and Hales, 1992, Ex. 26-419; Rempel, Harrison, and Barnhart, 1992, Ex. 26–520). Work activities suggested as potential factors in the development or expression of work-related MSDs include high rates of task repetition; excessive force requirements; static postures; awkward work postures; vibration; cold temperatures; weight of loads lifted, pushed, or pulled; position of a load in relationship to the spinal axis; frequency and duration of materials handling task performance; hand coupling; dynamics of lifting (e.g., muscle velocity and acceleration); lack of sufficient rest or recovery periods; overtime; piecework; and other issues (Armstrong, 1986, Ex. 26-928; Armstrong et al., 1987, Ex. 26-48; Bergquist-Ullman and Larsson, 1977, Ex. 26-933; Chaffin and Park, 1973, Ex. 26–1115; Frymoyer et al., 1980, Ex. 26-707; Johanning et al., 1991, Ex. 26-1228; Klein et al., 1984, Ex. 26-972; Marras et al., 1993, Ex. 26-170; Rempel, Harrison, and Barnhart, 1992, Ex. 26-520; Silverstein, 1985, Ex. 26-1173; Silverstein, Fine, and Armstrong, 1986a, Ex. 26-1153, 1986b, Ex. 26-1404; Snook, Campanelli, and Hart, 1978, Ex. 26-35; Stock, 1991, Ex. 26-1010; Waters et al., 1993, Ex. 26-521; Waters, 1994, Ex. 26-1403).

To accomplish motion and work, muscle, nerves, connective tissue, and skeleton are affected by a number of external and internal physical demands causing metabolic and compensatory tissue reactions. For example, the forceful, static, continuous, and/or repetitive demands made by manufacturing assembly work or manual materials handling can alter the function and integrity of specifically affected tissues. This can lead to the development and clinical manifestation of MSDs such as tendinitis, epicondylitis, rotator cuff syndrome, or low-back pain. External demands can include direct pressure or tissue friction. As an illustration, prolonged or excessive force exerted over the base of the palm (by tools, handles, etc.) during assembly tasks can damage the median nerve in the palm, causing signs and symptoms of carpal tunnel syndrome (CTS). Internal responses can include inflammatory responses to tissue injury, neurochemical changes, and altered metabolism. For example, a lumbar disc herniation from repetitive lifting of heavy loads can compress a spinal nerve root, with subsequent nerve root edema, altered tissue metabolism, production of inflammatory mediators, and expressed signs and symptoms of lumbar radiculopathy.

The consequences of these external and internal demands associated with work activities can include a spectrum of symptoms or clinical findings, such as subtle or obvious inflammation, pain, swelling, restricted movement, and tissue damage diagnosed as muscle strain or tear, ligamentous or cartilage injury, tendinitis or tenosynovitis, bursitis, nerve entrapment, disc herniation, or degenerative joint or disc disease. This does not mean that a precise doseresponse relationship between task factor exposure and disease exists for each of these work-related MSDs. Clear and consistent patterns exist, however, among the epidemiologic studies, biomechanical models, and pathogenetic and pathophysiologic explanations for many work-related MSDs (Gordon, Blair, and Fine, 1994, Ex. 26-1399; National Academy of Sciences, 1998, Ex. 26-37; Bernard and Fine, 1997, Ex. 26–1).

Factors specific to the individual can also affect the development and/or manifestation of pathology. These include, for example, preexisting injuries or illnesses (such as diabetes, degenerative joint disease, or rheumatoid joint disease); individual susceptibility to injury or tissue damage (related to anthropometric characteristics, physical conditioning, age, or genetics); and avocational activities or hobbies. These can interact in a complex fashion, such that work acts either as a causative, contributing, or accelerating factor in the development and/or manifestation of disease (Putz-Anderson, Doyle, and Hales, 1992, Ex. 26-419; Rempel, Harrison, and Barnhart, 1992, Ex. 26-520). However, although non-work risk factors can influence the development or expression of MSDs, their role is generally not as important as workplace risk factors because the duration and intensity of work are seldom matched in the non-work settings. Additional important considerations pertain to interactions between co-existing MSDs. For example, once an MSD is established, subsequent physical compensatory changes can further predispose an individual to the development of additional MSDs. When injury causes an altered posture, decreased range of motion, or weakness or ability to respond to tactile feedback to one joint or region, there is often increased risk of injury to another joint or region due to compensatory, increased loading. One example is the loss of tactile feedback from CTS, leading to greater hand force output that in turn contributes to the development of tendinitis or epicondylitis.

Section D.2 discusses the interaction between work demands and the responses of skeletal muscle, tendon, ligament, nerve, blood vessels, joint, and cartilage. It reviews the biological plausibility of an association between workplace factors and work-related MSDs of the spine and upper and lower extremities. It also considers the contributions of age, genetics, gender, cigarette smoking, and avocational activities to the pathogenesis and pathophysiology of work-related MSDs.

Section D.3 focuses on vibration. A separate section on vibration is included here because real specificity exists for this risk factor. Vibration can be reliably linked with specific outcomes: damage to vessels and small, unmyelinated nerve fibers in the fingers. In contrast, most of the other tissue disorders discussed in Section D result from a combination of exposures.

2. Pathogenesis and Pathophysiology of Work-Related Tissue Injury

a. Skeletal Muscle. There are several explanations for the development of work-related skeletal muscle disorders. Acute muscle tears, an extreme example of work-related skeletal muscle disorders, may develop when task demands exceed muscle tissue tolerance. While this may occur during any type of muscle contraction, it is much more common during eccentric contraction (*i.e.* during muscle lengthening to control, rather than initiate, an action), perhaps due to the nature of muscle recruitment of fibers with less oxidative capacity (Friden and Lieber, 1994, Ex. 26-546). Yet even low-force, static, or prolonged muscle activities commonly noted in a variety of manufacturing and office settings have the potential to cause or contribute to the development of work-related skeletal muscle disorders (Hagg, 1991, Ex. 26-427; Henneman and Olson, 1965, Ex. 26-139; Herberts et al., 1984, Ex. 26-51; Jarvholm et al., 1989, Ex. 26-967; Murthy et al., 1997, Ex. 26-307; Sjogaard, 1988, Ex. 26-206; Sjogaard and Sjogaard, 1998, Ex. 26-1322). Muscle recruitment patterns with low-extension, repetitive, or static activities may selectively injure low-threshold and more easily recruited muscle fibers, which have been referred to as "Cinderella fibers" because of their constant activity (Henneman and Olson, 1965, Ex. 26-134; Lieber and Friden, 1994, Ex. 26-559). Alternatively, hypoxia and metabolic abnormalities (fatigue), inflammatory responses, inadequate rest pauses, and repair mechanisms appear to explain some of these skeletal muscle disorders associated with certain jobs or tasks (Armstrong et al., 1993, Ex. 26-1110; Bigland-Ritchie, 1983, Ex. 26–76; Faulkner and Brooks, 1995, Ex. 26– 1440; Herberts et al., 1984, Ex. 26-51; Sjogaard, 1988, Ex. 26-206; Sjogaard and Sogaard, 1998, Ex. 26-1322). Electromyography (EMG) has helped researchers to better understand skeletal muscle responses to work tasks, estimate muscle loading with activity and intramuscular pressure generation, and comprehend the development of muscle fatigue (Chaffin, 1973, Ex. 26-876; Chaffin and Andersson, 1991, Ex. 26-420; Dolan et al., 1999, Ex. 26-819; Lieber and Friden, 1994, Ex. 26-559; Nieminen et al., 1993, Ex. 26-1382; NIOSH, 1992, Ex. 26-1325). In addition, at least one study has demonstrated a significant impact of ergonomic interventions on diminishing both EMG-observed trapezius loading and sick time due to skeletal muscle morbidity (Aarås, 1994a, 1994b, 1987, Exs. 26-892, 26-62, 26 - 1034).

Skeletal muscle is a highly evolved tissue with specialized contractile properties and an exceptional capacity to adapt and change. The bodybuilder's ability to rapidly build muscle bulk and the weakness and atrophy that come with prolonged bed rest or disuse are two examples of this "plasticity." Individual muscle fibers have a unique capacity to convert chemical energy into a specific level of timelimited mechanical work (capacity and endurance). There are hundreds of skeletal muscles in the human body, each responsible for specific motions of bone and joints, that permit work performance. In the setting of normal physiologic responses, the central nervous system (CNS) releases nerve impulses which activate motor units, causing muscle contraction, tendon tension, and movement of bones and joints. Each skeletal muscle is attached to a site of origin, transitions through a myotendinous junction, and attaches to bone as tendon, sometimes crossing joints along the way.

The components of each skeletal muscle include muscle fibers, connective tissue, and nerve endings. Muscle fibers, in turn, are composed of contracting elements called myofibrils. These myofibrils contain thin (actin, troponin, and tropomyosin proteins) and thick (myosin protein) filaments that slide over each other, resulting in muscle contraction. The myofilaments are arranged in compartments (sarcomeres) separated from each other by thin zones of dense material (Z-lines). Upon stimulation from a motor nerve impulse, altered muscle membrane permeability (depolarization) releases calcium ions, which subsequently create cross-bridging between muscle filaments and resultant contraction. Skeletal muscle is covered by a connective tissue called the epimysium, which is contiguous with the perimysium, a septum that separates the muscle into muscle fiber bundles. These muscle fiber bundles further subdivide into individual muscle fibers surrounded by an endomysium. The connective tissue permits the passage of blood vessels and nerves through the skeletal muscle to the muscle fibers, and also contributes to the mechanical characteristics of the muscle, especially with respect to resistance to stretching or deformation.

Peripheral nerves traverse the connective tissue to carry (motor) impulses from the CNS to the muscle, attaching at the neuromuscular junction. The functional unit of a muscle is called the motor unit, and is composed of motor neurons and the muscle fibers they control. Small motor units, with a nerve fiber controlling a few muscle fibers, are located in areas such as the hand where fine motor tasks are performed. These smaller units allow contraction at lower forces. Larger units are located in the leg, where a single nerve fiber can activate hundreds or thousands of muscle fibers to permit gross motor tasks. When a nerve impulse activates a motor unit, all of the fibers in that unit contract simultaneously. The response of the entire muscle depends on several factors. After a nerve impulse, a certain number of motor units will contract in response. As the impulse increases, more units are recruited and greater force results. When stimulation occurs prior to relaxation, a larger contraction (or summation) will evolve. The size, temporal sequencing, and frequency of the stimulus will determine if a muscle reaches maximal contraction, with responses maintained until stimulation ceases or fatigue occurs. Sensory feedback control occurs via muscle spindles that sense the length and speed of contraction or stretch of the muscle fibers.

Muscle power also depends on the composition of the fibers and muscle length. Type I (slow) fibers are smaller, have a large capacity \overline{for} aerobic work, take a longer time to reach peak tension, and permit sustained, low-level muscle activity. Type II (fast) fibers quickly reach peak tension and help with short-duration, intensive activity. Type II fibers, however, fatigue quickly. With disuse, type II fibers are the first to atrophy (Chaffin and Andersson, 1991, Ex. 26-420). Skeletal muscles at their relaxed length generate the greatest amount of tension. At resting length, there is optimal overlap between the thick and thin filaments to permit maximal shortening. As the muscle contracts, there is greater overlap and less potential to contract further. When muscles are stretched, there is less overlap, and therefore, less tension can be generated (Chaffin and Andersson, 1991, Ex. 26-420). As discussed above, the

amount and characteristics of the passive connective tissue in the specific muscle also determine the tension developed when muscles are stretched.

Individual muscle fibers have a unique capacity to convert chemical energy into a specific level of time-limited mechanical work (capacity and endurance). This chemical energy is transported in the form of activated phosphorylated molecules, primarily adenosine triphosphate (ATP). Energy release to accomplish muscle contraction is provided by the splitting off of a phosphate group from adenosine triphosphate (ATP), which converts the ATP to adenosine diphosphate (ADP). Phosphocreatine enables ADP to be converted back to ATP, thereby resupplying the muscle fiber with energy and permitting the contraction to continue for brief periods. With persistent contraction, ATP resynthesis occurs under aerobic (with oxygen) or anaerobic (without oxygen) conditions. During low to moderate exertion, aerobic conditions predominate. The exhaustion of these energy stores can lead to fatigue, and in extreme cases, injury to the muscle tissue itself (Armstrong, Warren, and Lowe, 1994, Ex. 26-525; Chaffin and Andersson, 1991, Ex. 26-420; Lieber and Friden, 1994, Ex. 26-559). Heat is also generated and expended as a result of this metabolic activity.

Researchers have described several types of muscle contraction. In isometric (static) contraction, the external length of the muscle remains fixed, despite sliding of myofibrils. High muscle tension is generated because there is no expenditure of energy to shorten the muscle. During isotonic contraction, muscle length changes while the tension remains constant. Energy is expended to permit this change in muscle length to occur. Concentric contraction involves muscle shortening. An example of this is when the biceps muscle contracts and shortens during elbow flexion. Eccentric contraction describes contraction during muscle lengthening, as when muscle activity is required to control an action rather than to initiate it. Velocity of contraction affects the tension a muscle generates, with less force generated as the velocity of shortening increases. This relates to the length of the muscle, discussed above, and friction. Endurance depends on the composition of fibers and the percentage of maximal muscle force (Chaffin and Andersson, 1991, Ex. 26-420; Lieber and Friden, 1994, Ex. 26-559). At efforts under 15% of maximal force, endurance can reach 45 minutes (Lieber, 1992, Ex. 26-433). As muscle approaches 35% of maximal force, endurance time decreases to approximately two minutes, and as exertion approaches 100%, endurance time approaches zero (Chaffin and Andersson, 1991, Ex. 26-420, p. 49). Gradual exercise programs, however, have the capacity to improve muscle strength and endurance.

Muscle proteins allow muscle fibers to stretch and to elastically recoil to their resting length. If a muscle is stretched excessively, these mechanoelastic properties of muscle fiber are exceeded and observable physical damage is incurred. There is an important distinction between injuries that are the result of muscle activities that exceed these mechanoelastic capacities of muscle, and injuries that have their origins in activities that are below maximum muscle capacity. The latter may involve sequential or stereotyped patterns of work, whose execution becomes compromised by pain or fatigue. In fact, the bulk of modern work involves activities that neither challenge nor exceed the mechanical limits of muscle fibers.

The types of injury acquired during more routine function involve potentially complex metabolic and neurologic processes. Changes in muscle morphology and fiber type

65902

(gene expression), in muscle fatigue and failure (metabolic function), and in loss of centrally mediated coordinated movement (dystonia) are all examples of the biochemical and neurologic origins of some types of muscle injury. These mechanisms, rather than gross patho-anatomic injury and repair, are a major focus of current research on work-related muscle injury.

Muscle tissue has a high intrinsic repair capacity and can effectively adapt to diverse biomechanical loads. Understanding the divergent paths of successful learning and adaptation or injury and degeneration requires an understanding of physiology (Pette, 1980, Ex. 26–1304).

There are three events associated with muscle injury. While injury related to mechanical contraction is usually caused by stretch (eccentric contraction), injury may also occur during muscle shortening (concentric contraction), or while maintaining the muscle at a constant level of stretch and tension (isometric contraction). The basic mechanism is a mismatch between external load and internal contractile capacity. This results in mechanical disruption between the sarcomeres along the Z-lines. The outcome is inflammation, the sensation of muscle soreness, and triggering of repair processes.

A second injury mechanism is fatigue, in which there is an activity-related perception of raised effort or an inability to sustain force. Muscle fatigue occurs when physical tasks require high-power, short-duration repetitive contractions, or when there are low-power, sustained or repetitive contractions (Faulkner and Brooks, 1995, Ex. 26–1410). Fatigue has consequences for task performance and includes both rapidly reversible and non-reversible manifestations.

As a muscle becomes fatigued, it produces a distinct electrical signal that can be picked up by electromyography (EMG). The EMG signal is measured by placing electrical transducers on the skin surface over the muscle, or by inserting a needle or small wire directly into the muscle. EMG measurements are most often taken where muscles are well-defined and accessible. EMG has other uses. EMG has been an important tool in measuring effort and fatigue in the large muscles of the neck and shoulders. Recorded EMG voltage reflects the sum of several motor unit potentials. The primary usefulness of surface EMG in work settings is to estimate muscle tension associated with task performance from measured myoelectric activity. Since many factors affect the relationship between muscle force and the amplitude of myoelectric activity, several methods are used to improve the correlation (Chaffin and Andersson, 1991, Ex. 26-420; Dolan et al., 1999, Ex. 26-819; NIOSH, 1992, Ex. 26–1325). Individual-and activity-specific calibration can be performed by measuring myoelectric activity and external moments while a subject performs graded activity. Normalization can be employed by measuring one isometric maximum voluntary contraction (MVC) and reporting the activity as a percentage of MVC. This appears to correlate reasonably with load moments calculated from other models (Nieminen, 1993, Ex. 26-1382). Measurements of myoelectric activity can then be used to estimate load moments or forces during the performance of more complex tasks in a variety of work settings. Fatigue can also be assessed: muscle activity is observed to show an increased amplitude and decreased frequency in the myoelectric signal with fatigue (Chaffin and Andersson, 1991, Ex. 26-420; Chaffin, 1973, Ex. 26-876; Lieber and Friden, 1994, Ex. 26-559). This is consistent with laboratory observations of the response in fatigued muscle fiber (Bigland-Ritchie et al., 1983); the authors hypothesize that this may be a

physiologic adaptation'slower muscles are able to generate higher forces.

Dolan *et al.* (1999, Ex. 26–819) recently validated the usefulness of this technique in evaluating dynamic lumbar spine loading. The authors studied eight male subjects who performed lifting tasks from floor height (boxes weighing 6.7 and 15.7 kg). L5–S1 joint moments were assessed using force plates and by measuring the EMG activity of the erector spinae muscles. The two assessment methods yielded similar peak extensor moments, equivalent to spinal compressive forces of 2.9 to 4.8 kN. The researchers did note, however, that there were small deviations during lifts requiring a vigorous upward thrust from the legs, and that additional force-plate data would mildly improve correlation in these settings.

A third injury mechanism (after mechanical contractionrelated injury and muscle fatigue) is the release of neurohumoral substances and changes in electrolyte balance. Neuro-humoral substances are chemicals that affect cell membranes and cell function and excite afferent nerves. Muscle pain, inflammation, and ischemia, or sustained static contraction, lead to release of potassium chloride, lactate, arachidonic acid, bradykinins, serotinin, and histamine. In addition to producing pain, these agents can excite chemosensitive afferents-gamma muscle spindles-that respond to stretch. It is hypothesized that increased spindle excitation can cause the stiffness and pain of "myalgia" (Johannson and Sojka, 1991, Ex. 26-968). There is substantial evidence that these mechanisms of tissue injury can produce a distinct MSD pattern, particularly when the work stressors are not sufficiently intense to produce outright mechanical injury. At even 10% of MVC, muscle oxidation declines significantly (Murthy et al., 1997, Ex. 26-307). Proprioceptive accuracy and efficiency are also significantly limited under conditions of fatigue. The loss of accuracy and fine control in hand-intensive tasks, such as manual tool use, requires greater muscle recruitment and correction, further increasing demands on muscle.

Several mechanical and physiologic muscle responses are involved in the generation of muscle forces and motion of skeletal structures that relate to the development of pathology. Coordination of muscle activity to manipulate bones and joints involves initiation by agonist muscles, with regulatory contributions from synergistically and antagonistically acting muscles. The forces generated by these muscles around a joint produce load moments on the joint. This can cause compression or rotation at the joint with secondary effects on the joint cartilage or bone.

An acute muscle tear is a point-in-time injury that results when the force demands exceed the muscle tissue mechanical tolerance. This can occur during rapid intentional movement or during a loss of balance, such as in a fall. Often there is rapid stretching of muscle in addition to contraction (Lieber and Friden, 1993, Ex. 26–160), and injuries are generally worse when muscle is in its stretched position (Macpherson, Shork, and Faulkner, 1996, Ex. 26– 165). Healing requires 1 to 4 weeks (Ashton-Miller, 1999, Ex. 26–414; Brooks and Faulkner, 1990, Ex. 26–85), and there is potential for decreased strength after healing is achieved.

After injury, satellite cells proliferate to repair the muscle damage. As people age, fewer satellite cells are observed in muscle tissue; this may explain the delayed recovery in injured older workers (Carlson, 1994, Ex. 26–530). However, muscle rupture may also occur when mechanical disruption of sarcomeres produces an inflammatory response (free radicals, cytosolic enzymes, phagocytosis) with an increased

65904

susceptibility to delayed muscle tear (Faulkner and Brooks, 1995, Ex. 26–1410).

Reduced blood flow and increased transmural muscle pressure appear to be important predisposing factors to injury (Armstrong et al., 1993, Ex. 26-1110; Kilbom, 1994, Ex. 26-1352; Sjogaard and Sogaard, 1998, Ex. 26-1322). The reduced blood flow that is characteristic of static contraction and increased transmural pressure is reversible. However, there is additional evidence that the pattern of reduced flow, injury and diminished repair, and chronic fiber damage all contribute to muscle pain (Lindman et al., 1991, Ex. 26-976). Sufficient blood flow to skeletal muscle is essential for contraction, since force development depends on the conversion of chemical to mechanical energy. EMG studies show increased EMG activity in repetitive and stereotyped work in the setting of myalgia. All of this points to the particular problems of continued use of muscle that has already sustained injury, since the normal processes of adequate blood supply and oxygenation, ability to sustain contraction, and the capacity for repair are all compromised. Prolonged skeletal muscle contraction can produce other complications related to elevated intramuscular pressure. Secondary ischemia and disruption of the transportation of nutrients and oxygen can produce intramuscular edema (Sjogaard, 1988, Ex. 26-206). This is compounded when recovery time between contractions is insufficient. Eventually, muscle membrane damage, abnormal calcium homeostasis, free radicals, other inflammatory mediators, and degenerative changes can occur (Sjogaard and Sjogaard, 1998, Ex. 26-1322).

It is also important to recognize that sustained injury appears to involve the excitation of specific neural pathways, rather than occurring as the result of simple repetitive tonic activities. The implications are that simple overuse is remediable and apparent functional loss is often a protective mechanism against depleting muscle cells' energy stores. However, more complex muscle injury involves changes in nerve-muscle interaction and inflammatory changes, and continued use and insult can cause more chronic aggravation.

Several studies appear to support belief in these pathogenic mechanisms. Veiersted et al. (1993, Ex. 26-1154) performed EMG studies on subjects performing machinepaced packing work. Individuals with symptoms of trapezius pain had fewer rest pauses and a shorter total duration of rest pauses, suggesting higher levels of muscle fiber activity. Aarås (1987, Ex. 26–1034) demonstrated that reduction of trapezius muscle activity to less than 2% of MVC in assembly workers reduced sick time. Interesting pathophysiologic findings were noted by Larsson et al. (1990, Ex. 26–1141) when they evaluated trapezius muscle biopsies and blood flow in assembly workers with localized chronic myalgia related to static loading during assembly work. In symptomatic workers, reduced muscle blood flow and pathologic changes (ragged red fibers indicating disturbed mitochondrial function were confined to the type I fibers) were recorded. Myalgia was correlated with reduced local blood flow and the presence of mitochondrial changes.

Other authors have noted elevated serum levels of muscle enzymes, particularly creatine kinase, in delayed onset muscular soreness following unaccustomed muscle exertion (Armstrong, 1990, Ex. 26–703; Newham *et al.*, 1983a, Ex. 26– 395; Schwane *et al.*, 1983, Ex. 26–716). This is followed by degenerative changes in sarcomeres followed by regeneration and repair within about 2 weeks (Newham *et al.*, 1983b, Ex. 26–741; Ogilvie *et al.*, 1988. Ex. 26–189).

It must also be appreciated that work does not have to be repetitive or forceful to cause MSDs. Static postures involve repeated and prolonged low force contraction of lowthreshold motor units. Although the total workload is low, the individual muscles and muscle fibers may approach their maximal capacity, which can lead to injury (Hagg, 1991, Ex. 26–427). For example, intramuscular pressures associated with static muscle contraction have the potential to cause muscle tissue injury. The magnitude of intramuscular pressure varies significantly depending on individual muscle characteristics (there are greater pressures in contracting bulky muscles as opposed to thin ones) and location (constricting fascial compartments and adjacent bony structures may increase pressures reached during contraction) (Sjogaard and Sogaard, 1998, Ex. 26-1322). Muscle activity and position also determine intramuscular pressures. Herberts et al. (1984, Ex. 26-51) demonstrated that increased hand loads and larger degrees of arm elevation will increase EMG activity and intramuscular pressures in shoulder girdle muscles (deltoid, infra- and supraspinatus, trapezius). This may be noted during static work tasks adopted to stabilize hand tools near shoulder heights during assembly or construction. While very forceful muscle contractions may produce intramuscular pressures that exceed systemic blood pressure, supravenous intramuscular pressures exceeding 40 to 60 mm Hg have even been observed in the supraspinatus muscle during static contractions of less than 10% of MVC (Jarvholm et al., 1989, Ex. 26-967; Sjogaard et al., 1996, Ex. 26-213). Therefore, muscle pressures during low-force static work may approach the range of diastolic pressures. Of importance, diastolic pressures are more significant than mean blood pressures for maintaining blood flow in lowflow situations (Sjogaard et al., 1986, Ex. 26-207), resulting in the potential for damage to muscle tissues. The mechanism of muscle injury associated with elevated intramuscular pressures relates to secondary abnormalities of microcirculatory regulation caused by these pressure increases. As a result, several changes are noted. Diminished oxygen supply to muscle tissue will reduce its capacity to convert chemical to mechanical energy. Persistent contraction may increase tissue edema, potentially increasing tissue pressures and further impairing microcirculation.

In other circumstances, the recruitment of only a limited number of fibers can result in high fiber stress distributed across the few fibers involved in the contraction, although total muscle forces may be low. Because highly repetitive tasks can only be sustained for prolonged periods when low force is involved, type I fibers are more likely to be involved in repetitive injury.

Increasing attention has been paid to metabolic and neuroregulatory factors to better understand the relationship between acute muscle fatigue and the development of chronic muscle disorders, as well as to characterize the pattern of pain symptoms that affect the neck, shoulders, forearms, wrists, and fingers in manually intensive tasks that occur well below the MVC. Higher subjective levels of fatigue as well as electrophysiological evidence of fatigue are more common in large muscle groups, such as the neck and shoulder muscles, when activities are static and repetitive rather than dynamic (Sjogaard, 1988, Ex. 26-830). During low levels of exertion, skeletal muscle recruitment primarily activates the slower and less fatigable type I muscle fibers because of their lower thresholds (Henneman and Olson, 1965, Ex. 26-139) Lieber and Friden (1994, Ex. 26-559) have demonstrated an activation sequence by which these smaller, more fatigue-resistant muscle units are first

recruited, followed by stronger, more easily fatigued fibers. These smaller fibers are the "Cinderella fibers," so named because they are always working in lower-threshold activity, which can be insufficient to recruit stronger fibers (Henneman and Olson, 1965, Ex. 26–139).

The concerns with sustained low-level activity are multifold. Limited muscle fiber recruitment can result in higher individual fiber stresses distributed across the few fibers involved in the contraction, although total muscle forces may be low. Because highly repetitive tasks can only be sustained for prolonged periods of time when low force is involved, type I fibers are more likely to be involved in repetitive injuries. The prolonged recruitment of limited numbers of motor units, even during situations with low stress on these muscle fibers, can deplete available energy, producing eventual fatigue and injury (Lieber and Friden, 1994, Ex. 26-559). At low contraction levels, membrane resting potential is maintained in all fibers, including activated fibers (Sjogaard et al., 1996, Ex. 26-213). Potassium-flux—induced fatigue is an important homeostatic mechanism for protecting essential ATP stores, but this essential mechanism is bypassed at lower activity levels. A fatigued muscle that will not contract prevents direct tissue damage. Otherwise, the infusion of cytosolic calcium continues. Although calcium is essential for contraction, its build-up is directly damaging to membrane lipids and mitochondria. There is mounting evidence that types of lower-output activity that bypass homeostatic protection can dispose active muscle to silent but significant injury. Skeletal muscle recruitment may also explain the observation that eccentric muscle contraction more commonly causes muscle injury than does concentric contraction (Friden and Lieber, 1994, Ex. 26-559), since this type of contraction primarily involves the fastest fibers with the lowest oxidative capacity.

Finally, age effects on skeletal muscle generally result in greater susceptibility to injury with repeated loading. With aging, muscle contractility is diminished (Thelen *et al.*, 1996a, Ex. 26–219), muscle mass and maximum isometric force declines (Faulkner and Brooks, 1995, Ex. 26–1410), and the rate of developing force and power is lower (Thelen *et al.*, 1996b, Ex. 26–220). In older individuals, physical conditioning has more impact on power than it does on force. Age-related changes appear to be an intrinsic function of muscle fibers themselves, rather than a change in muscle recruitment patterns. Injuries from eccentric contractions in older animals heal more slowly and show a greater force deficit (injury effect) than in younger animals.

In summary, a significant body of evidence supports the conclusion that conditions often present at work can be pathogenetic and pathophysiologic links with many muscular disorders. There is strong physiologic evidence that sub-maximal muscle contraction, which is the prevailing pattern in the American manufacturing and office workplace, can produce patterns of chronic muscle injury. Potential etiologies include abnormalities in motor unit recruitment, tissue loading in susceptible positions, altered muscle metabolism and blood flow, energy depletion and fatigue, inflammation, and altered tissue repair. This is especially true when work evolves away from tasks that approach the limit of contractile forces, and specific pathways of injury, rather than force itself, become the critical elements in understanding disease. Applying ergonomic principles to muscle physiology is intended to preserve mechanical output while preventing tissue injury.

b. Tendons and Ligaments. Work-related tendon disorders develop for several reasons. Tendon has viscoelastic

properties that may be exceeded when workers perform excessively forceful work activities, carry tasks that overstretch tendons, or have rest periods that are not sufficient to enable normal repair mechanisms to occur (Ashton-Miller, 1999, Ex. 26-414; Chaffin and Andersson, 1991, Ex. 26-420; Moore, 1992a, Ex. 26-985; Woo et al., 1994, Ex. 26–596). Unfortunately, many jobs and tasks in manufacturing and other work settings associated with excessive hand force, machine paced or piece work, overtime, poor tool design, etc. have these associated risks. In addition, repetitive tendon loading may cause tendon deformation and eventual tissue failure at a lower limit during subsequent loading cycles (Goldstein et al., 1987, Ex. 26-953; Moore, 1992a, Ex. 26-985; Thorson and Szabo, 1992, Ex. 26-1171). Compression and friction of tendons as they cross joints or move through tight compartments (e.g., the carpal canal or first dorsal compartment of the wrist) may result in inflammation, degeneration, and metaplastic changes with symptoms and signs of tendon pathology (e.g., stenosing tenosynovitis, tenosynovitis, tendinitis) (Ashton-Miller, 1999, Ex. 26-414; Azar et al., 1984, Ex. 26-1031; Backman et al., 1990, Ex. 26-251; Finkelstein, 1930, Ex. 26-266; Flint et al., 1975, Ex. 26-268; Goldstein et al., 1987, Ex. 26-953; Hart, Frank, and Bray, 1994, Ex. 26-551; Kilbom, 1994, Ex. 1352; Rais, 1961, Ex. 26-1166; Rathburn and McNab, 1970, Ex. 26-1376; Sampson et al., 1991, Ex. 26-322; Uchiyama et al., 1995, Ex. 26-339; Vogel, 1994, Ex. 26-593; Wilson and Goodship, 1994, Ex. 26-241).

Tendons and ligaments are connective tissues that connect either muscle to bone (tendons), or bone to bone (ligaments). Tendons and ligaments are relatively uncomplicated tissues, with a simple structure subject to a limited set of stresses: tensile forces from muscle contraction, shear forces from friction against obstructing anatomic structures, and compressive forces from entrapment. Injuries to the muscle and tendon unit are common in the upper extremity.

Tendon structure consists of parallel-oriented collagen bundles in a water-mucopolysaccharide matrix. In ligament, bundles are primarily parallel, with some bundles arranged in a non-parallel fashion. This results in different mechanical properties for these tissues, with more elasticity noted in ligamentous structures (Chaffin and Andersson, 1991, Ex. 26–420).

Tendons. Skeletal muscle, unlike tendon, is composed of non-parallel fibers. Therefore, as the muscle-tendon unit proceeds from muscle to tendon (myotendinous junction), intracellular contractile muscle proteins transition to extracellular collagen in the tendon, and the arrangement of collagen fibers becomes more parallel. Extensive infolding of fibers in the myotendinous junction increases the surface area of the muscle-tendon interface and decreases the stress from tensile loading in this area (Chaffin and Andersson, 1991, Ex. 26–420). The myotendinous junction then proceeds to a region called the aponeurosis, where tendon connective tissue predominates. Peritenon, a thin membranous sheath, separates the aponeurosis from the surrounding fascia.

Microscopically, the distal tendon consists of multiple bundles of collagen tissue surrounded by epitenon, endotenon, and peritenon membranes. The extracellular matrix of healthy tendon includes water, glycosaminoglycans, and glycoproteins. Blood vessels, lymphatics, and nerves may traverse the epitenon or endotenon layers. However, avascular regions are observed in healthy tendons, and it is presumed that these regions are nourished by diffusion. The distal tendon has a synovial sheath that produces lubricating fluid (synovial fluid). In the hand, transverse ligaments called pulleys are present near the distal metacarpal and permit flexor tendons to flex the finger through a fibroosseous canal without bowing out.

The primary function of tendon is to transmit forces from muscle to bone. Accordingly, its principal injuries involve forces causing stretch, deformation, or inadequate recovery (*i.e.*, return to resting length), on the one hand, and frictional damage due to shear and extrinsic compression, on the other. The tendon is subject to both uniaxial tensile forces from muscles and transverse forces from anatomic pulleys, bursae, and extended range of motion. Tensile and transverse forces produce shear and influence tendon gliding. This phenomenon draws particular attention to awkward or extreme posture, particularly at the wrist (Armstrong *et al.*, 1984, Ex. 26–1293).

Pathophysiologically, four main types of non-acute tendon disorders have been suggested (Leadbetter, 1992, Ex. 26-157). Paratenonitis (tenosynovitis) is the inflammation of the peritenon. Signs and symptoms can include pain, swelling, warmth, and tenderness. Tendinosis involves intratendinous degeneration with fiber disorientation, scattered vascular ingrowth, occasional necrosis, and calcification; tendon nodularity may be noted, but swelling of the tendon sheath is absent. Paratenonitis may be observed with tendinosis. Corresponding signs of inflammation and nodularity are possible. Tendinitis (tendon strain or tear) can range from inflammation with acute hemorrhage and tear to inflammation with chronic degeneration. Clinical symptoms and signs relate to the contributions of inflammation vs. degeneration. This classification into four types, however, is not universally accepted.

To understand how tendons become diseased, one must understand tendon function and repair mechanisms. As muscles contract, tendons are subjected to mechanical loading and viscoelastic deformation. Tendons must have both tensile resistance to loading (to move attached bones) and elastic properties (to enable them to move around turns, as in the hand). When collagen bundles are placed under tension, they first elongate without significant increase in stress. With increased tension, they become stiffer in response to this further loading. If the load on these structures exceeds the elastic limit of the tissue (its ability to recoil to its original configuration), permanent changes occur (Ashton-Miller, 1999, Ex. 26-414; Moore, 1992a, Ex. 26-985; Chaffin and Andersson, 1991, Ex. 26-420). During subsequent loading of the damaged tendon, less stiffness is observed. The ultimate strength of normal tendon and ligament is about 50% of that of cortical bone (Frankel and Nordin, 1980, Ex. 26-1125), but structures that have exceeded the elastic limit fail at lower limits. In addition, if recovery time between contractions is too short, deformation can result in pathologic changes that decrease the tendon's ultimate strength (Thorson and Szabo, 1992, Ex. 26-1171; Goldstein et al., 1987, Ex. 26-953).

Tendon exhibits additional viscoelastic properties of relaxation and creep. That is, when a tendon is subjected to prolonged elongation and loading, the magnitude of the tensile force will gradually decrease (relaxation) and the length of the tendon will gradually increase (creep) to a level of equilibrium (Chaffin and Andersson, 1991, Ex. 26–420; Moore, 1992a, Ex. 26–985; Woo *et al.*, 1994, Ex. 26–596). During repetitive loading, the tendon exhibits these properties and then recovers if there is sufficient recovery time. If the time interval between loadings does not permit restoration, then recovery can be incomplete, even if the elastic limit is not exceeded (Goldstein *et al.*, 1987, Ex. 26– 953).

Tendons are also subject to perpendicularly oriented compressive loading. This is seen when tendons are loaded as they turn corners around pulleys or bony surfaces. Friction is generated at these locations as the tendon slides against adjacent surfaces, causing a shearing force. This is significant in the hand and wrist, as demonstrated by Goldstein et al. (1987, Ex. 26-953). The authors noted that higher levels of muscle tension are required to achieve a specific level of strength at the fingertip during non-neutral wrist postures, and that tendons are subject to greater shear stress with non-neutral wrist postures. Šimilarly, compressive force in the A1 pulley has been demonstrated to rise dramatically from the neutral posture (0 to 50 mm Hg) to full flexion (500 to 700 mm Hg) (Azar, Fleeger, and Cluver, 1984, Ex. 26-1031). Tendon friction is proportional to the axial tension of the tendon, the coefficient of friction between the tendon and its adjacent surface, and the angle of the tendon as it turns about a pulley (Uchiyama et al., 1995, Ex. 26-339). Ashton-Miller, Ex. 26-414, suggests that this may be a cause of surface degeneration in tendons. Internal degeneration may be the result of friction-induced internal heat generation (Wilson and Goodship, 1994, Ex. 26–241). One study in exercising racehorses demonstrated that tendon core temperature in the superficial digital flexor tendon was 5.4 degrees above tendon surface temperature, enough to kill fibroblasts in vitro (Wilson and Goodship, 1994, Ex. 26-241).

Clinically, tendon compression in the hand may manifest as stenosing tenosynovitis. Initially, examination in patients with stenosing tenosynovitis may reveal impaired motion, tenderness, pain on resisted contraction or passive stretch, swelling, or crepitation. With time, swelling and thickening of the tendon may occur from fibril disruption, partial laceration, impairment of blood flow and diffusion of metabolites, and the localized repair process. Ultimately, this limits the normal smooth passage of the tendon through its fibroosseous canal. These chronic tissue changes are recognized as triggering. At surgery, findings may include tightness and thickening of the pulley, nodular fusiform tendon swelling, fibrocartilaginous metaplasia, or fraying of the tendon (Finkelstein, 1930, Ex. 26–266; Sampson *et al.*, 1991, Ex. 26–322)

These conceptualized patterns of tendon injury have practical clinical significance, relating to some of the most common MSDs encountered in clinical practice. Micro-tears and gross trauma to the tendon produce an acute inflammatory condition with regeneration and removal of tissue debris. As noted, when the tendon load is great and there is insufficient recovery time between deformations for the tendon to recover its resting length, viscous strain can exceed elastic strain (Goldstein *et al.*, 1987, Ex. 26–953), causing tendon deformation (Thorson and Szabo, 1992, Ex. 26–1171). These are the mechanisms most often involved in the common "sprain."

A different injury mechanism occurs when tendon and tendon sheaths are forced over hard anatomic surfaces, producing either an inflammatory tendinitis or a zone of avascularity (lack of blood flow) due to compression (Rathburn and McNab, 1970, Ex. 26–1376). This has been experimentally demonstrated by electrically stimulating muscles to contract, causing friction and tendinitis (Rais, 1961, Ex. 26–1166). Impaired circulation, hard tissue compression, and degenerative change are pertinent to rotator cuff injuries, where tendon insertions on the greater tuberosity of the humerus can be compressed under the coracoacromial arch. Muscle tension, itself, can also restrict circulation when the tendon's supply of arterial blood runs through the contracted muscle, as is the case with the supraspinata (Herberts *et al.*, 1984, Ex. 26–51). Common rotator cuff diagnoses that fall short of surgical intervention often fall under these pathophysiologic mechanisms.

A more subtle friction-related injury is de Quervain's Syndrome, in which a narrowed first dorsal compartment juxtaposes crossed tenosynovium of the abductor pollicis longus and extensor pollicis brevis (Witt et al., 1991, Ex. 26-242). Injury in the first dorsal compartment in de Quervain's Syndrome is actually a disorder of the retinaculum, a specialized ligamentous tissue acting as an anatomic pulley to prevent tendon bowstringing, and involves the fingers and the toes. "Bowstringing" refers to the tendency of a tendon, under tension, to assume the shortest distance between its proximal and distal insertion, unless it is tethered and damped. The disorder is a hypertrophy of this retinaculum. Tendon and ligament are elastic and will "creep" (i.e., stretch) in response to tensile loading. Creeping involves progressive fiber recruitment and loss of the natural waviness of collagen fibers.

A diversity of clinical terms complicates the description of tendon injuries. As Waldron points out (1989, Ex. 26-509), the traditional peritendinitis crepitans, characterized by an edematous or swollen musculo-tendinous junction, is more limited than the variety of soft tissue pains that are currently described as tendinitis or tenosynovitis. In the older usage, tendinitis was an uncommon and severe condition in which the injured tissues were swollen and crackled under compression. Currently, "tendinitis" is used to describe a wide variety of soft tissue pain and is the most widely used term employed to characterize MSDs. Tendons have very different structures, depending on anatomic location and function, so as a general term for a diseased tendon, "tendinitis" groups together several different pathologies. In the case of epicondylitis, the insertional tears seen in young athletes playing racket sports have little in common with the non-inflammatory degeneration seen in older populations, whether or not work is implicated as a risk factor (Chaard et al., 1994, Ex. 26-458). The frequent lack of connection between observed gross pathology and clinical or reported symptoms is another consideration. In autopsy series, the majority of cadavers have tears at the TFCC (triangulate fibro-cartilage complex) in the wrist or degeneration of the ECRB (extensor carpi radialis brevis) insertion at the elbow (Mooney and Poehling, 1991, Ex. 26-304; Cherniack, 1996, Ex. 26-258). However, the occurrence of perceptible symptoms is comparatively uncommon.

Tendons and ligaments also undergo significant modification where they turn corners or insert onto bone. Evidence exists that the tendon matrix is reformulated in response to mechanical forces, implying an active process of cell response. However, it has not been determined whether this reaction definitively alters the mechanical properties of the tendon, or what its role is in future injury. Experimental work with rabbit flexor digitorum profundus tendon compressed by adjacent calcaneum and talus (Flint et al., 1975, Ex. 26-268) has demonstrated that fibrocartilagenous metaplasia occurs in response, and that after surgical translocation of the tendon, this will improve. The presence of sex hormone and neurotransmitter receptors in tendon tissues indicates that tissue responses are complex (Hart, Frank, and Bray, 1994, Ex. 26-551). This implies that tendon is affected by internal signals and is subject to regulation beyond stress and strain. The proinflammatory neurotransmitters substance P and calcitonin gene-related peptide are located in the nerve endings present in tendons and ligaments (Goldstein et al., 1987, Ex. 26-953) and

constitute a pathway for neurologically mediated tendon injury. The current notion of tendons and ligaments, which are structurally closely related, describes them as dynamic tissues subject to biomechanical strain and the effects of endocrine hormones and neurotransmitters. This suggests potentially complex patterns of injury and pain, and also of adaptation. Although a complete view of tendon function remains to be articulated, for now it seems clear that remodeling of tendons, inflammation, and the response to injury are mediated systemically as well as locally.

Additional experimental evidence relates to a more chronic or cumulative process through which tendon injury can evolve. Much is unknown about underlying pathophysiologic mechanisms in even such common mechanical tendon-and tenosynovium-related disorders as breakdown of the ECRB in lateral epicondylitis and tendinitis of the flexor digitorum in CTS. However, the provocation of a tissue response characterized by proinflammatory mediators in laboratory animals exposed to continuous motion (Backman et al., 1990, Ex. 26-251) strongly suggests that biomechanical loading and stresses induce mechanical tissue injury and acquired microstructural changes. Although this provides a useful direction, laboratory tendon loading experiments have not permitted a human threshold for repetitions causing tendon injury to be quantified.

Experience suggests that resolution of tendinitis can be surprisingly time-consuming. The reasons can be found in the pathophysiology of tendon repair. Following flexor tendon laceration, tendon healing follows three phases. Initially, inflammation is observed, with cells arising from the epitenon, endotenon, and peritendinous tissue. This stimulates migration and proliferation of fibroblasts and the removal of damaged tissue. The inflammatory phase ends long before tissue remodeling has been completed. Within the first week, collagen synthesis is initiated, though fiber orientation may be chaotic. By the fourth week, fibroblasts predominate and collagen content increases. Maturation of collagen and functional alignment occurs by the second month, with maximum functional restoration requiring exposure of the healing tendon to renewed loading. Exercise and movement are fundamental to the therapeutic process of an injured tendon. But premature exercise can be detrimental; movement of a deformed, devascularized, or inflamed tendon will provoke further injury and breakdown. Mechanical loading that results in a stiffer tendon development can provide structural integrity but a loss of mobility. Pain is an important indicator of either gross or microscopic abnormal tissue responses. In considering MSDs involving tendon and ligament it is especially important to differentiate between aggravation of an injury and exercise, which can be therapeutic. Exercise has proven to be an important component in the remodeling and strengthening of the ligaments of the rat knee (Frank, McDonald, and Shrive, 1997, Ex. 26-623). However, tendon and ligament adaptation and repair are inevitably slow processes'a knee injury can take up to 2 years to fully repair. Thus, although tendon, in particular, can effect a considerable but slow adaptational response to increased physical demand, a progressive increase in loading demands can easily exceed remodeling capacity, increasing the likelihood of re-injury. The slow natural rate of tendon and ligament repair also highlights the importance of prevention and early intervention. Established injuries can persist for weeks and months even after ergonomic review of the workplace and remediation.

In summary, clear evidence exists to support the conclusion that conditions often present at work can be pathogenic for some tendon disorders, as discussed above. Potential etiologies include mechanical disadvantage or tendon related to changes in joint position, changes in tensile and viscoeastic properties of tendon with excessive or repetitive loading, interference with normal repair mechanisms, and the effects of compression and friction leading to internal and external degeneration and inflammatory responses.

Ligaments. Work exposures may contribute to the development of ligament and joint disorders as the result of many pathogenic and physiologic mechanisms. Ligaments, like tendons, have viscoelastic properties that may be exceeded by repetitive loading or deformation, resulting in possible subsequent failure during lower levels of loading (Chaffin and Andersson, 1991, Ex. 26–420). On the one hand, ligamentous laxity has been demonstrated in the wrist after continuous exercise (Crisco *et al.*, 1997, Ex. 26–1373). This type of stress is commonly observed in highly repetitive work settings. On the other hand, immobilization may result in decreased ligamentous tensile strength (Woo *et al.*, 1987, Ex. 26–243). The significance of this finding in workers who perform prolonged, sedentary work merits further investigation.

Although tendon and ligament have many structural similarities, they also have important differences. Ligament structure consists of type I and type III collagen with elastin and glycosaminoglycans. Ligamentous structures are somewhat more elastic than tendon, in part because of the occurrence of non-parallel fibers. As in tendon, there are length and velocity tension relationships, and relaxation and creep are noted (Chaffin and Andersson, 1991, Ex. 26-420). The ability of ligaments to adapt to changes in physiologic loading has been studied in the rabbit medial collateral ligament. After 9 weeks of immobilization, a 50% decline in tensile strength was noted (Woo et al., 1987, Ex. 26-243). With remobilization, stiffness improved, but after 9 weeks was still 20% below initial values. Viscoelastic changes have been reported with repetitive loading, with a 30% increase in wrist laxity in subjects performing 1 hour of exercise. After 24 hours, tissue laxity had returned to baseline (Crisco et al., 1997, Ex. 26–1373). Ligament healing and remodeling is, unfortunately, rather slow and limited. After injury, a vascular response is rather prolonged, and can last for several months (Bray et al., 1996, Ex. 26–773). With aging, a decrease in elastic stiffness and failure can occur at lower loads, as demonstrated in a study comparing tissue samples from old (mean age 76 years) and young (mean age 35 years) subjects (Woo et al., 1991, Ex. 26-244).

Joint hypermobility, the familiar double-jointedness, appears to be more common in women than in men (Bridges et al., 1992, Ex. 26–1312), and appears to have a strong genetic basis (Child, 1986, Ex. 26–358). It is more an anthropometric factor, or effect modifier, than a predisposition to disease. That is, hypermobility is not an intrinsically morbid condition, but it can increase musculotendinous loading and effort. It has been recognized as a risk factor for musculotendinous injury in hand-intensive tasks, presumably because of the co-contractive effort required to stabilize small joints in the hand (Pascarelli et al., 1993, Ex. 26–1164). Hyper-mobility means that opposing muscle groups must be simultaneously and antagonistically contracted to maintain the position of a finger or a wrist against resistance. There is considerable speculation that hormones, as well as mechanical stresses, may influence knee and other tendon and ligament injuries in women.

Although it is premature to ascribe these factors to the risk of developing a work-related knee injury, it is important to recognize that ligamentous laxity can usually be accommodated through changes in work technique and job design.

Ligamentous laxity is also acquired in the course of continuous work. A 30% increase in wrist laxity (due to visco-elastic stretching) has been observed after 1 hour of continuous exercise (Crisco *et al.*, 1997, Ex. 26–1373). There is a return to normal length and function within 4 hours. This observation highlights the point that maintenance of ligamentous function requires periods of rest and disuse.

c. Nerve. Work-related nerve disorders include compression, entrapment, and vibration-induced and toxic neuropathies. It is the first two that are within the scope of this document. Compression most commonly occurs adjacent to joints or as nerves pass through muscle or connective tissue. This may result in mechanical deformation of nerves, perineural edema, nerve ischemia, and inflammation with secondary nerve damage and delayed conduction (Feldman et al., 1983, Ex. 26-949; Gelberman et al., 1983, Ex. 26–465; Lundborg and Dahlin, 1994, Ex. 26-561; Moore, 1992b, Ex. 26-984; Rydevik et al., 1989, Ex. 26-198; Szabo et al., 1983, Ex. 26-333). Examples of this include carpal tunnel syndrome, cubital tunnel syndrome, entrapment at Guyon's canal, and tarsal tunnel syndrome (Bozentka, 1998, Ex. 26-82; Delisa and Saeed, 1983, Ex. 26-364; Feldman et al., 1983, Ex. 26-949; Moore, 1992b, Ex. 26-984; Terzis and Noah, 1994, Ex. 26-587). External compression with impairment of nerve function may occur from contact stress between body parts and hard work surfaces or sharp edges (e.g., carpal tunnel syndrome, cubital tunnel syndrome) (Feldman et al., 1983, Ex. 26-949; Hoffman and Hoffman, 1985, Ex. 26-141). Alternatively, internal compression may occur from increased compartmental pressures or from contact against bones, tendons, or ligaments (e.g., cubital tunnel syndrome, carpal tunnel syndrome) (Bozentka, 1998, Ex. 26-82; Feldman et al., 1983, Ex. 26-949; Moore, 1992b, Ex. 26-984; Skie et al., 1990, Ex. 26-328). At times, workers may experience anatomic and tissue changes with multiple sites of nerve compression that cause greater damage than would be experienced with a single site of compression ("double crush syndrome'') (Lundborg and Dahlin, 1994, Ex. 26–949; Mackinnon, 1992, Ex. 26–646; Novak and Mackinnon, 1998, Ex. 26–1310). Furthermore, whole-body vibration transmitted by vehicles or segmental vibration from hand tool use may damage nerves directly or indirectly because of ischemia or adjacent tissue changes (Hjortsberg et al., 1989, Ex. 26-1131; McLain and Weinstein, 1994, Ex. 26-1347; NIOSH, 1989, Ex. 26-392; Takeushi et al., 1986, Ex. 26-681; Rempel et al., 1998, Ex. 26-444).

Peripheral nerve is composed of a nerve cell body (motor or sensory) and an axon, which extends to the periphery. An axon with its sheath constitutes a nerve fiber. Myelinated fibers are surrounded by single layers of Schwann cells arranged in a longitudinal manner along the nerve. Spaces on myelinated nerves created by adjacent Schwann cells are called nodes of Ranvier. Bundles of nerve fibers, called fascicles, are wrapped by perineurium and embedded with microvasculature in epineural tissue. The amount of epineural tissue and the presence or absence of myelination depends on the location and purpose of the nerve. The largest myelinated fibers (Group A) have the highest conduction velocity. Group B fibers are myelinated autonomic and preganglionic fibers. The thinnest, nonmyelinated fibers have the lowest conduction velocity and make up the visceral and somatic afferent pain Group C fibers.

Substances required for membrane integrity are synthesized in the nerve cell body and transported to the periphery, while disposal of waste materials and transport of trophic and tropic factors both involve transport from the periphery to the nerve cell body (Lundborg and Dahlin, 1994, Ex. 26–561). Both propagation of impulses and transportation of materials require a sufficient energy supply and vasculature. Depending upon location, peripheral nerves are subject to variable amounts of gliding or excursion in response to muscle, tendon, and joint movement (Bozentka, 1998, Ex. 26–82; Chaffin and Andersson 1991, Ex. 26–420; Novak and Mackinnon, 1998, Ex. 26–1310; Rempel, Dahlin, and Lundborg, 1998, Ex. 26– 444).

There are several mechanisms by which peripheral nerves are either injured directly or contribute secondarily to pain and dysfunction. Nerve tissue plays a predominant role in transmitting information on the extent of tissue damage and in establishing the CNS link producing sensations of pain. Movement disorders and dystonias, which produce chaotic or uncontrolled patterns of hand movement or cramps, also involve patterns of abnormal nerve transmission, but here the problem has more to do with function and control than pain. Nerve tissue can also be directly injured, producing characteristic symptom patterns.

The most widely recognized lesions of peripheral nerves associated with repetitive work and chronic overuse are the entrapment and compression neuropathies. Mechanical pressure on a peripheral nerve, if severe enough, causes a block or delay in the conduction of nerve impulses, a decline in sensory function, and paresthesias ("pins and needles"). Because defects in the conduction of nerve impulses can be assessed by electrophysiology (Wilbourn and Lederman, 1984, Ex. 26-1409) or by shifts in thresholds of perception (Lundborg et al., 1987, Ex. 26-645), nerve entrapments have traditionally been the most effectively studied MSDs. The notion of nerve entrapment implies that external pressure or resistance on a peripheral nerve restricts free nerve movement or impinges on nerve contents (Lundborg, 1988, Ex. 26–1145). This pressure or resistance can be caused by external compression through soft tissue swelling by a fracture or callus, or by swelling or scarring of the nerve tissues themselves. The necessity for peripheral nerves to move during musculoskeletal activity is often underappreciated, with ulnar nerve range at the elbow approaching 1.5 cm and median nerve mobility being 1.0 cm at the wrist (Millesi et al., 1990, Ex. 26-567). In the upper extremity, areas of potential nerve compression are most frequently situated in the vicinity of joints. The two most common upper-extremity disorders are CTS at the wrist and cubital tunnel syndrome at the elbow. In the low back, degenerative disease and bony compression of nerve roots is the most common cause of radicular pain patterns (Deyo et al., 1990, Ex. 26-106).

The histopathology of human compressive neuropathy has not been well studied, because surgical management does not provide pathological specimens. However, findings from animal experiments appear to correlate with the limited findings from human specimens where nerve was resected or from an autopsy on an individual with compressive neuropathy (Novak and Mackinnon, 1994, Ex. 26–1310; Mackinnon *et al.*, 1986, Ex. 26–1321; Rempel, Dahlin, and Lundborg, 1998, Ex. 26–444; Terzis and Noah, 1994, Ex. 26– 587). After compression of nerve, changes in the blood-nerve barrier develop and are followed by subperineurial edema and thickening of both perineurial and epineural layers (Lundborg and Dahlin, 1994, Ex. 26–561; Novak and Mackinnon, 1998, Ex. 26–1310; Rempel, Dahlin, and Lundborg, 1999, Ex. 26–444; Terzis and Noah, 1994, Ex. 26– 587). After intraneural fibrosis, myelin thinning results, with fibers at the periphery of the nerve affected first. If compression continues, segmental demyelination progresses to more diffuse demyelination and, finally, axonal degeneration occurs (Mackinnon and Dellon, 1988, Ex. 26– 296; Mackinnon *et al.*, 1984, 1985, Exs. 26–648 and 26–649).

Histopathologic changes are dependent on the force and duration of compression, as well as the characteristics of the nerve. Changes can also vary among different fascicles within the nerve (Mackinnon, 1992, Ex. 26–646). Nerves composed of large amounts of connective tissue with relatively few fascicles may be less susceptible to injury (Dickson and Wright, 1984, Ex. 26–1298; Lundborg, 1988, Ex. 26–1145). The nearer nerve fascicles are to the site of compression, the sooner pathologic changes will occur.

Laboratory observations appear to support these conclusions. In a study of canine extensor digitorum brevis muscle, Hargens *et al.* (1979, Ex. 26–135) created a compartment syndrome by infusing plasma. As pressure rose, the amplitude of the action potential declined until complete nerve block developed at 2 hours at pressures of 80 to 120 mm Hg. Histopathological evidence of axonal degeneration was noted after 3 weeks. Graded external compression of rabbit tibial nerve demonstrated complete interference with epineural venular, arteriolar, and intrafascicular capillary flow at pressures from 60 mm Hg to 80 mm Hg (Rydevik *et al.*, 1981, Ex. 26–321). The neural ischemia may then cause endoneurial edema, with further rises in intraneural pressure.

As nerves are stretched over another anatomic structure, mechanical deformation can occur with microruptures, abnormal function (ischemia and decreased nerve conduction) and scarring (Armstrong, 1983, Ex. 26–927). In addition, there can be an incompatibility between the anatomic space available for the nerve and the volume and pressure of the space (Lundborg, 1988, Ex. 26–1145). For example, in cubital tunnel syndrome, repeated flexion results in stretch and friction of the ulnar nerve (Harter, 1989, Ex. 26–958). This can be compounded by elevations in the pressure in the cubital tunnel that have been observed with elbow flexion (Pechan and Julis, 1975, Ex. 26–575). Elbow flexion also places the ulnar nerve in a more superficial position, where it can be damaged by leaning the elbow on a work surface.

Because it is the most common nerve entrapment disorder of the upper extremity and because it is easily studied, CTS has become the benchmark nerve compression disorder (Szabo and Gelberman, 1987, Ex. 26-1013). In CTS, postural extremes can cause significant increases in mean intracarpal pressures from 2.5 to 30 mm Hg in normal subjects, and from 32 to 94 (flexion) or 110 (extension) mm Hg in patients with CTS (Gelberman et al., 1981, Ex. 26-1127; Szabo and Chidley, 1989, Ex. 26–1168). Similarly, pressures can rise with exposure of flexor tendons to high forces (Smith, Sonstegard, and Anderson, 1977, Ex. 26–1006), or repetitive hand/wrist motions (Gelberman et al., 1981, Ex. 26-1127; Szabo and Gelberman, 1987, Ex. 26-1013). Within 1 hour, elevated carpal tunnel pressures can result in impaired conduction and median nerve sensory function (Gelberman et al., 1981, Ex. 26-1127; Lundborg, 1988, Ex. 26-1145). Even transient increases in intracarpal pressure can produce slowed nerve conduction and altered sensory function of the hand (Lundborg et al., 1982, Ex. 26-979). These types of

pressure can be induced by prolonged isotonic or isometric contractions of wrist and digital flexors (Werner, Elmquist, and Ohlin, 1983, Ex. 26–1025). Studies of intracarpal pressure in these more exaggerated or non-neutral positions have had consistent results, demonstrating large increases in pressure when the wrist is forcefully stressed, particularly in hyperextension (Rempel et al., 1994, Ex. 26–1151; Werner et al., 1994, Ex. 26–237). Relatively low fingertip loads (5) to 15 N) raise carpal tunnel pressures by 4 to 6.6 kPa (Rempel et al., 1997, Ex. 26-889). Classic studies in the meatpacking industry (Masear, Hayes, and Hyde, 1986, Ex. 26-983) and in the automobile industry (Silverstein, Fine, and Armstrong, 1987, Ex. 26-34) have shown a consistent pattern of forceful wrist exertions and nerve compression syndromes. This same pattern of risks is evidenced in the so-called pinch grip, leading to innovations in tool handle design (Tichauer, 1978, Ex. 26–446). Use of modifications tend to involve the full palm rather than the fingers alone.

Because of the strong association of CTS with repetitive and forceful work and awkward postures (Silverstein, Fine, and Armstrong, 1987, Ex. 26–34), there has been particular attention to the process by which joint deviation and loading and repetitive muscle contraction can raise pressure at an anatomic canal. In the upper extremity, fibrotic changes in the radial and ulnar bursae and at the carpal tunnel have been located consistently. These changes potentially produce compressive stresses on the median, ulnar, and radial nerves from bone and retinaculum (Armstrong *et al.*, 1984, Ex. 26–1293).

The transition from acute compression injury to a chronic nerve entrapment condition involves an extension of these pathophysiologic models. However, Mackinnon *et al.* (1984, Ex. 26–648) have presented a histologic model showing the gradual transition from a recoverable nerve compression injury, in which there is swelling and thickening of the connective tissue lining bundles of nerve fibers, to demyelination of the nerve and nerve fibrosis, in which there are often irreversible changes to the nerve. This has been extended to a model of CTS (Mackinnon and Novak, 1997, Ex. 26–1309).

Novak and Mackinnon (1998, Ex. 26–1310) suggest that many patients with diffuse upper-extremity symptoms may experience problems from multiple levels or sites of nerve compression and concomitant muscle imbalance. These observations come from the often surprising clinical evidence that symptomatic patients often express signs at multiple sites of potential compression. This so-called "double crush" syndrome (Hurst *et al.*, 1985, Ex. 26–965) can be a consequence of degenerative cervical spine disease or acquired postural torsion at the brachial plexus (Mackinnon and Novak, 1997, Ex. 26–1309). In the "double crush" syndrome, there is compression at the carpal tunnel as well.

The concept of "double" or "multiple crush syndromes" is a controversial subject. In 1973, Upton and McComas first proposed that a proximal site of nerve compression, such as a cervical disc herniation, could make a distal nerve more susceptible to injury. Other potential scenarios could include ulnar nerve entrapment at the brachial plexus and cubital tunnel, or at the cubital tunnel and Guyon's canal. Mackinnon (1992, Ex. 26–646) and Dellon and Mackinnon (1991, Ex. 26–616) have further describe the concept. These observations can be significant in situations where work postures place muscles in shortened positions. For example, workers who perform tasks requiring prolonged or resisted pronation may develop pronator muscle shortening that compresses the median nerve in the forearm when the

forearm is placed in supination. Alternatively, prolonged and static work postures that result in pectoralis minor or scalene muscle tightness can compress the brachial plexus. Alterations in axoplasmic flow and transport of neutrophic substances has been proposed as the mechanism of this injury. Dellon and Mackinnon (1991, Ex. 26-616) devised an experimental animal study to evaluate these phenomena. The authors banded either sciatic nerve, posterior tibial nerve, or both nerves in rat subjects. The group of rats with double banding demonstrated significantly worse mean amplitudes of the compound action potential than either group of single-banded rats. In theory, metabolic abnormalities (e.g., diabetes, alcoholic neuropathy, collagen vascular disease) could weaken a nerve and make it more susceptible to injury from less significant levels of compression. In the case of diabetes, a recent article by S.E. MacKinnon (1992, Ex. 26–646) describes rodent and primate models of diabetes with superimposed nerve compression. With alcohol, it is biologically plausible, although not specifically documented, that a "sick" neuron resulting from alcoholism could similarly render a nerve metabolically damaged and therefore more susceptible to injury from compression at a distal site.

A related observation is that persistent stretching of a nerve over an anatomic landmark, such as the ulnar nerve at the medial epicondyle of the elbow, can produce nerve trauma and inflammation (Harter, 1989, Ex. 26–958). The notion that micro-ruptures produce micro-anatomic injury and fibrosis of the epineurium (connective tissue lining the nerve) has been offered as a general model for CTS (Armstrong *et al.*, 1993, Ex. 26–1110). This model has its analogue in the epineural fibrosis that can be a consequence of nerve release surgery.

It is important to recognize that CTS is not responsible for all cases of numbness and tingling in the fingers that occur in demanding work settings. Furthermore, there is no "gold standard" for diagnosis, and the presence of even classical symptoms does not necessarily mean that surgery is required. There is a high level of reversibility in CTS, and job modification can be enough to eliminate symptoms without aggressive individual therapy. Moreover, without job modification, surgery may only delay a recurrence. Even for this most accessible MSD, modest changes in diagnostic criteria—for example, whether symptoms and signs are weighted or full reliance is placed on the nerve conduction study—can alter the case rate by as much as 50% (Katz *et al.*, 1991, Ex. 26–151; Moore, 1991, Ex. 26–1335, Cherniack *et al.*, 1996, Ex. 26–258).

Other work-induced causes of peripheral nerve injury, such as hand-arm vibration, can induce small fiber nerve injury that is unrelated to entrapment or compression (see Section D.3). The result, however, is a similar pattern of symptoms. Even when the pattern of nerve injury distinctly implicates a focal site of compression, there is no automatic requirement for surgical decompression. It is also important to recognize that in the setting of low-back pain, even when symptoms radiate to the lower extremity along a nerve dermatome, fixed nerve root lesions and the correlated need for decompression are relatively rare (Andersson and McNeill, 1989, Ex. 26–413). The same is probably true for CTS, although the proportion of surgical cases for CTS remains comparatively high.

Although most work-related peripheral entrapment disorders affect myelinated nerve fibers, there are other nerve tissue components that are at risk. Mechanoreceptors in the glabrous pads of the digits are intrinsic to touch and spatial discrimination (Vallbo and Johansson, 1984, Ex. 26–

65910

717). Their quantitative function has been effectively assessed through the testing of vibrotactile thresholds (Brammer et al., 1987, Ex. 26–935; Verrillo and Capraro, 1975, Ex. 26–591). Individual mechanoreceptors, such as Pacinian corpuscles, which measure acceleration as a sensation of touch, respond to particular frequencies of vibration. This principle is useful in establishing thresholds of response and function for individual mechanoreceptor populations. Mechanoreceptor injury is a well-recognized consequence of exposure to hand-arm vibration, and dysfunction documented in objective tests has correlated with decrements in hand performance and sensitivity (Virokannas, 1992, Ex. 26-1355). Quantitative sensory dysfunction consistent with mechanoreceptor injury has also been observed in manual workers unexposed to vibration, but for whom energy transfer still occurs in the form of shock and impact (Flodmark and Lundborg, 1997, Ex. 26-370).

There are several proposed mechanisms for the development of lumbar nerve root pain, including mechanical deformation, compression, ischemia, and inflammatory mediators. It appears that the spinal nerve root may be more susceptible to compression than peripheral nerves (Olmarker and Rydevik, 1991, Ex. 26-190). In an invivo experiment compressing the porcine cauda equina (Olmarker, Holm, and Rydevik, 1990, Ex. 26-518; Olmarker, Rydevik, and Holm, 1989, Ex. 26–191; Olmarker et al., 1989, Ex. 26–311), venous flow was observed to cease at relatively low pressures (5 to 10 mm Hg), resulting in retrograde stasis of capillaries and impaired nutrient transport (Rydevik et al., 1990, Ex. 26–197). Changes in the permeability of the spinal nerve root endoneurial capillaries, intraneural edema, increased endoneurial fluid pressure, and impaired nutrition of the nerve roots have been described by others as resulting from compression (Low and Dyck, 1977, Ex. 26-482; Low, Dyck, and Schmeizer, 1982, Ex. 26–385; Lundborg, Myers, and Powell, 1983, Ex. 26-162; Myers et al., 1982, Ex. 26-308; Olmarker, Rydevik, and Holm, 1989a, Ex. 26-191; Rydevik, Myers, and Powell, 1989, Ex. 26-198).

Inflammatory mediators have also been implicated in the etiology for low-back pain, and histopathologic signs of inflammation have been observed in compressed nerve roots (Bobechko and Hirsch, 1965, Ex. 26–252; Diamant, Karlsson, and Nachemson, 1968, Ex. 26–261; Marshall, Trethewie, and Curtain, 1977, Ex. 26–483; Marshall and Trethewie, 1973, Ex. 26–564; Nachemson, 1969, Ex. 26–742). Proposed mediators include lactic acid, pH, substance P, bradykinin, cytokines, prostaglandins, and carrageenan, among others.

In recent years there has been a growing recognition of pain syndromes maintained by the sympathetic nervous system. These sympathetically maintained pain syndromes (SMPSs), of which reflex sympathetic dystrophy (RSD) is the best known, are characterized by pain and swelling, usually of the hands or feet, and vascular dysfunction (Roberts, 1986, Ex. 26–402; Kozin, 1994, Ex. 26–556). Traumatic origins are common, particularly following fracture to the hand, but there is evidence of a more widespread occurrence, in the setting of CTS, for example. This broader definition of SMPS appears to have substantial relevance to chronic soft tissue injuries, such as MSDs, associated with the workplace.

The evidence reviewed supports the conclusion that work conditions can be pathogenic for some nerve disorders. Mechanisms include external or internal nerve compression or mechanical deformation with subperineurial edema, altered metabolic nerve activity, demyelination, and axonal degeneration.

d. Vasculature. The ability of muscles, tendons, ligaments and cartilage to perform work and permit repair is dependent upon adequate blood flow, tissue oxygenation, and transmission of nutrients and metabolic end products. Therefore, when the performance of work tasks results in exposure to external or internal factors that impair normal tissue blood flow, tissue damage can occur and result in the development of MSDs. Mechanisms of injury may include tissue hypoxia from elevations in intramuscular pressure associated with forceful work or postural task requirements (Armstrong et al., 1993, Ex. 26-1110; Herberts et al., 1984, Ex. 26-51; Sjogaard and Sjogaard, 1998, Ex. 26-1322), vascular occlusion from direct pressure to anatomic structures (Duncan, 1996, Ex. 26-366; Kleinert and Volianitis, 1965, Ex. 26-380; Nilsson, Burstrom, and Hagberg, 1989, Ex. 26-693; Wheatley and Marx, 1996, Ex. 26–693), and vibration-induced vasospasm or impairment of microcirculation from hand tool use or whole-body vibration (Hirano et al., 1988, Ex. 26–140; Kaji et al., 1993, Ex. 26– 854; NIOSH, 1989, Ex. 26-392). Thus it appears that vascular changes resulting from work exposures may contribute to the development or manifestation of MSDs.

The circulatory system is a major target of acquired morbidity for general health. However, while conditions such as atherosclerosis and smoking-related endothelial dysfunction can compromise neuromuscular function, their etiology does not evolve out of the workplace. Ischemia due to arteriosclerosis is an important component of muscle pain and dysfunction, but it is not a primary acquired workrelated disorder. Ischemia caused by static contraction and transmural pressure from muscles and bone across arteries is work-related, and is usually reversible. There are distinct vaso-occlusive and vasospastic disorders of the hand that have a singular work-related etiology.

Arterial occlusive disease, expressed as either Raynaud's phenomenon or digital pain, has been described in a variety of hand-intensive tasks (Schatz, 1963, Ex. 26–200). Palmar and digital artery occlusion that is work-induced is usually due to traumatic ulnar artery occlusion, the so-called hypothenar syndrome or ulnar hammer syndrome (Wheatley and Marx, 1996, Ex. 26-693; Duncan, 1996, Ex. 26-366). The general mechanism causing thrombotic emboli in the palm and fingers is blunt trauma, caused by using the hand as a percussive object or by aggressively twisting hard objects (Pineda et al., 1985, Ex. 26–493; Kreitner et al., 1996, Ex. 26-557). The disorder has also been associated, albeit uncommonly, with the use of hand-held pneumatic tools (Kaji et al., 1993, Ex. 26-854). The usual mechanism is ascribed to trauma and abrupt injury of the endothelium (the blood vessel lining), with the ulnar artery being bludgeoned against the hook of the hamate (Benedict, Chang, and McCready, 1974, Ex. 26–352). Contractions around the ulnar artery due to an anatomic muscle sling or anomalous hypothenar muscle has also been described (Benedict, Chang, and McCready, 1974, Ex. 26–352). Physiologically, the lesion is the consequence of thrombi, or small clots, that lodge in smaller or more peripheral vessels. This can occur because of pressure, the blockage of blood flow, and stasisrelated clot formation. It is also hypothesized that shear forces injure the endothelium and expose the underlying tissues, the vascular intima, to injury. The repair mechanism leads to clot formation.

The most common vasospastic disorder associated with workplace exposure is occupational Raynaud's or vibrationinduced white finger (VWF). In the field of hand-arm vibration, exposure measurement and specialized disease testing have produced highly evolved, methodologically detailed, and technically sophisticated approaches that have few equivalents in the occupational health literature, and none in the literature on soft tissue injury. Because vibration is a complex physical factor, lending itself to quantification and modeling, and because it produces distinct and reproducible effects on vessels and nerves, there are parallels to noise in the formality of measurement methodology. VWF is largely associated with hand-held oscillating pneumatic tools, such as metal grinders and pneumatic drills. It is also associated with chain saws and with powered tools causing repetitive impact, such as riveters and impact wrenches. The mechanisms producing Raynaud's in the setting of hand-arm vibration are not fully understood. However, there is evidence for a sympathetically mediated constriction of small arteries in the hand, interrupting cutaneous blood flow. There is also evidence of impaired dilatation of larger arteries. Section D.3.b presents a more complete discussion of hand-arm vibration.

Vibration can also diminish the blood flow to the intervertebral disc. This has been demonstrated by Hirano et al. (1988, Ex. 26-140) in the rabbit intervertebral disc exposed to in-vivo vibration. Unfortunately, the lumbar intervertebral disc is avascular, and its nutritional supply comes from diffusion through blood vessels surrounding the annulus fibrosus and under the hyaline end plate cartilage. Diminished blood flow to the cartilage end plate would limit the ability of the disc to maintain the degree of hydration necessary to provide support for the lumbar spine during loading. In the hand, direct pressure over the hypothenar eminence can also occlude the ulnar artery and result in hypothenar hammer syndrome (Conn, Bergan, and Bell, 1970, Ex. 26-821; Kleinert and Volianitis, 1965, Ex. 26-380; Nilsson, Burstrom, and Hagberg, 1989, Ex. 26–1148). Thus, it appears that vascular changes resulting from work exposures may contribute to the development or manifestation of MSDs.

Extrinsic ischemic compression, while not an intrinsic disease of blood vessels, is also considered here to complete the discussion of vascular responses to work exposures. The ability of muscles, tendons, ligaments, and cartilage to perform work and permit repair depends on adequate blood flow, tissue oxygenation, and transmission of nutrients and metabolic end products. When external or internal factors impair normal tissue blood flow, tissue damage can occur and result in the development of MSDs. As discussed, elevations in intramuscular pressure with forceful exertion, confinement from bony structures, or tight fascial compartments can contribute to the onset of work-related MSDs as a result of tissue hypoxia (Armstrong et al., 1993, Ex. 26–1110; Sjogaard and Sogaard, 1998, Ex. 26–1322). For example, work tasks that require shoulder abduction and/ or elevation to perform activities at or above shoulder height can decrease blood flow to the hypovascular portion of the supraspinatus tendon (Herberts et al., 1984, Ex. 26-51). A decrease in blood flow to the trapezius muscle has also been observed in assembly workers with localized chronic myalgia related to static loading (Larsson et al., 1990, Ex. 26 - 1332).

e. Synovial Joints and Hyaline Cartilage. Work exposures may contribute to the development of joint disorders for many reasons. Joint cartilage matrix metabolism may be disturbed and inflammatory and chemical mediators stimulated by joint trauma or repetitive loading (Allan, 1998, Ex. 26–1316; Howell, 1989, Ex. 26–1308; Radin *et al.,* 1994, Ex. 26–578). Experimental animal studies have documented the loss of proteoglycans, fibroblast synthesis of

inflammatory mediators, and the development of osteoarthritis from repetitive tissue loading (Allan, 1998, Ex. 26-1316; Farkas, 1987, Ex. 26-463; Poole, 1986, Ex. 26-1316; Vasan, 1983, Ex. 26-590). With inadequate repair, cartilage thinning and hypertrophic remodeling may lead to osteoarthritis (Chaffin and Andersson, 1991, Ex. 26-420; Radin, 1976, Ex. 26-663; Radin et al., 1976, 1994, Exs. 26-443 and 26-578). Repetitive or prolonged stair or ladder climbing, kneeling or squatting, standing, carrying heavy loads, and jumping are all work tasks that may be associated with lower-extremity joint loading. This is explored further in the sections on epidemiology and pathogenesis of lowerextremity disorders. Recurrent microtrauma associated with the pinching mechanism, highly intensive hand tasks requiring dexterity during assembly work or food preparation, and pneumatic tool use have all been observed to associated with upper-extremity joint loading and the development of upper-extremity osteoarthritis (Bovenzi et al., 1987, Ex. 26-605; Fam and Kolin, 1986, Ex. 26-1123; Felson, 1994b, Ex. 26-543; Nakamura et al., 1993, Ex. 26-1314).

A synovial joint consists of bone ends covered by hyaline articular cartilage and separated by a synovial-fluid-filled joint cavity. A synovial membrane and capsule cover the joint. The joint capsule contains dense connective tissue and is attached to the distal ends of the articulating structures. It is innervated by sensory nerves that provide proprioceptive feedback and the sensation of pain. The normal synovium consists of one to three layers of cells. Type A synoviocytes are derived from monocytes and behave as phagocytes for joint space debris. Type B synoviocytes produce glucosaminoglycans for joint lubrication and enzymes in response to inflammatory stimuli. Cytokines secreted by both cells help to regulate the structural repair process after injury or antigenic stimulation (Allan, 1998, Ex. 26–1316).

Synovium has a rich vascular supply. It secretes synovial fluid and permits the transport of oxygen, carbon dioxide, nutrients, waste products, and immunologic cells to the joint. Trauma and inflammation impair the synovial microcirculation and transport of these substances across the joint.

There are three zones or layers of the articular cartilage. In the superficial zone adjacent to the joint cavity, collagen fibers are parallel to the articular surface. This orientation becomes more random in the middle zone. At the deep zone adjacent to the subchondral bone, fibers are mostly perpendicular because they anchor to the underlying bone (Allan, 1998, Ex. 26–1316; Mow, Lai, and Rodler, 1974, Ex. 26–653).

Collagen fibers are stable in the articular cartilage until degraded by age or disease, but proteoglycans are continuously synthesized by the chondrocytes (Allan, 1998, Ex. 26–1316). The proteoglycan matrix is hydrophilic, and osmotic pressure is resisted by tension in the collagen fibers in the unloaded joint. Once osmotic pressure is exceeded from external joint loading, water is squeezed out of the cartilage and the cartilage is flattened. Loaded, the articular cartilage undergoes elastic deformation followed by gradual creep. With unloading, the articular cartilage undergoes an initial elastic recoil followed by gradual recovery of its unloaded characteristics (Chaffin and Andersson, 1991, Ex. 26–420). Some joints, such as the knee, also contain fibrocartilage discs (menisci) to help protect the articular cartilage and distribute load forces.

It is clear that significant joint trauma can initiate hypertrophic remodeling, usually at sites of synovial membrane and ligament attachment. The result is secondary cartilage breakdown (Howell, 1989, Ex. 26–1308). Unfortunately, cartilage has a limited vascular supply and ability to heal itself. With damage to subchondral tissues, there is reactive ossification and secondary cartilage thinning (Radin *et al.*, 1976, 1994, Exs. 26–443 and 26–578). After cartilage deteriorates, bone becomes subject to increased stress from loading, and reactive bone deposition occurs, resulting in sclerosis, spurring, or bone cysts noted in osteoarthritis. As the joint spaces narrow, the joint becomes more susceptible to further mechanical damage, inflammation, and scarring

Mechanical stresses associated with certain tasks that exceed the limits of tissue tolerance can either cause degenerative joint disease and/or accelerate the normal degenerative process that occurs with aging. They can also interact to hasten other forms of secondary osteoarthritis, including cases that occur after trauma or infection, and congenital, developmental, or anatomic abnormalities. For example, repetitive joint loading can impair cartilage matrix metabolism and disturb the repair processes (Allan, 1998, Ex. 26–1316; Radin et al., 1994, Ex. 26–578). Studies of repetitive loading in dogs after 8 months of treadmill exercise have demonstrated a loss in proteoglycan similar to findings in models of osteoarthritis (Poole, 1986, Ex.26-1316; Vasan, 1983, Ex. 26-590). Rabbits subjected to 8 weeks of repetitive loading on the tibia show severe osteoarthritis after 24 weeks (Farkas et al., 1987, Ex. 26-463). In-vitro fibroblast studies have also shown that repetitive motion can stimulate the synthesis of inflammatory mediators, including prostaglandins (Allan, 1998, Ex. 26-1316).

Degenerative joint disease can occur even after relatively low loads on joints if the forces are applied impulsively and repetitively (Radin and Paul, 1971, Ex. 26-496). This may occur because loads that are applied too rapidly to permit normal cartilage fluid movement could result in microscopic injury to the matrix (Radin et al., 1994, Ex. 26-578). Loss of proteoglycans and cartilage fibrillation is also noted in this setting (Radin et al., 1976, Ex. 26-443). Allan (1998, Ex. 26–1316) suggests that several joint interactions involved with repetitive loading may contribute to pathology. Since joints involve many structures, including tendon, muscle, nerve, and bone, damage to one structure may occur although the recovery cycle of another structure was not exceeded. Pain from one structure may also alter feedback from other structures. In the absence of cartilage pain receptors, excessive force may be applied to damaged cartilage without the ability to promote adequate protective responses.

Aging itself is associated with gradual physiologic changes in cartilage matrix, loss of repair activity of chondrocytes, and eventual development of degenerative joint disease. This is most commonly noted in people over 40, and affects mostly large joints like the hip or knee that are exposed to repeated loading (Felson, 1994, Ex. 26–544). Felson (1988, Ex. 26–114) postulated the following reasons for ageinduced degenerative joint disease: metabolic changes in cartilage increase susceptibility to fatigue fracture, bone adjacent to damaged cartilage becomes increasingly stiff from microfractures, and declining muscle mass and tendon strength decrease protective shock absorbency.

At times, it can be difficult to distinguish degenerative changes caused by age from those caused by work, although many studies have demonstrated increased rates of osteoarthritis in certain working populations (see Appendix I, Ex. 27–1), and there are consistent pathogenic explanations to link work conditions to some degenerative joint diseases. Potential mechanisms include damage to subchondral tissue from excessive, impulsive, or repetitive joint loading; impaired cartilage matrix metabolism; reactive ossification and cartilage thinning; reactive bone deposition; and disturbed repair processes.

3. Vibration

Vibration is traditionally divided into whole-body vibration, particularly pertinent for seat design and transportation, and segmental vibration, affecting the hand and arm. In the latter case, health effects are usually related to energy transfer to the upper extremity from either powered tools or from stationary sources producing oscillatory vibration, such as mounted drills and pedestal grinders. Because vibration is a complex physical factor, lending itself to quantitation and modeling, and because it produces distinct and reproducible effects on blood vessels and nerves, there are parallels to noise in the formality of measurement methodology.

a. Whole-Body Vibration. Whole-body vibration can affect skeletal muscle and predispose an individual to workrelated low-back pain. Etiologies for this can include bursts of cyclic muscle contraction, muscle fatigue, decreased ability of fatigued muscles to protect spinal structures from loads, continuous compression and stretch of structures, decreased blood flow, and altered neuropeptides (Brinckmann, Wilder, and Pope, 1996, Ex. 26-418; Friden and Lieber, 1994, Ex. 26-546; Hansson and Holm, 1991, Ex. 26-134; Seidel, 1988, Ex. 26-1003). Whole-body vibration, especially seated vibration, has been associated with the development of low-back disorders (Damkot et al., 1984, Ex. 26-1121; Frymoyer et al., 1983, Ex. 26-950; Kelsey and Hardy, 1975, Ex. 26-855; Bernard and Fine, 1997, Ex. 26-1; Troup, 1988, Ex. 26–1021). Several mechanisms have been postulated. These include microfractures at vertebral endplates, vasospasm and decreased blood flow, tissue fatigue from mechanical overload and stretching of spinal structures, and ultrastructural changes in the spinal nerve root dorsal ganglion with biochemical alterations involving pain-inducing neuropeptides (Hansson, Kefler, and Holm, 1987, Ex. 26-134; Hirano et al., 1988, Ex. 26-140; Kazarian, 1975, Ex. 26-379; Keller, Spengler, and Hansson, 1987, Ex. 26-290; McLain and Weinstein, 1994, Ex. 26-1347; Pope et al., 1984, Ex. 26-440; Seidel and Heide, 1986, Ex. 26-672; Seroussi, Wilder, and Pope, 1989, Ex. 26–205).

Radiographic and pathologic changes have been noted in human subjects exposed to whole-body vibration (Frymoyer et al., 1980, 1983, Exs. 26-707 and 26-950; Kelsey, 1975, Ex. 26-1134; Pope et al., 1991, Ex. 26-1305; Wilder et al., 1982, Ex. 26-694). Christ and Dupuis (1966, Ex. 26-134) evaluated radiographic lumbar spine findings for tractor operators. As the annual number of hours of operation increased, so did the prevalence of x-ray changes. Changes were observed in 61% of operators who drove for less than 700 hours per year, 68% in those who drove for 700 to 1,200 hours per year, and 94% in those who drove for over 1,200 hours per year. The small number of subjects weakened the study. Other studies, though, have reported similar associations of driving time, symptoms of low-back disorder, and radiographic abnormalities of the lumbar spine (Fishbein and Salter, 1950, Ex. 26-267; Seidel and Heide, 1986, Ex. 26-672). Findings reported with increased frequency include reduced disc height, facet arthrosis, spondylosis, Schmorl's nodules, and spondylolisthesis. It has been pointed out that these studies have been retrospective, and some lack adequate controls (Hansson and Holm, 1991, Ex. 26-134). Unfortunately, many heavyequipment operators and fork truck drivers are exposed to

a number of additional factors that increase disc stress, including seated postures, kyphotic postures, twisting, and whole-body vibration (Dupuis, 1994, Ex. 26–847). These probably accounts for the premature onset of degenerative disc disease in these workers.

The natural resonance frequency of the human lumbar spine in the seated position is in the range of 4 to 6.5 Hz (Magnusson et al., 1990, Ex. 26-166; Wilder, Pope, and Frymoyer, 1982, Ex. 26–694). This is similar to the vibration characteristic of many motor vehicles. Whole-body vibration imposes several motions on the body and the spine, including impact, translation, and rotation. Within the natural frequency range, one animal in-vivo study demonstrated that disc pressure and axial and shear strain from vibration can increase 2 to 3 times (Hansson et al., 1987, Ex. 26–134). The significant increase of spinal loading from vibration in the natural frequency has the consequence of exacerbating the amount of disc shrinkage noted after simple sitting. This has been demonstrated in human subjects using continuous measurement of the spine (Kazarian, 1975, Ex. 26-379; Magnusson et al., 1990, Ex. 26-166). As frequency increases within the range of 0 to 15 Hz, stiffening of the spinal structure is noted in normal human subjects (Wilder, Pope, and Frymoyer, 1982, Ex. 26-694). Shifting to positions of mild lateral spinal flexion transiently decreases stiffness, but this posture imposes other mechanical disadvantages, such as paraspinal and abdominal muscle fatigue (Wilder, Pope, and Frymoyer, 1982, Ex. 26-694). Brinckmann et al. (1987, 1988, Exs. 26-84 and 26–1318) performed in-vitro experiments and noted that repeated cyclic loading of vertebral bone, as opposed to single loading events, reduced the strength of the material. They suggested that the resulting endplate fractures were a possible mechanism of later disc injury and low-back pain.

Vibration has additional effects on the erector spinae muscles, with observations of greater myoelectric activity and fatigue (Seidel and Heide, 1986, Ex. 26–672; Seroussi, Wilder, and Pope, 1989, Ex. 26–205; Wilder, Pope, and Frymoyer, 1982, Ex. 26–694). Johanning (1991, Ex. 26–1228) observed that subway operators experienced trunk muscle fatigue after being exposed to whole-body vibration for 1 hour. Pope *et al.* (1984, Ex. 26–440) also believe that the fatigue of paraspinal muscles, ligaments, and discs contributes to low-back pain associated with exposure to whole-body vibration. Progressive muscle fatigue limits the ability of skeletal muscle to protect spinal structures. Additional spinal loading can also result when the muscle response diverges out of phase with the vibration input (Seroussi, Wilder, and Pope, 1989, Ex. 26–205).

The physiologic result of vibration in the natural resonance frequency is structural failure. This occurs first in the vertebral end plate, adjacent spongy bone of the vertebral body, and the intervertebral disc (Keller, Spengler, and Hansson, 1987, Ex. 26-290). Hirano et al. (1988, Ex. 26-140) demonstrated that blood flow decreased in the rabbit intervertebral disc exposed in vivo to vibration. Porcine intervertebral disc experiments have shown that solute transport is also disrupted (Holm and Nachemson, 1985, Ex. 26–1374). Both of these effects are likely to precipitate disc degeneration because of disturbed metabolic activity, as discussed earlier. McLain and Weinstein (1994, Ex. 26-1347) studied ultrastructural and neuropeptide changes in the rabbit lumbar spine dorsal ganglion exposed to wholebody vibration at amplitudes and frequencies similar to those of motor vehicles. On electron microscopy, the group exposed to vibration had more significant findings of nuclear clefting, mitochondrial, rough endoplasmic

reticulum, and ribosomal changes relative to controls. The authors suggested that this may provide an anatomic link between the clinical observation of increased back pain and the biochemical alterations involving pain-related neuropeptides.

b. Hand-Arm Vibration. Disorders resulting from handarm vibration are the sole subject of the cited epidemiologic studies on vibration. Outcomes involving measurable neurological and arterial dysfunction have taken precedence over pain and function, in marked distinction to more clinically appreciated musculoskeletal diseases. In 1986, the International Standards Organization published methods for measuring vibration and controlling its exposure-ISO 5349 (1986, Ex. 26–1301). The approach was adopted by the American National Standards Institute in ANSI S3.34 (1986, Ex. 26-1402). This accepted approach to measurement reflects the technical feasibility of characterizing the vibratory qualities of hand tools. Vibration is measured in terms of the frequency distribution of oscillations; the direction, velocity, and acceleration of those oscillations; and the impulsiveness, or force range (amplitude), expressed in each impact cycle (Starck and Pyykko, 1986, Ex. 26-678; Maeda et al., 1996, Ex. 26-562). Each of these physical characteristics has a bearing on symptoms and tissue injuries that may occur, particularly in the palms and digits, but also more proximally in the shoulder and neck.

In the field of hand-arm vibration, exposure measurement and specialized disease testing have produced highly evolved, methodologically detailed, and technically sophisticated approaches. These have few equivalents in the general occupational health literature, and none in the area of soft tissue injury. The industrial control of hand-arm vibration is based on the reduction of the most prominent sign and symptom complex, cold-related finger blanching or Raynaud's phenomenon. The pioneering occupational medicine physician Alice Hamilton first described this phenomenon in the United States, among Indiana quarry workers using air-powered tools (Hamilton, 1918, Ex. 26-1401). By 1960, more than 40 studies had been published (Cherniack, 1999, Ex. 26-1354). NIOSH reviewed the available epidemiology in 1989 and 1997 (NIOSH, 1989, Ex. 26-392; Bernard and Fine, 1997, Ex. 26-1) and found overwhelming evidence of a strong dose effect between duration and intensity of vibration exposure and the onset of acquired Raynaud's, known as VWF. Arterial hyperresponsiveness and impaired vasodilation following cold challenge are also characteristics of vibration white-finger (VWF). In some studies, more than 70% of an exposed workforce evinced signs and symptoms of local vasospasm in the digits of the upper extremity, most often measured by recording finger systolic blood pressure and digital temperature stability in the setting of cold challenge (Bovenzi, 1993, Ex. 26–1280). Although a major mechanism of vibration-induced vasospasm seems attributable to local autonomic dysfunction (Gemne, 1994, Ex. 26-1320; Ekenvall and Lindblad, 1986, Ex. 26–462), a more generalized comorbid vascular pathology may also contribute to hand symptoms and impaired function. Finger biopsies of workers heavily exposed to local vibration have shown signs of significant endothelial injury (Takeuchi et al., 1986, Ex. 26-681). Increased free radical formation and elevated leukotriene B4 levels, both indicators of atheromatous injury, are observed concomitants of vibration exposure (Lau, O'Dowd, and Belch, 1992, Ex. 26-480). Overall, a satisfactory pathophysiologic model for occupational Raynaud's has been elusive.

Over the past two decades, numerous investigators have noted that neurological symptoms, including paresthesias, dysesthesias, and loss of fine motor skills among workers using air-powered tools, are even more common than vascular effects (Pyykko, 1986, Ex. 26-662; Ekenvall and Lindblad, 1986, Ex. 26-462; Futatsuka, Inaoka, Ueno, 1990, Ex. 26–547; Letz et al., 1992, Ex. 26–384). It has often proven difficult to localize clinical neuropathologic symptoms to a precise anatomic locus. Accordingly, there has been considerable attention in the vibration literature to differentiating more proximal entrapment neuropathies such as CTS from distal small fiber nerve injuries in the digits (Pelmear and Taylor, 1994, Ex. 26-880; Wieslander et al., 1989, Ex. 26–1027), and from more diffuse axonopathies (Farkkila et al., 1988, Ex. 26-947). In the past 15 years, most investigators have recognized that small fiber injury to fingertip nocioceptors is distinctly more common than CTS in vibration-exposed workers, that electrodiagnostic studies are insensitive measures of this type of injury, and that quantitative sensory testing is essential if unnecessary carpal tunnel surgery is to be avoided (Miller et al., 1994, Ex. 26-303; Pelmear and Taylor, 1994, Ex. 26-880). These tests, particularly measurement of vibrotactile thresholds, have consistently demonstrated deficits in perception in symptomatic and asymptomatic patients exposed to vibration (Flodmark and Lundborg, 1997, Ex. 26-370; Virokannas, 1992, Ex. 26–1355; Cherniack et al., 1990, Ex. 26-1116). They also have shown that subjective deficits in hand functions correlate well with raised sensory thresholds (Virokannas, 1995, Ex. 26-891). The contribution of small fiber injury to deficits in touch and temperature recognition is consistent with the observation that the tissues of the digit and palm absorb well over 90% of transmitted energy from a conventional vibrating tool. The importance of small fiber nerve injury is reflected in current use of terms to characterize the health effects of vibratory hand tool exposure. The historical term "vibration-induced white finger" reflects the traditional focus on vasospastic symptoms. In 1987, a consensus panel meeting in Stockholm coined the term hand-arm vibration syndrome (HAVS) to give separate and equal weighting to neurological symptoms (Gemne et al., 1987, Ex. 26-624).

The prominence of digital vasospasm and small fiber nerve injury in HAVS, as an outcome of vibration exposure, does not preclude other potentially important vibrationrelated health effects in tissues of the upper extremity. The CTS, in particular, has been recognized for its prevalence and severity in workers using pneumatic tools (Koskimies et al., 1990, Ex. 26-973; Chatterjee, 1992, Ex. 26-942). Uncertainty exists, however, over the relative contributions of direct energy transfer to nerve tissue from the vibrating tool and secondary pathophysiologic or biomechanical responses to vibration that might provoke myelinated nerve injury. For example, EMG determined that muscle activity in the finger flexors, but also in the trapezii, has been affected by different qualities of vibration as well as by arm position. This is amplified in the setting of powered tools, such as nutrunners and fasteners, that create predominant biomechanical exposures other than vibration (Freivalds and Eklund, 1993, Ex. 26-116; Radwin, VanBergeijk, and Armstrong, 1989, Ex. 26-519). In these settings, more traditional ergonomic considerations, such as grip force, posture related to work surface, and duration of the torquing phase, have played a role in reported discomfort and EMG activity (Rohmert et al., 1989, Ex. 26-999).

For the purpose of recognizing work-related health effects associated with vibration, it is useful to consider several pertinent features of vibratory exposure: • Vibration is a physical factor, expressible in precise units: frequency in Hz, acceleration in m/sec² or G's, and cycles in milliseconds. This offers highly accessible measurement with available instrumentation, principally accelerometry and frequency spectrum analysis.

• Vibratory characteristics are highly tool-specific. Chainsaws and drills, for example, are primarily oscillatory and continuous; impact wrenches and rivet guns have large physical displacements and are highly impulsive; tools such as nutrunners have major non-vibratory biomechanical components. Thus, simple generic measurements (weighted acceleration, for example) may not capture the extent of a potential tool-specific hazard.

• Vibration can be quite well characterized as an extrinsic exposure, but health effects are the direct result of altered physiology that occurs entirely on the other side of the hand-tool interface.

Appreciation of these properties is essential for hazard identification and medical management, because significant patterns of disease have occurred in exceptional settings or tool applications that are not necessarily predictable from published standards and advisory documents. Frequency, direction of vibration, and arm and hand position all have an effect on impedance to and absorption of vibration energy (Burstrom, 1997, Ex. 26–609; Kihlberg *et al.*, 1995, Ex. 26–755). Push and pull, as well as grip force, affect transmission, and are in turn altered by the characteristics of vibration, including its impulsiveness and frequencies (Keith and Brammer, 1994, Ex. 26–1324; Griffin, 1997, Ex. 26–373).

Perhaps the most problematic area involves high-impulse acceleration. The ISO-and ANSI-weighted curves treat all vibration as harmonic, ignoring impact forces and instantaneous peak accelerations that can exceed 105 m/ sec². Starck (1984, Ex. 26-677) noted that the dramatic reduction in vascular symptoms occurring with the introduction of anti-vibration chainsaws in the 1970s was better explained by the flattening of high transient accelerations than by a reduction in root mean square (RMS). In addition, the consistent underestimation of vascular symptoms by ISO 5349 for pedestal grinding and stone cutting was better accounted for when high-peak impulsivity was factored into the exposure model (Starck and Pyykko, 1986, Ex. 26-678). This is consistent with, but does not fully explain, the high prevalence of Raynaud's in platers and riveters, who use high-impulse tools only a few minutes per day (Dandanell and Engstrom, 1986, Ex. 26-614; Engstrom and Dandanell, 1986, Ex. 26-620; Burdorf and Monster, 1991, Ex. 26-454).

A similar problem arises in the setting of tools that oscillate at very high frequencies, such as small precision drills and saws. Most measurement protocols exclude frequencies that exceed 1500 Hz. Nevertheless, neurologic (Hjortsberg *et al.*, 1989, Ex. 26–1131) and vascular symptoms (Cherniack and Mohr, 1994, Ex. 26–1341) have been highly concentrated in select populations that use these types of tools.

Another area of importance is the occurrence of neck and shoulder pathology in workers using highly impulsive tools (Viikari-Juntura *et al.*, 1994, Ex. 26–873; Kihlberg *et al.*, 1995, Ex. 26–755). This is a complex area, particularly since the most common shoulder diagnoses—impingement and rotator cuff tendinitis—are clinically useful but without very specific pathophysiologic meaning. In the following epidemiologic review (Appendix I, Ex. 27–1), the neck, but not the shoulder, is shown to be associated with a vibrationrelated pathology. The separation of biomechanical, physiologically adaptive, and vibration-specific factors is especially difficult for the neck and shoulder. Scapular stability and posture are the heart of large-muscle activation sequences involving efficient distal muscle group movement (Mackinnon and Novak, 1997, Ex. 26-1309). Moreover, static shoulder posture, important for tool stabilization, is an important contributor to early arm fatigue (Sjogaard et al., 1996, Ex. 26–213). Finally, the quality of a vibratory stimulus (continuous or discrete) has significant impacts on efferent recruitment and firing (Maeda et al., 1996, Ex. 26-562). The combined effects of this complexity are not easily modeled. This is all the more reason why neck/shoulder symptoms should be carefully scrutinized when a power tool is part of the exposure background. It may prove difficult in practice to distinguish neck/shoulder symptoms that have their origins in strictly biomechanical processes from vibration-induced injuries. However, there is sufficient evidence in support of an etiology to merit intervention.

The consequent injuries to blood vessels and nerve fibers from vibration are well known. When biomechanical and other ergonomic factors complicate exposures, particular attention should be paid to the tools in use, patterns of use, and specific symptom presentations.

4. References

1. Aarås, A. (1987). Postural load and the development of musculoskeletal illness. University of Oslo, Oslo Norway.

2. Aarås, A. (1994a). Relationship between trapezius load and the incidence of musculoskeletal illness in the neck and shoulder. International Journal of Industrial Ergonomics, 14:341–348.

3. Aarås, A. (1994b.) The impact of ergonomic intervention on individual health and corporate prosperity in a telecommunication environment. Ergonomics, 37:1679–1696.

4. Aarås, A., Fostervold, K.I., Ro, O., *et al.* (1997). Postural load during VDU work: a comparison between various work postures. Ergonomics, 40(11): 1255–1268.

5. Akkesen, et al. (1995).

6. Allan, D.A. (1998). Structure and physiology of joints and their relationship to repetitive strain injuries. Clinical Orthopaedics and Related Research, 351:32–38.

7. American National Standards Institute (1986). ANSI Standard S3.34: Guide for the Measurement and Evaluation of Human Exposure to Vibration Transmitted to the Hand. New York: ANSI.

8. Andersson, G.B.J., Chaffin, D.B. (1986). A biomechanical evaluation of five lifting techniques. Applied Biomechanics, 17(1):2–8.

9. Andersson, G.B.J., McNeill, T.W. (1989). Lumbar Spine Syndromes: Evaluation and Treatment. New York: Springer-Verlag, pp. 29–64.

10. Armstrong, R.B. (1990). Initial events in exercise induced muscular injury. Medicine and Science in Sports and Exercise, 22:429–435.

11. Armstrong, R.B., Warren, G.L., Lowe, D.A. (1994). Mechanisms in the Initiation of Contraction-Induced Skeletal Muscle Injury. In: Gordon, S.L., Blair, S.J., Fine, L.J., eds. Repetitive Motion Disorders of the Upper Extremity. Rosemont, IL: American Academy of Orthopaedic Surgeons.

12. Armstrong, T.J. (1983). An Ergonomics Guide to Carpal Tunnel Syndrome. In: Ergonomics Guides, American Industrial Hygiene Association.

13. Armstrong, T.J. (1986). Ergonomics and cumulative trauma disorders. Hand Clinics, 2(3):553–565.

14. Armstrong, T.J., Buckle, P., Fine, L.J., Hagberg, M., Jonsson, B., Kilbom, A., Kuorinka, I.A.A., Silverstein, B.A., Sjogaard, G., Viikari-Juntura, E.R.A. (1993). A conceptual model for work-related

neck and upper-limb musculoskeletal disorders. Scandinavian Journal of Work, Environment and Health, 19:73–84.

15. Armstrong, T.J., Castelli, W.A., Evans, G., Diaz-Perez, R. (1984). Some histological changes in carpal tunnel contents and their biomechanical implications. Journal of Occupational Medicine, 26:197–201.

16. Armstrong, T.J., Fine, L.J., Goldstein, S.A., Lifshitz, Y.R., Silverstein, B.A. (1987). Ergonomic considerations in hand and wrist tendonitis. Journal of Hand Surgery, 12A(5):830–837.

17. Ashton-Miller, J.A. (1999). Response of Muscle and Tendon to Injury and Overuse. In: Work Related Musculoskeletal Disorders: The Research Base. Workshop Summary and Papers. Washington, DC: National Academy Press.

18. Association of Schools of Public Health/National Institute of Occupational Safety and Health (1986). Proposed National Strategies for the Prevention of Leading Work Related Diseases and Injuries: Part 1. Washington DC: Association of Schools of Public Health.

19. Azar, C., Fleeger, E.J., Culver, J.E. (1984). Dynamic Anatomy of the Flexor Pulley System of the Fingers and Thumb. In: Proceedings of the 39th Meeting of the American Society for Surgery of the Hand. Held in Atlanta, GA.

20. Backman, C., Friden, J., Widmark, A. (1991). Blood flow in chronic Achilles tendinosis: radioactive microsphere study in rabbits. Acta Orthopaedica Scandinavica, 62:386–387.

21. Backman, C., Boquist, L., Friden, J., Lorentzon, R., Toolanen G. (1990). Chronic achilles paratenonitis with tendinosis: an experimental model in the rabbit. Journal of Orthopaedic Research, 8(4):541–7.

22. Benedict, K.T., Chang, W., McCready, F.J. (1974). The hypothenarr hammer syndrome. Radiology, 111:57–60.

23. Bergquist-Ullman, M., Larsson, U. (1977). Acute low back pain in industry: a controlled prospective study with special reference to therapy and cofounding factors. Acta Orthopaedica Scandinavica, 170(Supplementum):1–117.

24. Bernard, B., Fine, L., eds. (1997). Musculoskeletal Disorders and Workplace Factors. Cincinnati, OH: U.S. Department of Health and Human Services, Public Health Service, Centers for Disease Control, National Institute for Occupational Safety and Health. DHHS (NIOSH) Publication #97–141.

25. Bigland-Ritchie, B., Johansson, R., Lippold, O.C., *et al.* (1983). Changes in motorneurone firing rates during sustained maximal voluntary contraction. Journal of Physiology, 340:335–346.

26. Bobechko, W.P., Hirsch, C. (1965). Autoimmune response to nucleus pulposus in the rabbit. Journal of Bone and Joint Surgery, 47B:574–580.

27. Bovenzi, M. (1993). Digital arterial responsiveness to cold in healthy men, vibration white finger and primary Raynaud's phenomenon. Scandinavian Journal of Work, Environment and Health, 19(4):271–276.

28. Bovenzi, M., Fiorito, A., Volpe, C. (1987). Bone and joint disorders in the upper extremities of chipping and grinding operators. International Archive of Occupational Environmental Health, 59(2):189–198.

29. Bozentka, D.J. Cubital tunnel syndrome pathophysiology. Clinical Orthpaedics and Related Research, 351:90–94.

30. Brammer, A.J., Piercy, J.E., Auger, P.L., Nohara, S. (1987). Tactile perception in hands occupationally exposed to vibration. Journal of Hand Surgery, 12A:80–875.

31. Brammer, A.J., Piercy, J.E., Nohara, S., Nakamura, H., Auger, P., Haines, A., Lawrence, M., Brubaker, R., van Netten, C. (1990). Vibrotactile Thresholds in Operators of Vibrating Hand-Held Tools. In: Okada, A., Taylor, W., Dupuis, H., eds. Hand-Arm Vibration. Kanazawa, Japan: Kyoei Press, pp. 221–223.

32. Bray, R.C., Rangayyan, R.N., Frank, C.B. (1996). Normal and healing ligament vascularity: a quantitative histological assessment in the adult rabbit medical collateral ligament. Journal of Anatomy, 188 (Part 1):87–95.

65916

33. Bridges, A.J., Smith, E., Reid, J. (1992). Joint hypermobility in adults referred to rheumatology clinics. Annals of the Rheumatic Diseases, 52:793–796.

34. Brinckmann, P., Johannleweling, N., Hilweg, D., *et al.* (1987). Fatigue fracture of the human lumbar vertebrae. Clinical Biomechanics, 2:94–96.

35. Brinckmann, P., Biggemann, M., Hilweg, D. (1988). Fatigue fracture of the human lumbar certebrae. Clinical Biomechanics, 3(Supplement 1):51–523.

36. Brinckmann, P. (1986). Injury of the annulus fibrosus and disc protrusions. An in vitro investigation on human lumbar discs. Spine, 11(2):149–153.

37. Brinckmann, P., Wilder, D.G., Pope, M.H. (1996). Effects of Repeated Loads and Vibration. In: Wiesel, S.W., Weinstein, J.N., Herkowitz, H., *et al.*, eds. The Lumbar Spine. Second edition. The International Society for the Study of The Lumbar Spine. Philadelphia: W.B. Saunders Co.

38. Brooks, S.V., Faulkner, J.A. (1990). Contraction induced injury: recovery of skeletal muscles in young and old mice. American Journal of Physiology, 258:436–442.

39. Brooks, S.V., Faulkner, J.A. (1996). The magnitude of the initial injury induced by stretches of maximally activated muscle fibres of mice and rate increases in old age. Journal of Physiology, 497: 573–580.

40. Burdorf A., Monster A. (1991). Exposure to vibration and selfreported health complaints of riveters in the aircraft industry. Annals of Occupational Hygiene, 35(3):287–98.

41. Burstrom L. (1997). The influence of biodynamic factors on the mechanical impedance of the hand and arm. International Archives of Occupational and Environmental Health, 69(6):437–46.

42. Butsch, Janes (1963).

43. Carlson, B.M. (1994). The Satellite Cell and Skeletal Muscle Regeneration: The Degeneration and Regeneration Cycle. In: Gordon, S.L., Blair, S.J., Fine, L.J., eds. Repetitive Motion Disorders of the Upper Extremity. Rosemont, IL: American Academy of Orthopaedic Surgeons.

44. Chaard, M.D., Cawston, T.E., Riley, G.P., Gresham, G.A., Hazleman, B.L. (1994). Rorator cuff degeneration and lateral epicondylitis: a comparative histological study. Annals of the Rheumatic Diseases, 53:30–34.

45. Chaffin, D.B. (1973). Localized muscle fatigue: definition and measurement. Journal of Occupational Medicine, 15(4):346–354.

46. Chaffin, D.B., Andersson, G.B. (1991). Occupational Biomechanics. Second edition. New York: John Wiley and Sons.

47. Chaffin, D.B., Moulis, E.J. (1969). An empirical investigation of low back strains and vertebral geometry. Journal of Biomechanics 2:89+.

48. Chaffin, D.B., Park, K.S. (1973). A longitudinal study of low back pain as associated with occupational lifting factors. American Industrial Hygiene Association Journal, 32:513–525.

49. Charness, M.E., Ross, M.H., Shefner, J.M. (1996). Ulnar neuropathy and dystonic flexion of the fourth and fifth digits: clinical correlation in musicians. Muscle and Nerve, 19:431–437.

50. Chatterjee, D.S. (1992). Workplace upper limb disorders: a prospective study with intervention. Occupational Medicine, 42:129–136.

51. Cherniack, M. (1996). The epidemiology of occupational disorders of the upper extremity. Occupational Medicine: State of the Art Review, 11(3):487–512.

52. Cherniack (1999).

53. Cherniack, M., Mohr, S. (1994). Raynaud's phenomenon associated with the use of pneumatically powered surgical instruments. Journal of Hand Surgery, 19A:1008–1015.

54. Cherniack, M.G., Letz, R., Gerr, F., Brammer, A., Pace, P. (1990). Detailed clinical assessment of neurological function in symptomatic shipyard workers. British Journal of Industrial Medicine, 47:566–572.

55. Cherniack, M., Moalli, D., Viscoli, K. (1996). A comparison of traditional electrodiagnostic studies, electroneurometry and vibrometry in the diagnosis of carpal tunnel syndrome. Journal of Hand Surgery, 21A:122–131.

56. Child, A.H. (1986). Joint hypermobility syndrome: inherited disorder of collagen synthesis. Journal of Rheumatology, 12:239–243.

57. Chris, T.M., Adams, M.A. (1999). Dynamic forces acting on the lumbar spine during manual handling: can they be estimated using electromyographic techniques alone? Spine, 24(7):698–703.

58. Christ, W., Dupuis, H. (1966). Uber die Beanspruchung die Wirbelsaule unter dem Einfluss sinusformiger und stochastischer. Schwingungen Int Zeitschrift angewandte Phys Arbeitsphys, 22:258–278.

59. Conn, J., Jr., Bergan, J.J., Bell, J.L. (1970). Hypothenar hammer syndrome: post-traumatic digital ischemia. Surgery, 68(6):1122–1128.

60. Crisco, J.J., Chelikani, S., Brown, R.K., Wolfe, S.W. (1997). The effects of exercise on ligamentous stiffness in the wrist. Journal of Hand Surgery, 22A:44–48.

61. Damkot, D.K., Pope, M.H., Lord, J., *et al.* (1984). The relationship between work history, work environment and low-back pain in males. Spine, 9:395–399.

62. Dammeskiold-Samsoe (1983).

63. Dandanell, R., Engstrom, K. (1986). Vibration from riveting tools in the frequency range 6 Hz–10 MHz and Raynaud's phenomenon. Scandinavian Journal of Work, Environment and Health, 12(4 Spec No):338–42.

64. DeLisa, J.A., Saeed, M.A. (1983). AAEE case report #8: the tarsal tunnel syndrome. Muscle Nerve, 663, Nov/Dec.

65. Dellon, A.L., Mackinnon, S.E., (1991). Chronic nerve compression model for the double crush syndrome. Annals of Plastic Surgery, 26:259–264.

66. Deyo, R.A., Loeser, J.D., Bigos, S.J. (1990). Herniated lumbar intervertebral disk. Annals of Internal Medicine, 112:598–603.

67. Diamant, B., Karlsson, J., Nachemson, A. (1968). Correlation between lactate levels and pH in discs of patients with lumbar rhizopathies. Experientia, 24:1195–1196.

68. Dickson, R.A., Wright, V., eds. (1984). Musculoskeletal Disease. Chicago, IL: Year Book Medical Publishers, Inc.

69. Dolan, P., Kingma, I., van Dieen, J., de Looze, M.P., Toussanit, H.M., Baten, C.T.M., Adams, M. (1999).

70. Duncan, W.C. (1996). Hypothenar hammer syndrome: an uncommon cause of digital ischemia. Journal of the American Academy of Dermatology, 34:880–883.

71. Dupuis, H. (1994). Medical and occupational preconditions for vibration-induced spinal disorders: occupational disease no. 2110 in Germany. International Archives of Occupational and Environmental Health, 66:303–308.

72. Ekenvall, L., Lindblad, L.E. (1986). Is vibration white finger a primary sympathetic nerve injury? British Journal of Industrial Medicine, 43(10):702–706.

73. Engstrom, K., Dandanell, R. (1986). Exposure conditions and Raynaud's phenomenon among riveters in the aircraft industry. Scandinavian Journal of Work, Environment & Health. 12(4 Spec No):293–295.

74. Fam, A.G., Kolin, A. (1986). Unusual metacarpophalangeal osteoarthritis in a jackhammer operator. Arthritis and Rheumatism, 29(10):1284–1288.

75. Farkas, T.A., Boyd, R.D., Schaffler, M.B., *et al.* (1987). Early vascular changes in rabbit subchondral bone after repetitive impulsive loading. Clinical Orthopaedics and Related Research, 219:259–267.

76. Farkkila, M., Pyykko, I., Jantii, V., Aatola, S., Starck, J., Korhonen, O. (1988). Forestry workers exposed to vibration: a neurological study. British Journal of Industrial Medicine, 45:188– 192. 77. Faulkner, J.A., Brooks, S.V. (1995). Muscle fatigue in old animals: Unique aspects of fatigue in elderly humans. Advances in Experimental Medicine and Biology, 384: 471–480.

78. Feldman, R.G., Goldman, R., Keyserling, W.M. (1983). Peripheral nerve entrapment syndromes and ergonomic factors. American Journal of Industrial Medicine, 4:661–681.

79. Felson, D.T. (1994b). Do occupation-related physical factors contribute to arthritis? Bailliere's Clinical Rheumatology, 8(1):63–77.

80. Felson, D.T. (1988). Epidemiology of hip and knee osteoarthritis. Epidemiological Reviews, 10:1–28.

81. Felson, D.T. (1994). The Epidemiology of Osteoarthritis: Prevalence and Risk Factors. In: Kuettner, K.E., Goldberg, V.M., eds. Osteoarthritic Disorders. Rosemont, IL: American Academy of Orthopaedic Surgeons.

82. Finkelstein, H. (1930). Stenosing tendovaginitis at the radial styloid process. Journal of Bone and Joint Surgery, 12:509–540.

83. Fishbein, W.I., Salter, L.C. (1950). The relationship between truck and tractor driving and disorders of the spine and supporting structures. Industrial Medicine and Surgery, 19:444–445.

84. Flint, M.H., Lyons, M.F., Meaney, M.F., *et al.* (1975). The masson staining of collagen: an explanation of the apparent paradox. Histochemical Journal, 7:529–546.

85. Flodmark, B.T., Lundborg, G. (1997). Vibrotactile sense and hand symptoms in blue collar workers in a manufacturing industry. Occupational and Environmental Medicine, 54:880–887.

86. Frank, C., Andriacchi, T., Brand, R., Dahners, L., DeHaven, K., Oakes, B., Woo, S.L.-Y. (1998). Ligament: Normal Ligament: Structure, Function, and Composition. In: Woo, S.L.-Y., ed. Injury and Repair of the Musculoskeletal Soft Tissues. Park Ridge, IL: American Academy of Orthopaedic Surgeons, pp. 42–101.

87. Frank, C., McDonald, D., Shrive, N. (1997). Collagen fibril diameters in rabbit medial collateral ligament: a longer term assessment. Connective Tissue Research, 36:261–269.

88. Frankel, V.M., Nordin, M. (1980). Basic Biomechanics of the Skeletal System. Philadelphia, PA: Lea and Febiger.

89. Freivalds, Eklund (1993).

90. Friden, J., Lieber, R.L. (1994). Biomechanical Injury to Skeletal Muscle from Repetitive Loading: Eccentric Contractions and Vibration. In: Gordon, S.L., Blair, S.J., Fine, L.J., eds. Repetitive Motion Disorders of the Upper Extremity. Rosemont, IL: American Academy of Orthopaedic Surgeons.

91. Friden, J., Sjostrom, M., Ekblom, B. (1981). A morphological study on delayed muscle soreness. Experentia, 37:506–507.

92. Frymoyer, J.W., Pope, M.H., Clements, J.H., *et al.* (1983). Risk factors in low back pain. Journal of Bone and Joint Surgery, 65A:213–218.

93. Frymoyer, J.W., Pope, M.H., Costanza, M.C., *et al.* (1980). Epidemiologic studies of low back pain. Spine, 5:419–423.

94. Futatsuka, M., Inaoka, N., Ueno, T. (1990). Validity of function tests on the upper extremities in establishing a prognosis in vibration syndrome. Industrial Health, 28(2):41–52.

95. Gelberman, R.H., Hergenroeder, P.T., Hargens, A.R., *et al.* (1981). The carpal tunnel syndrome: a study of carpal tunnel pressures. Journal of Bone and Joint Surgery, 63A(3):380–383.

96. Gelberman, R.H., Szabo, R.M., Williamson, R.V., *et al.* (1983). Tissue pressure threshold for peripheral nerve viability. Clin Orthop 178:285–291.

97. Gemne, G. (1994). Pathophysiology of white fingers in workers using hand-held vibrating tools. [Review] [57 refs] Nagoya Journal of Medical Science, 57(Supplement):87–97.

98. Goldstein, S.A., Armstrong, T.J., Chaffin, D.B., Matthews, L.S. (1987). Analysis of cumulative strain in tendons and tendon sheaths. Journal of Biomechanics, 20:1–6.

99. Gordon, S.L., Blair, S.J., Fine, L.J., eds. (1994). Repetitive Motion Disorders of the Upper Extremity. Rosemont, IL: American Academy of Orthopaedic Surgeons. 100. Griffin, M.J. (1997). Measurement, evaluation, and assessment of occupational exposures to hand-transmitted vibration. Occupational and Environmental Medicine, 54(2):73–89.

101. Haag, G.M. (1991). Static Work Loads and Occupational Myalgia. A New Explanation Model. In: Anderson, P.A., Hobart, D.J., Danoff, J.V., eds. Electromyographical Kinesiology. Amsterdam: Elsevier Science Publishers, pp. 141–144.

102. Hamilton, A. (1918). A study of spastic anemia in the hands of stone cutters, U.S. Bureau of Labor Statistics, Bulletin 236:19:53–61.

103. Hansson, T., Holm, S. (1991). Clinical implications of vibration-induced changes in the lumbar spine. Orthopedic Clinics of North America, 22(2):247–253.

104. Hansson, T., Kefler, T., Holm, S. (1987). The Load on the Porcine Lumbar Spine During Seated Whole Body Vibrations. Presented to the International Society for the Study of the Lumbar Spine, Rome, Italy, May.

105. Hargens, A.R., Romine, J.S., Sipe, J.C., *et al.* (1979). Peripheral nerve conduction block by high muscle compartment pressure. Journal of Bone and Joint Surgery, 61A:192+.

106. Hart, D.A., Frank, C.B., Bray, R.C. (1994). Inflammatory Processes in Repetitive Motion and Overuse Syndrome: Potential Role of Neurogenic Mechanisms in Tendons and Ligaments. In: Gordon, S.L., Blair, S.J., Fine, L.J., eds. Repetitive Motion Disorders of the Upper Extremity. Rosemont, IL: American Academy of Orthopaedic Surgeons, pp. 247–262.

107. Hart, D.A., Roux, L., Frank, C.V., Shrive, N.G. (1996). Sex hormone influences on rabbit ligaments in vivo and in vitro. Transactions of the Orthopaedic Research Society, 21:792.

108. Harter, B. (1989). Indications for surgery in work related compression neuropathies of the upper extremity. Occupational Medicine: State of the Art Review, 4(3):485–495.

109. Henneman, E., Olson, C.B. (1965). Relations between structure and function in the design of skeletal muscles. Journal of Neurophysiology, 28:581–598.

110. Herberts, P., Kadefors, R., Hogfors, C., *et al.* (1984). Shoulder pain and heavy manual labor. Clinical Orthopaedics and Related Research, Dec.(191):166–178.

111. Hirano, N., Tsuji, H., Oshima, H., *et al.* (1988). Analysis of rabbit intervertebral disc physiology based on water metabolism: changes in normal intervertebral discs under axial vibratory load. Spine, 13:1297–1302.

112. Hjortsberg, U., Rosen, I., Orbaek, P., Lundborg, G., Valogh, I. (1989). Finger receptor dysfunction in dental technicians exposed to high-frequency vibration. Scandinavian Journal of Work, Environment and Health, 15:339–344.

113. Hoffman, J., Hoffman, P.L. (1985). Staple gun carpal tunnel syndrome. Journal of Occupational Medicine, 27(11):848–9.

114. Holm, S., Nachemson, A. (1985). Nutrition of the intervertebral disc: effects induced by vibrations. Orthopaedic Transactions, 9:451.

115. Howell, D.S. (1989). Etiopathogenesis of Osteoarthritis. In: McCarty, D.J., ed. Arthritis and Allied Conditions: A Textbook of Rheumatology. Philadelphia: Lea and Febiger, pp. 1595–1604.

116. Hurst, L.C., Weissberg, D., Carroll, R.E. (1985). The relationship of the double crush to carpal tunnel syndrome (an analysis of 1000 cases of carpal tunnel syndrome). Journal of Hand Surgery, 10B(2):202–204.

117. International Standards Organization (1986). ISO Standard 5349: Mechanical Vibration. Guidelines for the Measurement and the Assessment of Human Exposure to Hand-Transmitted Vibration. Geneva, Switzerland: International Standards Organization.

118. Järvholm, U., Palmerud, G., Herbverts, P., Hogfors, C., Kadefors, R. (1989). Intramuscular pressure and electromyography in the supraspinatus muscle at shoulder abduction. Clinical Orthopaedics, 245:102–109.

119. Johanning, E. (1991). Survey results of back disorders and health problems in subway train operators exposed to whole-body

65918

vibration. Scandinavian Journal of Work, Environment and Health, 17(6):414–419.

120. Johanning, E., Wilder, D., Landrigan, P., *et al.* (1991). Wholebody vibration exposure in subway cars and review of adverse health effects. Journal of Occupational Medicine, 33(5):605–612.

121. Johansson, H., Sojka, P. (1991). Pathosphysiological mechanisms involved in genesis and spread of muscle tension in occupational muscle pain and in chronic musculoskeletal pain syndromes: a hypothesis. Medical Hypothesis, 35:196–203.

122. Kaji, H., Honma, H., Usui, M., Yasuno, Y., Saito, K. (1993). Hypothenar hammer syndrome in workers occupationally exposed to vibrating tools. Journal of Hand Surgery, 18B:761–766.

123. Karpilow, C., DiNucci, K. (1996). Repetitive strain injury: Lower extremities. Background paper prepared for the Workers' Compensation Board of Alberta.

124. Katz, J., Larson, M.G., Fossel, A., Liang, M.H. (1991). Validation of a surveillance case definition of carpal tunnel syndrome. American Journal of Public Health, 81:189–193.

125. Kazarian, L.E. (1975). Creep characteristics of the human spinal column. Orthopedic Clinics of North America, 6:3–18.

126. Keith, S.E., Brammer, A.J. (1994). Rock-drill handle vibration: Assessing the influence of operating parameters and high frequencies? Journal of Sound and Vibration, 174–475–491.

127. Keller, T., Spengler, D., Hansson, T. (1987). Mechanical behavior of the human lumbar spine: creep analysis during static compressive loading. Journal of Orthopaedic Research, 5:467–478.

128. Kelsey, J.L. (1975). An epidemiologic study of the relationship between occupations and acute herniated lumbar intervertebral disks. International Journal of Epidemiology, 4:197–205.

129. Kelsey, J.L., Githens, P.B., O'Conner, T., *et al.* (1984a). Acute prolapsed intervertebral disc: an epidemiologic study with special reference to driving automobiles and cigarette smoking. Spine, 9:608–613.

130. Kelsey, J.L., Githens, P.B., Walter, S.D., *et al.* (1984). An epidemiologic study of acute prolapsed cervical intervertebral disc. Journal of Bone and Joint Surgery, 66:907–914.

131. Kelsey, J.L., Hardy, R.J. (1975). Driving of motor vehicles as a risk factor for acute herniated lumbar intervertebral disc. American Journal of Epidemiology, 102:63–73.

132. Kelsey J.L., White, A.A. (1980). Epidemiology and impact of low back pain. Spine, 5(2):133–142.

133. Kihlberg, S., Attebrant, M., Gemne, G., Kjellberg, A. (1995). Acute effects of vibration from a chipping hammer and a grinder on the hand-arm system. Occupational and Environmental Medicine. 52(11):731–737.

134. Kilbom, A. (1994). Assessment of physical exposure in relation to work-related musculoskeletal disorders—what information can be obtained from systematic observations? Scandinavian Journal of Work, Environment and Health, 20:30–45.

135. Kisner, W.H. (1976). Thumb neuroma: a hazard of ten pin bowling. British Journal of Plastic Surgery, 29(3):225–6.

136. Klein, B.P., Jensen, R.C., Sanderson, L.M. (1984). Assessment of worker's compensation claims for low back strains/sprains. Journal of Occupational Medicine, 26(6):443–448.

137. Kleinert, H.E., Volianitis, G.J. (1965). Thrombosis of the palmar arterial arch and its tributaries: etiology and newer concepts in treatment. Journal of Trauma, 5(4):447–457.

138. Koskimies, K., Farkkila, M., Pyykko, I., Inaba, R., Jantii, V., Aatola, S., Starck, J. (1990). Carpal tunnel syndrome in vibration disease. British Journal of Industrial Medicine, 47(6):411–416.

139. Kozin, F. (1994). Reflex sympathetic dystrophy syndrome. Current Opinion in Rheumatology, 6:210–216.

140. Kreitner, K.-F., Duber, C., Muller, L.-P., Degreif, J. (1996). Hypothenar hammer syndrome caused by recreational sports activities and muscle anomaly in the wrist. Cardiovascular and Interventional Radiology, 1919:356–359. 141. Larsson, B., Jensen, B.R., Nemeth, B., Sjogaard (1995). EMG-Driven Shoulder Model in Three Dimensions. In: Book of Abstracts: 15th Congress of the International Society of Biomechanics. Jyvaskyla, Finland: University of Jyvaskyla, pp. 532–533.

142. Larsson, S.-E., Bodegärd, L., Henriksson, K.G., *et al.* (1990). Chronic trapezius myalgia. Morphology and blood flow studied in 17 patients. Acta Orthopaedica Scandinavica 61(5):394–398.

143. Lau, C.S., O'Dowd, A., Belch, J.J. (1992). White blood cell activation in Raynaud's phenomenon of systemic sclerosis and vibration induced white finger syndrome. Annals of the Rheumatic Diseases, 51(2):249–52.

144. Leadbetter, W.B.C. (1992). Cell-matrix response in tendon injury. Clinics in Sports Medicine, 11:533–578.

145. Letz, R., Cherniack, M., Gerr, F., Hershman, D., Pace, P. (1992). A cross-sectional epidemiological survey of shipyard workers exposed to hand-arm vibration. British Journal of Industrial Medicine, 49(1):53–62.

146. Lieber, R.L. (1992). Skeletal Muscle Physiology. In: Skeletal Muscle Structure and Function: Implications for Rehabilitation and Sports Medicine. Baltimore: Williams and Wilkins.

147. Lieber, R.L., Friden, J. (1993). Muscle damage is not a function of muscle force but active muscle strain. Journal of Applied Physiology, 74:520–526.

148. Lieber, R.L., Friden, J. (1994). Skeletal Muscle Metabolism, Fatigue, and Injury. In: Gordon, S.L., Blair, S.J., Fine, L.J., eds. Repetitive Motion Disorders of the Upper Extremity. Rosemont, IL: American Academy of Orthopaedic Surgeons.

149. Lindman, R., Eriksson, A., Thornell, L.E. (1991). Fiber type composition of the human female trapezius muscle: enzyme-histochemical characteristics. American Journal of Anatomy, 190(4):385–392.

150. Lindman, R., Hagberg, M., Angqvist, K.A., *et al.* (1991). Changes in muscle morphology in chronic trapezius myalgia. Scandinavian Journal of Work, Environment and Health, 17(5):347– 355.

151. Lovin (1997).

152. Low, P.A., Dyck, P.J. (1977). Increased endoneurial fluid pressure in experimental lead neuropathy. Nature, 269:427–428.

153. Low, P.A., Dyck, P.J., Schmeizer, J.D. (1982). Chronic elevation of endoneurial fluid pressure is associated with low-grade fiber pathology. Muscle and Nerve, 5:162–165.

154. Lundborg, G. (1988). Nerve Injury and Repair. Edinburgh, Scotland: Churchill Livingstone, p. 76.

155. Lundborg, G., Dahlin, L.B. (1994). Pathophysiology of Nerve Compression. In: Gordon, S.L., Blair, S.J., Fine, L.J., eds. Repetitive Motion Disorders of the Upper Extremity, Rosemont, IL: American Academy of Orthopaedic Surgeons.

156. Lundborg, G., Gelberman, R.H., Minteer-Convery, M., Lee, Y.F., Hargens, A.R. (1982). Median nerve compression in the carpal tunnel: functional response to experimentally induced controlled pressure. Journal of Hand Surgery, 7(3):252–259.

157. Lundborg, G., Myers, R., Powell, H. (1983). Nerve compression injury and increased endoneurial fluid pressure: a "miniature compartment syndrome." Journal of Neurology, Neurosurgery and Psychiatry, 46:1119–1124.

158. Lundborg, G., Sollerman, C., Stromberg, T., Pyykko, I., Rosen, B. (1987). A new principle for assessing vibrotactile sense in vibration-induced neuropathy. Scandinavian Journal of Work, Environment and Health, 13:375–379.

159. Mackinnon, S.E. (1992). Double and multiple "crush" syndromes. Hand Clinics, 8(2):369–390.

160. Mackinnon, S.E., Dellon, A.L., Hudson, A.R., *et al.* (1984). Chronic nerve compression: an experimental model in the rat. Annals of Plastic Surgery, 13:112–120.

161. Mackinnon, S.E., Dellon, A.L., Hudson, A.R., *et al.* (1985). A primate model for chronic nerve compression. Journal of Reconstructive Microsurgery, 1:185–194.

162. Mackinnon, S.E., Dellon, A.L., Hudson, A.R., *et al.* (1986). Chronic human nerve compression-a histological assessment. Neuropathology and Applied Neurobiology, 12:547–565.

163. Mackinnon, S.E., Dellon, A.L. (1986). Experimental study of chronic nerve compression. Clinical implications. Hand Clinics, 2:639–650.

164. Mackinnon, S.E., Dellon, A.L. (1988). Evaluation of microsurgical internal neurolysis in a primate median nerve model of chronic nerve compression. Journal of Hand Surgery, 13A(3):345–351.

165. Mackinnon, S.E., Novak, C.B. (1997). Clinical Perspective: Repetitive Strain in the Workplace. Journal of Hand Surgery, 22A:3– 18.

166. Mackinnon, et al. (1987).

167. Macpherson, P.C., Schork, M.A., Faulkner, J.A. (1996). Contraction induced injury to single fiber segments from fast and slow muscles of rats by single stretches. American Journal of Physiology, 271:1438–1446.

168. Maeda, S., Yonekawa, Y., Kanada, K., Takahashi, Y. (1996). Vibrotactile TTS of fingertip vibratory sensation from handtransmitted vibration having the same equal equivalent tool vibration levels according to the JIS B 4900 determination method. Industrial Health, 34(3):257–266.

169. Magnusson, M., Almqvist, M., Broman, H., *et al.* (1990). Measurement of spinal creep during whole body vibrations. Submitted to Spinal Disorders.

170. Magnusson, M., Hult, E., Lindstrom, I., *et al.* (1990). Measurement of time-dependent height loss during sitting. Clinical Biomechanics, 5:137–142.

171. Marras, W.S., Lavender, S.A., Leurgans, S.E., *et al.* (1993). The role of dynamic three-dimensional trunk motion in occupationally-related low back disorders: the effects of workplace factors, trunk position, and trunk motion characteristics on risk of injury. Spine, 18(5):617–628.

172. Marshall, L.L., Trethewie, E.R. (1973). Chemical irritation of nerve root in disc prolapse. Lancet, Aug.

173. Marshall, L.L., Trethewie, E.R., Curtain, C.C. (1977). Chemical radiculitis. Clinical Orthopaedics, 129:61–67.

174. Masear, V.R., Hayes, J.M., Hyde, A.G. (1986). An industrial cause of carpal tunnel syndrome. Journal of Hand Surgery— American Volume, 11(2):222–227.

175. McLain, R.F., Weinstein, J.N. (1994). Effects of whole body vibration on dorsal root ganglion neurons. Changes in neuronal nuclei. Spine, 19(13):1455–1461.

176. Meisel (1984).

177. Miller, R.F., Lohman, W.H., Maldonado, G., Mandel, J.S. (1994). An epidemiologic study of carpal tunnel syndrome in relation to vibration exposure. Journal of Hand Surgery, American Volume, 19(1):99–105.

178. Millesi, H., Zoch, G., Rath. (1990). The gliding apparatus of peripheral nerves and its clinical significance. Annals of Hand Surgery, 9:87.

179. Mooney, J.F., Poehling, G.G. (1991). Disruption of the ulnolunate ligament as a cause of chronic ulnar wrist pain. Journal of Hand Surgery, 16A(2):347–349.

180. Moore, J.S. (1992a). Carpal tunnel syndrome. Occupational Medicine: State of the Art Review 7(4):741–763.

181. Moore, J.S. (1992b). Function, structure, and responses of components of the muscle-tendon unit. Occupational Medicine: State of the Art Review, 7(4):713–740.

182. Moore, S.J. (1991). Clinical determination of workrelatedness in carpal tunnel syndrome. Journal of Occupational Rehabilitation, 1:145–158.

183. Mow, V.C., Lai, W.M., Rodler, I. (1974). Some surface characteristics of articular cartilage. A scanning electron microscopy study and a theoretical model for the dynamic interaction of synovial fluid and articular cartilage. Journal of Biomedicine, 7:449. 184. Murthy, G., Kahan, N.J., Hargens, A.R., Rempel, D.M. (1997). Forearm muscle oxygenation decreases with low levels of voluntary contraction. Journal of Orthopaedic Research, 15:507–511.

185. Myers, R.R., Mizisin, A.P., Powell, H.C., *et al.* (1982). Reduced nerve blood flow in hexachlorophene neuropathy. Relationship to elevated endoneurial fluid pressure. Journal of Neuropathology and Experimental Neurology, 41:391.

186. Nachemson, A. (1969). Intradiscal measurements of pH in patients with lumbar rhizopathies. Acta Orthopaedica Scandinavica, 40:23–42.

187. Nakamura, R., Ono, Y., Horii, E., *et al.* (1993). The aetiological significance of work-load in the development of osteoarthritis of the distal interphalangeal joint. British Journal of Hand Surgery, 18(4):540–542.

188. National Academy of Sciences (1998). Work-Related Musculoskeletal Disorders: A Review of the Evidence. Washington, DC: National Academy Press.

189. National Institute for Occupational Safety and Health (1989). Criteria for a Recommended Standard Occupational Exposure to Hand-Arm Vibration. Cincinnati, OH: U.S. Department of Health and Human Services, Public Health Service, Centers for Disease Control, National Institute for Occupational Safety and Health. NIOSH Publication #90–168048.

190. National Institute for Occupational Safety and Health (1990). Surface Electromyography Procedures Manual for Use in Industrial Settings. Morgantown, WV: NIOSH.

191. National Institute of Occupational Safety and Health (1992). Selected Topics in Surface Electromyography for Use in Occupational Setting: Expert Perspectives. NIOSH Publication #91– 100.

192. Newham, D.J., Jones, D.A., Edwards, R.H. (1983a). Large delayed plasma creatine kinase changes after stepping exercise. Muscle and Nerve, 6:380–385.

193. Newham, D.J., McPhail, G., Mills, K.R., *et al.* (1983b). Unfortunately changes after concentric and eccentric contractions of human muscle. Journal of the Neurological Sciences, 61:109–122.

194. Nielsen, S.L., Olsen, N.P. (1980). Evaluation of reported occupational white-finger induced by vibration. [Danish] Ugeskrift for Laeger, 142(49):3239–3243.

195. Nieminen, H., Takala, E., Viikari-Juntura, E. (1993). Normalization of electromyogram in the neck-shoulder region. European Journal of Applied Physiology and Occupational Physiology, 67(3):199–207.

196. Nilsson, T., Burstrom, L., Hagberg, M. (1989). Risk assessment of vibration exposure and white fingers among platers. International Archives of Occupational Environmental Health, 61(7):473–481.

197. Novak, C.B., Mackinnon, S.E. (1998). Nerve injury in repetitive motion disorders. Clinical Orthopaedics and Related Research, 351:10–20.

198. Ogilvie, R.W., Armstrong, R.B., Baird, K.E., *et al.* (1988). Lesions in the rat soleus muscle following eccentrically biased exercise. American Journal of Anatomy 182:335–346.

199. Olmarker, K., Holm, S., Rydevik, B. (1990a). Importance of compression onset rate for the degree of impairment of impulse propagation in experimental compression injury of the porcine cauda equina. Spine, 15:416–419.

200. Olmarker, K., Rydevik, B. (1991). Pathophysiology of sciatica. Orthopedic Clinics of North America, 22(2):223–234.

201. Olmarker, K., Rydevik, B., Hansson, T., *et al.* (1990). Compression-induced changes of the nutritional supply to the porcine cauda equina. Journal of Spinal Disorders, 3:25–29.

202. Olmarker, K., Rydevik, B., Holm, S. (1989). Edema formation in spinal nerve roots induced by experimental, graded compression. An experimental study on the pig cauda equina with special reference to differences in effects between rapid and slow onset of compression. Spine, 14:569–573. 203. Olmarker, K., Rydevik, B., Holm, S., *et al.* (1989). Effects of experimental graded compression on blood flow in spinal nerve roots. A vital microscopic study on the porcine cauda equina. Journal of Orthopaedic Research, 7:817–823.

204. Pascarelli, E.F., Kella, J.J. (1993). Soft-tissue injuries related to use of the computer keyboard: a clinical study of 53 severely injured persons. Journal of Occupational Medicine, 35:523–532.

205. Pechan, J., Julis, I. (1975). The pressure measurement in the ulnar nerve. A contribution to the pathophysiology of the cubital tunnel syndrome. Journal of Biomechanics, 8:75–79.

206. Pelmear, P.L., Taylor, W. (1994). Hand-arm vibration syndrome. Journal of Family Practice, 38(2).

207. Pette, D. (1980). Plasticity of Muscle. Berlin: Walter Deter and CP.

208. Pineda, C.J., Weisman, M.H., Bookstein, J.J., Saltzstein, S.L. (1985). Hypothenar hammer syndrome: form of reversible Raynaud's phenomenon. American Journal of Medicine, 79:561–570.

209. Poole, A.R. (1986). Changes in the collagen and proteoglycan of articular cartilage in arthritis. Rheumatology, 10:316–371.

210. Pope, M.H., Frymoyer, J.W., Anderson, G.B., *et al.* (1991). Occupational Low Back Pain: Assessment, Treatment and Prevention. St. Louis: Mosby-Year Book.

211. Pope, M.H., Frymoyer, J.W., Andersson, G.B.J., *et al.* (1984). Occupational low back pain. New York, NY: Praeger.

212. Putz-Anderson, V., Doyle, G.T., Hales, T.R. (1992). Ergonomic analysis to characterize task constraint and repetitiveness as risk factors for musculoskeletal disorders in telecommunication office work. Scandinvavian Journal of Work, Environment & Health, 18(Supplement 2):123–126.

213. Putz-Anderson, V., Waters, T. (1991). Revisions in NIOSH Guide to Manual Lifting. Presented at A National Strategy for Occupational Musculoskeletal Injury Prevention, University of Michigan, Ann Arbor.

214. Pyykko, I. (1986). Clinical aspects of the hand-arm vibration syndrome: a review. Scandinavian Journal of Work, Environment & Health, 12:439–447.

215. Radin, E.L., Parker, H.G., Pugh, J.W., *et al.* (1973). Response of joint to impact loading:3. Relationship between trabecular microfractures and cartilidge degeneration. Journal of Biomechanics, 6:51–57.

216. Radin, E.L., Paul, I.L. (1971). Response of joints to impact loading: in vitro wear. Arthiritis and Rheumatism, 14:356–362.

217. Radin, E.L., Ehrlich, M.M., Weiss, C.A., *et al.* (1976). Osteoarthrosis as a State of Altered Pathophysiology. In: Buchanan, W.W., Dick, W.C., eds. Recent Advances in Rheumatology. London: Churchill Livingstone.

218. Radin, E.L., Schaffler, M., Gibson, G., *et al.* (1994). Osteoarthrosis as the Result of Repetitive Trauma. In: Kuettner, K.E., Goldberg, V.M., eds. Osteoarthritic Disorders. Rosemont, IL: American Academy of Orthopaedic Surgeons.

219. Radwin, R.G., VanBergeijk, E., Armstrong, T.J. (1989). Muscle responses to pneumatic hand tool torque reaction forces. Ergonomics, 32(6):655–673..

220. Rais, O. (1961.) Heparin treatment of peritenomyosis crepitans acuta. Acta Chirurgica Scandinavica Supplementum, 268:1–88.

221. Rathburn.

222. Rathburn, J.B., McNab, I. (1970). The microvascular pattern of the rotator cuff. Journal of Bone and Joint Surgery, 52B(3):540–553.

223. Rempel, D., Dahlin, L., Lundborg, G. (1999). Biological Response of Peripheral Nerves to Loading: Pathophysiology of Nerve Compression Syndromes and Vibration Induced Neuropathy. In: Work-Related Musculoskeletal Disorders: The Research Base. Workshop Summary and Papers. Washington, DC: National Academy Press. 224. Rempel, D.M., Harrison, R.J., Barnhart, S. (1992). Work related cumulative trauma disorders of the upper extremity. Journal of the American Medical Association, 267(6):838–842.

225. Rempel, D., Jamojilovic, R., Levinsohn, D.G. *et al.* (1994). The effects of wearing a flexible wrist splint on carpal tunnel syndrome pressure during repetitive hand activity. Journal of Hand Surgery, 19A:106–110.

226. Rempel, D., Keir, P.J, Smutz, W.P., Hargens, A.R. (1997). Effects of static fingertip loading on carpal tunnel pressure. Journal of Orthopaedic Research, 15:422–426.

227. Roberts, W.J. (1986). A hypothesis on the physiological basis for causalgia and related pains. Pain, 24:297–311.

228. Rohmert, W., Wos, H., Norlander, S., Helbig, R. (1989). Effects of vibration on arm and shoulder muscles in three body postures. European Journal of Applied Physiology and Occupational Physiology, 59(4):243–248.

229. Rosen, I., Stromberg, T., Lundborg, G. (1993). Neurophysiological investigation of hands damaged by vibration: comparison with idiopathic carpal tunnel syndrome. Scandinavian Journal of Plastic and Reconstructive Surgery and Hand Surgery, 27:209–216.

230. Rydevik, B., Lundborg, G., Bagge, U. (1981). Effects of graded compression on intraneural blood flow. Journal of Hand Surgery, 6:3+.

231. Rydevik, B., Holm, S., Brown, M.D., Lundborg, C. (1990). Diffusion from the cerebrospinal fluid as a nutritional pathway for spinal nerve roots. Acta Physiologica Scandinavica, 138:247–248.

232. Rydevik, B., Myers, R.R., Powell, H.C. (1989). Pressure increase in the dorsal root ganglion following mechanical compression. Closed compartment syndrome in nerve roots. Spine, 14:574–576.

233. Sampson, S.P., Badalamente, M.A., Hurst, L.C., *et al.* (1991). Pathobiology of the human A1 pulley in trigger finger. Journal of Hand Surgery, 16A:714–721.

234. Schatz, I.J. (1963). Occlusive arterial disease in the hand due to occupational trauma. New England Journal of Medicine, 268:281–284.

235. Schmidt, U. (1969). Vergleichende Untersuchungen an Schwerlastwagenfahrern und Broangestellten zur Frage der berufsbedingten Verschleibschaden an der Wirbelsaule und den Getenken der oberen Extremiteten. Dissertation.

236. Schwane, J.A., Johnson, S.R., Vandennaker, C.B., *et al.* (1983). Delayed onset muscular soreness and plasma CPK and LDH activities after downhill running. Medical Science and Sports Exercise, 15:51–56.

237. Seidel, B. (1988). Myoelectric reactions to ultra-low frequency and low-frequency whole body vibration. European Journal of Applied Physiology, 57:558–562.

238. Seidel, H., Heide, R. (1986). Long-term effects of whole-body vibration: a critical survey of the literature. International Archives of Occupational and Environmental Health, 58:1–26.

239. Seroussi, R.E., Wilder, D.C., Pope, M.H. (1989). Trunk muscle electromyography and whole body vibration. Journal of Biomechanics, 22:219–229.

240. Silverstein, B.A. (1985). The Prevalence of Upper Extremity Cumulative Trauma Disorders in Industry. Ph.D. dissertation, University of Michigan, Ann Arbor.

241. Silverstein, B.A., Fine, L.J., Armstrong, T.J. (1986a). Carpal tunnel syndrome: causes and a prevention strategy. Seminars in Occupational Medicine, 1(3):213–221.

242. Silverstein, B.A., Fine, L.J., Armstrong, T.J. (1986b). Hand-wrist cumulative trauma disorders in industry. British Journal of Industrial Medicine, 43:779–784.

243. Silverstein, B.A., Fine, L.J., Armstrong, T.J. (1987). Occupational factors and carpal tunnel syndrome. American Journal of Industrial Medicine, 11:343–358. 244. Sjogaard, G. (1988). Muscle energy metabolism and electrolyte shifts during low-level prolonged static contraction in man. Acta Physiologica Scandinavica, 134:181–186.

245. Sjogaard, K., Christensen, H., Jensen, B.R., Finsen, L., Sjogaard, G. (1996). Motor control and kinetics during low level concentric and eccentric contractions in man. Electroencephalography and Clinical Neurophysiology, 101:453– 460.

246. Sjogaard, G., Kiens, B., Jorgensen, K., *et al.* (1986). Intramuscular pressure, EMG and blood flowing during low-level prolonged static contraction in man. Acta Physiologica Scandinavica, 128:475–484.

247. Sjogaard, G., Sjogaard, K. (1998). Muscle injury in repetitive motion disorders. Clinical Orthopaedics and Related Research, 351:21–31.

248. Skie, M., Zeiss. J., Ebraheim. N.A. (1990). Carpal tunnel changes and median nerve compression during wrist flexion and extension seen by magnetic resonance imaging. Journal of Hand Surgery, 15A:934–939.

249. Smith, E., Sonstegard, D., Anderson, W. (1977). Carpal tunnel syndrome: contribution of the flexor tendons. Archives of Physical Medication and Rehabilitation, 58(9):379–385.

250. Snook, S.H., Campanelli, R.A., Hart, J.W. (1978). A study of three preventive approaches to low back injury. Journal of Occupational Medicine, 20:478–481.

251. Starck, J. (1984). High impulse acceleration levels in handheld vibratory tools. An additional factor in the hazards associated with the hand-arm vibration syndrome. Scandinavian Journal of Work, Environment & Health, 10(3):171–178.

252. Starck, J.P., Pyykko, I. (1986). Impulsiveness of vibration as an additional factor in the hazards associated with hand-arm vibration. Scandinavian Journal of Work, Environment & Health, 12:323–326.

253. Stock S. (1991). Workplace ergonomic factors and the development of musculoskeletal disorders of the neck and upper limbs: a meta-analysis. American Journal of Industrial Medicine, 19:87–107.

254. Szabo, R.M., Chidley, L.K. (1989). Stress carpal tunnel pressures in patients with carpal tunnel syndrome and normal patients. Journal of Hand Surgery, 14A:624–627.

255. Szabo, R.M., Gelberman, R.H. (1987). The pathophysiology of nerve entrapment syndromes. Journal of Hand Surgery, 12A(5): 880–884.

256. Szabo, R.M., Gelberman, R.H., Williamson, R.V., *et al.* (1983). Effects of increased systemic blood pressure on the tissue fluid pressure threshold of peripheral nerve. Journal of Orthopedic Research, 1:172–178.

257. Takeuchi, T., Futatsuka, M., Imanishi, H., *et al.* (1986). Pathological changes observed in the finger biopsy of patients with vibration induced white finger. Scandinavian Journal of Work, Environment and Health, 12(4):280–283.

258. Takeuchi, T., Imanishi, H. (1984). Histological observation in finger biopsies of 30 patients with Raynaud's phenomenon of occupational origin. Journal of Kumamato Medical Society, 58:56– 70.

259. Terzis, J.K., Noah, E.M. (1994). Anatomy and morphology of upper extremity nerves and frequent sites of compression. In: Gordon, S.L., Blair, S.J., Fine, L.J., eds. Repetitive Motion Disorders of the Upper Extremity. Rosemont, IL: American Academy of Orthopaedic Surgeons.

260. Thelen, D.G., Ashton-Miller, J.A., Schultz, A.B., *et al.* (1996a). Do neural factors underlie age differences in rapid ankle torque development? Journal of the American Geriatrics Society, 44:804–808.

261. Thelen, D.G., Schultz, A.B., Alexander, N.B., *et al.* (1996b). Effects of age on rapid ankle torque development. Journal of Gerontology: Medical Sciences, 51A:M226–232.

262. Thorson, E., Szabo, R.M. (1992). Common tendinitis problems in the hand and forearm. Orthopedic Clinics of North America, 23(1):65–74.

263. Tichauer, E.R. (1978). The Biomechanical Basis of Ergonomics. New York: John Wiley and Sons.

264. Troup, J.D.G. (1978). Drivers' bp and its prevention. A review of the postural, vibratory and muscular factors, together with the problem of transmitted road shock. Applied Ergonomics, 9:207–214.

265. Troup, J.D.G. (1988). Clinical effects of shock and vibration on the spine. Clinical Biomechanics, 3:227–231.

266. Uchiyama, S., Coert, J.H., Berglund, L., Amadio, P.C., An, K.-N. (1995). Method for measurement of friction between a tendon and its pulley. Journal of Orthopaedic Research, 13:83–89.

267. Upton, A.R.M., McComas, A.J. (1973). The double crush in nerve entrapment syndromes. Lancet, II:259–362.

268. Vallbo, A.B., Johansson, R.S. (1984). Properties of cutaneous mechanoreceptors in the human hand related to touch sensation. Human Neurobiology, 3:3–14.

269. Vasan, N. (1983). Effects of physical stress on the synthesis and degradation of cartilage matrix. Connective Tissue Research, 12:49–58.

270. Veiersted, K.G., Westgaard, R.H., Andersen, P. (1990). Pattern of muscle activity during stereotyped work and its relation to muscle pain. Archives of Occupational and Environmental Health, 62:31–41.

271. Veiersted, K.G., Westgaard, R.H., Andersen, P. (1993). Electromyographic evaluation of muscular work pattern as a predictor of trapezius myalgia. Scandinavian Journal of Work, Environment and Health, 19(4):284–290.

272. Verrillo, R.T., Capraro, A.J. (1975). Effect of stimulus frequency on subjective vibrotactile magnitude functions. Perception and Psychophysics, 17:91–96.

273. Viikari-Juntura, E., Riihimaki, H., Tola, S., *et al.* (1994). Neck trouble in machine operating, dynamic physical work and sedentary work: a prospective study on occupational and individual risk factors. Journal of Clinical Epidemiology, 47(12):1411–1422.

274. Virokannas, H. (1992). Vibration perception thresholds in workers exposed to vibration. International Archives of Occupational and Environmental Health, 63:377–382.

275. Virokannas, H. (1995). Dose-response relation between exposure to two types of hand-arm vibration and sensorineural perception of vibration. Occup Environ Med 52:332–336.

276. Vogel, K.G. (1994). Fibrocartilage in Tendon: A Response to Compressive Load. In: Gordon, S.L., Blair, S.J., Fine, L.J., eds. Repetitive Disorders of the Upper Extremity. Rosemont, IL: American Academy of Orthopaedic Surgeons.

277. Waldron, H. (1989). Anyone for teno? (editorial). British Journal of Industrial Medicine, 44:793–794.

278. Waters, T.R. (1994). Applications Manual for the Revised NIOSH Lifting Equation. Cincinnati, OH: U.S. Department of Health and Human Services. National Institute for Occupational Safety and Health. (Available from the National Technical Information Service, Springfield, VA).

279. Waters, T.R., Putz-Anderson, V., Garg, A., Fine, L.J. (1993). Revised NIOSH equation for the design and evaluation of manual lifting tasks. Ergonomics, 36(7):749–776.

280. Werner, C.O., Elmquist, D., Ohlin, T. (1983). Pressure and nerve lesions in the carpal tunnel. Acta Orthopaedica Scandinavica, 54:312–316.

281. Werner, R.A., Albers, J.W., Franzblau, A., Armstrong, T.J. (1994). The relationship between body mass index and the diagnosis of carpal tunnel syndrome. Muscle and Nerve, 17:632–636.

282. Wheatley, M.J., Marx, V.M. (1996). The use of intra-artrial urokinase in the management of hand ischemia secondary to palmar and digital arterial occlusion. Annals of Plastic Surgery, 37:356–363.

283. Wieslander, G., Norbäck, D., Göthe, C.J., Juhlin, L. (1989). Carpal tunnel syndrome (CTS) and exposure to vibration, repetitive

65922

wrist movements, and heavy manual work: a case-referent study. British Journal of Industrial Medicine, 46(1):43–47.

284. Wilbourn, A., Lederman, R. (1984). Evidence for conduction delay in thoracic outlet syndrome is challenged. New England Journal of Medicine, 310:1052–1053.

285. Wilder, D.C., Pope, M.H., Frymoyer, J.W. (1982). Cyclic Loading of the Intervertebral Motion Segment. In: Hansen, E.W., ed. IIEE Proceedings, pp. 9–11. Presented at Northeast Bioengineering Conference, Hanover, NH, March.

286. Wilder, D.G., Woodworth, B.B., Frymoyer, J.W., *et al.* (1982). Vibration and the human spine. Spine, 7:243–254.

287. Wilson, A.M., Goodship, A.E. (1994). Exercise induced hyperthermia as a possible mechanism for tendon degeneration. Journal of Biomechanics, 27:899–905.

288. Witt, J., Press, G., Gelberman, R.H. (1991). Treatment of de Quervain's tenosynovitis. Journal of Bone and Joint Surgery, 73A:219.

289. Woo, S.L., Hollis, J.M., Adams, D.J., *et al.* (1991). Tensile properties in the human femur anterior cruciate ligament tibia complex. American Journal of Sports Medicine, 19:217–225.

290. Woo, S.L., Gomez, M.A., Sites, T.J., *et al.* (1987). The biomechanical and morphological changes in the medial collateral ligament of the rabbit after immobilization and remobilization. Journal of Bone and Joint Surgery, 69A:1200–1211.

291. Woo, S.L., Xerogeanes, J. (1994). The Biomechanics of Soft Tissue: Normal, Injured and Healed States. In: Gordon, S.L., Blair, S.J., Fine, L.J., eds. Repetitive Motion Disorders of the Upper Extremity. Rosemont, IL: American Academy of Orthopaedic Surgeons.

292. World Health Organization (1985). Work-Related Diseases. Technical Report #714. Geneva, Switzerland: WHO.

E. Glossary and List of Acronyms

1. Glossary

Acceleration—time rate of change in velocity (expressed as m/sec² or as gravity); the second derivative of displacement with respect to time. Intensity of vibration is measured by acceleration.

Afferent nerves—sensory nerves supplying information, including movement, position, and other sensation, to the central nervous system.

Articular—referring to the joint or, more specifically, to the particular surfaces at the ends of bones that meet (separated by cartilage) in the joint.

Atheromatous—producing plaques or atheroma in arteries.

Autonomic dysfunction—abnormalities of the involuntary or autonomic nervous system. In vibration studies, the term usually refers to abnormal sympathetic nerve response resulting in abnormal vascular musculature response.

Axonopathies—nerve abnormalities affecting the fibers that carry nerve impulse from the nerve cell body to the next nerve cell or effector muscle.

Biomechanical stressor—the physical aspects of workstation, work piece, tools, and work process that exert stress on the body. Biomechanical stressors are distinct from psychosocial or work organization risks, which are not addressed in this document. The document uses "biomechanical stressors" instead of the commonly employed "ergonomic stressors." The term "ergonomics" refers to "fitting the work to the worker," a much broader concepts that includes all aspects of the worker/task/work environment interaction: biomechanical stressors and psychosocial stressors, human factors concepts of information exchange and ease of use, and higher-level constructs of organizational structure and culture. *Carpal tunnel*—an anatomic tunnel in the wrist through which the median nerve and nine digital flexor tendons pass. It is formed by the wrist bones and a dense trans-carpal ligament. Pressure on the median nerve in the carpal tunnel causes carpal tunnel syndrome.

Cartilage—a thick, white connective tissue that attaches to the articular surfaces of bones, forming a low-friction cushion. It is structurally more rigid than tendon.

Central and peripheral nervous systems—the central nervous system includes the brain and spinal cord; the peripheral nervous system consists of nerves linking the central nervous system to muscles (via efferent motor nerves) and sensory receptors (via afferent sensory nerves).

Concentric contraction—muscle contraction in which tension is greater than external load, resulting in muscle shortening.

Demyelination—a loss of the myelin sheath. Myelin is a fatty tissue that surrounds large and medium-size nerves and speeds the rate of electrochemical conduction through the nerve. In the setting of work-related injury, demyelination is usually caused by nerve compression and entrapment.

Dermatome—an area of the body innervated by a specific nerve or nerve branch.

Dorsal wrist compartments—hand tissue areas divided by fascia that represent hydraulic cushions. The first dorsal compartment contains tendons that extend the thumb.

Dysesthesias—abnormal nerve sensations.

Eccentric contraction—muscle contraction in which tension is less than the external load, resulting in muscle elongation against contractile force. Muscles in eccentric contraction can develop the highest tension and are thus the most vulnerable to rupture.

ECRB—the extensor carpi radialis brevis, a muscle that extends the wrist and inserts at the lateral elbow.

Efferent nerves—motor nerves effecting and coordinating voluntary and reflexive muscle activity.

Efferent nerve axons—motor nerves effecting and coordinating voluntary and reflexive muscle activity.

Endothelial—in vascular studies, referring to the inner lining of blood vessels (more broadly, the term refers to tissues derived from embryonic endothelial cells).

Epicondylitis—elbow pain at the site where the proximal flexor or extensor tendons insert at the lateral or medial epicondyles (bony prominences on the inside and outside of the elbows).

Etiology—the cause or origin of disease or study of the causes of disease.

Exposure—an epidemiological concept used to describe the particular risk factor experienced by the worker, with its particular profile of modifying factors: intensity, time characteristics, and duration.

Fibroblasts—cells that produce connective tissue such as ligaments and tendons.

Fibrocartilage—cartilage that contains dense bands of connective tissue, having elements of rigid support and flexibility.

Fibrosis—the replacement of normal tissues by fibrous scar tissue at the site of injury.

Frequency—number of oscillations per unit of time; 1 hertz (Hz) = 1 cycle/sec.

Gamma muscle spindles—specialized nerve afferents that send signals to the central nervous system indicating muscle

stretch (thus providing information on body segment position).

Glabrous pads—the fatty pads at the fingertips and toetips.

Humerus-the long bone of the upper arm.

Hydrophilic—reactive with water.

Hypertrophic—referring to a growth or increase in tissue mass.

Ischemia—the condition of restricted blood flow to an area, resulting in insufficient oxygen and nutrients for tissue function and reduced clearance of CO_2 and metabolites.

Isometric contraction—muscle contraction in which tension equals the external load, resulting in a constant muscle length.

Isotonic contraction—muscle contraction in which a constant internal force is developed, usually resulting in concentric contraction.

Mechanoreceptors—specialized nerve endings and sense organs that convey the senses of touch, spatiality, and pressure.

Median nerve—the nerve suppling most of the sense of sensation to the first through fourth fingers. The median nerve can be entrapped in carpal tunnel syndrome.

Metaplasia—non-neoplastic change in the form and function of cell, usually due to an external stimulus.

Mitochondria—the bodies within cells that conduct oxidative metabolism, the oxygen-dependent, energyproducing chemical reactions that are essential for muscle contraction.

Musculoskeletal disorder (MSD)—an injury or illness of soft tissues of the upper extremity (fingers through upper arm), shoulders and neck, low back, and lower extremity (hips through toes) that is primarily caused or exacerbated by workplace risk factors, such as sustained and repeated exertions or awkward postures and manipulations.

Since the Health Effects Section deals only with workrelated disorders, the abbreviation "MSD" is equivalent to the term "work-related musculoskeletal disorder" (WRMSD or WMSD) found elsewhere in the literature. MSDs, as discussed in this document, are assumed to arise out of regular work processes as acquired disorders and exclude acute traumatic injuries, such as falls or amputations. The term "MSD," however, does not exclude acute injuries that arise out of occasional or atypical work processes, such as handling particularly heavy or poorly balanced materials. MSDs include disorders of the following tissues: muscles; tendons, paratendons, and retinaculum; ligaments; peripheral nervous system (including the sympathetic and parasympathetic nervous system); cartilage and synovium (including joints, intervertebral discs, and fibro-cartilage complexes); bone; and blood vessels. The term "MSD" is used to maintain consistency with current practice and nomenclature, and does not imply a hierarchy or emphasis on injuries to muscle and bone in contrast to other soft tissues. In fact, injuries to muscle and tendon are distinctly more common than injuries to bone. Subordinate terms like "neuromuscular disorders" and "musculotendonous disorders" are used to emphasize a particular, tissue-based etiology.

"MSD" is used in place of "CTD" (cumulative trauma disorder) or "RSI" (repetitive strain injury) because it does not necessarily presuppose etiology from accumulation or repetition of trauma, and it does not imply a category of medical diagnoses. For establishing a standard and for recognizing hazards, persistent symptoms, clinical signs, or clinical diagnoses are sufficient to establish the existence of MSDs.

Myelin—the external lining of large and medium size nerves with a fatty sheath, enhancing nerve conduction velocity.

Nocioceptors—nerve fibers, usually C fibers, responsible for the sensation of pain.

Odds ratio—relates the odds of being a case to those of not being a case. It is the odds of being a case given the risk factor is present divided by the odds of being a case given the risk factor is not present. If the following table is used the odds ratio is:

OR = (A/B)/(C/D)

Risk Factor Classification	Cases	Noncases
Risk Factor Present	A	В
Risk Factor Absent	С	D

Oscillation—rhythmic variation in the position of an object in reference to the starting point, measured over time.

Paresthesias—abnormal sensations of tingling and numbness.

Proprioception—the conduction of sensory nerve signals that indicate muscle and joint position to the central nervous system.

Raynaud's phenomenon—a painful condition affecting the fingers or toes, caused by compromised circulation. It is provoked by the cold. Raynaud's causes the digits to turn white from lack of blood supply.

Risk factor (stressor)—a characteristic of the work environment that research has shown to be associated with an elevated occurrence or severity of MSDs. Risk factors can involve purely external exposures, such as shock or percussion, that act on the musculoskeletal system. They can also involve intrinsic response to a load or task, such as lifting or rapid and awkward movement. The effect of a risk factor may be modified by personal characteristics, such as anthropometry and physical conditioning, or by concurrent or previous non-work exposure. Risk factors can also involve work organizational or social factors.

The Heath Effects Section uses the terms "stressor" and "risk factor" interchangeably.

Root mean square (RMS)—the square root of the arithmetic mean of the squares of a series of numbers.

Sarcomere-the basic skeletal muscle cell.

Skeletal muscle—striated muscle constituting the major muscle groups in the body that are responsible for voluntary and reflex movement of body segments.

Subchrondral bone—bone located beneath the cartilaginous lining of a joint.

Synoviocytes—the matrix cells of the synovial membrane.

Synovium—a lubricating tissue located at the sheaths of joints, in bursae and as the innermost layer of joint capsules. High-usage tendons, such as the finger flexor and extensor tendons, are also surrounded by lubricating synovial tissue.

TFCC—the triangulate fibro-cartilage complex, a structure of cartilage and tendons that holds the ulna (forearm bone) to the bones of the wrist.

Transmural pressure-pressures resulting from increased volume or force in an anatomic structure that is no longer expandable (such as a blood vessel, or a muscle encircled by surrounding tissues).

Transverse—operating across different planes.

Ulnar nerve-an important bundle of sensory and motor nerve fibers to the arm, particularly to the hand. Its sensory fibers innervate the fifth and part of the fourth fingers.

Uniaxial—operating in a single plain along a single axis.

Vaso-occlusion-blocking of an artery by a fixed obstruction, often caused by clot or degenerative disease.

Vasospastic-referring to reversible arterial occlusion caused by sympathetically mediated constriction of arteries.

Vibration—oscillation or periodic motion of a rigid or elastic body from equilibrium.

Vibrotactile threshold—different classes of mechanoreceptors are sensitive to specific frequencies of vibration. The vibration amplitude at which conscious perception occurs is the vibrotactile threshold.

Vibrotactile thresholds-different classes of mechanoreceptors are sensitive to specific frequencies of vibration. The acceleration amplitude at which the vibration is consciously perceived is the vibrotactile threshold.

Viscous strain-refers to the biological incapacity of a tissue to retain its fluidity due to extremely rapid deformation. Viscous strain is usually distinguished from elastic strain, the mechanical incapacity of a tissue to regain its resting position.

Weighted curves—the progressive filtering or downweighting of accelerations, due to presumed reduction in physiological effect, as they exceed 16 Hz.

Work-related disease-a disease caused by or exacerbated by stressors encountered during work. More precisely, the World Health Organization (1985) defines disease as workrelated if work procedures, equipment, or environment contribute significantly to its causation.

Z-lines—microscopically observed divisions in functioning muscle cells.

2. List of Acronyms

A

ADP: adenosine diphosphate ALL: anterior longitudinal ligament ANSI: American National Standards Institute APL: abductor pollicis longus ATP: adenosine triphosphate ASC: total ascorbate ASOII: Annual Survey of Occupational Injuries and Illnesses

BMI: body mass index

CAT: computerized axial tomography CCR: cervico-collic reflex CL: Chinese line CMC: carpal-metacarpal CNS: central nervous system COS: Clearwater Osteoarthritis Study CT: computed tomography CTD: cumulative trauma disorder CTP: carpal tunnel pressure CTS: carpal tunnel syndrome

D

DIP: distal interphalangeal

DPC: desktop PC

ECRB: extensor carpi radialis brevis (see glossary entry)

ECRL: extensor carpi radialis longis

ECU: extensor carpi ulnaris EDC: extensor digitorum communis

EGM: electrogram

EGPT: erythrocyte glutamic pyruvic transaminase

EMG: electromyography

EPB: extensor pollicis brevis

Fc: compression forces

FCR: flexor carpi radialis FCU: flexor carpi ulnaris

FDP: flexor digitorum profundus

FDS: flexor digitorum superficialis FPL: flexor pollicis longus

FTE: full-time equivalent

GAG: glycosaminoglycan

HANES: Health and Nutrition Examination Survey HANES I: First National Health and Nutrition Examination Survey HAVS: hand-arm vibration syndrome Hz: Hertz

IP: interphalangeal ISO: International Standards Organization

JSI: job severity index

K

kPa: kilopascal

LMM: Lumbar Motion Monitor

Μ

L

MAF: maximum acceptable frequency or maximum acceptable force MAT: maximum acceptable torque MAW: maximum acceptable weight METS: metabolic equivalents MP: metacarpophalangeal MPF: mean power frequency MR: magnetic resonance MRI: magnetic resonance imaging MSD: musculoskeletal disorder MVC: maximum voluntary contraction MVIS: maximum voluntary isometric strength MVPS: maximum voluntary pinch strength

Ν

N: Newtons Nm: Newton meters Nm/s: Newton meters/second NAS: National Academy of Sciences NCHS: National Center for Health Statistics NHIS-OHS: National Health Interview Survey NIOSH: National Institute for Occupational Safety and Health NPC: notebook PC n.s.: not significant

OCD: occupational cervicobrachial disorder OR: odds ratio

PCID: prolapsed cervical intervertebral disc PDTS: predetermined time systems PE: physical examination PEL: perceived exposure limit PHD: peak handle displacement

65926

PHV: peak handle velocity PINS: posterior interosseous nerve syndrome PIP: proximal interphalangeal PLL: posterior longitudinal ligament PLP: pyridoxal 5'-phosphate PPT: pressure pain thresholds PRR: prevalence rate ratio

ų

QCT: quantitative computed tomography

R

RMS: root mean square (see glossary entry) ROM: range of motion RPE: range of perceived exertion RPM: revolutions per minute RR: relative risk RSD: reflex sympathetic dystrophy RSI: repetitive strain injury

S

SCTL: spinal compression tolerance limits SHR: Standardized Hospitalization Ratio SL: Swedish line SMPS: sympathetically maintained pain syndrome

1

TCL: transverse carpal ligament TFCC: triangulate fibro-cartilage complex (see glossary entry) TLV: threshold limit value TOS: thoracic outlet syndrome TTS: tarsal tunnel syndrome

V

VAS: visual analog scale VDT: video display terminal VWF: vibration-induced white finger

W

WMSD: work-related musculoskeletal disorder wpm: words per minute WRMSD: work-related musculoskeletal disorder

VI. Preliminary Risk Assessment

A. Introduction

The United States Supreme Court, in the Benzene decision (*Industrial Union Department, AFL–CIO* v. *American Petroleum Institute*, 448 U.S. 607 (1980)), has ruled that the OSH Act requires, prior to the issuance of a new standard, that a determination be made that there exists a significant risk of health impairment and that issuance of a new standard will substantially reduce that risk. The Court stated that "before he can promulgate any permanent health or safety standard, the Secretary is required to make a threshold finding that a place of employment is unsafe in the sense that significant risks are present and can be eliminated or lessened by a change in practices'' (448 U.S. 642). The Court also stated that "the Act does limit the Secretary's power to require the elimination of significant risks' (448 U.S. 644).

Although the Court rejected the use of cost-benefit analysis in setting OSHA standards in the Cotton Dust case (*American Textile Manufacturers Institute* v. *Donovan*, 452 U.S. 490 (1981)), it reaffirmed the position it had previously taken in the Benzene decision that a risk assessment is not only appropriate but required to identify significant health risks in workers and to determine if a new standard will reduce those risks. Although the Court did not require OSHA to perform a quantitative risk assessment in every case, the Court implied, and OSHA as a matter of policy agrees, that assessments should be put into quantitative terms to the extent possible. The weight of evidence presented in the Health Effects section of this preamble indicates a causal relationship between exposure to workplace risk factors and work-related musculoskeletal disorders. As discussed in that section, the major workplace risk factors include exposure to repetitive motions, forceful exertions, vibration, contact stress, awkward or static postures, and cold temperatures. The Health Effects section also demonstrates that the risk associated with occupational exposure to these risk factors increases with frequent or prolonged exposure.

OSHA believes there is ample evidence that exposure to physical stresses at work can cause or contribute to the development of MSDs and that reductions in these stresses can reduce the number and severity of these work-related MSDs. The underlying evidence falls into three broad categories:

- —Studies of groups of workers showing a relationship between exposure to risk factors in the workplace and an increased incidence or prevalence of MSDs;
- Biomechanical studies that show that adverse tissue reactions and damage can occur when tissues are subjected to high forces and/or a high number of repetitive movements; and
- —Case studies that demonstrate that workplace interventions designed to reduce exposures to risk factors are effective in reducing the incidence and severity of MSDs.

There are hundreds of studies of the incidence or prevalence of MSDs in groups of workers who are exposed to risk factors in their jobs. In most of these studies, the MSD prevalence of a group of exposed workers is compared to that in another worker group that is not exposed to the risk factors of interest. If the exposed group shows a higher MSD prevalence than does the reference group, the study provides evidence of an association between exposure and an increased risk of developing MSDs, particularly if the study is of good quality and adequately controlled for potentially confounding factors (such as age and gender) and biases.

These epidemiological studies were recently reviewed by the National Institute for Occupational Safety and Health (NIOSH) to evaluate the strength of the evidence for a causal relationship between several types of MSDs and workplace risk factors. More than 600 peer-reviewed studies were critically reviewed, making this one of the largest human data bases ever built to examine work-related adverse health outcomes. NIOSH found that for most combinations of MSDs and risk factors, the evidence in humans that a causal relationship existed between workplace exposure to risk factors and the development of MSDs was either "sufficient" or "strong." For a few MSD/risk factor combinations, there was insufficient evidence of a causal relationship, but in no case did NIOSH determine that there was evidence for the absence of a relationship between exposure to workplace risk factors and the development of MSDs. NIOSH concluded that "* * * a substantial body of credible epidemiologic research provides strong evidence of an association between MSDs and certain work-related physical factors when there are high levels of exposure and especially in combination with exposure to more than one physical factor * * *''. (NIOSH 1997, ES p. xiv, Ex. 26-1).

A similar conclusion was reached by the experts participating in a workshop conducted by the National Academy of Sciences/National Research Council (NRC) (Ex. 26–37. For the NRC report, a panel of experts critically reviewed the methods used to select and evaluate the human studies relied on in the 1997 NIOSH study (Ex. 26–1). The 1998 NRC report concluded as follows: "[the association between MSDs and exposure to risk factors at work that have been] identified by the NIOSH review * * * as having strong evidence are well supported by competent research on heavily exposed populations."

"There is a higher incidence of reported pain, injury, loss of work, and disability among individuals who are employed in occupations where there is a high level of exposure to physical loading than for those employed in occupations with lower levels of exposure." (Ex. 26–37)

That exposure to workplace risk factors can cause or contribute to MSDs is made more plausible by the growing body of studies of biomechanical effects, which are designed to explore how tissues react to mechanical stress and how those reactions are related to disease processes. Although all soft musculoskeletal tissue can tolerate certain physical loads, these tissues will respond adversely if the load becomes excessive. Muscles, ligaments, tendons, and tendon sheaths can become inflamed with repetitive or prolonged loading, cartilage can deteriorate when subjected to abnormal loads, and nerves can exhibit dysfunction and eventually permanent damage if compressed or subjected to extended tension. Other studies have shown that the kinds of risk factors present in many industrial occupations can impose internal forces on soft musculoskeletal tissue sufficient to cause the kinds of physiologic responses described above. The relationships between external and internal loads have been demonstrated using both biomechanical models and direct measurement and observation in the workplace.

Finally, evidence of the work-relatedness of MSDs comes from several studies and case reports that document the effectiveness of ergonomic interventions in reducing exposures to risk factors and the successes of individual companies' ergonomics programs in reducing the incidence or prevalence of MSDs and the severity of MSDs among their workers. After reviewing intervention studies, including both field and laboratory studies, the NRC (1998, Ex. 26– 37) concluded that "* * specific interventions can reduce the reported rate of musculoskeletal disorders for workers who perform high-risk tasks. No known single intervention is universally effective. Successful interventions require attention to individual, organizational, and job characteristics, tailoring the corrective action to those characteristics."

In addition to biomechanical risk factors present at work, the risk of developing an MSD is also influenced by individual, organizational, and social factors. Factors that affect individual susceptibility include age, general conditioning, and pre-existing medical conditions. Although some of these individual factors have been identified in human studies as being statistically significant predictors of disease, they are generally much weaker predictors than are biomechanical factors (NRC 1998, Ex. 26-37) of force, repetition, posture, and vibration. Organizational factors that have been linked to MSDs include poor job content (e.g., lack of job variety) and job demands (e.g., excessive or highly variable workload and time pressure). The importance of poor job content is difficult to evaluate since this factor can coexist with biomechanical factors (for example, excessive workload can result in a worker needing to increase repetitive movement and/or force). Social factors refer to a lack of social support from management and supervisors, which can lead to psychological stress and dissatisfaction with work, both associated with an increased prevalence of MSDs. However, according to the NRC review (1998, Ex. 26–37), neither organizational nor social factors have proven to be strong predictors of these disorders. Thus, although individual, organizational, and social factors may

have some relationship to the observed increases in the incidence of MSDs among workers exposed to risk factors, their contribution does not compare with the contribution of work-related physical risk factors to increased risk.

OSHA believes that the human epidemiologic studies, the biomechanical and physiological studies, and the studies of the effectiveness of workplace ergonomic interventions together constitute a compelling body of evidence that demonstrates that exposure to risk factors at work is a major factor in the development of MSDs, and that reducing or eliminating exposures to these risk factors will reduce the number and severity of these MSDs.

Although the epidemiological data base that describes the associations between exposure to workplace risk factors and increased prevalences or incidences of MSDs is vast, the nature of the available data have not permitted OSHA to construct generalized quantitative exposure-response relationships, as is usually done to assess occupational risks from chemical exposures. There are many reasons for this, in particular the complex interactions among different kinds of exposures that lead to tissue injury and disorders and the difficulty of defining exposure metrics that apply across a wide range of industries and operations. This is not to say that exposure-response relationships have not been observed or cannot be defined in specific circumstances; in fact, there are many cases in which the risk of MSDs has been quantitatively related to the degree and intensity of exposure. In the Health Effects section of this preamble, OSHA describes several scientific studies that demonstrate a positive association between the magnitude and/or duration of exposure to workplace risk factors and the prevalence of MSDs, including upper extremity disorders and back injuries. OSHA believes that these studies provide compelling evidence of the work-relatedness of MSDs since a finding of positive exposure-response trends is one of the key findings necessary to establish a causal relationship between exposure and disease. The lack of generalized quantitative exposure-response relationships for workrelated MSDs, however, does not limit the Agency's ability to quantify risk. Using data on the incidence of work-related MSDs, risk can be quantified using a population-based approach similar to the one used by OSHA to quantify the risk of Hepatitis B among workers with frequent occupational exposure to blood and other potentially infectious material (56 FR 64004). For the proposed ergonomics program rule, OSHA uses a similar approach in its preliminary risk assessment. In this assessment, OSHA relies on data from the Bureau of Labor Statistics (BLS) to estimate the annual incidence of work-related MSDs in different industry sectors and occupations, by type of injury and type of exposure. A description of these data and OSHA's analytical approach are described in section B below, and the results of this analysis appear in section C. Information on the effectiveness of ergonomics programs is important to evaluate the extent to which the standard as proposed is likely to reduce significant risk in the covered worker population. This information comes from a variety of published studies and unpublished data that describe the degree to which ergonomics programs have reduced injury rates and decreased the numbers of lost workdays caused by MSDs. OSHA's discussion of these data appears in section D below.

B. Data Sources and Analytical Approach

The annual Survey of Occupational Injuries and Illnesses conducted by the Bureau of Labor Statistics (BLS) is the principal data source for evaluating the risks to employees of developing a work-related musculoskeletal disorder. This survey is a Federal/State program that collects workplace injury and illness data from about 165,000 private industry establishments. The survey requests information only on non-fatal injuries and illnesses, and excludes the selfemployed, farms with fewer than 11 employees, private households, and employees in Federal, State, and local government agencies.

For this survey, selected employers are required to provide statistics on the total number of injuries and illnesses recorded on the OSHA Form 200, as well as information describing the nature and causes of their lost workday injuries and illnesses. Thus, according to BLS, the data provided by employers "* * reflect not only the year's injury and illness experience, but also the employer's understanding of which cases are work-related under current recordkeeping guidelines of the U.S. Department of Labor." Information is provided in sufficient detail to permit BLS to systematically code each reported case and develop estimates of the numbers and incidence of each specific type of LWD injury and illness for the United States as a whole, by industry sector and by occupation.

Although the BLS data are the best available data on the number and kinds of job-related injuries and illnesses occurring among U.S. workers in any given year, they are not easy to use for risk assessment purposes. In other words, there is no single BLS-reported number that represents all employer-reported musculoskeletal injuries and illnesses occurring in that year. Instead, employer-reported injuries and illnesses are coded by BLS according to a classification system that categorizes each incident by type of injury or illness and by nature of the exposure event leading to the injury or illness (BLS 1992, Ex. 26–1372). The types of disorders that are addressed by the proposed standard fall into several of these BLS injury and illness categories.

To use these data, OSHA identified the kinds of causespecific injuries and illnesses, as coded by BLS, that are believed to reflect MSDs of the kinds that will be covered by the proposed ergonomics program standard. An OSHA panel, which included an occupational physician and two professional ergonomists, examined the BLS listing of occupational injury and exposure event codes and their definitions from the manual provided to State personnel who code the data from the BLS employer survey. The table contained in Appendix VI-A to this Preliminary Risk Assessment provides the list of injury categories that were initially selected by this panel as being likely to include at least some work-related MSDs. From this initial list, the panel selected a subset of injury categories that predominately included work-related MSDs; these categories appear in Table VI-1. Of the injury categories selected, OSHA chose to base its analysis on only six injury categories that were deemed by these experts to be most relevant and most likely to represent a large proportion of lost workday MSDs. These injury categories include:

-Sprains, Strains, and Tears;

- -Back Pain, Hurt Back;
- —Soreness, Hurt, except back;
- –Carpal tunnel syndrome;
- —Hernia; and
- Musculoskeletal and connective systems diseases and disorders.

In addition, only those injuries and illnesses attributed to overexertion, repetition, or bodily reaction (which includes only the subcategory of "bending, climbing, crawling, reaching, twisting") are included in OSHA's analysis because injuries and illnesses caused by these risk factors represent chronic exposures that have the potential to cause musculoskeletal damage (the BLS definitions for these exposure event categories appear in Table VI–2). Thus, musculoskeletal injuries and illnesses caused by acute events, such as slips, trips, falls, or being struck by objects, are excluded from the data relied on in OSHA's risk analysis.

BLS CODE	NATURE OF INJURY	DESCRIPTION
021	Sprains, strains, tears	This nature group classifies cases of sprains and strains of muscles, joints tendons, and ligaments. Diseases or disorders affecting the musculoskeletal system, including tendonitis and bursitis, which generally occur over time as a result of repetitive activity should be coded in Musculoskeletal system and connective tissue diseases and disorders, major group 17. Includes avulsion, hemarthrosis, rupture, strain, sprain, or tear of joint capsule, ligament, muscle, or tendon. Excludes hernia (153), lacerations of tendons in open wounds (034), torn cartilage (011).
0972 0973	Back pain, hurt back Soreness, pain, hurt, except the back	Subcategories under nature group 097, Nonspecified injuries and dis- orders, which includes traumatic injuries and disorders where some description of the manifestation of the trauma is provided and gen- erally where the part of body has been identified. Subcategory 0972 includes hurt back, backache, low back pain.
1241	Carpal tunnel syndrome	Subcategory under nature group 124, Disorders of the peripheral nervous system, which includes the nerves and ganglia located outside the brain and spinal cord.

Table VI–1.—BLS Injur	y Categories Consisting	Predominately of Em	nplover-Reported Muse	culoskeletal Disorders

65928

Table VI–1.—BLS Injury Categories Consisting Predominately of Employer-Reported Musculoskeletal Disorders— Continued

BLS CODE	NATURE OF INJURY	DESCRIPTION
153	Hernia	This nature group classifies hernias of the abdominal cavity. Includes: femoral (1539), esophageal (1539), hiatal (1532), inguinal (1531), paraesophageal (1539) scrotal (1531), umbilical (1539), and ventral (1533) hernias. Excludes: herniated disc (011), herniated brain (1231), and strangulations (091).
17	Musculoskeletal system and con- nective tissue diseases and dis- orders	This major group classifies disease of the musculoskeletal system and connective tissue.
170	Musculoskeletal system and connective tissue diseases and disorders, unspecified.	
171	Arthropathies and related dis- orders (arthritis)	This nature group classifies joint diseases and related disorders with or without association with infections. Includes: ankylosis of the joint, arthritis, arthropathy, and polyarthritis. Excludes: disorders of the spine (172), gouty arthropathy (1919), rheumatic fever with heart involvement (131).
172	Dorsopathies	This nature group classifies conditions affecting the back and spine. Includes: spondylitis and spondylosis of the spine (1729); intevertebral disc disorders, except dislocation (1723); sciatica (1721); lumbago (1722); and other nontraumatic backaches (1729). Excludes: dislocated disc (011), curvature of the spine (1741), frac- tured spine (012), herniated disc (011), ruptured disc (011), trau- matic sprains and strains involving the back (021), and other trau- matic injuries to muscles, tendons, ligaments, or joints of the back (02), and traumatic back pain or backache (0972).
173	Rheumatism, except the back	This nature group classifies disorders marked by inflammation, degen- eration, or metabolic derangement of the connective tissue structure of the body, especially the joints and related structures of muscles, bursae, tendons and fibrous tissue. Generally, these codes should be used when the condition occurred over time as a result of repet- itive activity. Includes: rotator cuff syndrome (1739), rupture of synovium (1739), and trigger finger (1739). Excludes: rheumatism affecting the back is included in code (172), traumatic injuries and disorders affecting the muscles, tendons, ligaments and joints (02).
174	Osteopathies, chondropathies, acquired deformities	This group is comprised of diseases of bones, diseases of cartilage, and acquired musculoskeletal deformities. Includes: osteomyelitis, periostitis and other infections involving bone; and acquired cur- vature of the spine.
179	Musculoskeletal system and connective tissue diseases and disorders, n.e.c.	This nature group classifies musculoskeletal system and connective tissue diseases and disorders that are not classified elsewhere.

Source: Occupational Injury and Illness Classification Manual, Bureau of Labor Statistics, December 1992 (Ex. 26–1372).

For several reasons, risk estimates based on the BLS data are likely to understate the true risk of incurring a workrelated MSD posed to employees who are exposed to workplace risk factors that are associated with the development of MSDs. First, the BLS data include only those lost workday (LWD) cases that resulted in at least one day spent away from work, and thus do not capture either non-lost workday MSD cases nor MSD cases that resulted in the employee being temporarily reassigned to another job. Second, some LWD MSDs reported to the BLS by employers are likely to have been coded in BLS injury categories excluded from OSHA's with overexertion, repetition, and bodily reaction (bending, climbing, crawling, reaching, twisting). Finally, the incidence of MSDs reported by the BLS is the reported incidence of MSDs among all production workers in the industries surveyed; that is, the incidence for each industry sector is calculated by BLS as the number of cases reported in 1996 divided by the total number of

production employees in that industry sector in 1996. Expressing the incidence in this way has the effect of diluting the estimated incidence of disorders that are actually occurring predominately among those employees who are routinely exposed to workplace risk factors that have been associated with the development of work-related MSDs. The risk to those employees who are exposed to the workplace risk factors considered relevant by OSHA is expected to be higher than the risk reflected by the BLS estimates of MSD incidence, since most of the injuries reported to the BLS will in fact have occurred among the subset of production employees whose jobs expose them to these risk factors (that is, the incidence that would be calculated among exposed employees will reflect a much smaller denominator that reflects the number of exposed employees, resulting in a higher incidence estimate). Evidence that workers exposed to workplace risk factors are at substantially higher risk than other workers in their

65930

industry comes from the large data base of formal scientific studies of exposed worker populations and a few studies that have demonstrated a positive analysis (*e.g.*, unspecified disorders of the peripheral nerves) even though they were associated e relationship between exposure to workplace risk factors and the relative risk of developing an MSD (see the Health Effects section of this preamble). These studies show that the prevalence of MSDs among exposed employees is often 2- or 3-fold higher, and can be as much as 10 to 20 times higher, than the prevalence among workers who are not so exposed. Thus, OSHA believes that the risk to exposed employees in each industry sector is in fact several-fold higher than is reflected by the BLS estimates of injury incidence.

Table VI-2.—Description of BLS Exposure Event Categories Corresponding to Workplace Risk Factors Associated With
Work-Related Musculoskeletal Disorders

BLS CODE	NATURE OF EXPOSURE EVENT	DESCRIPTION
21 210 211 212 213 214 215 216 217 219	Bodily reaction ^a Bodily reaction, unspecified. Bending, climbing, crawling, reaching, twisting. Sudden reaction when surprised, frightened, startled. Running—without other incident. Sitting. Slip, trip, loss of balance—with- out fall. Standing. Walking—without other incident. Bodily reaction, n.e.c.	Codes in this major apply to injuries or illnesses resulting from a sin- gle incident of free bodily motion which imposed stress or strain upon some part of the body. Generally, codes in this major group apply to the occurrence of strains, sprains, ruptures, nerve damage or other internal injuries or illnesses resulting from the assumption of an unnatural position or from voluntary or involuntary motions in- duced by sudden noise, fright, or efforts to recover from slips or loss of balance (not resulting in falls). This major group includes cases involving musculoskeletal or internal injury or illness resulting from the execution of personal movements such as walking, climb- ing, bending, etc. when such movement in itself was the source of injury or illness. Group does not include falls.
22 220 221 222 223 224 229	Overexertion Overexertion, unspecified. Overexertion in lifting. Overexertion in pulling or push- ing objects. Overexertion in holding, carrying, turning, or wielding objects. Overexertion in throwing objects. Overexertion, n.e.c.	 Overexertion applies to cases, usually non-impact, in which the injury or illness resulted from excessive physical effort directed at an outside source of injury or illness. The physical effort may involve lifting, pulling, pushing, turning, wielding, holding, carrying, or throwing the source of injury/illness. Free bodily motions that do not involve an outside source of injury or illness are classified either in major group 21, Bodily reaction, or in major group 23, Repetitive motion.
23 230 231	Repetitive motion Repetitive motion, unspecified. Typing or key entry.	 Repetitive motion applies when an injury or illness resulted from bod- ily motion which imposed stress or strain upon some part of the body due to a task's repetitive nature. Instances of carpal tunnel syndrome (CTS) from typing or any type of keyentry, including the use of calculators or nonscanning cash reg- isters are coded 231. CTS resulting from cutting with a knife, re- peated use of a power tool should be coded Repetitive use of tool (232). If an injury or illness resulted from prolonged vibration in long distance driving, the event should be coded in event group 061, Rubbed, ab- raded, or jarred by vehicle or mobile equipment vibration.

Table VI–2.—Description of BLS Exposure Event Categories Corresponding to Workplace Risk Factors Associated With Work-Related Musculoskeletal Disorders—Continued

BLS CODE	NATURE OF EXPOSURE EVENT	DESCRIPTION
232	Repetitive use of tools.	
233	Repetitive placing, grasping, or moving objects, except tools.	
239	Repetitive motion, n.e.c.	

^a The subcategory of "Bending, climbing, crawling, reaching, twisting" is the only subcategory from the Bodily Reaction category used by OSHA to define MSDs.

Source: Occupational Injury and Illness Classification Manual, Bureau of Labor Statistics, December 1992 (Ex. 26-1372).

C. Preliminary Results

OSHA has obtained summary data from the annual BLS surveys for the years 1992 through 1996. Table VI–3 provides the BLS estimates of the number of injuries and illnesses reported nationwide by employers for 1996, by nature of injury and type of workplace exposure, for all injury and exposure event categories deemed by OSHA as representing MSDs. Overall, OSHA estimates that there were a total of 647,344 lost workday MSDs that occurred in 1996, as derived from employer reports of those illnesses and injuries. These disorders represent about 34.4 percent of the 1.88 million LWD Table VI–3 injuries and illnesses reported by employers in 1996 (BLS press release 97–453, 12/17/97).

Table VI–3.—Estimates of the Number of Lost Workday Musculoskeletal Disorders (MSDs) in 1996, by Nature of Injury and Type of Workplace Exposure

		TYPE OF WORKPLACE EXPOSURE					
NATURE OF INJURY	BLS CODE	TOTAL FOR ALL EXPO- SURES	OVER- EXERTION	REPE- TITION	SUBTOTAL (O AND R)	BODILY REAC- TION ^a	SUBTOTAL
Total for all lost work- day injuries			526,594	73,796	600,390	79,475	679,865
		Mus	culoskeletal E	Disorders			
Sprains, Strains, Tears	021	819,658	424,290	12,872	437,162	66,068	503,230
Back Pain, Hurt Back	0972	52,046	28,046	861	28,907	4,646	33,553
Soreness, Hurt, except back	0973	73,542	17,984	5,811	23,795	2,896	26,691
Carpal tunnel syn- drome	1241	29,937		29,809	29,809		29,809
Hernia	153	29,624	25,819	322	26,141	670	26,811
Musculoskeletal and connective system diseases and dis- orders	17	35,238	7,761	18,278	26,039	1,211	27,250,
Total Number of MSDs		1,040,045	503,900	67,953	571,853	75,491	647,344

^a Data from BLS included only those injuries reported to have been associated with "Bending, climbing, crawling, reaching, twisting."

Source: BLS-reported estimates for BLS nature-of-injury codes 021, 0972, 0973, 1241, 153, and 17, and for BLS exposure events of overexertion, repetition, and bodily reaction (1996).

To determine whether the injury categories selected by OSHA's panel of experts (representing the disciplines of occupational medicine and ergonomics) were in fact predominately comprised of work-related musculoskeletal disorders, OSHA closely examined those injuries coded by BLS as "sprains, strains, and tears," by far the largest single "nature of injury" category for the purposes of this study. About 66 percent of the estimated number of MSDs reported to the BLS in 1996 were categorized by BLS coders as "sprains, strains, and tears" due to overexertion. To evaluate the extent to which the injuries in this category represent MSDs, OSHA obtained from the BLS a breakout of the estimated number of injuries, by body part and by type of overexertion event. This breakout appears in Table VI–4 and shows that about 89 percent of these sprain, strain, and tear injuries (379,615) are comprised of injuries due to lifting/ lowering, pushing/pulling, holding/carrying, or throwing, all of which are manual handling activities that can lead to work-related MSDs. For the remaining 11 percent of the BLS-coded sprain, strain, and tear injuries, the exact nature of the overexertion exposure was either not reported by the employer or did not fall into any other exposure classification under the BLS system. Of the 379,615 injuries for which the nature of the overexertion exposure was reported, the majority (88 percent) affected body parts that are consistent with the kinds of injuries addressed by the proposed standard, such as upper extremities, neck and shoulder, lower extremities, and back. Fifty-two percent of these injuries represent back injuries due to lifting or lowering. Only a small proportion (12 percent) of sprain, strain, and tear injuries reported by the BLS in 1996 affected body parts that are not relevant to MSDs; these represent 6.9 percent of all MSDs estimated for 1996. Therefore, OSHA is confident that the vast majority of BLS-coded sprain, strain, and tear injuries are appropriately included in the estimated number of MSDs for 1996, and that the judgment of the OSHA expert panel in selecting appropriate BLS injury and event categories for the risk analysis is, in fact, borne out.

Table VI–4.—Number and Percentage of All BLS-Re	eported Sprain, Strain	n, and Tear Injuries Th	nat are Work-Related
Musculoskeletal Disorders (i.e., Caused by O	verexertion), by Body	/ Part and Nature of E	Exposure, 1996

	TYPE OF OVEREXERTION EXPOSURE						
BODY PART AFFECTED	LIFTING/ LOWERING	PUSHING/ PULLING	HOLDING/ CARRYING	THROWING	UNSPEC- IFIED	NOT ELSE- WHERE CLASSI- FIED (NEC)	TOTAL EX- CLUDING NEC AND UNSPEC- IFIED
Shoulder Back Neck Arm Wrist Hand Finger, fingernails Upper extremities, nec	20,728 174,107 4,844 7,012 6,567 1,417 849	8,639 33,805 1,984 2,717 2,608 443 496 59	6,895 35,358 1,812 2,451 2,787 403 319	395 888 66	2,277 15,625 810 751 712 210 133	2,177 9,811 720 807 866 87 205	36,657 244,158 8,640 12,246 11,962 2,263 1,664 59
Upper extremities, un- specified Multiple upper extrem- ities Legs Ankles Foot Toes	1,085 6,074 829 236	308 4,195 717 382 16	342 2,426 320 36		326 743 126 65	142 969 460 48	0 1,735 12,695 1,866 654 16
Lower extremities, un- specified Lower extremities, nec Multiple lower extrem-	37						0 37
ities Total all Work-Related MSDs	218 224,003	61 56,430	53,149	1,349	21,778	16,292	279 334,931
Total for Other Body Parts Total Sprains, Strains,	29,698	8,030	6,843	113	3,304	2,749	44,684
Tears Percent of Injuries Representing Work- Related MSDs	253,701 88	64,460 88	59,992	1,462 92	25,082 87	19,041 86	379,615 88

The data summarized above have been broken out by the BLS both by industry sector and by occupation code. In addition, the BLS provided OSHA with estimates of the incidence of MSDs, as defined above by injury type and cause, for each 2-digit SIC. As explained above, the BLScalculated incidence estimates are based on the incidence among all production employees in each industry sector, and therefore understate the true incidence of work-related MSDs occurring among workers who are exposed to workplace risk factors. Nevertheless, OSHA believes that the incidence estimates are useful for characterizing industryspecific MSD risks and for comparing the extent of the problem between industry sectors covered by the ergonomics program standard as proposed. Table VI–5 provides estimates of the number and incidence of LWD MSDs in each general industry 2-digit SIC group for which BLS provided data. Industries having the highest incidence of MSDs include the following:

- -Air transportation (36.6 cases/1,000 workers);
- -Local and suburban transit (14.7 cases/1,000);
- —Motor freight transportation and warehousing (14.4 cases/ 1,000);
- -Health services (13.8 cases/1,000);
- -Transportation equipment (13.4 cases/1,000); and

-Food and kindred products (12.2 cases/1,000).

Table VI-5.—Estimated Number of Lost Workday MSDs IN 1996 and Annual Incidence per 1,000 Workers, by 2-Digit SIC

TWO DIGIT SIC	INDUSTRY SECTOR	ESTIMATED NUMBER OF LWD MSDs	INCIDENCE PER 1,000 WORKERS
45	Transportation by air	34,150.0	36.580
41	Local and suburban transit and interurban highway passenger transportation	4,617.3	14.671
42	Motor freight transportation and warehousing	23,800.1	14.438
80	Health services	103,478.7	13.847
37	Transportation equipment	24,524.0	13.420
20	Food and kindred products	20,540.1	12.242
24	Lumber and wood products, exc. furniture	9,228.5	12.166
34	Fabricated metal, exc. machinery & transportation equipment	17,751.1	12.121
33	Primary metals	8,940.0	12.099
30	Rubber and misc. plastics	11,982.7	12.069
25	Furniture and fixtures	5,892.1	11.741
32	Stone, clay, glass, concrete products	6,316.4	11.444
53	General merchandise stores	22,395.6	11.152
52	Building materials, hardware, garden supply, mobile home dealers	8,621.9	10.699
54	Food stores	25,268.9	10.191
44	Water transportation	1,537.1	9.959
51	Wholesale trade-nondurable goods	24,768.4	9.792
31	Leather and leather products	856.4	9.226
39	Misc. manufacturing industries	3,375.8	8.997
21	Tobacco products	322.9	8.308
70	Hotels, rooming houses, camps, other lodging	11,241.0	8.216
35	Industrial and commercial machinery & computer equipment	17,124.5	7.946
23	Apparel and other finished products made from fabric	6,379.6	7.869
83	Social services	13,755.1	7.483
50	Wholesale trade—durable goods	26,782.1	7.235
57	Home Furniture, Furnishings, And Equipment Stores	6,016.1	7.136
26	Paper and allied products	4,865.2	6.921
27	Printing, publishing, and allied industries	9,195.3	6.547
36	Electronic and other electrical, exc. computer equipment	10,782.5	6.506
76	Miscellaneous Repair Services	2,274.4	6.506
49	Electric, Gas, And Sanitary Services	5,712.1	6.478
79	Amusement And Recreation Services	5,805.4	5.857
22	Texile mill products	3,483.4	5.626
59	Miscellaneous Retail	10,043.2	4.857
65	Real Estate	5,882.8	5.113
55	Automotive dealers and gasoline service stations	10,347.3	4.847
38	Measuring, analyzing, and controlling instruments; photo, medical, optical; watches, clocks	4,036.9	4.785
75	Automotive Repair, Services, And Parking	4,347.9	4.422
48	Communications	5,708.2	4.398
72	Personal Services	3,527.2	3.865
40	Railroad Transportation	932.0	3.702
73	Business services	16,706.8	3.564
28	Chemicals and allied products	3,641.2	3.507
47	Transportation Services	1,263.1	3.262
56	Apparel And Accessory Stores	2,439.1	3.132
29	Petroleum refining and related industries	432.1	2.956
58	Eating and drinking places	14,457.5	2.830
86	Membership Organizations	1,838.5	2.745
82	Educational Services	2,926.6	2.681
87	Engineering, Accounting, Research, Management, And Related Services	5,653.6	2.114
63	Insurance Carriers	2,659.1	2.968
67	Holding And Other Investment Offices	297.6	1.579
81	Legal Šervices	1,264.4	1.524
60	Depository Institutions	2,487.7	1.355
61	Non-depository Credit Institutions	399.3	0.810
64	Insurance Agents, Brokers, And Service	472.2	0.733
62	Security And Commodity Brokers, Dealers, Exchanges, And Services	276.7	0.533

Source: Estimates provided by BLS for disorders classified by injury types and exposure events shown in Table VII–3. Note: Estimates include sprain, strain, and tear injuries that are not likely to represent MSDs since data on the estimated number of these injuries were not available by SIC; these injuries represent 6.9 percent of the total number of MSDs. Table VI–6 provides estimates of the number and incidence of LWD MSDs by occupation code for the 75 occupations having the highest estimated annual incidence of employer-reported MSDs. Because BLS does not provide incidence estimates by occupation, OSHA calculated the incidence using employment estimates from Bureau of the Census Employment and Earnings (1996). Manufacturing occupations having the highest incidence include:

- Punching and stamping machine operators (30.4 cases/ 1,000 workers);
- Sawing machine operators (18.9 cases/1,000);
- Furnace, kiln, and oven operators, except food (18.0 cases/ 1,000);

- Grinding, abrading, polishing machine operators (17.9 cases/1,000); and
- Assemblers (16.2 cases/1,000).

Among manual handling occupations, those with the highest incidence of MSDs include:

- Driver—sales workers (42.4 cases/1,000 workers);
- Machine feeders and offbearers (34.6 cases/1,000);
- Nursing aides, orderlies, and attendants (31.6 cases/1,000);
- Laborers, except construction (29.1 cases/1,000);
- Health aides, except nurses (16.9 cases/1,000);
- Licensed practical nurses (16.5 cases/1,000); and
- Hand packers and packagers (13.7 cases/1,000).

Table VI–6.—Estimated Number of Lost Workday MSDs in 1996 and Annual Incidence per 1,000 Workers, by Occupation Code, Ranked by Incidence

	OCCUPATION	ESTIMATED NUMBER OF LWD MSDs	MEDIAN NUMBER OF DAYS AWAY FROM WORK	NUMBER OF EMPLOYEES IN 1996 (000)	INCIDENCE PER 1,000 WORKERS
806	Driver-sales workers (8218)	6,614.0	7	156	42.4
878	Machine feeders and offbearers (8725)	2,420.3	10	70	34.6
463	Public transportation attendants (5257)	3,050.0	9	95	32.1
447	Nursing aides, orderlies, and attendants (5236)	58,421.6	5	1,850	31.6
706	Punching and stamping press machine operators (7314, 7317, 7514, 7517)	2,702.8	6	89	30.4
889	Laborers, except construction (8769)	38,873.3	6	1,334	29.1
866	Helpers, construction trades (8641–8645, 8648)	2,465.7	9	106	23.3
727	Sawing machine operators (7433, 7633)	1,470.4	5	78	18.9
766	Furnace, kiln, and oven operators, except food (7675)	1,171.1	7	65	18.0
709	Grinding, abrading, buffing, and polishing ma- chine operators (7322, 7324, 7522)	2,241.8	7	125	17.9
446	Health aides, except nursing (5233)	5,683.3	4	336	16.9
207	Licensed practical nurses (366)	6,514.1	5	395	16.5
785	Assemblers (772, 774)	20,578.8	9	1,271	16.2
804	Truck drivers (8212–8214)	48,334.2	8	3,019	16.0
719	Molding and casting machine operators (7315, 7342, 7515, 7542)	1,757.8	7	110	16.0
364	Traffic, shipping, and receiving clerks (4753)	9,244.0	6	616	15.0
368	Weighers, measurers, checkers, and samplers (4756, 4757)	820.4	8	55	14.9
756	Mixing and blending machine operators (7664)	1,585.7	5	108	14.7
449	Maids and housemen (5242, 5249)	9,754.8	6	683	14.3
888	Hand packers and packagers (8761)	3,824.0	10	279	13.7
783	Welders and cutters (7332, 7532, 7714)	7,997.2	6	605	13.2
754	Packaging and filling machine operators (7462, 7662)	5,145.1	8	393	13.1
686	Butchers and meat cutters (6871)	3,120.0	8	242	12.9
206	Radiologic technicians (365)	1,732.4	3	135	12.8
757	Separating, filtering, and clarifying machine oper- ators (7476, 7666, 7676)	725.7	8	57	12.7
877	Stock handlers and baggers (8724)	13,447.8	5	1,106	12.2
544	Millwrights (6178)	1,005.9	15	89	11.3
799	Graders and sorters, except agricultural (785)	1,883.8	8	169	11.1
529	Telephone installers and repairers (6158)	1,952.5	9	176	11.1
769	Slicing and cutting machine operators (7478, 7678)	1,972.6	5	179	11.0
365	Stock and inventory clerks (4754)	5,443.4	8	497	11.0
748	Laundering and dry cleaning machine operators (6855, 7658)	2,207.2	5	202	10.9
507	Bus, truck, and stationary engine mechanics (6112)	3,618.0	5	336	10.8
593	Insulation workers (6465)	567.1	12	54	10.5
683	Electrical and electronic equipment assemblers (6867)	3,368.2	7	325	10.4

Table VI–6.—Estimated Number of Lost Workday MSDs in 1996 and Annual Incidence per 1,000 Workers, by Occupation Code, Ranked by Incidence—Continued

	OCCUPATION	ESTIMATED NUMBER OF LWD MSDs	MEDIAN NUMBER OF DAYS AWAY FROM WORK	NUMBER OF EMPLOYEES IN 1996 (000)	INCIDENCE PER 1,000 WORKERS
444	Miscellaneous food preparation occupations (5219)	6,815.0	11	664	10.3
523	Electronic repairers, communications and indus- trial equipment (6151, 6153, 6155)	1,600.1	8	166	9.6
759	Painting and paint spraying machine operators (7669)	1,901.2	5	200	9.5
318	Transportation ticket and reservation agents (4644)	2,869.8	7	304	9.4
516	Heavy equipment mechanics (6117)	1,433.5	14	156	9.2
566	Carpet installers (part 6462)	923.9	12	103	9.0
885	Garage and service station related occupations (873)	1,510.0	9	169	8.9
577	Electrical power installers and repairers (6433)	1,102.3	9	126	8.7
668	Upholsterers (6853)	511.8	7	59	8.7
585	Plumbers, pipefitters, and steamfitters (part 645)	4,742.4	11	555	8.5
439	Kitchen workers, food preparation (5217)	2,063.2	6	257	8.0
573	Drywall installers (6424)	1,317.0	6	168	7.8
268	Sales workers, hardware and building supplies (4353)	1,814.6	6	254	7.1
689	Inspectors, testers, and graders (6881, 828)	925.2	7	131	7.1
856	Industrial truck and tractor equipment operators (8318)	3,580.6	7	512	7.0
865	Helpers, mechanics, and repairers (863)	801.2	5	115	7.0
453	Janitors and cleaners (5244)	15,278.0	6	2,205	6.9
95	Registered nurses (29)	13,595.2	4	1,986	6.8
344	Billing, posting, and calculating machine operators (4718)	710.1	10	104	6.8
588	Concrete and terrazzo finishers (6463)	543.1	10	80	6.8
653	Sheet metal workers (part 6824)	844.0	5	126	6.7
797	Production testers (783)	380.9	25	57	6.7
744	Textile sewing machine operators (7655)	3,971.1	9	595	6.7
637	Machinists (part 6813)	3,193.3	10	491	6.5
103	Physical therapists (3033)	766.4	5	118	6.5
356	Mail clerks, except postal service (4744)	1,198.4	6	188	6.4
796	Production inspectors, checkers, and examiners (782, 787)	3,404.2	6	538	6.3
518	Industrial machinery repairers (613)	3,407.5	8	540	6.3
738	Winding and twisting machine operators (7451, 7651)	351.3	9	56	6.3
508	Aircraft engine mechanics (6113)	835.4	8	137	6.1
734	Printing press operators (7443, 7643)	1,908.2	9	315	6.1
488	Graders and sorters, agricultural products (5625)	379.1	6	63	6.0
448	Supervisors, cleaning and building service work- ers (5241)	992.9	5	166	6.0
657	Cabinet makers and bench carpenters (6832)	460.8	9	79	5.8
274	Sales workers, other commodities (4345, 4347, 4354, 4356, 4359, 4362, 4369)	8,616.0	7	1,499	5.7
486	Groundskeepers and gardeners, except farm (5622)	4,981.4	5	875	5.7
505	Automobile mechanics (part 6111)	5,042.1	8	889	5.7
98	Respiratory therapists (3031)	543.7	6	96	5.7
634	Tool and die makers (part 6811)	733.7	17	132	5.6

Source: Estimates of number of work-related disorders provided by BLS for disorders classified by injury types and exposure events shown in Table VII–3. Annual Incidence calculated by OSHA based on 1996 employment data from Employment and Earnings (U.S. Bureau of Census, 1996).

Note: Estimates include sprain, strain, and tear injuries that are not likely to represent MSDs since data on the estimated number of these injuries were not available by occupation; these injuries represent 6.9 percent of the total number of MSDs.

Of the 225 occupations for which BLS provided estimates of the numbers of employer-reported MSDs and total employment, the annual incidence of MSDs was 1 LWD case or more per 1,000 workers per year for 178 (79 percent) of the occupations.

Data provided by the BLS for the years 1992 through 1996 indicate that the annual incidence of employer-reported MSDs has been steadily declining over this period for the majority of 2-digit SIC group industry sectors. These data appear in Figure VI–1. There are a few exceptions to this downward trend where the BLS data indicate that the incidence of employer-reported MSDs is on the rise. These industries include Tobacco (SIC 21) and Air Transportation (SIC 45).

The data described above reflect the annual incidence of MSDs estimated to have occurred in 1996 within general industry sectors and within occupations within this sector. Past risk assessments conducted by OSHA in other health standards rulemakings have typically estimated the lifetime risk to workers based on the assumption that they are exposed to the hazard in question for a full 45-year working lifetime. These past risk assessments dealt primarily with chronic, fatal diseases such as cancer. Unlike the impairments of health caused by many other OSHAregulated hazards, however, MSDs are not fatal, although they are often debilitating. Moreover, a worker can experience more than one work-related MSD over a working lifetime. As a result, the lifetime risk associated with exposure to risk factors on the job can be expressed in a number of ways. One way of doing this is to define lifetime risk as the probability that a worker will experience at least one work-related musculoskeletal disorder during his or her working lifetime (45 years). This probability is calculated as $1 - (p)^{45}$, where p is the probability that a worker will not experience a work-related MSD in any given year (*i.e.*, p is one minus the estimated MSD incidence for 1996 in the industry sector of interest).² For example, the estimated incidence of MSDs in 1996 for SIC 80, Health Services, is 13.847 lost workday cases per 1,000 workers. The probability that a worker in SIC 80 will not experience an MSD in any given year is calculated as 1 - .013847, or 0.9862(almost 99 percent). Over 45 years, the probability that a worker will never experience a work-related MSD is (.9862)⁴⁵, or 0.534 (*i.e.*, 53 percent). Therefore, the probability that a worker in SIC 80 will experience at least one work-related MSD is 1-0.534, or 0.466 (i.e., 466 per 1.000 workers).

BILLING CODE 4510-26-P

² OSHA used two simplifying assumptions when calculating the probability of experiencing no work-related MSDs in a working lifetime: (1) Employment in an industry was used as a surrogate for exposure to ergonomic hazards in that industry. (2) The probability of experiencing a work-related MSD in any given industry was treated as if it were identical for workers in that industry who had never previously experienced a work-related MSD and those who had previously experienced a work-related MSD.

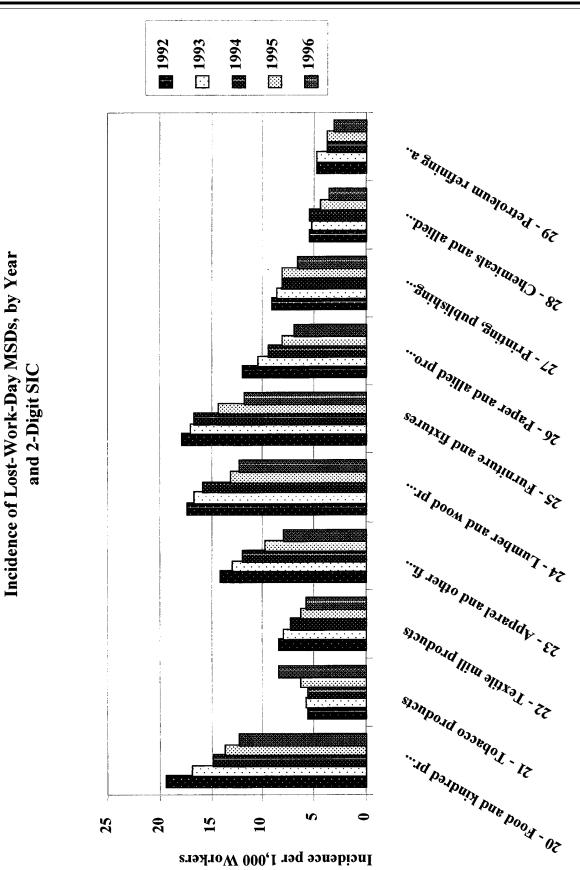
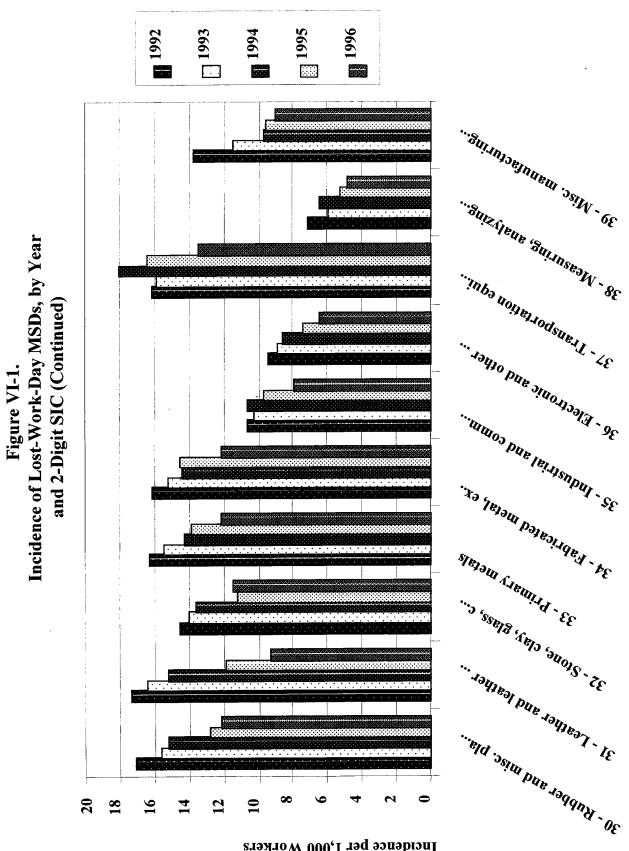
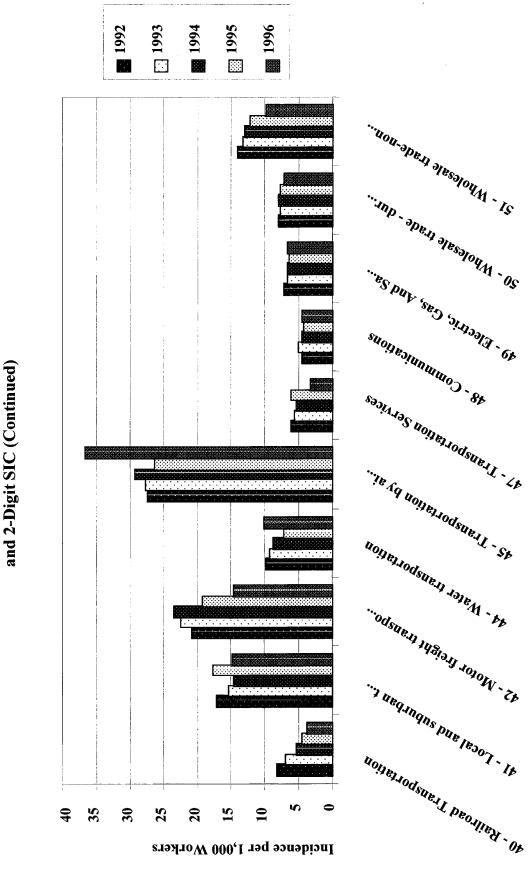


Figure VI-1.

Federal Register/Vol. 64, No. 225/Tuesday, November 23, 1999/Proposed Rules



Incidence per 1,000 Workers



Incidence of Lost-Work-Day MSDs, by Year


Figure VI-1.

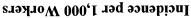
Incidence per 1,000 Workers

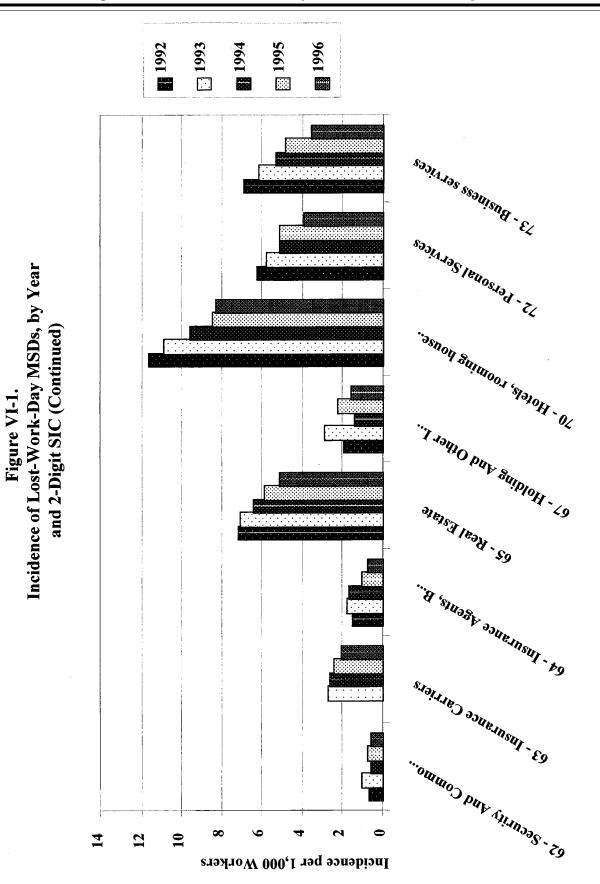
Incidence of Lost-Work-Day MSDs, by Year

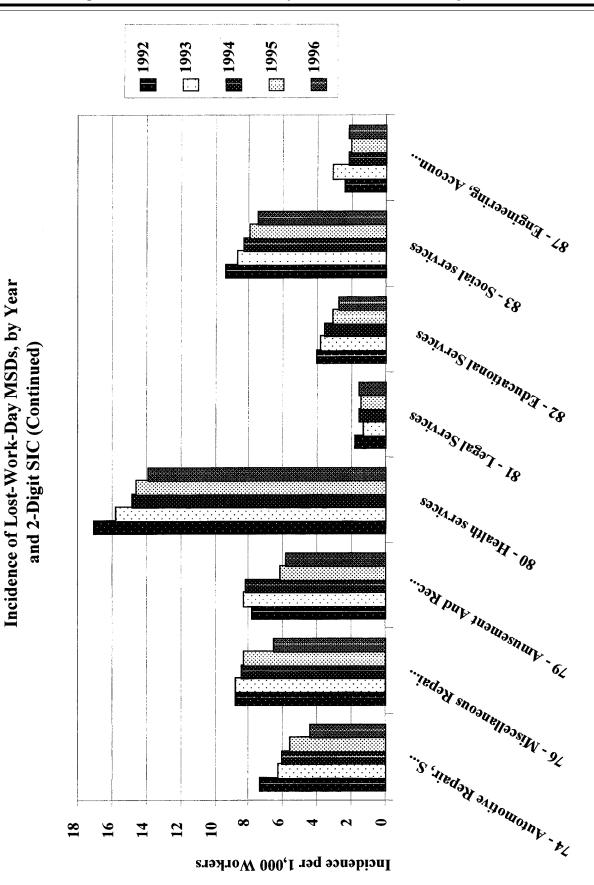
Figure VI-1.

and 2-Digit SIC (Continued)









BILLING CODE 4510-26-C

Figure VI-1.

Alternatively, lifetime risk could be defined as the expected number of work-related MSDs an employee entering an industry will experience over a working lifetime in that industry. Unlike a probability, the expected value in such cases can exceed 1. (That is why, in the table below, one industry is identified in which an individual who works for 45 years can expect to experience, on average, more than one work-related MSD during that time.) The expected value represents the experience of the "average" individual, a measure that reflects the aggregate experience of many individuals.

Both approaches taken by OSHA to estimate lifetime risk assume that the risk to a worker is independent from one year to the next, *i.e.*, that a worker's injury experience in any one year does not modify his or her risk in any subsequent year. Although this is a reasonable assumption for the purpose of estimating an average lifetime risk, it is likely to be the case that the risk will be higher for workers who have had an MSD and continue to be exposed since musculoskeletal tissue has already been damaged. Among workers who have not experienced symptoms of an MSD, the risk to any individual worker in subsequent years depends on the amount of tissue damage sustained from exposure to risk factors and that worker's individual ability to repair or resist continued injury to the point of experiencing an MSD. In addition, OSHA's approach also assumes that each worker within a given industry sector (defined by 2-digit SIC) has the same risk. For the same reasons as discussed above, a relatively small number of workers will, in fact, experience injury rates far in excess of the average, while a comparatively large number will experience injury rates below the average. At this time, data are not available that would allow OSHA to determine the lifetime MSD risks for subpopulations of workers within each industry sector, *i.e.*, those subpopulations with higher than average or lower than average risks, respectively.

Another meaning or interpretation of expected value may be more intuitive: The expected value is the total number of MSDs that may be expected to occur in a cohort of 1000 workers all of whom enter an industry sector at the same time and all of whom work for 45 years in the industry. The expected value of the number of MSDs occurring among these 1,000 workers over 45 years of employment is calculated as the annual MSD incidence multiplied by 45. For example, the estimated incidence of work-related MSDs in 1996 for SIC 80 (Health Services) is 13.847 cases per 1,000 workers, or a frequency of 0.01387. The expected value of the number of work-related MSDs predicted to occur among those 1,000 workers over 45 years is estimated to be (0.01387*45), or 0.623 (623 per 1,000 workers).

Table VI–7 presents OSHA's estimates of the lifetime risk of experiencing work-related MSDs, by industry sector. Based on the probability approach, the estimated probability of experiencing at least one work-related MSD during a working lifetime ranges from 24 per 1,000 to 813 per 1,000, depending on the industry sector. Based on the expected value approach, the expected number of work-related MSDs that will occur in a cohort of workers all entering an industry at the same time ranges from 24 per 1,000 to 1646 per 1,000, since this approach recognizes that it is possible for a worker to experience more than one work-related MSD in a working lifetime.

D. Analysis of Ergonomic Program Effectiveness

OSHA's evaluation of the effectiveness of ergonomic programs and interventions in reducing MSD risk to employees is derived from three types of data. First, OSHA searched for and evaluated studies that investigated the effect of ergonomic interventions Table VI–7 on reducing exposures to workplace risk factors. These include both field and laboratory studies. Second, OSHA compiled a large database of published and unpublished data from case studies that describe the effect of implementing ergonomic programs on workplace MSD injury rates. Finally, OSHA uses the findings from the epidemiological studies contained in the NIOSH (1997, Ex. 26–1) review to estimate the potential effectiveness of ergonomics programs.

Table VI–7.—Estimated	Risk of Developing a Work-Related M	MSDs Over a 45-Year Working Lifetime, by 2-Digit SIC
-----------------------	-------------------------------------	--

TWO DIGIT SIC	INDUSTRY SECTOR	ESTIMATED INCIDENCE PER 1,000 WORKERS	EXPECTED NUMBER OF MSDs PER 1,000 WORK- ERS DURING A WORKING LIFETIME	NUMBER OF WORKERS PER 1,000 ESTIMATED TO HAVE AT LEAST ONE MSD DURING A WORKING LIFETIME
45	Transportation by air	36.580	1,646	813
41	Local and suburban transit and interurban highway passenger transportation	14.671	660	486
42	Motor freight transportation and warehousing	14.438	650	480
80	Health services	13.847	623	466
37	Transportation equipment	13.420	604	456
20	Food and kindred products	12.242	551	426
24	Lumber and wood products, exc. furniture	12.166	547	424
34	Fabricated metal, exc. machinery & transportation equipment	12.121	545	422
33	Primary metals	12.099	544	422
30	Rubber and misc. plastics	12.069	543	421
25	Furniture and fixtures	11.741	528	412
32	Stone, clay, glass, concrete products	11.444	515	404
53	General merchandise stores	11.152	502	396
52	Building materials, hardware, garden supply, mobile home dealers	10.699	481	384
54	Food stores	10.191	459	369

Table VI–7.—Estimated Risk of Developing a Work-Related MSDs Over a 45-Year Working Lifetime, by 2-Digit SIC— Continued

TWO DIGIT SIC	INDUSTRY SECTOR	ESTIMATED INCIDENCE PER 1,000 WORKERS	EXPECTED NUMBER OF MSDs PER 1,000 WORK- ERS DURING A WORKING LIFETIME	NUMBER OF WORKERS PER 1,000 ESTIMATED TO HAVE AT LEAST ONE MSD DURING A WORKING LIFETIME
44	Water transportation	9.959	448	363
51	Wholesale trade—nondurable goods	9.792	441	358
31	Leather and leather products	9.226	415	341
39	Misc. manufacturing industries	8.997	405	334
21	Tobacco products	8.308	374	313
70	Hotels, rooming houses, camps, other lodging	8.216	370	310
35	Industrial and commercial machinery & computer equipment	7.946	358	302
23	Apparel and other finished products made from fabric	7.869	354	299
83	Social services	7.483	337	287
50	Wholesale trade—durable goods	7.235	326	279
57	Home Furniture, Furnishings, and Equipment Stores	7.136	321	275
26	Paper and allied products	6.921	311	268
27	Printing, publishing, and allied industries	6.547	295	256
36	Electronic and other electrical, exc. computer equipment	6.506	293	255
76	Miscellaneous Repair Services	6.506	293	255
49	Electric, Gas, and Sanitary Services	6.478	292	254
79	Amusement and Recreation Services	5.857	264	232
22	Textile mill products	5.626	253	224
59	Miscellaneous Retail	4.857	219	197
65	Real Estate	5.113	230	206
55 38	Automotive dealers and gasoline service stations Measuring, analyzing, and controlling instruments; photo, medical, optical; watches, clocks	4.847 4.785	218 215	196 194
75	Automotive Repair, Services, and Parking	4.422	199	181
48	Communications	4.398	198	180
72	Personal Services	3.865	174	160
40	Railroad Transportation	3.702	167	154
73	Business services	3.564	160	148
28	Chemicals and allied products	3.507	158	146
47	Transportation Services	3.262	147	137
56	Apparel And Accessory Stores	3.132	141	132
29	Petroleum refining and related industries	2.956	133	125
58	Eating and drinking places	2.830	127	120
86	Membership Organizations	2.745	124	116
82	Educational Services	2.681	121	114
87	Engineering, Accounting, Research, Management, And Re- lated Services	2.114	95	91
63	Insurance Carriers	2.068	93	89
67	Holding and Other Investment Offices	1.579	71	69
81	Legal Services	1.524	69	66
60	Depository Institutions	1.355	61	59
61	Non-depository Credit Institutions	0.810	36	36
64	Insurance Agents, Brokers, and Service	0.733	33	32
62	Security And Commodity Brokers, Dealers, Exchanges, And Services	0.533	24	24

ASource: Estimated Incidence of MSDs provided by BLS for disorders classified by injury and exposure events shown in Table VII–3. Lifetime risk estimates calculated by OSHA using methods described in the text.

Many studies were identified that provided quantitative evidence that ergonomic interventions reduce exposures to workplace risk factors. Some of these are summarized in Table VI–8 and include information on the type of study (field vs. laboratory), the nature of the job and exposure being addressed, the kind of intervention(s) examined, and the effect of those interventions on worker exposures to risk factors that could lead, if uncontrolled, to the development of work-related MSDs. These studies show that ergonomic interventions are effective in reducing exposures to workplace risk factors in a wide variety of workplace settings. Interventions represented by these studies include redesigning machines and tools, altering workstation layout or configuration, using lifting devices, and modifying

es **65945**

materials to aid in manual handling. These interventions were found to reduce the duration and/or intensity of worker exposures to the risk factors related to MSDs, sometimes by as much as 50 percent. After reviewing some of these same studies, a National Academy of Sciences Panel (NRC 1998, Ex. 26–37) concluded that "[r]esearch clearly demonstrates that specific interventions can reduce the reported rate of musculoskeletal disorders for workers who perform highrisk tasks. No known single intervention is universally effective. Successful interventions require attention to individual, organizational, and job characteristics, tailoring the corrective action to those characteristics."

Table VI–8.—Summary of Studies Reporting the Effectiveness of Workplace Interventions on Exposures to Risk Factors
Associated With the Development of Work-Related Musculoskeletal Disorders

STUDY	INDUSTRY SECTOR	OPERATION	NATURE OF	RESULTS
Steele <i>et al.</i> (1990, Ex. 26–1254)	Firearms manufac- turing	Use of a mechan- ical test fixture to gauge parts. Work involved intensive hand and wrist mo- tions	Modification of test fixture by using add-on features (<i>i.e.</i> , fixture itself was not modi- fied)—change position and angle of parts rack, anchor gauge to bench, use adjustable chair and foot- rest, install power-grip han- dle	Reduced the number of damaging wrist motions by 3 to 6 fold. Re- duced the number of pinch grips re- quired per cycle. Total cycle time re- duced from 5.5 to 3.75 seconds.
Hakkanen <i>et al.</i> (1997, Ex. 26– 898)	Trailer assembly	Furniture assembly and fixture (fe- male workforce). Work involved driving screws, drilling holes, and lifting	Interventions sug- gested by ergonomics team and workers. Changes in- cluded using modified hand tools, height-ad- justable tables, work space re- design, use of hoists, and work enlargement. Workers return- ing from sick leave were tem- porarily placed on easier jobs	 Driving screws and drilling After intervention, workers selected proper tool for job more frequently (<i>i.e.</i>, pistol grip tool for vertical surfaces and an inline tool for horizontal surfaces). Cumulative exposures with deviated wrists (measured in Ns) were reduced for furniture fixers and assemblers. Cumulative exposures were more evenly distributed among workers after intervention due to job enlargement. Low back loading (measured as dose in Nm*s per work cycle) reduced for 3 tasks (reduction ranged from 19–54%), eliminated for 1 task.
Knowlton and Gil- bert (1983, Ex. 26–1248)	(Laboratory study)	Driving nails manu- ally	Use of a curve- handled ripping hammer vs. a conventional claw hammer	Use of the curve-handled ripping ham- mer resulted in a 42-percent lower strength decrement. Ulnar deviation was 2 to 6 times greater when using the conventional hammer.

-

Table VI–8.—Summary of Studies Reporting the Effectiveness of Workplace Interventions on Exposures to Risk Factors Associated With the Development of Work-Related Musculoskeletal Disorders—Continued

STUDY	INDUSTRY SECTOR	OPERATION	NATURE OF	RESULTS
Keyserling <i>et al.</i> (1993, Ex. 26– 1247)	Automotive	Various jobs result- ing in prolonged exposure to awk- ward postures	Administration of checklist by plant personnel after one week of training. Inter- ventions in- cluded installing elevated racks and lift tables, and eliminating or reducing hori- zontal obstruc- tions and over- head reaches	 Trunk posture—Decrease in percent of cycle time spent with severe flex- ion while standing; increase in per- cent of cycle spent in neutral sitting position. Shoulder posture—Decrease in per- cent of cycle spent with mild or se- vere shoulder elevation; increase in percent of cycle time spent in neu- tral posture. Neck posture—Increase in percent of time spent with mild or severe neck flexion; decrease in time spent with neutral neck posture.
Drury and Wick (1984, Ex. 26– 1244) and Wick (1987, Ex. 26– 1058)	Shoe manufac- turing	Various assembly jobs, clerical, and leather sort- ing (manual han- dling)	Install armrests and footrests, elevate and tilt equipment, use better-designed chairs, use pallet leveler to mini- mize bending while lifting	Reduced number of damaging wrist motions in assembly jobs by at least one-third, and frequently by more than half. Reduced disc compres- sive forces in clerical jobs by about 17 percent. Reduced disc compres- sive forces during lifting jobs by more than 50 percent.
Garg and Owen (Undated, Ex. 26– 1093)	Health care	Patient transfer	Use of walking belts and me- chanical hoists, modifying toilets and shower rooms, modifying patient care techniques	Reduced mean disc compressive forces by 59 percent, reduced mean hand forces by 61 percent, and re- duced strength requirements for lift- ing tasks.
Miller <i>et al.</i> (1971, Ex. 26–1250)	Health care	Surgery	Redesign of bayo- net forceps	Reduced mean time from grasp to sta- ble hold, reduced workload on thumb and finger flexors (as meas- ured by electromyography).
Hansen <i>et al.</i> (1998, Ex. 26–1245)	(Laboratory study)	Prolonged standing or standing/walk- ing	Use of soft shoes and/or mats on hard floors	Standing work for a 2-hour period caused muscle fatigue (measured by electromyography), lower back discomfort, and foot edema. Foot edema was significantly reduced by the use of soft shoes on hard floors. Use of a soft mat had negligible ef- fects. Heel impact forces while walk- ing were reduced by almost half by the use of soft shoes compared to hard shoes. Again, the use of soft mats had little additional effect.

STUDY	INDUSTRY SECTOR	OPERATION	NATURE OF	RESULTS
Johansson <i>et al.</i> (1998, Ex. 26– 1246)	Retail food stores (laboratory study)	Checkout cashier	Location of scales to the left of the cashier and con- veyor vs. in front of the cashier and under the conveyor. Also evaluated stand- ing vs. sitting	There was no effect of the two con- figurations on work rate. Placing the scales under the conveyor resulted in less external rotation of the lef arm, a decrease in the time spen handling articles, an increase in op- portunities for resting the left arm and a reduction in head twisting. A standing position was found to be a more favorable posture for the talled cashier.
Davis <i>et al.</i> (1998, Ex. 26–1243)	Various	Palletize/ depalletize (man- ual handling)	Use of handles on items being manually lifted	Use of handles reduced anterior-pos- terior shear and compressive forces on the spine and reduced muscle activity for several groups of back muscles.
Peng (1994, Ex. 26–1251)	Heavy vehicle manufacture (laboratory study)	Use of pneumatic percussive rivet hammers and bucking bars	Design modifica- tions of rivet hammers and bucking bars to impart recoilless and vibration dampening prop- erties	Mean vibration levels of recoilless river hammers and bucking bars were about half that of conventional tools.
Radwin and Oh (1991, Ex. 26– 1253)	Various (laboratory study)	Use of pneumatic hand-held power tools	Varying handle span between 4 and 7 cm. Use of extended trig- ger (permitting two-finger oper- ation)	Use of a handle span between 5 and 6 cm minimized palm and finger ex- ertion levels. A small but statistically significant reduction in palm and fin- ger forces resulted from use of the extended trigger.
Powers <i>et al.</i> (1992, Ex. 26–1252)	Various (office work)	Keyboarding	Use of full-motion forearm supports or negative-slope keyboard sup- port	Wrist extension was significantly less for subjects using the negative- slope keyboard support compared to a traditional keyboard (-1.2° vs. 13.0°). Use of forearm supports did not affect wrist extension compared to use of a traditional keyboard.

STUDY	INDUSTRY SECTOR	OPERATION	NATURE OF	RESULTS
Luttman and Jäger (1992, Ex. 26– 1249)	Weaving mill	Handling and mounting 10-kg bobbins onto the beamer. Trans- ferring bobbins from transfer boxes to push carts prior to mounting	Passageways be- tween arrays in the beamer were widened to ac- commodate the transfer boxes and eliminate the need to first un- load bobbins onto the push cart. Bobbins could then be mounted directly from the trans- port boxes Bobbins were packed hori- zontally in boxes rather than vertically to per- mit them to be unloaded with both hands Used transport boxes with de- tachable sides along with a hy- draulic lift truck to eliminate the need to bend over while un- packing bobbins	Prior to interventions, electromyography showed signifi- cantly increased electrical activity reflecting muscle fatigue for the fin- ger flexors of both hands. Interven- tion eliminated muscle fatigue in both hands. The intervention did not affect work rate.

Table VI–8.—Summary of Studies Reporting the Effectiveness of Workplace Interventions on Exposures to Risk Factors Associated With the Development of Work-Related Musculoskeletal Disorders—Continued

Furthermore, a large body of literature provides strong evidence that implementation of ergonomic programs and interventions can substantially reduce the prevalence or incidence of work-related MSDs. Appendix VI-B of this section summarizes the published literature and other information that OSHA has identified that include measures of the effectiveness of ergonomics programs in reducing the incidence and severity of MSDs. Generally, the studies that are listed involve case studies of individual companies that instituted programs including some or all of the elements in OSHA's proposed ergonomics program studies were conducted in manufacturing establishments as well as in workplaces where jobs routinely involve manual handling. Overall, OSHA identified 92 case studies that quantified the reduction in MSD incidence following implementation of ergonomic programs and interventions; of these, 21 provided data on the reduction in lost-work-day MSDs and 80 provided data on the reduction in total MSDs, which include both lost-work-day and non-lost-work-day cases. From each of these case studies, OSHA calculated the effectiveness of the standard (e.g., employee involvement and training, implementation of engineering or work practice controls). These case ergonomic interventions as the percent reduction in either lost workday or total number of MSDs prior to and after implementation of the program. That is, effectiveness was calculated as the ratio

where $N_{\rm B}$ represents the number or incidence of MSD cases prior to implementation of the ergonomic intervention, and $N_{\rm A}$ represents the number or incidence after the intervention.^3

OSHA's estimate of the overall effectiveness of ergonomics programs is expressed as the median and mean reduction in MSD injury rates contained in this data set. For all MSDs (*i.e.*, lost workday and non-lost workday MSDs), these case studies reported a median 76 percent reduction in injury rates (mean effectiveness was 73 percent). The median and mean reductions for lost workday MSDs only were somewhat higher, at 82 percent and 79 percent, respectively. Although the effectiveness of individual ergonomics programs varied widely among the establishments described in these case studies, most interventions (about 90 percent of the case studies) achieved at least a 30-percent reduction in MSD injury rates, 70 percent of the case studies reduced MSD rates by half or more, and several achieved the total elimination of lost workday MSDs (see Appendix VI–B).

The effectiveness of ergonomics programs in reducing MSD injury rates is also demonstrated by a group of case studies reported by ergonomists from several countries (including the United States). These studies were compiled

 $^{^3}$ Note that, by this definition, the presence of background MSD cases (non-work-related cases) will decrease the apparent effectiveness of ergonomic interventions since the interventions would presumably not have any effect on the background rate of MSDs in the working population (*i.e.*, both $N_{\rm B}$ and $N_{\rm A}$ might contain background MSD cases).

into a volume entitled "Increasing Productivity and Profit through Health and Safety" (Commerce Clearing House International, Inc., Book #4703, Chicago, IL) and edited by Oxenburgh (1994, Ex. 26–1041). From these case studies, Oxenburgh concluded that engineering controls can, in general, reduce work-related musculoskeletal disorders by 70 to 90 percent (Oxenburgh 1994, Ex. 26–1041). The large number of case studies summarized by this author in his book support this effectiveness rate.

The companies reflected in the case studies may have policies protecting the reporting of or paying for all lost-time caused by job-related injuries. Companies do not consider their benefits policies noteworthy and do not discuss them in any detail when reporting on successful ergonomics interventions. There is no information on their benefits policies in these materials.

OSHA also reviewed the epidemiological literature to identify evidence of the effectiveness of ergonomic approaches. Although many articles recommend the use of engineering and administrative controls to control workplace risk factors, few articles present quantitative evidence of their effectiveness. However, several articles provide assessments of the extent to which particular types of jobs or particular types of risk factors contribute to workrelated musculoskeletal disorders. Because the proposed standard will reduce or eliminate risk factors in problem jobs, these articles are relevant to an assessment of the potential effectiveness of the standard. In a recent metaanalysis, Hagberg and Wegman (1987, Ex. 26–32) reviewed the epidemiological literature and selected 21 studies in which diagnoses of neck and shoulder disorders were made from physical or laboratory examinations. Odds ratio measures from studies describing similar disorders were pooled across studies for common occupations that involved exposures to workplace risk factors, and the authors computed the overall odds ratio for each type of occupation and disorder. In addition, the authors assessed the effect of the exposure to workplace risk factors on MSD risk by computing the etiological fraction in the exposed population; this statistic describes the proportion of MSD cases among the exposed workers that is, in fact, attributable to their exposures (and thus is the fraction of MSDs that is potentially avoidable by reducing or eliminating the exposure to workplace risk factors). The etiologic fraction was computed only from those odds ratios that were statistically significantly higher than 1. Hagberg and Wegman (1987, Ex. 26–32) found the etiological fraction to range from 40 to 99 percent, depending on the specific type of upper extremity disorder. Thus, this study provides evidence that most work-related MSDs could be eliminated by implementing ergonomic interventions that serve to reduce worker exposures to risk factors.

Several other epidemiological studies described in the Health Effects section of this preamble (Liles *et al.*, 1994, Ex. 26–33; Snook *et al.*, 1978, Ex. 26–35; Silverstein *et al.*, 1987, Ex. 26–34; Holmstrom *et al.*, 1992, Ex. 26–36; Punnett *et al.*, 1991, Ex. 26–39; Punnett, 1998, Ex. 26–38) demonstrated that the magnitude of the risk of work-related MSDs is related to the intensity of exposure to workplace risk factors (*e.g.*, amount of force applied, number of repetitive motions per unit of time) and to the duration of exposure.

OSHA believes that these studies also demonstrate that reductions in intensity and/or duration of exposure to workplace risk factors will reduce the risk of work-related MSDs among employees who are so exposed. For example, Liles *et al.* (1994, Ex. 26–33) examined the relationship between a numerical measure of work-related exposure to back stress (called the Job Severity Index) and the number of OSHA-recordable back injuries reported to have occurred among workers in jobs that were rated on this numerical scale. The data from this study show that reducing the stress scores of manual handling jobs rated above 1.5 (the job severity threshold identified in this study for back injuries caused by manual handling) to an average score below 1.5 would reduce the number of back injuries by 79 percent. Another well-known quantitative study conducted by Snook, Campanelli, and Hart (1978, Ex. 26-35) found a statistically significantly higher number of back injuries than would be expected in manual handling jobs that required a level of exertion beyond the physical capabilities of more than 25 percent of the working population. Their findings suggest that back injuries could be reduced by 66.6 percent in jobs where the level of physical exertion associated with the job could be reduced sufficiently by ergonomic controls to enable 75 percent or more of the working population to perform it without overexertion.

In another example, the National Institute for Occupational Safety and Health (NIOSH) analyzed a survey of 27,804 currently employed workers and developed estimates of the relationship between the number of workers reporting one week or more of severe back pain during the previous year and the number of hours these employees were exposed to strenuous physical activity (lifting, pushing or pulling heavy objects) (Wild, 1995, Exs. 26-1104, 26-1105, 26-1106, 26-1107). The workers surveyed were between 18 and 64 years of age. Using these data, NIOSH found statistically significant positive exposure-response relationships between prevalence of back pain and number of hours per week spent performing strenuous physical activity or repeated bending, twisting, and reaching. Thus, these data show that decreasing the duration of exposure to physical exertion can decrease the risk of back pain (for a complete presentation of these results, see the Health Effects section of this preamble). For example, workers exposed to strenuous activity for fewer than 2 hours per day have a prevalence of back pain that is 65 percent less than the prevalence among workers exposed to these stresses for more than 2 hours per day.

For jobs that involve exposure to multiple risk factors, other epidemiological studies provide evidence that the risk of work-related MSDs can be reduced either by reducing or eliminating exposure to one of those risk factors, or by reducing duration of exposure to the risk factors. Silverstein et al. (1987, Ex. 26-34) and Armstrong et al. (1987, Ex. 26-48) examined the prevalence of carpal tunnel syndrome and tendinitis, respectively, among populations exposed to various combinations of risk factors, including those involving low-force-and-low-repetition, high-force-and-lowrepetition, low-force-and-high-repetition, and high-forceand-high-repetition. The high-force-and-high-repetition population in this study is exposed to two or more risk factors (i.e., repetition and force). Silverstein et al. (1987, Ex. 26-34) found that the prevalence of carpal tunnel syndrome was statistically significantly elevated among workers exposed to high repetition alone or to both risk factors together; the prevalence of carpal tunnel syndrome was elevated, but not statistically significant, among workers exposed to high force alone. Odds ratios for hand/wrist tendinitis were elevated for all three groups of exposed workers, but was statistically significant only among workers exposed to both high force and high repetition (Armstrong et al. 1987, Ex. 26-48). Based on these data, implementing ergonomic interventions that reduce employee exposures from two risk factors to one could be

expected to lead to a reduction in injuries of 83 percent for carpal tunnel syndrome and a between 79 and 89 percent for tendinitis. Punnett et al. (1998, Ex. 26-38) conducted a cross-sectional study in an automobile stamping plant and in an engine plant, and assessed exposures to workplace risk factors by using an exposure scoring procedure that reflected the intensity and duration of exposure to any of several risk factors and found a positive, statistically significant relationship between risk factor exposure score and prevalence of upper-extremity disorders. Data from her study indicate that the prevalence of employee-reported symptoms of upper extremity disorders, and the prevalence of physician-confirmed MSD cases, could be reduced by more than 50 percent if the exposure score was reduced by at least half, which could be accomplished by eliminating exposures to some risk factors or by reducing exposure durations. These data also show that about one-fourth to one-third of MSD cases could be eliminated from more modest reductions in the exposure score. Thus, the Silverstein et al. (1987, Ex. 26–34), Armstrong et al. (1987, Ex. 26-48), and Punnett et al. (1998, Ex. 26-38) studies show that exposures to workplace risk factors do not need to be entirely eliminated to achieve substantial reductions in MSD injury rates.

Finally, OSHA turned to the large body of scientific epidemiology studies reviewed by NIOSH (1997, Ex. 26–1), which compiled the measured excess MSD risk reported in these studies, to make an overall estimate of the effectiveness of ergonomic programs and interventions from data sources independent of the case studies described earlier in this section. The risk measures contained in the epidemiological studies include odds ratios, prevalence rate ratios, and (for a few studies) incidence ratios, and approximate the relative risk of musculoskeletal disorders in an exposed worker population compared to a referent group. These studies reported a total of 83 risk ratios for neck and/ or shoulder disorders, 91 risk ratios for upper extremity disorders, and 56 risk ratios for musculoskeletal disorders of the lower back. (The NIOSH study did not review studies of lower extremity disorders.) To determine the extent to which risk could be reduced, as predicted by the risk ratios reported in these studies, OSHA calculated the median and mean values of the risk ratios from each of the studies included in the NIOSH report, by body part affected. From these values, OSHA estimated the mean and median etiological fraction for each type of disorder; this measure describes the proportion of MSD injuries among exposed workers that is attributable to their exposure and thus potentially avoidable by reducing those exposures. OSHA then estimated the effectiveness of ergonomics programs (defined the same as for the case studies described above, which recognizes that some MSDs represent background and are not work-related), assuming either that half of the workrelated MSD injuries would be avoided or that all of the work-related risk would be eliminated. OSHA does not believe that the latter assumption is unreasonable since, as discussed above, epidemiological evidence indicates that it is not necessary to eliminate all exposures to workplace risk factors to achieve substantial reductions in MSD incidence. The results of OSHA's analysis appear in Table VI-9. Under the assumption that the risk attributed to exposure at work is reduced by half, the median estimated effectiveness of ergonomic programs and interventions ranges from about 28 to 43 percent (the mean effectiveness estimate ranges from about 38 to 47 percent). If all of the work-related risk were to be eliminated, the median effectiveness estimate would range from 56 to 86 percent, with a mean estimate of from 75 to 95 percent.⁴ The estimates of effectiveness based on the latter assumption are similar to the estimates drawn from the intervention case studies described above, which OSHA believes corroborates the general finding from the case studies that ergonomic interventions will result in substantial declines in MSD case rates.

Table VI–9.—Estimated Effectiveness of Ergonomic Interventions Based on Risk Ratios Contained in the NIOSH (1997)
Review of the Epidemiological Literature for MSDs

	BODY PART AFFECTED/DISORDER							
	NECK OR NECK/ SHOUL- DER	ONLY SHOUL- DER	ELBOW	CARPAL TUNNEL SYN- DROME	HAND/ WRIST TEN- DINITIS	HAND/ ARM VIBRA- TION	BACK	MEDIAN OR MEAN EFFEC- TIVENESS (PER- CENT) ^a
Number of Stud- ies Included	57	26	19	38	21	13	56	
			Risk Ratio	DS ^b				
Median	3.30	3.30	2.70	2.75	3.70	7.10	2.25	
Average	17.78	4.76	5.03	4.15	6.96	18.71	4.01	-
Estimated Etiologic Factor °								
Median	0.697	0.697	0.630	0.636	0.730	0.859	0.556	
Average	0.944	0.790	0.801	0.759	0.856	0.947	0.751	

⁴Note that even if all of the work-related risk is eliminated, the effectiveness of the ergonomic interventions is still less than 100 percent because of the presence of background illnesses.

Table VI–9.—Estimated Effectiveness of Ergonomic Interventions Based on Risk Ratios Contained in the NIOSH (1997) Review of the Epidemiological Literature for MSDs—Continued

		BODY PART AFFECTED/DISORDER							
	NECK OR NECK/ SHOUL- DER	ONLY SHOUL- DER	ELBOW	CARPAL TUNNEL SYN- DROME	HAND/ WRIST TEN- DINITIS	HAND/ ARM VIBRA- TION	BACK	MEDIAN OR MEAN EFFEC- TIVENESS (PER- CENT) ª	
Estimate	d Percent Eff	ectiveness A	ssuming Exp	oosure-Relate	ed Risk Is Re	duced by Ha	lf d		
Median Average	34.9 47.2	34.9 39.5	31.5 40.5	31.8 37.9	36.5 42.8	43.0 47.4	27.8 37.6	27.8–43.0 37.6–47.4	
Estimated Percent Effectiveness Assuming Exposure-Related Risk Is Eliminated •									
Median	69.7	69.7	63.0	63.6	73.0	85.9	55.6	55.6–85.9	
Average	94.4	79.0	80.1	75.9	85.6	94.7	75.1	75.1–94.7	

^a Effectiveness is the estimated percent reduction in MSD incidence after implementation of ergonomic interventions.

^b Risk ratios include odds ratios, prevalence rate ratios, and incidence ratios.

^c Etiologic factor is the proportion of disorders among exposed workers that is attributable to their exposure at work, and is calculated as (RR–1)/RR, where RR is the median or average risk ratio derived from each group of epidemiological studies. ^d Calculated as half of the etiologic factor, expressed as a percentage. Alternatively, using the formula to calculate effective-

^dCalculated as half of the etiologic factor, expressed as a percentage. Alternatively, using the formula to calculate effectiveness, $(N_B - N_A)/N_B$, where N_B is the fraction of cases existing before ergonomic intervention=1, and N_A is the fraction of cases remaining after intervention=[1 – (0.5*etiologic fraction)].

^e Equals the etiologic factor expressed as a percentage. Alternatively, using the formula to calculate effectiveness, $(N_B - N_A)/N_B$, where N_B is the fraction of cases existing before ergonomic intervention=1, and N_A is the fraction of cases remaining after intervention=[1 – etiologic fraction)].

Source: Derived from NIOSH (1997).

Based on this review of an extensive body of case studies, epidemiological studies, and other articles from the trade and scientific literature, OSHA believes that it is reasonable to assume that the proposed standard will reduce workrelated musculoskeletal disorders in the high risk population by at least 30 percent and by as much as 100 percent, as has been documented in a number of case studies of ergonomics programs. Overall, OSHA believes that MSD incidence will be reduced by about half or two-thirds as a result of implementing ergonomics programs.

E. Preliminary Conclusions

In this section, OSHA estimated the risk of experiencing a lost workday MSD to workers exposed to workplace conditions such as forceful lifting, pushing, or pulling; repeated bending and twisting; repetitive hand or arm motions; static and awkward postures; contact stress; and whole-body and localized vibration. The basis for these estimates is drawn from BLS data that describe the incidence of employer-reported MSDs from 1992 through 1996. For the latest year for which data are available, the estimated industry-specific annual incidence of MSDs ranges from 0.5 to 36.6 lost workday cases per 1,000 workers (by 2-digit SIC); OSHA believes that, because these figures represent the incidence across the entire production workforce in each industry sector, the true incidence among the subset of workers exposed to workplace risk factors is much higher. This is supported by the vast array of epidemiological evidence showing that the risk among exposed workers is up to 10 or 20 times higher than the risk to workers that are not so exposed. The BLS data also demonstrate a significant risk of experiencing MSDs among workers in specific occupations, with the annual incidence estimated to range between 5.6 and 42.4 lost workday cases per 1,000 workers for the 75 occupations having the highest incidence. From these data, OSHA estimated the lifetime risk to

workers exposed to risk factors in the workplace, assuming exposure over a 45-year period. The estimated probability of a worker experiencing at least one lost workday MSD over 45 years ranges from 24 to 813 per 1,000 workers, depending on the industry sector.

OSHA also provided evidence that implementation of ergonomic programs and interventions are effective in reducing the risk of MSDs to exposed workers. This evidence consists of 92 case studies that document reductions in MSD injury rates that have resulted after ergonomic programs and interventions have been implemented by employers; field and laboratory studies that show ergonomic interventions are successful in reducing the magnitude of the forces imposed on the body that can damage musculoskeletal tissues; and several epidemiological studies that have shown quantitative relationships between the intensity and duration of exposure to workplace risk factors and the risk of MSDs, which provides direct evidence that reducing exposures will reduce MSD incidence. From the case studies, OSHA estimates that ergonomic programs and interventions will reduce the incidence of total MSDs (i.e., both lost workday and non-lost workday) by a median value of 76 percent (mean value of 73 percent). Case studies suggest that the effectiveness of ergonomic programs and interventions will be somewhat higher in reducing lost workday MSDs, with median and mean estimates of 82 and 79 percent, respectively. These estimates are consistent with those inferred from the body of epidemiological data, which show that more than one-half of the MSDs that occur among exposed employees is attributable to exposure, and therefore potentially preventable under an ergonomics program. OSHA requests additional information and data describing the effectiveness, or lack thereof, of ergonomics programs on reducing MSD rates

BLS CODE	NATURE OF INJURY	DESCRIPTION
00	Traumatic injuries and disorders, unspecified	This major group classifies traumatic injuries and disorders when the only information available describes the incident as traumatic. For example, employee was hurt in car accident.
01	Traumatic injuries to bones, nerves, spinal cord	This major group classifies traumatic injuries to the bones, nerves, or spinal cord which include breaking and dislocating bones and car- tilage and traumatic injury to the brain, spinal cord, and nerves.
011	Dislocations	Subluxations; slipped, ruptured, or herniated disc; partial displace- ment; and fractured or broken cartilage.
012	Fractures	Closed fractures for which no open wound exists; open fractures for which there is an accompanying open wound; comminuted, com- pound, depressed, elevated, fissured, greenstick, impacted, linear, march, simple, and spiral fracture; and slipped epiphysis.
013	Traumatic injuries to spinal cord	Severed spinal cord, nonfatal severed spinal cord resulting from a gunshot wound, traumatic transient paralysis, anterior cord syndrome, lesion of spinal cord, and central cord syndrome.
014	Traumatic injuries to nerves, ex- cept the spinal cord	This nature group classifies traumatic injuries to nerves other than the spinal cord. Cranial nerves, peripheral nerve of the shoulder or pel- vic girdle, and nerves of the limb are possible locations for injuries in this nature group. Diseases or disorders of the nervous system that occur over time as a result of repetitive activity, such as carpal tunnel syndrome, are classified in major group 12. Includes division of nerve, lesion in continuity, traumatic neuroma.
018	Multiple traumatic injuries to bones, nerves, spinal cord	This nature group classifies multiple injuries and disorders of equal severity within Traumatic injuries to bones, nerves, spinal cord, major group 01.
019	Traumatic injuries to bones, nerves, spinal cord, n.e.c.	
020	Traumatic injuries to muscles, ten- dons, ligaments, joints, etc., un- specified	Traumatic injuries that affect the muscles, tendons, ligaments or joints; exact nature of disorder not specified in employer's report.
021**	Sprains, strains, tears	This nature group classifies cases of sprains and strains of muscles, joints tendons, and ligaments. Diseases or disorders affecting the musculoskeletal system, including tendonitis and bursitis, which generally occur over time as a result of repetitive activity should be coded in Musculoskeletal system and connective tissue diseases and disorders, major group 17. Includes avulsion, hemarthrosis, rupture, strain, sprain, or tear of joint capsule, ligament, muscle, or tendon. Excludes hernia (153), lacerations of tendons in open wounds (034), torn cartilage (011).
029	Injuries to muscles, tendons, liga- ments, joints, etc., n.e.c	This nature group classifies injuries to muscles, tendons, ligaments, etc. that are not classified elsewhere in this major group.
0972**	Back pain, hurt back	Subcategories under nature group 097, Nonspecified injuries and dis-
0973**	Soreness, pain, hurt, except the back Multiple nonspecified injuries and disorders	orders, which includes traumatic injuries and disorders where some description of the manifestation of the trauma is provided and gen- erally where the part of body has been identified. Subcategory 0972 includes hurt back, backache, low back pain.
0978	Nonspecified injuries and dis- orders, n.e.c	
0979		
099	Other traumatic injuries and dis- orders, n.e.c.	

Appendix VI-A.—BLS Injury Categories Likely To Include Employer-Reported Musculoskeletal Disorders

Appendix VI-A.—BLS Injury Categories Likely To Include Employer-Reported Musculoskeletal Disorders—Continued

BLS CODE	NATURE OF INJURY	DESCRIPTION
1240 1241** 1249	Disorders of the peripheral nervous system, unspecified Carpal tunnel syndrome Other disorders of the peripheral nervous system, n.e.c.	Subcategories under nature group 124, Disorders of the peripheral nervous system, which includes the nerves and ganglia located out- side the brain and spinal cord. Subcategory 1249 includes Bell's palsy, tarsal tunnel syndrome, other mononeuritis of the extremities, nontraumatic lesion of the median, ulnar and radial nerves, mus- cular dystrophies.
1371	Raynaud's syndrome or phe- nomenon	Subcategory under nature group 137, Diseases of arteries, arterioles, capillaries.
153**	Hernia	This nature group classifies hernias of the abdominal cavity. Includes: femoral (1539), esophageal (1539), hiatal (1532), inguinal (1531), paraesophageal (1539) scrotal (1531), umbilical (1539), and ventral (1533) hernias. Excludes: herniated disc (011), herniated brain (1231), and strangulations (091).
17** 170	Musculoskeletal system and con- nective tissue diseases and dis- orders Musculoskeletal system and	This major group classifies diseases of the musculoskeletal system and connective tissue.
171	connective tissue diseases and disorders, unspecified. Arthropathies and related dis- orders (arthritis)	This nature group classifies joint diseases and related disorders with or without association with infections. Includes: ankylosis of the joint, arthritis, arthropathy, and polyarthritis. Excludes: disorders of the spine (172), gouty arthropathy (1919), rheumatic fever with heart involvement (131).
172	Dorsopathies	This nature group classifies conditions affecting the back and spine. Includes: spondylitis and spondylosis of the spine (1729); intevertebral disc disorders, except dislocation (1723); sciatica (1721); lumbago (1722); and other nontraumatic backaches (1729). Excludes: dislocated disc (011), curvature of the spine (1741), frac- tured spine (012), herniated disc (011), ruptured disc (011), trau- matic sprains and strains involving the back (021), and other trau- matic injuries to muscles, tendons, ligaments, or joints of the back
173	Rheumatism, except the back	(02), and traumatic back pain or backache (0972). This nature group classifies disorders marked by inflammation, degeneration, or metabolic derangement of the connective tissue structure of the body, especially the joints and related structures of muscles, bursae, tendons and fibrous tissue. Generally, these codes should be used when the condition occurred over time as a result of repetitive activity. Includes: rotator cuff syndrome (1739), rupture of synovium (1739), and trigger finger (1739). Excludes: rheumatism affecting the back is included in code (172), traumatic injuries and disorders affecting the muscles, tendons, ligaments and joints (02).
174	Osteopathies, chondropathies, acquired deformities	This group is comprised of diseases of bones, diseases of cartilage, and acquired musculoskeletal deformities. Includes: osteomyelitis, periostitis and other infections involving bone; and acquired cur- vature of the spine.
179	Musculoskeletal system and connective tissue diseases and disorders, n.e.c.	This nature group classifies musculoskeletal system and connective tissue diseases and disorders that are not classified elsewhere.
4120	Symptoms involving nervous and musculoskeletal systems, un-specified	Subcategories under nature group 412, Symptoms involving nervous and musculoskeletal systems, which includes symptoms specific to either the nervous or musculoskeletal systems. Subcategory 4129 includes abnormality of gait, lack of coordination, tetany, and meningismus.
4128	Multiple symptoms involving nerv- ous and musculoskeletal sys- tems.	
4129	Symptoms involving nervous and musculoskeletal systems, n.e.c.	

Appendix VI-A.—BLS Injury Categories Likely To Include Employer-Reported Musculoskeletal Disorders—Continued

BLS CODE	NATURE OF INJURY			CODE NATURE OF INJURY DESCRIPTION		
414	Symptoms neck	involving	head	and	This nature group classifies symptoms which are specific to either the head or neck. Includes: throat pain (4149), aphasia (4149), and epi- staxis/nosebleed (4149).	

** Categories included in OSHA's preliminary risk assessment.

Source: Occupational Injury and Illness Classification Manual, Bureau of Labor Statistics, December 1992 (Ex. 26-1272).

JOB TITLE OR	SIC	ERGONOMIC SOLUTIONS	REPORTED R INJURY	SOURCES		
ACTIVITY	CODE	ERGONOMIC SOLUTIONS	LOST WORK- DAY MSDs	TOTAL MSDs	SUBRCES	
Food Packing	20	Implemented full program on packing line, including job task analysis, employee involve- ment in identifying problems and solutions, worker training, and medical management. Job analysis resulted in 56 pro- posals for changes in equip- ment and work environment, half of which were imple- mented in six months.		In 1976, prior to implementing the program, there were 51 hand MSDs identified among 200 packing work- ers. Hand MSDs were eliminated by 1980, four years after program im- plementation. Other upper extremity ill- nesses de- clined by about 47% in this same time period.	Luopajarvi <i>et al.</i> (1982) (Ex. 26–1042); Luopajarvi <i>et al.</i> (Undated) (Ex. 26–1090).	
Meatpacker	2011	Training efforts included aware- ness training of corporate and plant managers and technical training of safety and medical personnel. Ergonomic task forces were established at indi- vidual plants to identify prob- lem jobs and implement expo- sure controls. Controls included use of anti-fatigue mats and manual handling assists such as conveyors and trucks. Job rotation and cross-training of rotated workers was also em- ployed.	Not Reported.	Cumulative trau- ma injuries re- duced from four in one month to none reported dur- ing a 6-month period.	McCasland (1992) (Ex. 26–1043).	
Meatpacker-pork deboning	2011	Introduction of automated system for deboning/skinning and a pneumatic lifter to automate hanging of large sausage cas- ings onto processing racks.	Lost time due to injury dropped from 30% of total work hours to less than 2%.	CTDs have de- clined from 84 cases to 9 cases over a 6-year period.	Murphy (1992) (Ex. 26–1103).	

JOB TITLE OR	SIC	ERGONOMIC SOLUTIONS	REPORTED R INJURY	SOURCES		
ACTIVITY	CODE	CODE		TOTAL MSDs	COORCEO	
Meatpacker	2011	Implementation of an ergonomics program, including engineering controls, work hardening pro- gram, training, and medical management.	Not Reported.	CTDs decreased from 47.8 per 100 workers (1987) to 17.2/ 100 workers (1990) and 17.7/100 workers (1991).	OSHA Site Visit, Case Study No. 2 (26– 1175).	
Meat preparation	2011	Introduction of engineering con- trols: redesigned workstation by sloping the work surface to- ward the meatcutter; intro- duced rotary cutter and single hooks.	Not Reported.	80% reduction in musculo- skeletal inju- ries in the first year.	Oxenburgh (1994) (Ex. 26–1041), Case 45.	
Poultry proc- essing	2015	Implementation of an ergonomics program, including redesign of processing lines, use of rubber- matted stools and platforms of varying heights to eliminate awkward reaches, worker train- ing, and job reassignment for injured workers.	Not Reported.	Decline in upper-extrem- ity and neck/ shoulder inju- ries from about 32 per month to 0.	Farr (1991) (Ex. 26–1044).	
Poultry proc- essing	2015	Introduction of workstation anal- ysis and redesign, including al- tering heights of products, pro- viding workstands, and install- ing tank tilters to reduce man- ual handling. Program also in- cluded worker training and de- velopment of an integrated medical management/surveil- lance-analysis system.	Not Reported.	Carpal tunnel in- cidence rates decreased from 7.8 per 200,000 hours to between 2.4 and 3.7 per 200,000 hours. Back injury rates declined from 4.4 per 200,000 hours to 3.0 per 200,000 hours.	Stuart-Buttle (1994) (Ex. 26–1045).	
Poultry proc- essing	2015	Introduction of engineering con- trols: tool/handle redesign; work practice controls; adminis- trative controls.	Not Reported.	Recordable inju- ries and ill- nesses de- creased from 10–14/100 workers (1988–89) to 7/100 workers (1991).	OSHA Site Visit, Case Study No. 1 (Ex. 26– 1174).	

Appendix VI–B.—Summary of Case Studies Demonstrating Effectiveness of Ergonomic Programs/Interventions— Continued

Appendix VI–B.—Summary of Case Studies Demonstrating Effectiveness of Ergonomic Programs/Interventions—
Continued

JOB TITLE OR	SIC			EDUCTION IN RATES	SOURCES
ACTIVITY	CODE	ERGONOMIC SOLUTIONS	LOST WORK- DAY MSDs	TOTAL MSDs	SUURCES
Ice cream manu- facture, various jobs	2024	Performed job hazard analysis, implemented several controls including use of non-skid ele- vating platforms for shorter workers; modified workspace layout to permit workers to move without being hindered; replaced sharp edges of equip- ment with sloping angles or padding; replace hygienic thin- filmed gloves with warm, flexi- ble gloves; modified way em- ployees performed lifting and carrying tasks.	In 1985, before implementing the program, there were 4 compensation claims and ab- senteeism equalled 10% of the number of shifts worked. In 1897, there were no com- pensation claims and ab- senteeism was reduced to 4% of shifts worked.		Elie (OH&S Canada, Vol. 4, No. 7) (Ex. 26–1100).
Cattle feed proc- essing oper- ation	2048	Provided a forklift and a bobcat to eliminate manual lifting and relocated the feed mixer in order to install chutes and au- gers to permit mechanical load- ing of feed. Installed bulk stor- age containers so that addi- tives could be gravity-fed to the mixer. Constructed a platform under the auger equal in height to the truck platform, which al- lowed feed bags to be filled without manual lifting. Program also included providing lifting and handling training to work- ers.	Not Reported.	The company eliminated manual han- dling injuries.	Teleki (1995) (Ex. 26–1046).
Bakery	205	Engineering controls: workstation redesign, tool modifications; improved work practices; for- mation of labor-management CTD committee.	Absenteeism re- lated to carpal tunnel syn- drome de- creased from 731 lost work days (1987) to 8 lost work days (Jan.– Aug., 1991).	Carpal tunnel cases de- creased from 34 (1987) to 13 (1990).	Robinson (1993) (Ex. 26–1102).
Packaging sugar cubes	206	Cubes were packed tightly using a hand tool that required work- er to exert considerable pres- sure on a sharp corner edge. Company changes marketing strategy that permitted cubes to be packed loosely, avoiding use of excessive hand force.	Considerable re- duction in sickness ab- sence and workers com- pensation claims.	Serious strain in- juries to hands was "virtually" eliminated.	Oxenburgh (1994) (Ex. 26–1041), Case 41.

Appendix VI–B.—Summary of Case Studies Demonstrating Effectiveness of Ergonomic Programs/Interventions—
Continued

JOB TITLE OR	SIC		REPORTED REDUCTION IN INJURY RATES		00110050
ACTIVITY	CODE	ERGONOMIC SOLUTIONS	LOST WORK- DAY MSDs	TOTAL MSDs	SOURCES
Mattress manu- facturer, mate- rial handling	2515	Introduction of hand trucks and lift systems to aid in manual handling. Job hazard analysis involving the employees in identification of problem areas and solutions to problems.	53.5% reduction in workers compensation reports in one year (1991).	Not Reported.	Bedtimes (1992) (Ex. 26–1047).
Mattress manu- facturer, mate- rial handling	2515	Job hazard analysis of all job functions to resolve ergonomic problems. Modified workstations, tools, and manu- facturing procedures. Modified equipment to reduce need to lift items above shoulder height or below knee level.	Lost time re- duced ¼ to ⅓ in 3 years.	Not Reported.	Bedtimes (1992) (Ex. 26–1047).
Mattress manu- facturer, ware- housing	2515	Added conveyor, increased fork truck use, reduced stacking heights, and revised handling procedures. Production proc- ess changed to eliminate mate- rial handling and loading onto truck.	Not Reported.	Decreased inju- ries from 9 to 1 in one year.	Marcotte (un- dated) (Ex. 26–1048).
Office furniture manufacturing, various jobs	252	Introduction of a plant ergonomics program employing engineering controls, work practice controls, administrative controls, medical management, and education and training.	Restricted work- days de- creased from 301/100 em- ployees to 221/100 em- ployees.	Decreased rate of MSDs from 21/100 em- ployees (1989) to 19/ 100 employ- ees (1991– 1992).	Robinson (1993) (Ex. 26–1102).
Office furniture manufacturing, various jobs	252	Installed scissor lifts to aid in packaging file cabinets of dif- ferent sizes. Small-assembly workstations were altered to eliminate twisting and bending during lifting.	Not Reported.	Back injuries have been cut by 50 percent.	LaBar (1991) (Ex. 26–1078).
Pulp and paper mill workers	2611 & 2621	 Conducted training sessions covering CTD issues and hazardous postures at the workplace. Job analysis included interviews of employees. Program included strengthening exercises and fitness initiatives. The following engineering controls were implemented: Reduced the number of wires per bale to reduce weight, Use of padded bolt cutter handles, Provided better lifting devices. 	Not Reported.	In a six-month follow-up to the interven- tions, the CTD rate had been diminished to zero and there were no wrist and elbow problems.	"Avenor's fitness a warm-up to ergonomics." CTD News (1996) (Ex. 26–1050).

Appendix VI–B.—Summary of Case Studies Demonstrating Effectiveness of Ergonomic Programs/Interventions—
Continued

JOB TITLE OR	R SIC CODE		-	EDUCTION IN RATES	COURCES
ACTIVITY		ERGONOMIC SOLUTIONS	LOST WORK- DAY MSDs	TOTAL MSDs	SOURCES
Printing, glue ma- chine operators	27	Installed partial mechanical aid for off loading of cartons.	Not Reported.	No injuries re- ported in 2 yrs since changes.	Shinnick (1985) (Ex. 26–1049).
Book binding op- erator	278	Introduced industrial load leveler (a spring loaded table) for load- ing/unloading pockets, binders, stitchers, and off-line mailers.	Lost workdays fell from 413 to 112.	Not Reported.	Ferris (1992) (Ex. 26–1051).
Organic chemical manufacture, manual han- dling	283	Analysis of injury data, observa- tion of material handling tasks. Installed materials handling equipment, automated con- tainer-packaging and inspec- tion equipment. Reduced weight of bags and drums. Worker training program.	Severe back in- juries resulting in lost work- days were eliminated (1979–1989).	62% reduction in the incidence of total over- exertion back injuries.	Ridyard (1990) (Ex. 26–1052).
Paint manufac- turing, manual handling	2851	Installation of material handling equipment. Medical manage- ment of injuries.	From 1990– 1993, lost time injury rate de- creased by approximately 63%.	Total OSHA recordables reduced by 40% from 1990–1993.	Akzo Coatings, Inc., Louisville, KY. cor- respondence with OSHA (1994) (Ex. 26–1054).
Oil refinery, han- dling hoses and valves, manual han- dling	2911	Added platforms that make valve access easier, added exten- sions to valve stems to elimi- nate bending to turn valves, in- stalled hoists over work tables to eliminate lifting and bending, purchased adjustable height carts, upgraded lighting, and conducted back injury training.	Not Reported.	Injury rates dropped by 90%.	Bone (1993) (Ex. 26–1055).
Rubber hose manufacturing	3052	A new hand tool was designed (an air gun) that is counterbalanced to reduce the amount of weight supported. This tool also has better han- dles.	No lost time inci- dents from re- petitive trauma since the new tool was intro- duced.	Not Reported.	Oxenburgh (1994) (Ex. 26–1041), Case 7.

JOB TITLE OR	JOB TITLE OR SIC ACTIVITY CODE		REPORTED REDUCTION IN INJURY RATES		SOURCES
ACTIVITY			LOST WORK- DAY MSDs	TOTAL MSDs	SUURCES
Shoe/luggage manufacturing, various jobs	31	Instituted a comprehensive ergonomics program as part of a total quality management ini- tiative. Program included ele- ments of worker participation, medical management, job anal- ysis and control of exposures to risk factors, and employee education and training. Expo- sure controls included installa- tion of adjustable workstations; new jig fixtures to hold work pieces at proper angles; partial automation of processes; and use of anti-skid surfaces on tools, fixtures, and handles.	Reduced lost time upper ex- tremity and back disorders by 79%.		Rooney and Morency (1992) (Ex. 26–1056).
Shoe manufac- turer, various jobs	314	 Several programs implemented that included exercise and conditioning, stretching, and ergonomics awareness training. Conducted special training on ergonomics for industrial engineers and maintenance workers. Continuous flow manufacturing including group working, cross training, and job rotation was instituted. Engineering controls implemented included: Purchase of new adjustable chairs; Use of anti-fatigue mats for all employees whose jobs involved prolonged standing; The cast iron base on heavy equipment was cut off and refitted with an adjustable base; Electric or pneumatic foot pedals were used instead of non-adjustable mechanical ones; Prepackaged shoe laces were purchased to eliminate hand-tying repetition; and Sewing machines were tilted toward the worker to eliminate awkward posture. 	Not Reported.	Repetitive mo- tion injuries in two problem areas were re- duced from 70 percent to be- tween 25 and 30 percent of the total OSHA record- able incidents in three years.	"Red Wing Shoes' early warning sys- tem." CTD News (1995) (Ex. 26–1057).

Appendix VI–B.—Summary of Case Studies Demonstrating Effectiveness of Ergonomic Programs/Interventions—
Continued

JOB TITLE OR ACTIVITY	SIC CODE ERGONOMIC SOLUTIONS		REPORTED REDUCTION IN INJURY RATES		SOURCES
		LOST WORK- DAY MSDs	TOTAL MSDs		
Shoe manufac- ture, pneumatic press operator	314	Workstation design improvements included use of adjustable chairs and footrests, providing armrests, changing angle of the presses, providing parts bins to reduce extreme wrist flexion, and redesigning shoe ornaments so prongs were an- gled for easier insertion and pressing.		No injuries re- ported for 2 years since changes were implemented.	Wick (1987) (Ex. 26–1058).
Footwear assem- bly and fabrica- tion	3149	Extensive ergonomic training pro- gram.	Lost-time injuries dropped 67% in 2 years.	Total number of CTDs dropped by 62% in 2 years.	Holland (1991) (Ex. 26–1059).
Sewing and cut- ting operations	3199	Introduction of ergonomics pro- gram, including medical pro- gram to detect and treat CTDs early. Workplace modifications included use of adjustable workstations, footrests, and anti-fatigue mats; installing larger handles on hot irons to improve grip; installing prox- imity switches on presses; ad- justing glue stations to prevent awkward upper-extremity pos- tures; and automating some processes.	Not Reported.	CTD incidence fell from 14.6% in 1990 to 11% in 1992.	Nickasch (1994) (Ex. 26–1060).
Encapsulating automotive glass windows	3229	Ergonomics program and control measures, including installation of adjustable workstations, job rotation, and anti-fatigue mat- ting; medical management pro- gram and an employee training program.	Incidence of lost-work-day injuries de- clined from 8.6% to 0.2% in 2 years. Rate of lost workdays de- clined from 1,615/100 workers (1990) to 0.9/ 100 workers (1992).	Not Reported.	OSHA Site Visit, Case Study No. 12 (Ex. 26–1182).
Packagers	3231	Workplace improvements in- cluded: Reduced all material handling to less than 50 pounds; Purchased different sizes of gloves, cuffs, and sleeves to reduce additional stress and energy expenditure; Designed a device that allows employees to roll the glass onto the line instead of lifting it;	Not Reported.	Injury incidence rate dropped from 14 per 100 workers in 1987 to 3.3 in 1996. Reduced sever- ity and fre- quency of inju- ries.	"PPG learned to overcome ergo inno- cence." CTD News (1996) (Ex. 26–1061).

Appendix VI–B.—Summary of Case Studies Demonstrating Effectiveness of Ergonomic Programs/Interventions—
Continued

	SIC			EDUCTION IN RATES	COURCES
	CODE	ERGONOMIC SOLUTIONS	LOST WORK- DAY MSDs MSDs	SOURCES	
		Raised the racks to knuckle height to avoid bending while lifting the windshields; and Altered the racks to allow work- ers to step into them and load them from back to front in order to eliminate stressful forward reaches.			
Ceramic tile man- ufacturing, var- ious jobs	3253	Implementation of an ergonomics program including engineering controls (workstation redesign), job rotation, changes in work practices, and an ergonomic training program for employ- ees.	Lost-time injury rate for repet- itive motion in- juries de- creased from 1.6 in 1988/ 1989 to 0 in 1993.	Not Reported.	Stuart-Buttle (1994) (Ex. 26–1045).
Fiber-cement board manufac- ture, manual handling	3272	Install on-loader at from of con- veyor to permit workers to load boards at their own pace. Auto- mate process for separating boards and transferring them to the on-loader. Automate stack- ing of final product.	Eliminated lost- time MSDs in 2 years after improvements were made.	Not Reported.	Oxenburgh (1994) (Ex. 26–1041), Case 11.
Metal castings, unpacking op- eration	33	Frequent, excessive reach was required to unpack 15- to 18- pound casting from crates. Crates were modified by add- ing drop gates at each end of the crates and installing a scis- sor lift to lift crates. In addition, changes were made in the way the castings were stacked in the crates to permit the work- ers' arms to remain close to the body while unpacking.	Not Reported.	Eliminated back injuries asso- ciated with this operation.	Oxenburgh (1994) (Ex. 26–1041), Case 34.
Palletizing oper- ation	33	Scissor lift tables with turntable tops were installed alongside each packing station.	Not Reported.	Five out of six back injuries were elimi- nated.	Benson, (1987) (Ex. 26–1062).
Aluminum manu- facturer, mate- rials handling	3350	Establishment of an ergonomics program, including of introduc- tion lift tables, cranes, and me- chanical assists in overhead lifting, rearrangement of work to allow use of cranes in lifting.	Not Reported.	Reduced over- exertion inju- ries of the back by 40% to 60%.	Mandelker (1993) (Ex. 26–1063).
De-burring and finishing cast metal parts	34	Parts were held still by hand dur- ing finishing operations. Work bench was replaced by a pot- ter's wheel to hold the part and rotate it as necessary. Fin- ishing tools were redesigned.	Not Reported.	Upper-extremity disorders were eliminated.	Oxenburgh (1994) (Ex. 26–1041), Case 43.

Appendix VI–B.—Summary of Case Studies Demonstrating Effectiveness of Ergonomic Programs/Interventions—
Continued

JOB TITLE OR ACTIVITY	SIC		REPORTED REDUCTION IN INJURY RATES	SOUDOES	
	CODE	ERGONOMIC SOLUTIONS	LOST WORK- DAY MSDs	TOTAL MSDs	SOURCES
Welding	34	Manual welding of a 5-meter weld required welder to work in a prolonged static posture. This process was replaced by a semi-automatic powder weld- ing process, permitting welder to work from a standing posi- tion.	Not Reported.	All knee, neck, and shoulder injuries from this operation have been eliminated.	Oxenburgh (1994) (Ex. 26–1041), Case 33.
Materials han- dling, hardware manufacture	3411	Use of adjustable lift tables/trans- porters completely eliminated manual lifting from the job.	Not Reported.	Back injuries re- duced by 90%.	"Put ergonomics to practical use." Material Handling Engi- neering (1988) (Ex. 26–1064).
Packager	3452	Packaging area was redesigned; raised the level at which boxes are lifted, installed semi-auto- matic sealing machines and adjustable chairs, and elimi- nated loading of pallets; train- ing introduced.	Nearly a five-fold decrease in musculo- skeletal inju- ries based on days lost. (equivalent to 5% of the de- partment's total wage costs).	Not Reported.	Oxenburgh (1994) (Ex. 26–1041), Case 10.
Manufacturing automotive ca- bles	3496	Introduction of ergonomics pro- gram utilizing engineering con- trols, work practice training, and medical management.	Lost workday cases de- creased from 48 (1991) to 27 (1993). Number of lost workdays de- creased from 1,287 days (1991) to 275 days (1993).	Decreased ill- nesses from 47 (1991) to 17 (1993).	OSHA Site Visit, Case Study No. 11 (Ex. 26–1181).
Steel furniture manufacturing, various jobs	3499	 Employee involvement in identifying hazards and developing interventions. Engineering approaches included the following: An enclosed shotblaster machine has been used to automate polishing of the steel. An automatic washing system has been provided. Lighting placement and brightness have been improved to reduce the awkward posture required to inspect and brush the products. Many of the jigs were improved to be adjustable. 	Lost days from carpal tunnel syndrome, back strain and other CTDs dropped to zero in 1996, down from 176 lost workdays in 1991.	Not Reported.	"Charleston Forge welds homemade approach." CTD News (1996) (Ex. 26–1065).

JOB TITLE OR	SIC		REPORTED REDUCTION IN INJURY RATES		50112050
ACTIVITY	CODE	ERGONOMIC SOLUTIONS	LOST WORK- DAY MSDs MSDs	SOURCES	
		And other engineering con- trols.			
Farm equipment manufacture, assembly and materials han- dling	3523	 Initiated an eight-hour engineer ergonomics training program. Appointed ergonomics coordina- tors in all U.S. and Canadian factories, foundries and dis- tribution centers chosen from the industrial engineering and safety departments. Conducted training through at- tending professional courses and conferences, memberships in professional organizations, subscriptions to ergonomics publications and tracking the latest ergonomics research. Conducted ergonomic review of new office furniture purchases. Conducted VDT ergonomics awareness training for video display operators. Engineering Controls included: Limiting manual lifting to 40 pounds or less; Redesigning the assembling operations so that assem- blers worked in an upright position; Altered hand tools for better fit; and Installed hoists and lift ta- bles. 	83 percent re- duction of back injuries that resulted in lost time.	Not Reported.	"An ergo proc- ess that runs like a Deere." CTD News (1995) (Ex. 26–1101).
Welding, vehicle manufacture	3531	Ergonomic training program im- plemented, seat height adjust- ments installed, and work sta- tion height adjusted.	Not Reported.	Back injury rate went down by 27%.	"Caterpilar, Inc." Welding Jour- nal (1992) (Ex. 26–1066)
Chain saw as- sembly	3546	Introduction of new tools and modified production methods, and employee training.	The sick-leave rate de- creased from 17.0 to 13.7 on an average annual basis.	Not Reported.	Parenmark <i>et al.</i> (1993) (Ex. 26–1067).

JOB TITLE OR	SIC	ERGONOMIC SOLUTIONS	REPORTED REDUCTION IN INJURY RATES		SOURCES
ACTIVITY	CODE	ERGONOMIC SOLUTIONS	LOST WORK- DAY MSDs	TOTAL MSDs	SUGREES
Computer manu- facturer	3571	 The company engaged in several training and education initiatives, including: Mandated ergonomics training classes for high risk groups; Created and distributed a 16-page ergonomics brochure; and Created an "ERGO Hotline" to schedule ergonomics evaluations, report problems, and seek information; Exposure control approaches included: Limiting manual lifting to 40 pounds or less; educated the employees via a brief program on the basic ergonomics fundamentals; Purchased new office sitstand workstations; Adjusted the workstation surface height to accommodate each worker; and Attached a wider, adjustable keyboard and mouse platform to the standard desk. 	Not Reported.	 41 percent drop in report- able upper limb disorders from 1994 to 1995 which addressed about 70 per- cent of the company's upper-limb re- portable inju- ries. Further 50 percent de- crease in re- portable CTD cases from 1995 to 1996. Reportable cases of CTDs de- creased to 25 through No- vember of 1996 com- pared to 70 cases in 1994. 	"Silicon Graph- ics melds high- and low- tech." CTD News (1997) (Ex. 26–1068)
Computer main- frame assem- bly	3571	 Training had been provided for proper lifting techniques, general safety and use of special tools. Extensive office workstation ergonomics training was provided. Engineering controls included: Providing new workbenches to accommodate workers' shorter reaches; Adding roller-ball conveyor belts and lifting devices were added to raise the units onto the conveyor belt; Replacing pneumatic drivers with lighter electric units which had much less vibration and weighed about one pound; Installing lift platforms that would raise the cabinets and 3 feet off the floor; Providing seated and standing workstations so one employee could build the entire cabinet instead of working on an assembly line in order to reduce the static fatigue; and 	There are no lost days due to CTDs in the office work- place.	CTD related in- juries were eliminated in production.	"AT&T uses cost-conscious program to fight CTDs." CTD News (1995) (Ex. 26–1069).

JOB TITLE OR	SIC	ERGONOMIC SOLUTIONS		REDUCTION IN 7 RATES	SOURCES
ACTIVITY	CODE	ERGONOMIC SOLUTIONS	LOST WORK- DAY MSDs	TOTAL MSDs	SOOKCES
		• Modifying scissor lifts to rise up to 4 feet off the floor.			
Copying machine control system assembly	3579	Assembly of the systems was performed on a workbench and required frequent lifting and turning of the part. The bench was replaced by an adjustable stand designed to take the weight of the part being as- sembled.	Not Reported.	MSD rate de- clined by 50% in the first year. In the second year, the MSD rate declined to one-third.	Oxenburgh (1994) (Ex. 26–1041), Case 37.
Hand tool oper- ation, tele-com- munications manufacturing	36	Safety and health committee im- plemented program that in- cluded creation of task force, worker training, improvements in workstation design and tool- ing, and medical management of workers on restricted duty.		Plant-wide inci- dence of re- petitive trauma disorders was 2.2 cases per 200,000 work hours, re- duced to 0.53 cases per 200,000 workhours in 1 year after pro- gram imple- mentation.	McKenzie <i>et al.</i> (1985) (Ex. 26–1070).
Electronics manu- facture	36	Controls: workstation redesign and job rotation.	Not Reported.	CTDs reduced by 46% in one year.	Robinson (1993) (Ex. 26–1102).
Electrical equip- ment manufac- ture, press op- erator	36	Automated handling and grinding of resistance elements. Elimi- nated possibility for hazardous exposures.	Not Reported.	Eliminated MSDs.	Oxenburgh (1994) (Ex. 26–1041), Case 16.
Press operator, small electronic parts manufac- ture	36	Press operation caused exces- sive wrist flexion and palm compression. The press was modified by adding switches that either eliminated hand contact or only involved contact with parts of the hand that do not have nerves close to the skin surface.	Not Reported.	29% reduction in musculo- skeletal injury incidence.	Oxenburgh (1994) (Ex. 26–1041), Case 42.
Lamp manufac- turing, mate- rials handling	3641	Added a vacuum hoist, reduced equipment height, reduced box size and weight, and intro- duced a back awareness pro- gram for employees.	Not Reported.	Eliminated back and upper ex- tremity dis- orders in the last four years.	Carreau and Bessett (1991) (Ex. 26–1071).

Appendix VI–B.—Summary of Case Studies Demonstrating Effectiveness of Ergonomic Programs/Interventions—
Continued

JOB TITLE OR	SIC		REPORTED REDUCTION IN INJURY RATES		SOURCES
ACTIVITY	CODE	ERGONOMIC SOLUTIONS	LOST WORK- DAY MSDs	TOTAL MSDs	SOURCES
Telephone sys- tems assembly	3661	Implemented an ergonomics pro- gram for the assembly line. Elements included an em- ployee awareness program, disorder treatment protocols, job task analyses, job redesign, and cost savings analysis.	Lost-time repet- itive strain in- juries dropped from 20 to 4 over 1.5 years.		Darcangelo (1989) (Ex. 26–1072).
Telecommuni- cations equip- ment assembly	3661	Introduced a training program, job hazard analysis, and an en- gineering program to abate ergonomic hazards. Medical management of injured em- ployees on restricted jobs.		Rate of repet- itive trauma disorders dropped from 1.1 per 100,000 hours to 0.26 per 100,000 hours in 1 year.	Pope (1987) (Ex. 26–1073).
Telecommuni- cations equip- ment assembly	3661	Workstation redesign (adjustable tables, illumination), ergonomically designed chairs, and tool redesign.	Musculoskeletal injury sick leave in 1978=5.0, in 1982=2.9.	Not Reported.	Westgaard and Aaras (1984) (Ex. 26–1026).
Electronics as- sembly	367	Job rotation, new assembly line procedures, and ergonomic line balancing.	Not Reported.	No new cases of cumulative trauma were reported.	Townes and Imrhan (1991) (Ex. 26–1074).
Electronics manu- facturing, var- ious jobs	3674	Redesigned workstations; intro- duced powered-screwdrivers; job rotation.	Not Reported.	Reduced injuries (not quan- tified).	Burri and Helander (un- dated) (Ex. 26–1075).
Vehicle seat as- sembly	371	 Ergonomics training was provided. Engineering controls included: Redesigning seat covers in order to decrease the number of fasteners by more than 50 percent; Provided a compression tool to clamp the foam padding to the seat; Installed adjustable workstations; Provide electric torque guns. In addition, a program of job rotation was introduced. 		Tendinitis cases fell by 93% and carpal tunnel cases fell by 96 per- cent in the year following program im- plementation.	"Problem-solving by committee at General Seating." CTD News (1995) (Ex. 26–1076).
Unpacking auto parts	371	A plywood sheet end board had to be removed to unpack crates, requiring excessive force and awkward postures. Plywood sheets were modified to reduce their weight and per- mit them to slide more easily in the grooves.	Not Reported.	Back and shoul- der injuries associated with this oper- ation were eliminated.	Oxenburgh (1994) (Ex. 26–1041), Case 38.

JOB TITLE OR	SIC			EDUCTION IN RATES	SOURCES
ACTIVITY	CODE	ERGONOMIC SOLUTIONS	LOST WORK- DAY MSDs	TOTAL MSDs	
Motor vehicle as- sembly, various jobs	371	Introduction of an ergonomics program, including engineering controls, work practice controls, job rotation/job enlargement, medical management, edu- cation, and training. Controls implemented included counterbalanced tools, lift ta- bles, and workstation redesign to prevent awkward postures and excessive reaches.	Lost-time work- day rate de- creased 65%, and the lost- time case rate decreased 48%.	Over a 3 year period, the in- jury and ill- ness rate de- creased 11% and the sever- ity rate de- creased 39%.	OSHA Site Visit, Case Study No. 10 (Ex. 26–1180).
Truck manufac- turing, various jobs	3711	Introduction of company ergonomics program in 1990. Engineering controls: substituted machine riveting for manual riv- eting, introduced raised work heights, and installed lifting de- vices. Introduction of job rota- tion for 85% of the workforce.	 Lost-time injuries fell from 80 to 28 in 2 years. Lost workdays fell from 1,402 to 193. 	CTD cases fell from 105 to 54 in 2 years.	Mandelker (1993) (Ex. 26–1063).
Auto assembly	3711	Introduced variable height car conveyer belt, articulating arms to move large parts, like dash- boards, into place. Also rede- signed tools.	Not Reported.	50% decline in ergonomic re- lated injuries in the first year. 35% de- cline in sec- ond and third years.	LaBar (1992) (Ex. 26–1053).
Auto assembly line worker	3711	28 projects were redesigned to change specific jobs, making them ergonomically less trou- blesome.	Reduced from 3,134 lost days per year to 1,355 lost days per year after project completion.	Not Reported.	Brandon (1992).
Auto body as- sembly, fixing side mouldings to body	3711	Replaced pneumatic nut runner with a lighter model. Used a stepped ramp that allowed workers to select an appro- priate position relative to the work piece.	Not Reported.	Upper-body MSDs were eliminated.	Oxenburgh (1994) (Ex. 26–1041), Case 50.
Spot welding onto auto frame	3711	Fixed a large-diameter circular handle to the welding frame, which allowed the frame to be moved into any position while keeping the wrist in a straight posture.	Not Reported.	Wrist injuries were elimi- nated.	Oxenburgh (1994) (Ex. 26–1041), Case 51.
Spray painting auto bodies	3711	Lengthened spray gun trigger to increase gun's grip diameter and allow the trigger to be op- erated with three fingers.	Not Reported.	Cases of hand tendinitis were eliminated.	Oxenburgh (1994) (Ex. 26–1041), Case 52.

JOB TITLE OR	SIC		REPORTED REDUCTION IN INJURY RATES		SOURCES
ACTIVITY	CODE	ERGONOMIC SOLUTIONS	LOST WORK- DAY MSDs	TOTAL MSDs	SUURCES
Auto instrument panel assem- bly, manual handling	3714	Installed a hoist system to re- move panels from conveyor and transport them to shipping containers.	Lost-time back injuries asso- ciated with this operation were elimi- nated.	Not Reported.	Oxenburgh (1994) (Ex. 26–1041), Case 40.
Pneumatic screw feeder oper- ation, auto in- strument panel assembly	3714	Installed a counter-balanced ar- ticulated arm to reduce the weight of the tool.	Not Reported.	Upper-body MSDs were eliminated.	Oxenburgh (1994) (Ex. 26–1041), Case 46.
Computer oper- ator	3714	 The company instituted a biannual training program to emphasize good lifting and pushing techniques as well as good posture. Also instituted a stretching exercise program and encouraged the CAD operators to take frequent short breaks. Engineering controls included: Purchased 27 back cushions, 71 lumbar supports in three different sizes, 24 keyboard/mouse rests, and 12 document holders in the past five years; Provided adjustable chairs; and Provided foot rests for shorter workers. 	Saved 20,000 hours lost time per year since eliminating CTD-related complaints.	Not Reported.	"Communication drives process at Siemens." CTD News, (1997) (Ex. 26–1077).
Manufacturing of electronic com- ponents, var- ious jobs	3714	Introduction of an in-plant ergonomics program, engineer- ing controls including hand tool and workstation redesign, and lift devices. Job rotation and other administrative controls, work practice controls, medical management, and training also implemented.	Decrease of 50% from 116 lost-time days/ 100 workers (1990) to 58/ 100 workers (1991) for MSDS. Addi- tional 50% de- crease in 1992 to 29 lost-time days/ 100 workers.	The incidence rate of ergo- nomic dis- orders de- creased by 67% from 37/ 100 workers (1990) to 12/ 100 workers (1992).	OSHA Site Visit, Case Study No. 8 (Ex. 26– 1178).
Automotive en- gine assembly	3714	A hoist was replaced by a con- veyer belt set at waist height and part of the assembly proc- ess was automated.	70 days lost time and over 1,000 days on restricted duty were reduced to no lost days and no per- sonnel on re- stricted duties.	Not Reported.	Oxenburgh (1994) (Ex. 26–1041), Case 2.

JOB TITLE OR	SIC	ERGONOMIC SOLUTIONS		EDUCTION IN RATES	SOURCES
ACTIVITY	CODE		LOST WORK- DAY MSDs	TOTAL MSDs	SOURCES
Small parts as- sembly ma- chine operation	3714	Jammed machine required oper- ator to climb a bar ladder while carrying a heavy load. A cor- rectly designed ladder and cat- walk were installed along with a chute to dispose of damaged parts without the need for car- rying them.	Not Reported.	Foot and ankle MSDs associ- ated with the operation were elimi- nated.	Oxenburgh (1994) (Ex. 26–1041), Case 47.
Automotive air conditioner manufacture, material han- dling	3714	Installed overhead conveyor belt that moves the condenser cores through the various pro- cedures, minimizing manual handling. Also installed box til- ers to assist in packaging and scissor lift for stacking.	Prior to program, plant aver- aged 50 lost- time injuries per year, many of those back injuries. After program implementa- tion, 2 back injuries have been recorded over a 4-year period.		LaBar (1991) (Ex. 26–1078)
Auto instrument panel sub- assembly	3714	Spring clips were pushed into po- sition using a hand tool that re- quired excessive force to oper- ate. New tool was designed to reduce force and awkward po- sitioning of the hand and wrist.	Not Reported.	Wrist and hand injuries were eliminated.	Oxenburgh (1994) (Ex. 26–1041), Case 49.
Trimming mould- ings with hand cutter	3714	Hand cutters were replaced with automated or air-powered cut- ters.	Not Reported.	Hand and wrist injuries asso- ciated with this operation were elimi- nated.	Oxenburgh (1994) (Ex. 26–1041), Case 54.
Manufacture of jet aircraft en- gine parts, var- ious jobs	372	Implementation of ergonomics program, including engineering control measures, work prac- tice controls, medical manage- ment, education, and training. Controls implemented included redesigning workstations to provide employees with more room to perform tasks, adding anti-fatigue mats and adjust- able footrests, removed or pad- ded tables and shelves to re-	Not Reported.	Decrease in car- pal tunnel syn- drome cases from 26 in 1988, 11 of which required surgery, to 1 case in 1992 which did not require sur- gery.	OSHA Site Visit, Case Study No. 9 (Ex. 26– 1179).

duce contact stress, and in-

pads onto grinding wheels.

vibration-absorbing

stalled

Appendix VI–B.—Summary of Case Studies Demonstrating Effectiveness of Ergonomic Programs/Interventions—
Continued

JOB TITLE OR	SIC	ERGONOMIC SOLUTIONS		EDUCTION IN RATES	SOURCES
ACTIVITY	CODE	ERGONOMIC SOLUTIONS	LOST WORK- DAY MSDs	TOTAL MSDs	SOURCES
Shipbuilder	3731	 Initiated training classes covering the nature of CTDs, anthro- pometry, work physiology, back and wrist anatomy and proper work techniques, In-depth train- ing course covered tool selec- tion, work habits, alternating trigger fingers and hands. Workers participated in evalu- ating and developing interven- tions for the welding depart- ment, and selecting pistol grip and in-line based tools so as to keep the wrists in a neutral posture. Installed scaffolding at the right height and distance from the work, and used ladders or in- stalled scaffolding to higher po- sitions for the work above 	Decreased to only 6 lost- time ergonomics wrist injuries through No- vember 1996, since training completed in June 1995. Eliminated lost time back inju- ries since July 1995.	Eliminated wrist injury in the welding de- partment until March 1996. Reduced ergonomics case rates about 30 per- cent during 1996.	"Training a 'limbsaver' at Newport News." CTD News (1997) (Ex. 26–1079).
Motorcycle manu- facturing, flywheel milling operations	3751	shoulder height. Introduction of lighter flywheel castings and an overhead lift; introduction of a customized deburring machine eliminating vibration exposures; introduc- tion of a customized 40-ton press eliminating the use of the brass hammer.	MSDs involving lost or re- stricted work- days dropped from 27.6 per 100 workers in 1989 to 12.5 per 100 work- ers in 1993. The severity rate of MSDs dropped from 610 lost or re- stricted work- days per 100 workers in 1989 to 190 days in 1993.	Not Reported.	McGlothlin and Baron (1991) (Ex. 26–1080).
Assembly of pressure-sens- ing instruments	3823	Forceful turning actions were re- quired to fit an O-ring in place. Cordless screwdrivers were used with a custom attachment to bring wrists into stronger po- sition and allow hand to em- ploy a power grip.	Not Reported.	Wrist and arm MSDs were eliminated.	Oxenburgh (1994) (Ex. 26–1041), Case 44.
Medical needle manufacture, inspection sta- tion	384	Used task forces to identify jobs involving worker exposures to risk factors. Identified problems on quality control line and im- plemented design changes to the workstations.		Achieved 75% reduction in upper extrem- ity MSD cases.	Benden (1994) (Ex. 26–1081).

65971

JOB TITLE OR	SIC		REPORTED REDUCTION IN INJURY RATES		0000000
ACTIVITY	CODE	ERGONOMIC SOLUTIONS	LOST WORK- DAY MSDs	TOTAL MSDs	SOURCES
Manufacture of suction can- isters used in surgical proce- dures	3841	Introduction of an ergonomics program utilizing a medical management program, em- ployee training program, job ro- tation, and engineering con- trols. Controls implemented in- clude replacing old wooden supply stations with ergonomically designed sta- tions, and automating various processes.	Not Reported.	Decrease in the ergonomic in- jury rate from 5.2/100 work- ers (1989) to 2.8/100 work- ers (1993).	OSHA Site Visit No. 16 (Ex. 26–1183).
Manual handling of bulk paper	386	Two operators manually lifted large wads of paper from a trolley. Manual lifting was elimi- nated by installing a scissor lift. In addition, the trolley's runners were replaced by roller bear- ings that enabled the paper to be loaded onto the scissor lift without manual lifting.	Not Reported.	There were 18 back injuries in one year prior to imple- menting changes. There have been no back injuries in the 3 years since modifications were made.	Oxenburgh (1994) (Ex. 26–1041), Case 36.
Manufacturing board games, inspection and packing	3944	Job analysis and problem solving involving employees to rede- sign packing workstations. De- sign changes included raising the height of conveyors, slow- ing conveyor speed (no effect on throughput), placing roller conveyors on an incline to fa- cilitate carton removal, and changes in work procedures.		Eliminated all cumulative trauma injuries associated with job.	Cook and Mar- cotte (1990) (Ex. 26–1082).
Railroad repair- men	40	Introduced storage of tools and materials off the ground be- tween knee and shoulder height; devised winches to lift and handle heavy equipment; and redesigned work tables, dollies, and carts to more eas- ily handle train car parts.	Lost-work days reduced to zero for back injuries.	Low-back inju- ries reduced to zero.	McMahan (1991) (Ex. 26–1083).
VDT operator, package deliv- ery service	42	Introduced sit-stand workstations that permit workers to adjust workstation to meet specific needs.		Reduced MSD cases by half in 12 months.	Nerhood and Thompson (1994) (Ex. 26–1084).

JOB TITLE OR		REPORTED REDUCTION IN INJURY RATES		00110050	
ACTIVITY	CODE	ERGONOMIC SOLUTIONS	LOST WORK- DAY MSDs	TOTAL MSDs	SOURCES
Freight truck ter- minal oper- ations	4213	Established ergonomics program in esponse to rising number of back injuries. Program ele- ments include analysis of injury records to identify hazardous operations, extensive use of lifting and carrying devices, providing extra personnel to handle heavy or awkward freight, employee training, and medical management of injured workers.	There were 7 lost-time inju- ries in 1989, followed by 4 in 1990 and 5 in 1991.	Total number of MSD cases decline from 13 in 1989 to 7 in 1990.	OSHA Site Visit No. 5 (Ex. 26– 1177).
VDT operation, telecommuni- cations estab- lishment	481	Retrospective study of the im- pacts of an ergonomics pro- gram on 500 VDT operators. Program included job task analyses, workstation redesign, and worker education and training.		Number of upper extremity dis- orders over the 6 months prior to imple- mentation of the program was 52; this was reduced to 29 for the 6 months fol- lowing inter- vention.	Tadano (1990).
Materials han- dling, electrical utility	4911	 Redesigned equipment: Weight of the water coolers reduced from 10 lbs to 5 lbs. Rotating platform for transformers. Step and grab handles added to trucks. New shovel handle and new pry bars. Position of the kegs on trucks was lowered to minimize twisting of the back. 	Lost time injuries reduced to 0.42 per 100 employees in 1989.	Injuries due to getting in and out of trucks reduced from 9 to 0 in year following rede- sign. No inju- ries from lifting the water kegs since the changes.	"Foiling field in- juries with ergonomics." Electrical World (1990) (Ex. 26–1085).
Data entry oper- ator, gas and electric utility	4932	 Engineering controls: workstation design. Administrative controls implemented. 	Lost time due to work-related injuries de- creased from 1,008 hours/ month to 584 hours one year later.	Not Reported.	Couch (1990) (Ex. 26–1086).
Sewing machine operator	5137	Installed padded, swivel chairs with adjustable backs and im- proved materials handling methods. Also instituted an ex- ercise program.	Not Reported.	Incidence rate of tendinitis de- creased from 12% to less than 1% in some plants.	Hammond-Smith (1990) (Ex. 26–1087).

6	5	97	'3

JOB TITLE OR		REPORTED REDUCTION IN INJURY RATES		00110050	
ACTIVITY	CODE	ERGONOMIC SOLUTIONS	LOST WORK- DAY MSDs	TOTAL MSDs	SOURCES
Material handling, grocery dis- tribution center	514	Implemented comprehensive pro- gram that included hazard identification and job hazard analysis, medical management and reassignment of injured employees, worker training, and implementation of engi- neering and work practice con- trols. Controls included making minor modifications to some forklift equipment, replacing other equipment, and providing ergonomically designed workstations for data entry per- sonnel.	Number of MSD workers com- pensation claims decline from 14 in 1989 to 8 in 1991.	Not Reported.	OSHA Site Visit No. 4 (Ex. 26– 1176).
Restaurant work- er	5812	Reduced the amount of food served by the workers, and heavy porcelain crockery was replaced with plastic.	Not Reported.	Reported injuries decreased 40%.	Oxenbrugh (1994) (Ex. 26–1041), Case 17.
Pricer—clothing store	5932	Staples were reduced to one per tag and job rotation was intro- duced so that no one person stapled for more than 45 min- utes at a time.	Not Reported.	In 1994–1995, 23% of pricers had CTDs; 2 had bilateral carpal tunnel releases and were unable to return to work. In 1996–1997, 10% of pricers were affected, but all have returned to their jobs with- out surgery or impairment.	"ARC takes thrifty ap- proach to ergonomics." CTD News (1998) (Ex. 26–1089).
Data entry	6021	Adjusted workstations and light- ing.	Not Reported.	Reduced neck tension syn- drome from 54% to 16%.	Luopajarvi <i>et al.</i> (Undated) (Ex. 26–1090).
Nursing assist- ants, nursing home	805	Implemented program to deter- mine patient lifting tasks that were the most stressful; evalu- ate alternative devices for ac- ceptability among assistants; train assistants in use of de- vices; and modifying shower rooms and patient care tech- niques to facilitate patient han- dling. Used walking belts and mechanical hoists for lifting aids.	Decrease of 634 lost workdays/ 100 FTEs be- fore interven- tion to 317 lost workdays/ 100 FTEs post intervention.	Incidence for back injuries decreased from 83 to 47 per 200,000 work-hours.	Garg and Owen (undated) (Ex. 26–1093).

JOB TITLE OR	SIC ERGONOMIC SOLUTIONS	REPORTED REDUCTION IN INJURY RATES			
ACTIVITY	CODE	ERGONOMIC SOLUTIONS	LOST WORK- DAY MSDs	TOTAL MSDs	SOURCES
Nursing aides, nursing home	805	Committee of employees deter- mined the types of mechanical devices that were needed, in- stalled in 1993. Implemented employee training and modified duty programs.	Decrease in lost work days 38 in 1991 to 4 in 1994 (as of Nov), is large- ly attributed to the implemen- tation of a no lifting greater than 50 pounds policy.	Not Reported.	Comments to OSHA from Kennebec, (undated) (Ex. 26–1094).
Nurse, hospital	8062	Professional lifting team of 2 per- forms 95% of all patient lifts; nurses freed to do more nurs- ing activities.	Not Reported.	Back injuries re- duced 94% first year after teams were implemented.	Charney <i>et al.</i> (1991) (Ex. 26–1091).
Nursing and laun- dry workers, hospital	8062	 Worker education and training were provided. Employees were encouraged to take breaks. A regular maintenance program for equipment was initiated. New hand tools and lifting equipment were provided. Han- dles were installed onto tool carts. X-Ray cassettes were re- organized to avoid repetitive bending and back problems. 	Lost-time hours in nursing ward fell 83 percent in 4 years. Lost-time hours among laun- dry workers fell 83 percent in 2 years.	 Back injury rates in nursing wards fell 39 percent in 4 years. Back injury rates among laun- dry workers fell 71 percent in 2 years. 	"Giving health- care workers a helping, me- chanical hand." CTD News (1995) (Ex. 26–1092).
Nursing, hospital	8062	Ergonomic assessment of 14- room surgical suite, imple- mented changes in procedures for moving patients, maneu- vering carts and equipment, using gall bladder boards, walking on wet floors, and ac- cessing power outlets. Workers are periodically retrained in procedures to maintain aware- ness.	Not Reported.	Back injury rates reduced by 25% in 18 months since program was implemented.	Garb and Dockery (1995) (Ex. 26–1095).
Prescription filling using a sy- ringe, hospital	8062	A manual assist for syringe actu- ation was developed to reduce the thumb and pinch grasp forces required while using a standard syringe. The system, about the size of a hot dog bun, accommodates standard syringe sizes from 10 cc to 60 cc.	Not Reported.	Upper extremity CTD cases were reduced from six to one.	"Case study 60: Hospital phar- macy liquid IV prescription filling using a syringe." ErgoWeb Inc., 1998 (Ex. 26– 1096).
Hospital workers	8062	Patient Air Lift Systems intro- duced.	Not Reported.	Reduced injuries at second hospital by 94%.	Brigham (1994) (Ex. 26–1097).

JOB TITLE OR	SIC		REPORTED REDUCTION IN INJURY RATES		00110050
ACTIVITY CODE	CODE		LOST WORK- DAY MSDs	TOTAL MSDs	SOURCES
Nursing, hospital	8062	Redesigned work process: Me- chanical lifting equipment, slide boards, and patient transfer belts.	Lost-time injuries reduced to 49 (down 35%), with 426 lost days (a 57% decrease), and 1,851 re- stricted days (a 54% de- crease).	In 1994 total back injuries decreased to 85 (a 43% re- duction).	Hospital Em- ployee Health (1995) (Ex. 26–1098).
Government em- ployees	91	Introduction of program of ergo- nomic improvements, edu- cation, training, and physical fitness activities.	Not Reported.	1-year preva- lence of back pain fell from 65 to 53 per- cent.	Shi (1993) (Ex. 26–1099).

Appendix VI–B.—Summary of Case Studies Demonstrating Effectiveness of Ergonomic Programs/Interv	entions—
Continued	

VII. Significance of Risk

In this section of the preamble, OSHA conducts several analyses and presents data and information to demonstrate, first, that work-related musculoskeletal disorders (MSDs) constitute a material impairment of health or functional capacity under the Occupational Safety and Health Act (OSHAct or Act). This discussion demonstrates that MSDs are painful, often disabling injuries and illnesses that cause lost work time, require medical treatment, involve restricted work, and, all too often, result in surgical interventions.

The Agency then demonstrates the significance of the risk of incurring these material health impairments confronting workers in the industries and occupations covered by the scope of the proposed ergonomics standard. As OSHA's analysis shows, over a working lifetime, workers in these jobs face risks ranging roughly from 24 cases per 1,000 workers to 813 cases per 1,000 workers, risks that are clearly significant by any reasonable measure. Even on an annual rather than lifetime basis, many of the workers who would be covered by the proposed standard are at great risk: nursing aides and truck drivers, for example, can expect to suffer between 20 and 40 lost-workday musculoskeletal disorders for every 1,000 workers in every year that they work. Again, that risks of this magnitude are significant within the meaning of the Act is not disputable.

Sections A and B below thus demonstrate unequivocally that the first two tests OSHA must meet before it can regulate—that the hazard regulated by the standard constitutes material impairment of health or functional capacity and that the risk posed to workers covered by the standard is significant, as that term has been defined in OSHA case law—have been met.

A. Material Impairment

As part of OSHA's threshold determination of significant risk for standards issued under section 6(b)(5) of the Act, OSHA must determine whether exposure to the hazard in question results in "material impairment of health or functional capacity." 29 U.S.C. 655(b)(5). As discussed above in the Health Effects section, the risks posed by exposure to workplace (ergonomic) risk factors are serious and can result in musculoskeletal disorders (MSDs) that cause substantial impairment and permanent disability.

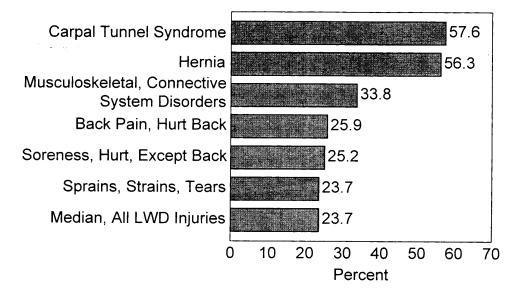
Musculoskeletal disorders represent a set of pathological conditions that impair the normal function of the soft tissue of the musculoskeletal system, such as tendons, muscles, cartilage, ligaments, and nerves. MSDs arise when musculoskeletal soft tissue is subjected to repeated physical stress, usually from repetitive movements, static postures, or continuous loading of tissue structures, which in turn causes gradually accumulating tissue damage. The physical stresses that can contribute to or cause MSDs are called "risk factors." The initial symptoms of MSDs may include fatigue, discomfort, and pain; as tissue damage worsens, other symptoms, such as weakness, numbness, or restricted movement, may also appear. Work-related MSDs occur when the risk factors that cause or contribute to musculoskeletal system pathology are associated with a person's job duties. The disorders represented by the term "MSDs" have been referred to by various other names, including "cumulative trauma disorders," "repetitive strain injury," and "occupational overuse syndrome." MSDs do not include musculoskeletal injuries that are clearly caused by accidents, such as a torn Achilles tendon that results from stepping in a hole. Instead, MSDs reflect tissue damage and functional loss that occurs over time from prolonged or frequent exposure to risk factors.

However, some MSDs, particularly those of the back, may appear to be related to acute exposure events although they are actually the result of prolonged exposure to risk factors that has caused gradual tissue deterioration that ultimately led to injury. In other words, although some work-related MSDs may appear to be caused by an acute event (such as a particular lift or movement), the likelihood is high, if such lifts or movements are a routine part of the worker's job, that what appears to be an injury of sudden onset is in fact one of gradual onset. Thus, injuries associated with acute exposure events cannot simply be ruled out as MSDs without determining whether exposure to workplace risk factors may in fact have contributed to the injury. Table VII– 1 lists some of the injuries and illnesses that comprise the group of disorders known as MSDs. Based on the evidence discussed in this and other sections of the preamble, as well as all other evidence gathered by OSHA and placed in the public docket of this rulemaking, OSHA has preliminarily concluded that the musculoskeletal disorders associated with workplace exposure to workplace risk factors constitute material impairments of both health and functional capacity. OSHA recognizes that these disorders are not life-threatening and that some of these disorders may be reversible, particularly if early intervention is provided. Nonetheless, evidence in the record shows that these disorders are debilitating (Brisson *et al.* 1989, Ex. 26– 47; Vingård *et al.* 1991, Ex. 26–44; Berg *et al.* 1988, Ex. 26– 46; Liss *et al.* 1992, Ex. 26–55; Webster and Snook 1994, Ex. 26–33; Binder and Hazleman 1983, Ex. 26–45; Boshuizen *et* *al.* 1990, Ex. 26–40; Blanc *et al.* 1996, Ex. 26–42; Liberty Mutual Research Center for Safety and Health, 1998, Ex. 26– 54). These disorders cause persistent and severe pain, lost worktime, reduction or loss of the worker's normal functional capacity both in work tasks and in other of life's major activities, loss of productivity, and significant medical expenses. Where preventive action or early medical intervention is not provided, these disorders can result in permanent damage to musculoskeletal tissues, causing such disabilities as the inability to use one's hands to perform even the minimal tasks of daily life (*e.g.*, lifting a child), permanent scarring, and arthritis.

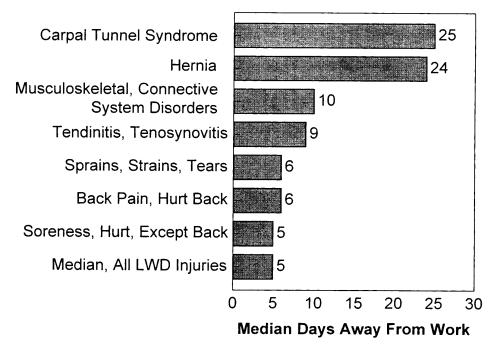
BILLING CODE 4510-26-P

Figure VII-1

Percent of Injuries With More Than 20 Lost Work Days



Median Days Away From Work for Each MSD Category



BILLING CODE 4510-26-C

The painful and debilitating nature of MSDs is illustrated by several letters from workers who have told the Secretary of Labor and OSHA that they have experienced severe pain, limited work capacity, lost work time, loss of income, and permanent impairment due to overexposure to workplace risk factors (Ex. 26-1263). In addition, these workers have said that the damage and pain have left many of them unable to perform other major life activities, such as walking, cooking, holding children, lifting or grasping objects, or writing (Ex. 26-1263). The pain referred to by these workers is not the normal muscle soreness associated with job breakin or conditioning, or temporary muscle strain due to doing new or unusual tasks. Instead, the pain is severe and persistent. Many employees must be placed on medication to alleviate or at least reduce the intensity of their pain. The pain of MSDs may also continue or may even manifest after the employee is removed from exposure at the end of the workshift (Ex. 26-1263).

Table VII-1.—Examples of Some Types of Musculoskeletal **Disorders That are Often Work-Related**

- -Tension-neck syndrome
- -Thoracic outlet syndrome
- -Shoulder tendinitis (rotator cuff, bicipital)
- -Epicondylitis (elbow)
- Carpal tunnel syndrome (hand-wrist)
- -Wrist tendinitis
- -Hypothenar hammer syndrome (hand) -Hand-arm vibration syndrome
- **Tenosynovitis**

65978

- de Quervain's tendinitis Trigger finger
- -White finger
- -Sciatica, low back pain
- -Knee bursitis (carpet layer's knee)

In addition, the pain usually increases if exposure to the ergonomic risk factors continues (Ex. 26-1263). OSHA believes that this type of severe and persistent pain, and the tissue damage underlying this pain, clearly constitutes a material impairment of health under the OSH Act.

Musculoskeletal disorders of most kinds are recognized as compensable under virtually all State workers' compensation plans, and these disorders imposed nearly \$20 billion in medical costs and industry payments on the U.S. economy in 1994 (see the Preliminary Economic Analysis section of this preamble). Under workers compensation, however, employees are reimbursed only where their work-related injury or disorder requires medical treatment and/or results in lost workdays. Moreover, payments for lost wages are not provided unless the employee's injury or disorder results in a certain number of lost workdays (the number varies across the States and ranges from one to seven days). According to evidence presented in the Preliminary Economic Analysis, a significant number of musculoskeletal disorder workers' compensation claims result in lost workdays. For example, according to a study by Webster and Snook (1994, Ex. 26-33) based on workers' compensation data from Liberty Mutual Insurance Company, the largest underwriter of workers' compensation insurance in the country, more than 45 percent of all low back pain cases involved indemnity payments for lost workdays. This study also indicated that, on average, more than 65 percent of the workers' compensation costs for musculoskeletal disorders represented indemnity payments for lost workdays. Overall, work-related low back pain accounts for 15 percent of all Liberty Mutual workers' compensation claims and 23 percent of their costs (Liberty Mutual Research Center for Safety and Health, 1998, Ex. 26-54).

Further evidence of the disabling nature of MSDs comes from the Bureau of Labor Statistics (BLS) data for 1996, which show that the median number of lost workdays (LWD) per recordable lost-time MSD is higher than the median across all lost workday injuries (see Figure VII-1). For example, the median number of lost workdays for cases classified by BLS as carpal tunnel syndrome, tendinitis or tenosynovitis, or musculoskeletal and connective tissue disorders, is 25, 9, and 10 days, respectively. More than onehalf of all carpal tunnel LWD cases and one-third of musculoskeletal and connective tissue disorder LWD cases result in more than 20 lost workdays, compared to less than one-fourth of all LWD injuries. Among workers who received compensation awards in 1994 for upper-extremity disorders, the average length of disability was 87 days, with 6.8 percent of the claims covering one-year or more of disability (Liberty Mutual Research Center for Safety and Health, 1998, Ex. 26-54).

Finally, several individual studies provide additional evidence demonstrating the disabling nature of MSDs. A study of female sewing machine operators showed an increased prevalence of disability among both retired and active workers compared to national rates of disability (Brisson et al., 1989, Ex. 26-47). Operators who had left their jobs had a greater rate of severe disability when compared to workers who had left other types of employment. Vingard et al. (1991, Ex. 26-44) found an increased risk of early retirement among workers exposed to heavy or medium work loads due to disorders of the lower back, neck/ shoulder, hip, or knee. An elevated incidence of long-term absenteeism and disability due to intervertebral disc disorders was found among tractor drivers, with the incidence appearing to increase with whole-body vibration dose and duration (Boshuizen et al. 1990, Ex. 26-40). An analysis of data from the National Health Interview Survey showed that repetitive bending of the hand or wrist on the job was significantly associated with the frequency of selfreported carpal tunnel syndrome (CTS), and that workrelated disability was common among the 544 subjects reporting CTS. The persistence of symptoms associated with MSDs is illustrated by two other studies. Berg et al. (1988, Ex. 26-46) studied the prevalence of MSD symptoms among 327 retired shipyard workers who had been engaged in heavy physical work and found that the prevalence of symptoms remained unchanged over a three-year period. In another study, Binder and Hazleman (1983, Ex. 26-45) followed the health status of 125 patients with lateral epicondylitis over a 1- to 5-year period after initial presentation of the disorder. Over the follow-up period, 40 percent of the patients continued to have discomfort that affected some daily activities.

OSHA has promulgated a wide range of health standards where the adverse health effects associated with exposure to substances or conditions are serious but not necessarily life-threatening, such as health effects that interfere with normal daily life or job performance, or that require substantial medical intervention. See Cotton Dust (29 CFR 1910.1046), Occupational Noise Exposure (29 CFR 1910.95), Occupational Exposure to Lead (29 CFR 1910.1025), Occupational Exposure to Formaldehyde (29 CFR 1910.1048). For example, in promulgating the Hearing Conservation Amendment, OSHA determined that "* material impairment of hearing is directly related to people's ability to understand speech as it is spoken in everyday social conditions.* * *'' (46 FR 46236), including being able to understand speech in noisy environments. In the Formaldehyde standard, OSHA based its permissible exposure limit (PEL) and ancillary provisions, in part, on

evidence that employees were at significant risk of developing sensory irritation (*e.g.*, burning and tearing of the eyes, severe irritation of the nose and throat) and skin diseases at the existing PEL, and that these effects were sufficiently severe to interfere with the employee's ability to perform job functions (52 FR 46168, 46234–37).

The proposed ergonomics rule is similar to these other OSHA standards in this respect. Work-related musculoskeletal disorders also result in material impairment of functional capacity by causing temporary or permanent physical damage to the body. Such damage can include severe inflammation of joints and tissues; reduced conduction velocity in peripheral nerves; partial or total loss of strength in an extremity; tearing of muscles and tendons; numbness; decreased range of motion; arthritis; and pain. When this damage occurs, employees are unable to perform their jobs at all or at normal performance levels without experiencing pain or causing further damage. Accordingly, OSHA preliminarily concludes that work-related MSDs constitute a material impairment of health.

B. Significant Risk

Section 6(b)(5) of the OSH Act gives the Secretary of Labor authority to issue standards dealing with toxic substances and harmful physical agents. This section provides, in part:

The Secretary, in promulgating standards dealing with toxic materials or harmful physical agents under this subsection, shall set the standard which most adequately assures, to the extent feasible, on the basis of the best available evidence, that no employee will suffer material impairment of health or functional capacity even if such employee has regular exposure to the hazard dealt with by such standard for the period of his working life. 29 U.S.C. 655(b)(5).

The Supreme Court has said that OSHA may promulgate a standard only if it makes a threshold finding that it is at least more likely than not that the risk OSHA seeks to regulate is "significant" and that the change in practices required by the standard would reduce or eliminate that risk. *Benzene*, 448 U.S. at 642. This "significant risk" determination constitutes a finding that, absent the change in practices mandated by the standard, the workplaces in question would be unsafe in the sense that workers would be threatened with a significant risk of harm. *Id*. This finding is not unlike the threshold finding that a substance is toxic or that a physical agent is harmful. *Id.*, at 643 n. 48.

In the *Benzene* decision, the Court provided some guidance as to when a reasonable person might consider a risk significant and take steps to decrease it. The Court said:

Some risks are plainly acceptable and others are plainly unacceptable. If, for example, the odds are one in a billion that a person will die from cancer by taking a drink of chlorinated water, the risk clearly could not be considered significant. On the other hand, if the odds are one in a thousand that regular inhalation of gasoline vapors that are 2 percent benzene will be fatal, a reasonable person might well consider the risk significant and take the appropriate steps to decrease or eliminate it. *Id.*, at 655.

In *Benzene*, the issue before the Court was worker exposure to a cancer-causing agent. OSHA has used the guidelines provided by the Court in setting standards for other carcinogens, such as methylene chloride, butadiene, and ethylene oxide. However, OSHA believes that the Court's guidance is not limited to cancer-causing agents. Material impairment of health refers not only to health outcomes that cause certain death or threaten life, but also to impairment of the employee's ability to engage in the normal activities of life, including work, as a result of workplace events or exposures causing a serious reversible or permanent disorder. Accordingly, OSHA has used the Court's guidelines in setting standards that address such toxic materials and harmful physical agents as cotton dust, occupational noise, and formaldehyde.

The Court indicated that a significant risk finding does not require mathematical precision or anything approaching scientific certainty if the "best available evidence" does not allow that degree of proof. *Id.*, at 655–56. The Court also ruled that "a reviewing court [is] to give OSHA some leeway where its findings must be made on the frontier of scientific knowledge." *Id.*, at 656. The Agency is free to use conservative assumptions in interpreting the data, "risking error on the side of overprotection rather than underprotection." *Id.*

[T]he requirement that a "significant" risk be identified is not a mathematical straitjacket. It is OSHA's responsibility to determine, in the first instance, what it considers to be a "significant" risk. *Id.*

Thus, the Court said that "while the Agency must support its findings that a certain level of risk exists with substantial evidence, we recognize that its determination that a particular level of risk is 'significant' will be based largely on policy considerations." *Id.*, at 656. The court also said OSHA has considerable leeway in the kinds of assumptions it applies in interpreting the data supporting such a determination. *Id.*

There is no need, in the case of musculoskeletal disorders, for OSHA to engage in risk modeling, low-dose extrapolation, or other techniques of projecting theoretical risk to identify the magnitude of the risk confronting workers exposed to ergonomic risk factors. The evidence of significant risk is apparent in the annual toll reported by the Bureau of Labor Statistics, the vast amount of medical and indemnity payments being made to injured workers and others every year (nearly \$20 billion in direct costs and as much as \$60 billion more in indirect costs), and the lost production to the U.S. economy imposed by these disorders. Similarly, there is no need for OSHA to turn to complex theoretical projections of reductions in risk to demonstrate that the standard as proposed will substantially reduce this significant risk. Again, the evidence is there for all to see, in the form of hundreds of epidemiological analyses, metaanalyses, and case studies reporting the effectiveness of ergonomic programs in reducing risk. The following discussion, and the analyses presented below, demonstrate the significance of the risk confronting workers in the industries and occupations targeted in the proposed standard and make the case for the standard's effectiveness.

In this rulemaking there are, as mentioned above, extensive data on the adverse effects on the human musculoskeletal system of exposure to workplace risk factors such as repetitive motions; static or awkward postures; and the use of excessive force. As described in the Health Effects and Preliminary Quantitative Risk Assessment sections of this preamble, studies and national statistics are available to demonstrate the high incidence and prevalence of work-related musculoskeletal disorders occurring or existing among workers exposed to ergonomic risk factors. Estimates of the risk of harm confronting exposed workers can be based directly on the rates of workrelated musculoskeletal disorders currently being reported, and BLS survey data can be used to demonstrate the degree to which work-related musculoskeletal disorders have occurred across nearly all major industrial sectors and in numerous occupations.

The data used by OSHA to support the proposed ergonomics program rule are similar to the data used to support OSHA safety standards, in that both base their estimates of risk and their case for the effectiveness of the standard on data on injuries being reported in the current workforce. The availability of such data makes it possible to go directly from current rates of injury among workers to an estimate of the likelihood of future harm which could be prevented if a standard were promulgated. In other words, it is not necessary either in the case of OSHA safety standards or in the case of this ergonomics standard to project or estimate risk based on the use of risk models derived from animal data or epidemiological studies. Thus, in the present case, no modeling is needed to make a quantitative assessment of the risk of harm posed to workers exposed to ergonomic risk factors on the job.

The data discussed in the Preliminary Risk Assessment and Health Effects sections of the preamble demonstrate that the risk of work-related musculoskeletal disorders meets the Court's definition of significant risk. For example, OSHA estimates, based on the 1996 BLS data, that more than 647,000 lost-workday (LWD) musculoskeletal disorders were recordable and reported by employers in 1996; these disorders account for more than one-third of all employerreported LWD injuries. The estimated annual incidence of employer-reported MSDs, defined as the number of MSDs occurring in a given year per 1,000 workers employed in an industry sector or occupation, exceeded 1 LWD case per 1,000 workers for all but a few of the 2-digit SIC general industry groups in 1996; the incidence exceeded 10 LWD cases per 1,000 workers in 15 of these industry sectors (see Table VI-5 in the Preliminary Quantitative Risk Assessment section of the preamble). Further, OSHA estimates that the annual incidence of employer-reported LWD MSDs reached 1 case or more per 1,000 workers for 79 percent of all of the occupational groups for which BLS estimated the numbers of MSDs and employees. For 37 of these occupations, the estimated annual incidence of LWD MSDs exceeded 10 cases per 1,000 workers. For some high risk occupations, such as practical nurses, nursing aides and attendants, laborers, public transportation attendants, and truck drivers, annual incidence rates are on the order of 20 to 40 LWD MSD cases per 1,000 workers per year. These shocking incidence rates, however, are underestimates of the true incidence of MSDs, because they are based only on lost workday cases. OSHA estimates that the number of MSDs that do not result in lost workdays is about twice that of LWD MSDs.

Under section 6(b)(5) of the Act, OSHA has the duty to ensure that no employee suffers material impairment even if that employee has regular exposure to the hazard "for the period of his working life." 29 U.S.C. 655(b)(5). The probability that an employee will suffer at least one musculoskeletal disorder due to workplace risk factors over a 45-year working lifetime is much higher than the risk reflected in the one-year rates presented above. Therefore, in the Preliminary Quantitative Risk Assessment section of this preamble, OSHA also evaluated the risk to exposed employees of incurring a LWD MSD over a 45-year working lifetime. The results are presented by 2-digit SIC industry group in Table VI–7 of the Preliminary Risk Assessment. The probability of experiencing at least one LWD MSD during a working lifetime ranges from 24 per 1,000 workers (in SIC 62, Security and Commodity Brokers, Dealers, Exchanges, and Services) to 813 per 1,000 workers (in SIC 45, Air Transportation). Among the 58 industry groups for which BLS provided estimates of the number of MSDs reported in 1996, the median lifetime risk of experiencing at least one LWD MSD is 255 per 1,000 workers, and for only 8 of these industry groups is the estimated lifetime risk below 100 cases per 1,000 workers. The expected number of MSDs that will occur in a cohort of workers all entering an industry at the same time and working for 45 years ranges from 24 per 1,000 workers to 1,646 per 1,000, depending on the industry sector, since it possible for a worker to experience more than one MSD in a working lifetime.

Although these data indicate that the risk of experiencing an MSD is clearly significant, OSHA believes that these data seriously understate the true risk. First, the BLS data capture only those MSD injuries reported by employers as lost workday injuries. MSDs that force an employee to be temporarily assigned to alternate duty, as well as those work-related MSDs not reported to employers by employees or not recorded by employers, are not included in these risk estimates. In addition, OSHA's estimated incidences of MSDs, which are derived from the BLS data, do not reflect the true risk posed to employees who are exposed to risk factors at work because the BLS-based incidence estimates are based on the risk confronting the entire working population, both exposed and non-exposed. Clearly, the risk of experiencing a work-related MSD is considerably higher among that subset of workers exposed to risk factors in their jobs than it is for the rest of the working population (the 'unexposed'' population). In other words, the risk posed to workers in the operations and jobs targeted by OSHA's proposed ergonomics standard is much higher, in general, than the risk posed to workers in non-targeted jobs and occupations. The method used by BLS to calculate the incidence of MSD's (i.e., using the full working population as the denominator) is not unique to these kinds of injuries, but is the standard approach used by BLS to report the incidences of all kinds of injuries and illnesses.

There is also evidence that the actual risks attributable to occupational exposure to ergonomic risk factors may be much higher than is indicated by the BLS statistics. Many peer-reviewed studies have been published in the scientific literature in the last 18 years that document underreporting of MSDs in OSHA logs (McCurdy et al., 1999, Ex.; Cannon et al., 1981; Mazlish et al., 1995; Silverstein et al., 1997; Biddle et al., 1998; Fine et al., 1986; Pransky et al., 1999; Park et al., 1992; Park et al., 1996; Nelson et al., 1992). Table VII-2 below summarized these studies. These studies document extensive and widespread underreporting on the OSHA log of occupational injuries and illnesses (McCurdy et al., 1999) and of MSDs (Silverstein et al., 1997; Biddle et al., 1998; Fine et al., 1986; Pransky et al., 1999; Park et al., 1992; Park et al., 1996; Nelson et al., 1992). They also demonstrate that a large percentage of workers whose MSDs were identified as work-related by health care providers do not file workers' compensation claims (Biddle et al., 1998; Cannon et al., 1981; Fine et al., 1986). In one early study, only 47 percent of workers with medically diagnosed cases of carpal tunnel syndrome (CTS) filed claims (Cannon et al., 1981). Fine and his co-authors (1986) demonstrated that, in two large automobile manufacturing plants, workers' compensation claims were filed in less than 1 percent of medically confirmed cumulative trauma cases in one plant and in only 14 percent of such cases in another. A recent study of 30,000 Michigan workers who were identified by a healthcare provider as having a work-related injury showed that only 9 to 45 percent of workers filed a workers' compensation claim for their injuries (Biddle et al., 1998). The reasons why as many as 50 percent of injured workers are not reporting their musculoskeletal injuries and other injuries and illnesses to their employers or seeking compensation for their work-related conditions are many. According to the authors of these studies, workers feared reprisal for reporting, were discouraged from reporting by

65980

their supervisors or managers, were discouraged from making a workers' compensation claim by the high rates of claims rejection for MSDs, wanted to avoid the "hassle" of filing a workers'' compensation claim, or preferred (or were encouraged by their employers) to use the employer's or their own health insurance rather than the workers' compensation insurance system. Because of this evidence pointing to the substantial underreporting of MSDs, and given that the BLS data derives from employers' reports of lost-time injuries and illnesses, OSHA believes that the risk of lost-time, work-related MSDs as quantified from the BLS data are understated by at least a factor of two.

STUDY	MEASURE OF UNDER- REPORTING	EXTENT OF UNDER- REPORTING OBSERVED	COMMENTS
McCurdy, Schenker, and Samuels, <i>Am. J. Public Health.</i> 81:85 (1999, Ex. 2– 2)	Percentge of cases meeting OSHA reporting criteria not recorded on OSHA log	40% of all reportable cases not recorded; for illnesses, 56% not recorded	10 manufacturing facilities in 6 states from semicon- ductor industry with approx. 50,000 employees; 24% of cases met OSHA criteria.
NIOSH. Health Hazard Eval- uation Report, HETA 93– 0233–2498, (1995, Ex. 26– 1255)	Failure to report lost work- days and restricted work OSHA 200	Not quantified; "several" em- ployees had surgeries for WMSDs in 5-year period and 1⁄3 of employee were on restricted work, but no LWDIs reported on Log over 5-year period	Winding and taping depart- ment of an instrument transformer manuacturer; 27 employees in depart- ment.
NIOSH. Health Hazard Eval- uation Report, HETA 93– 0860–2438, (1994, Ex. 26– 1256)	Percent of medically con- firmed WMSD cases not recorded on OSHA log or not reported to employer	5 employees reported to NIOSH that they had been diagnosed with carpal tun- nel syndrome (CTS); of these, 2 did not report their illness to the employer. 1 of the 5 reported cases were not reported on log	News department of large metropolitan TV-news sta- tion; video tape editing and other employees.
Cannon, Bernacki, and Wal- ter, <i>JOM.</i> 23:255 (1981, Ex. 26–1212)	Percent of employees diag- nosed with work-related carpal tunnel syndrome (CTS) over 2 years not fil- ing workers' compensation claims	16/30 diagnosed employees received workers' com- pensation benefits for CTS. Others did not file	Four aircraft manufacturing plants; approx. 20,000 em- ployees.
Mazlish, Randolph, Dervin, and Sankaranarayan, <i>Am. J. Ind. Med.</i> 27:715 (1995, Ex. 26–1186)	A new survellance system for work-related carpal tunnel syndrome (CTS) was im- plemented in Santa Clara county, California under the NIOSH SENSOR program. Its findings were compared to physicians' first reports filed under a State of Cali- fornia surveillance system in place since 1973	For the years 1987–1989, SENSOR identified 141 cases. Of these, only 19 cases could be found in doctors' first reports	The population at risk for CTS covered by SENSOR is the entire working popu- lation of Santa Clara coun- ty. The working population was not reported in the ar- ticle, but the total popu- lation in the county was 1.4 million in 1987.
California Department of Health Services. Surveil- lance Report SR–88–002 (1990, Ex. 26–1257)	Telephone and mail survey of 515 health care providers in Santa Clara County, California, who estimated carpal tunnel syndrome (CTS) caseloads. Esti- mates were compared to physicians' first reports filed under a State of Cali- fornia surveillance system in place since 1973	For 1987, respondents esti- mated that they cared for 3,413 cases of work-re- lated CTS. Only 71 occu- pational CTS cases were reported in the county through doctor's first re- ports	The working population in Santa Clara county was not reported in the docu- ment, but the total popu- lation in the county was 1.4 million in 1987.

Table VII-2.—Summary of Underreporting Studies

STUDY	MEASURE OF UNDER- REPORTING	EXTENT OF UNDER- REPORTING OBSERVED	COMMENTS
Silverstein, Stetson, Keyser- ling, and Fine, <i>Am. J. Ind.</i> <i>Med.</i> 31:600 (1997, Ex. 26– 28)	Incidence (per 100 worker years) of work-related MSDs reported on OSHA 200 logs compared with cases that received med- ical treatment, as identified by self-administered ques- tionnaire	Plant/year OSHA 200 log Self- re- port Plant 1	Four automobile manufac- turing plants. 713 out of 948 workers selected for the study completed the questionnaire.
Biddle, Roberts, Rosenman, and Welch, <i>JOEM</i> . 40:325 (1998, Ex. 26–1258)	Percentage of workers identi- fied by a health care pro- vider (HCP) as having a known or suspected occu- pational illness who filed for workers' compensation	Percentage of HCP-identified cases for which cor- responding workers' com- pensation claim was identi- fied ranged from 9% (al- most certain match be- tween HCP case and claims case) to 45.6% (possible match between HCP case and claims case)	Study of 30,000 Michigan workers identified as hav- ing work-related illness by an HCP.
	Percentage of workers with sprains or strains who filed for worker's compensation	Percentage of HCP-identified cases for which cor- responding workers' com- pensation claim was identi- fied ranged from 11.6% (al- most certain match be- tween HCP case and claims case) to 46.9% (possible match between HCP case and claims case)	
	Percentage of workers with carpal tunnel syndrome (CTS) who filed for work- ers' compensation	Percentage of HCP-identified cases for which cor- responding workers' com- pensation claim was identi- fied ranged from 22.6% (al- most certain match be- tween HCP case and claims case) to 62.5% (possible match between HCP case and claims case)	

Table VII-2.—Jullinaly of Onderreporting Studies—Continue	Table VII–2.—Summar	v of Underr	eporting Studies	-Continued
---	---------------------	-------------	------------------	------------

STUDY	MEASURE OF UNDER- REPORTING	EXTENT OF UNDER- REPORTING OBSERVED	COMMENTS
Fine, Silverstein, Armstrong, Anderson, and Sugano, <i>JOM</i> , 28:674 (1986, Ex. 26–920)	Incidence (per 100 worker- years) of upper-extremity MSDs reported in OSHA 200 logs compared with workers' compensation (WC), medical absence records (MAR) and medical case records (MCR)	Plant OSHA WC MAR MRC 200 0.03 0.29 3.04 2.03 C 0.15 0.45 1.85 13.98	Data from two large auto- mobile manufacturing plants (total employment not reported).
Pransky, Snyder, Dembe, and Himmelstein, <i>Ergonomics,</i> 42:171 (1999, Ex. 26–922)	Percent of workers reporting musculoskeletal symptoms caused or aggrevated by work, compared to OSHA log entries	Work-%relatedreportingSymptomlogHand/Wrist86%Arm33%33%1%Neck21%0Back/legs28%2%9% of workers reported that symptoms resulted in lost work days over the past year. 6% reported they were formally assigned light-duty work by plant nurse. 15% reported sumptoms resulted in infor- mal light-duty work ar- ranged by co-workers	Questionnaire administered to 110 packers, of whom 98 reponded. Plant pro- duces variety of children's products.
Park, Krebs, and Mirer, <i>JOEM</i> , 38:1111 (1996, Ex. 26–1261)	Number of claims made in a sickness and accident (S&A) disability (sick leave) system compared to lost- work-day (LWD) injuries and illnesses recorded in OSHA log	Only 7 of an estimated 47 (15%) S&A upper extremity LWD cases in 1992 were recorded on the OSHA log. For LWD back injuries, 27 of an estimated 36 (75%) S&A cases were recorded	Study of an automotive as- sembly and stamping com- plex employing 10,000 workers.
Park, Nelson, Silverstein, and Mirer, <i>JOM.</i> 34:731. (1992, Ex. 26–1259)	Medical insurance claims linked to work histories compared to OSHA logs	From 1984 to 1987, OSHA logs failed to record be- tween 20 and 80 percent of occupational MSDs	Conclusion based on authors' own unpublished data from insurance records of five automotive manufacturing plants. These records iden- tified 11,577 MSD health claims made by 3,204 workers.
Nelson, Park, Silverstein, and Mirer, <i>Am. J. Public Health.</i> 82:1550 (1992, Ex. 26– 1260)	Medical insurance claims linked to work histories compared to OSHA logs	From 1985 through 1986, OSHA logs identified 59 hand/wrist MSD cases compared to 150 cases identified in health insur- ance records. For all MSDs from 1984 through 1987, only 9% of cases identified through insurance claims were recorded on OSHA logs (the authors cite data from Parks <i>et al.</i> (1992) in- dicating that about half of upper extremity MSD cases from insurance claims are attributable to work)	

Table VII–2.—Summary of Underreporting Studies—Continued

In addition to the BLS data, epidemiologic studies comparing the prevalence or incidence of MSDs in exposed populations with the prevalence or incidence in referent groups with lesser or no such exposure also document the elevated risk confronting employees exposed to workplace risk factors. These studies also identify the types of workplace risk factors associated with the development of work-related musculoskeletal disorders, as well as the duration of exposures found to be associated with the disorders. This information further supports the occupational origin of the reported disorders.

For example, the odds of having an upper extremity disorder like carpal tunnel syndrome or tendinitis/ peritendinitis of the shoulder or wrist are 5-30 times greater among workers exposed to combinations of risk factors such as high force, repetition and awkward postures (e.g., overhead work) compared either to unexposed workers or workers who are exposed to a single risk factor (e.g., Luopajarvi et al., 1979, Ex. 26–56; Armstrong et al., 1987, Ex. 26-48; Silverstein et al., 1987, Ex. 26-34; deKrom et al., 1990, Ex. 26-41; Herberts et al., 1984, Ex. 26-51). The odds of experiencing a low back disorder increased 3-8 fold among those workers exposed to frequent or forceful manual handling, awkward trunk postures (such as severe forward flexion), or to whole body vibration (Liles et al., 1984, Ex. 26-33; Kelsey et al., 1990, Ex. 26-52; Punnett et al., 1991, Ex. 26-39; Wikstrom et al., 1994, Ex. 26-61; Tanaka et al., 1995, Ex. 26-59). Hip and knee disorders are associated with heavy physical work and awkward postures, such as kneeling and squatting, or using the knee as a kicker. Thun et al. (1987, Ex. 26-60) reported an increased risk of bursitis in carpet-layers that was 5 times higher than that of the unexposed workers. In a review of 4 studies, Hagberg and Wegman (1987, Ex. 26–32) estimated the work-attributable fraction of shoulder tendinitis in the exposed population to be 90%. In a review of 15 cross-sectional and 6 case control studies of carpal tunnel syndrome, Hagberg et al. (1992, Ex. 26–50) estimated the work-attributable fraction in the population exposed to high force, high repetition, vibration or awkward wrist/hand postures to be 50-90%. Olsen et al. (1994, Ex. 26-57) estimated that 40% of the cases of coxarthrosis (osteoarthrosis of the hip) seen in the exposed working population was due to heavy physical workload. Thus, in general, strong and consistent associations have been identified in the epidemiologic literature, primarily in cross-sectional and case control studies, but also in prospective studies (e.g., Kurppa et al., 1991, Ex. 26-53; Riihimaki et al., 1994 Ex. 26-58; Felson et al., 1991, Ex. 26-49). Exposure-response relationships have been identified in a number of studies, although precise quantitative modeling is not yet available.

Based on the various data and studies discussed in the Preliminary Risk Assessment and Health Effects sections of the preamble, OSHA preliminarily finds that workers exposed to workplace risk factors are at significant risk of developing work-related musculoskeletal disorders, which are harmful and often disabling conditions. This is particularly true for workers who are exposed to a combination of risk factors over most of the workshift.

The data indicate that this proposed rule would, if promulgated, cause employers to implement, for their problem jobs, interventions that would reduce the exposure of at-risk workers to workplace risk factors, and thus would substantially reduce significant risk. Specifically, the proposed requirements to conduct job analyses and implement controls where exposure to risk factors is high (*i.e.*, for manufacturing jobs, manual handling operations, and other jobs where a work-related MSD has occurred) would help to ensure that employees are exposed to fewer risk factors over time, or to a combination of risk factors for a lesser amount of time, than is now the case. A large body of data demonstrates that workplace interventions, such as job analysis to identify risk factors and implementation of controls to reduce exposures to these risk factors, can be very effective in reducing those forces responsible for musculoskeletal disease and injury; this has been shown in studies that have quantitatively examined the impact of ergonomic interventions on exposures to risk factors, as well as studies and reports that have documented actual reductions in injury prevalence following the implementation of ergonomics programs. Several of the proposed standard's ancillary provisions, such as MSD management and training, will provide additional protection against the significant risk that will remain after controls are implemented in problem jobs.

C. Preliminary Conclusions

OSHA preliminarily concludes, based on the evidence discussed above and elsewhere in the record, that the scientific data are sufficient to demonstrate that exposure to work-related risk factors is associated with the development of musculoskeletal disorders of the upper extremities, back, and lower extremities. Risk factors identified from this body of literature include repetitive motions; use of excessive force; segmental and whole-body vibration; maintaining awkward postures of the neck, wrists, arms, trunk, and lower-extremities; lifting, lowering, pushing, carrying, and pulling loads of excessive weight; and exposing extremities to temperature extremes. Depending on the specific combinations of risk factors encountered in the workplace, musculoskeletal disorders identified as being work-related include nerve entrapments such as carpal tunnel syndrome (hand, wrist), trigger finger (hand), De Quervains' disease (wrist), tendinitis (hand, wrist, shoulder, ankle), epicondylitis (elbow), rotator cuff tendinitis (shoulder and neck), sciatica (lower back), osteoarthritis (hip, knee), bursitis (knee), and tarsal tunnel syndrome (foot).

The evidentiary base on which OSHA relies in making these preliminary conclusions is described fully in the Health Effects section of the preamble. This evidence is comprised of several hundred cross-sectional, case-control, prospective and case series reports of working populations in a variety of industrial settings. Supplementing these reports is a large body of scientific literature that provides data on the mechanisms by which exposure to these risk factors causes musculoskeletal disorders; these data demonstrate the biological plausibility of the relationship between exposure to workplace risk factors and an elevated risk of MSD injury and illness.

MSDs have been recognized as compensable under virtually all State workers' compensation plans, although some states limit the kinds of MSDs considered compensable. Workers' compensation system recognition of the work-relatedness of many MSDs further demonstrates the link between these disorders and risk factors on the job. Taken together, OSHA believes that the scientific and other evidence described in the preamble to this proposed rule constitute an evidentiary base of unusually depth and quality.

Accordingly, OSHA preliminarily concludes that musculoskeletal disorders associated with workplace exposure to workplace risk factors constitute material impairments of health under the OSH Act. Further, as demonstrated by the evidence discussed in Section B above, the data available to the Agency demonstrate clearly that workers in the occupations and industries covered by the proposed ergonomics program standard are at significant risk of experiencing a work-related MSD over their working lifetime; for many occupations and industries, they are at significant risk of experiencing a work-related MSD even in a single year of work in their job.

VIII. Summary of the Preliminary Economic Analysis and **Regulatory Flexibility Analysis**

A. Introduction

OSHA's Preliminary Economic and Regulatory Flexibility Analysis addresses issues related to the costs, benefits, technological and economic feasibility, and the economic impacts (including small business impacts) of the Agency's proposed ergonomics program rule. The analysis also evaluates regulatory and non-regulatory alternatives to the proposed rule. This rule is a significant rule under Executive Order 12866 and has been reviewed by the Office of Information and Regulatory Affairs in the Office of Management and Budget, as required by the executive order. In addition, this economic analysis meets the requirements of both Executive Order 12866 and the Regulatory Flexibility Act (as amended in 1996). The complete Preliminary Economic and Regulatory Flexibility Analysis has been entered into the rulemaking docket as Exhibit 28-1. The remainder of this section of the Preamble summarizes the results of that analysis.

The purpose of this Preliminary Economic and Regulatory Flexibility Analysis is to:

 Identify the establishments and industries potentially affected by the proposed rule;

• Estimate the benefits of the rule in terms of the reduction in musculoskeletal disorders (MSDs) employers will achieve by coming into compliance with the ergonomics program standard and some of the direct cost savings associated with those reductions;

• Evaluate the costs, economic impacts and small business impacts establishments in the regulated community will incur to establish ergonomics programs to achieve compliance with the proposed standard;

 Assess the economic feasibility of the rule for affected industries:

 Evaluate the principal regulatory and non-regulatory alternatives to the proposed rule that OSHA has considered;

 Present the Initial Regulatory Flexibility analysis for the proposed rule; and

 Respond to the findings and recommendations made to **OSHA** by the Small Business Regulatory Enforcement Fairness Act (SBREFA) Panel convened for this proposed standard.

The Preliminary Economic Analysis contains the following chapters:

- Chapter I, Introduction
- Chapter II, Industrial Profile
- Chapter III, Technological Feasibility
- Chapter IV, Benefits Chapter V, Costs of Compliance
- Chapter VI, Economic Feasibility

Chapter VII, Economic Impacts and Initial Regulatory Flexibility Analysis

Chapter VIII, Assessment of Non-Regulatory Alternatives.

B. Introduction and Industrial Profile (Chapters I and II)

The proposed ergonomics program standard was developed by OSHA in response to the large number of

work-related musculoskeletal disorders of the upper extremities, back, and lower extremities that are threatening the health and well-being of many U.S. workers. Musculoskeletal disorders affect workers in almost every occupation and industry, regardless of establishment size, nature of work (clerical, professional, skilled, or unskilled), or industry sector. This is the case because work-related musculoskeletal disorders are caused or aggravated by risk factors-such as repetitive motion, forceful exertion, vibration, and awkward postures-that are present, either alone or in combination, in many jobs. The large number of musculoskeletal disorders—647,000 MSDs resulting in at least one day away from work in 1996, according to Bureau of Labor Statistics (BLS) data 5-is largely explained by the continued reliance on unassisted lifting, carrying, and pushing/pulling of loads; the increasing specialization of work; and the faster pace of work (Ex. 26-1413).

Because these characteristics of work are not unique to the United States, countries of every size and on every continent are also experiencing significant numbers of musculoskeletal disorders among their workforces. Many of these countriesranging from the United Kingdom and Sweden to Pakistan, Ecuador, and South Africa-have already established regulatory requirements designed to address some or all of the workplace risk factors giving rise to these disorders. A table summarizing the ergonomics rules and guidelines issued by other countries and organizations can be found in Chapter I of the Preliminary Economic Analysis.

To reflect the ubiquitous nature of MSD hazards in the workplace, the scope of the proposed standard potentially encompasses all workplaces within general industry. However, the scope of the proposed standard is tiered in a way that matches the extent of the ergonomics program required to the extent of the risk in different establishments.

The proposed ergonomics program standard allows employers whose employees are engaged in manual handling or manufacturing operations but have not experienced an MSD that is covered by the standard to implement only a basic program, while employers whose employees work in jobs where there has been at least one covered MSD must implement the full program. The full program requirements apply to any employer in general industry whose employees experience a covered MSD, not just to those whose establishments engage in manual handling or manufacturing operations. Many employers have found that ergonomics programs that have certain elements and provide a framework to systematically consider and address work-related MSDs can substantially reduce the number and severity of these MSDs, as well as the costs associated with them. There is widespread agreement that successful ergonomics programs include the following elements in some form:

- Management leadership and employee participation
- Hazard information and employee reporting

· Medical management (called "MSD management" in the proposed rule)

- Job hazard analysis and control
- Training
- Program evaluation.

The proposed standard adopts a tiered approach to program implementation and is job-based. This means that

⁵BLS reports that, in 1997, this number has fallen by about 3% since 1996, to 626,000 lost workday cases. However, in this analysis, OSHA relies on the BLS data for 1996, because the detailed breakdowns of the 1997 data needed for this economic analysis are not yet available.

general industry establishments whose employees work in jobs that have a lower probability of incurring an MSD would not be required to take any action until an MSD has occurred. Moreover, further action would only be triggered if the MSD is determined to be one that is recordable under the OSHA recordkeeping standard and, in addition, is determined by the employer to be the kind of MSD associated with risk factors that are a core element or significant part of the employee's regular job duties. Establishments whose employees have a higher probability of incurring a covered MSD, i.e., those with employees engaged in manufacturing production operations or manual handling jobs, would be required to implement a basic ergonomics program for those jobs. The basic program essentially sets up an ergonomics surveillance system by establishing a way for employees to report MSDs as early as possible, providing them with the information they need to recognize MSDs and MSD hazards, and putting in place the management structure and employee participation mechanisms of an effective ergonomics program.

The full program requires the employer to analyze and control the "problem" job (i.e., the job held by the injured employee and other jobs in the workplace that involve the same physical work activities), to provide affected employers and their supervisors with training, and to evaluate their programs periodically. The full program is only required for those jobs where a covered MSD has occurred and those jobs that are essentially the same, with respect to physical work activities, as the job held by the injured employee. In addition, if no covered MSD occurs in a previously controlled job for three years, the establishment is permitted by the standard to drop back to the basic program (if the establishment has employees who are engaged in manufacturing or manual handling operations) or to a program involving only maintenance of the controls in the problem job and any associated employer training (if the establishment does not have employees engaged in manufacturing operations or manual handling).

The basic program includes those elements that are appropriate to workplaces where problem jobs have not yet been identified:

• Management leadership, including allocation of resources, information and training for responsible managers or supervisors, and assignment of program responsibilities;

• Establishment of an employee reporting system and protection against discrimination for employees participating in the program or reporting MSD hazards;

• Providing employees with the information they need to recognize the signs and symptoms of MSDs and MSD hazards; and

• Employer determination of the recordability of the MSD and the relatedness of the MSD to the particular employee's job (to determine whether the MSD is one covered by the standard at all).

Once a covered MSD has been identified, a full program is required. However, even the full program may not be necessary in some circumstances when such an MSD is identified. For example, if the means of controlling the job giving rise to the MSD are obvious and the MSD hazard can be eliminated entirely, the employer may choose the standard's Quick Fix option and is not required to implement the full program for that job.

To determine the number of establishments within the scope of the standard, OSHA needed to obtain data on the number of establishments with employees engaged in manufacturing operations or manual handling, and the number of establishments without employees engaged in these activities who would be brought under the standard as a result of having an MSD. OSHA assumed that all establishments in the manufacturing sector would have employees engaged in manufacturing operations. OSHA estimated the number of establishments engaged in manual handling on the basis of responses to a question on a 1993 ergonomics survey conducted by OSHA. The question asked general industry employers whether any of their employees engaged in lifting more than 25 pounds. Because lifts of 25 pounds or more would not necessarily qualify as a manual handling job under the proposed standard, reliance on the survey responses to estimate the number of establishments with manual handling jobs may mean that OSHA's estimates of the number of such establishments may be high. To determine the likelihood that an establishment would have an employee who would incur an MSD, OSHA needed to determine the rate of MSDs by industry. BLS provided OSHA with data on the rates of lost workday MSDs by industry but does not have data on the rates of all MSDs, including MSDs involving restricted work only and those involving no lost worktime (Ex. 26–1413). In this analysis, OSHA estimates the rate of all MSDs on an industry-byindustry basis. To obtain the total MSD rate for each industry (including lost workday MSDs, restricted work MSDs, and non-lost workday MSDs), OSHA multiplied the reported rate of MSDs involving days away from work by the industry-specific ratio of the rate of all injuries and illnesses involving days away from work to the rate of all injuries and illnesses. The number of reported lost workday MSDs in each industry was then multiplied by this ratio to obtain the total MSD rate for each industry.

Table VIII-1, based on data from County Business Patterns for 1996, shows the three-digit industries covered by the standard and the number of employees and establishments in each covered industry within the general industry sector (Ex. 28-2). Table VIII-1 also shows the estimated annual incidence rates for all MSDs (lost workday, restricted work, and non-lost workday) for each industry. (These rates differ from those shown in the risk assessment section of the Preamble because they include an estimate of all MSDs, rather than lost workday MSDs only, and because they use County Business Patterns estimates of industry employment in computing MSD rates.) Table VIII-1 shows that the total MSD incidence rates in general industry range as high as 3,434 per 10,000 workers (in Truck Terminal and Joint Terminal Maintenance Facilities for trucks (SIC 423)). A total of about 6 million establishments and 93 million employees are present in general industry.

BILLING CODE 4510-26-P

<u>sic</u>	Industry	Total Number of Establishments	Total Number of Employees in all Establishments	Total MSD Incidence Rate (per 10,000 workers)
Agricul	lture, Forestry, and Fishing, Excluding 01 and 02			
0	710 Soil Preparation Services, 0710	641	5,415	238
	720 Crop Services, 0720	4,133	46,943	412
	740 Veterinary Services, 0740	22,807	174,576	112
	750 Animal Services Except Veterinary, 0750	10,369	42,832	71
	780 Landscape & Horticultural Services, 0780	68,157	345,871	268
	810 Timber Tracts, 0810	862	7,025	202
	830 Forest Nurseries, 0830	137	2.082	234
	850 Forestry Services, 0850	1,568	12.265	135
	910 Commercial Fishing, 0910	1,947	8,850	167
	920 Fish Hatcheries & Preserves, 0920	95	1,465	167
	970 Hunting, Trapping, & Game Propagation, 0970	339	1,650	172
Oil and	Gas Extraction			
	1310 Crude Petroleum & Natural Gas, 1310	7,758	83,909	74
	1320 Natural Gas Liquids, 1320	560	12.814	110
	1380 Oil Gas Field Services, 1380	8,764	159,639	152
Manufa	acturing			
	2010 Meat Products, 2010	3,080	458,861	761
	2020 Dairy Products, 2020	1,881	134,051	496
:	2030 Canned, Frozen, Preserved Fruits, Vegetables, Specialties	2,016	183,797	410
	2040 Grain Mill Products, 2040	2,603	109,406	520
2	2050 Bakery Products, 2050	3,523	230,724	402
	2060 Sugar & Confectionery Products, 2060	1,098	86,710	357
	2070 Fats & Oils, 2070	507	26,512	311
:	2080 Beverages, 2080	2,286	144,328	703
	2090 Miscellaneous Food Preparations & Kindred Products	4,007	165,889	453
	2110 Cigarettes, 2110	15	20,498	319
	2120 Cigars, 2120	47	2,737	119
	2130 Chewing & Smoking Tobacco & Snuff, 2130	26	2,479	288
	2140 Tobacco Stemming & Redrying, 2140	32	5,055	331
	2210 Broadwoven Cotton Fabric Mills, 2210	412	50,459	844
	2220 Broadwoven Manmade Fiber & Silk Mills, 2220	458	79.013	257
	2230 Broadwoven Wool Fabric Mills, 2230	99	13,628	224
	2240 Narrow Fabric Mills, 2240	277	17,608	558
	2250 Knitting Mills, 2250	1,945	177,354	355
	2260 Dyeing & Finishing Textiles Except Wool, 2260	852	53,437	372
	2270 Carpets & Rugs, 2270	484	52,137	246
	2280 Yarn & Thread Mills, 2280	588	82,102	322
	2290 Miscellaneous Textile Mills, 2290	1,010	54,492	329
	2310 Men'S & Boys' Suits, Coats, & Overcoats, 2310	293	30,229	338
	2320 Men'S & Boys' Furnishings, Work Clothing, Etc., 2320	2.112	211,208	455
	2330 Women'S, Misses', & Juniors' Outerwear, 2330	8,954	249,317	206
	2340 Women'S, Misses', Children'S & Infants' Undergarments	372	35,283	365
	2350 Hats, Caps, & Millinery, 2350	381	18,675	273
	2360 Girls', Children'S, & Infants' Outerwear. 2360	585	36,315	233
	2370 Fur Goods, 2370	133	550	273
	2380 Miscellaneous Apparel & Accessories, 2380	933	30,771	317
	2390 Miscellaneous Fabricated Textile Products, 2390	8,797	220,100	310
	2410 Logging. 2410	14,273	86,675	67
	2420 Sawmills & Planing Mills, 2420	6,103	167,103	401
	2430 Millwork, Veneer, Plywood, & Structural Wood Members	9,548	254,660	553
	2440 Wood Containers, 2440	2,830	48,027	401
	2450 Wood Buildings & Mobile Homes, 2450	1,044	82,857	678
	2490 Miscellaneous Wood Products, 2490	3.536	91,967	367
4	2510 Household Furniture, 2510	5,500	263,791	460

3240 Cement, Hydraulic, 3240

3250 Structural Clay Products, 3250

3320 Iron & Steel Foundries, 3320

3360 Nonferrous Foundries, 3360

3260 Pottery & Related Products, 3260

3280 Cut Stone & Stone Products, 3280

3270 Concrete, Gypsum, & Plaster Products, 3270

3390 Miscellaneous Primary Metal Products, 3390

3290 Abrasive, Asbestos, & Misc. Nonmetallic Mineral Products

3310 Steel Works, Blast Furnaces, & Rolling & Finishing Mills

3330 Primary Smelting & Refining Of Nonferrous Metals, 3330

3350 Rolling, Drawing, & Extruding Of Nonferrous Metals, 3350

3340 Secondary Smelting & Refining Of Nonferrous Metals,

Table VIII-1: Estimated Number of Establishments and Employees and Estimated Annual Incidence of All MSD's, by 3-Digit SIC (Continued)

<u>SIC</u>	Industry	Total Number of Establishments	Total Number of Employees in all Establishments	Total MSD Incidence Rate (per 10,000 workers)
	2520 Office Furniture. 2520	1.033	70.867	509
	2530 Public Building & Related Furniture, 2530	449	34.886	1,448
	2540 Partitions, Shelving, Lockers, & Office & Store Fixtures, 2540	2,996	80.751	507
	2590 Miscellaneous Furniture & Fixtures, 2590	1,412	45,588	319
	2610 Pulp Mills, 2610	62	15,349	138
	2620 Paper Mills, 2620	344	121,373	360
	2630 Paperboard Mills, 2630	228	54,165	155
	2650 Paperboard Containers & Boxes, 2650	2,809	206,643	327
	2670 Convrtd Paper & Pprbrd Prods, Excpt Containers & Boxes	3,033	227.539	303
	2710 Newspapers: Publishing, Or Publishing & Printing, 2710	8,878	395,716	196
	2720 Periodicals: Publishing, Or Publishing & Printint, 2720	5,781	117,880	117
	2730 Books, 2730	3,559	135,942	206
	2740 Miscellaneous Publishing, 2740	3,259	61,716	122
	2750 Commercial Printing, 2750	34,435	587,534	226
	2760 Manifold Business Forms, 2760	911	45.341	359
	2770 Greeting Cards. 2770	143	19,958	434
	2780 Blankbooks, Binders, & Bookbinding & Related Work	1,583	63,356	317
	2790 Service Industries For The Printing Trade, 2790	3,436	56,387	113
	2810 Industrial Inorganic Chemicals, 2810	1,390	85,705	163
	2820 Plastics Materials & Synthetic Resins, Except Glass, 2820	876	117,868	163
	2830 Drugs, 2830	1,637	207,295	193
	2840 Soaps, Detergents, Cleaning Preparations, Perfumes, etc.	2,434	120.815	237
	2850 Paints, Varnishes, Lacquers, Enamels, 2850	1,479	52,183	264
	2860 Industrial Organic Chemicals, 2860	946	121,918	120
	2870 Agricultural Chemicals, 2870	938	40,431	152
	2890 Miscellaneous Chemical Products, 2890	2,566	86,431	263
	2910 Petroleum Refining, 2910	275	70,045	107
	2950 Asphalt Paving & Roofing Materials, 2950	1,368	24,390	294
	2990 Miscellaneous Products Of Petroleum & Coal, 2990	466	13,874	101
	3010 Tires & Inner Tubes, 3010	171	65,902	686
	3020 Rubber & Plastics Footwear, 3020	61	8,895	319
	3050 Gaskets, Packing Devices, Rubber & Plastics Hose & Belts	826	59,475	578
	3060 Fabricated Rubber Products Nec, 3060	1,767	111,074	574
	3080 Miscellaneous Plastics Products, 3080	13,648	751,503	420
	3110 Leather Tanning & Finishing, 3110	343	14,843	552
	3130 Boot & Shoe Cut Stock & Findings, 3130	70	2,103	594
	3140 Footwear, Except Rubbeer, 3140	378	38,768	480
	3150 Leather Gloves & Mittens, 3150	69	2,349	532
	3160 Luggage, 3160	261	10,231	229
	3170 Handbags & Other Personal Leather Goods, 3170	343	9,382	385
	3190 Leather Goods Nec, 3190	418	8,414	580
	3210 Flat Glass, 3210	81	13,203	749
	3220 Glass & Glassware, Pressed Or Blown, 3220	589	61,911	562
	3230 Glass Products Made Of Purchased Glass, 3230	1,640	61,300	507

1,200

9,498

1,071

1,599

1.284

1,160

1,105

1,662

16,283

29.093

39,441

190,188

13.867

69,785

225.373

133,111

34,534

15,013

153,482

89,402

31,444

SIC	Industry	Total Number of Establishments	Total Number of Employees in all Establishments	Total MSD Incidence Rate (per 10,000 workers)
	3410 Metal Cans & Shipping Containers, 3410	435	35,214	431
	3420 Cutlery, Handtools, & General Hardware, 3420	2,446	133,392	476
	3430 Heating Equipment & Plumbing Fixtures, 3430	688	46,295	920
	3440 Fabricated Structural Metal Products, 3440	13,334	428,117	450
	3450 Screws, Bolts, Nuts, Screws, Rivets, & Washers, 3450	2,602	99,345	491
	3460 Metal Forgings & Stampings, 3460	3,694	258,010	704
	3470 Coating, Engraving, & Allied Services Nec, 3479	5,529	124,099	383
	3480 Ordnance, Accessories Excpt Vehicles & Guided Missiles	438	39.859	339
	3490 Miscellaneous Fabricated Metal Products, 3490	7,266	296,592	452
	3510 Engines & Turbines, 3510	371	75,184	561
	3520 Farm & Garden Machinery & Equipment, 3520	1,761	98,072	501
	3530 Construction, Mining, & Materials Handling Machinery	3,324	195,304	508
	3540 Metalworking Machinery & Equipment, 3540	11,811	295,152	376
	3550 Special Industrymachinery Except Metalworking, 3550	4,790	190,365	348
	3560 General Industrial Machinery & Equipment, 3560	4,378	260,600	413
	3570 Computer & Office Equipment, 3570	2,112	227,720	213
	3580 Refreigeration & Service Industry Machinery, 3580	2.246	199,595	566
	3590 Miscellaneous Industrial & Commercial Machinery	25,875	377,370	304
	3610 Electric Transmission & Distribution Equipment, 3610	875	68,623	369
	3620 Electrical Industrial Apparatus, 3620	2,260 474	162,510	440
	3630 Household Appliances, 3630 3640 Electric Lighting & Wiring Equipment, 3640	2,117	106,685 154,073	677 474
	3650 Househod Audio & Video Equipment & Recordings, 3650	815	50.938	474 408
	3660 Communications Equipment, 3660	2,110	254,639	408
	3670 Electronic Components & Accessories, 3670	6,570	594,638	196
	3690 Misc. Electrical Machinery, Equipment, & Supplies	1,788	152,482	499
	3710 Motor Vehicles & Equipment, 3710	5,049	785,168	1,221
	3720 Aircraft & Parts, 3720	1,693	400,899	358
	3730 Ship & Boat Building & Repairing, 3730	2,676	52,904	630
	3740 Railroad Equipment, 3740	213	35,344	630
	3750 Motorcycles, Bicycles, & Parts, 3750	370	16,400	615
	3760 Guided Missiles & Space Vehicles & Parts, 3760	105	78,710	141
	3790 Miscellaneous Transportation Equipment, 3790	1,135	53,849	569
	3810 Search, Detection, Navigation, Related Systems	696	184,871	124
	3820 Laboratory Apparatus & Analytical Instruments	4,755	265,806	257
	3840 Surgical, Medical, & Dental Instruments & Supplies, 3840	4,471	267,624	221
	3850 Ophthalmic Goods, 3850	587	26.417	312
	3860 Photographic Equipment & Supplies, 3860	721	62,716	377
	3870 Watches, Clocks. Clockwork Operated Devices, & Parts	141	5.765	167
	3910 Jewelry, Silverware, & Plated Ware, 3910	2,813	45.819	236
	3930 Musical Instruments, 3930	550	13.562	549
	3940 Dolls, Toys, Games, & Sporting & Athletic Goods, 3940	3,515	106,609	534
	3950 Pens, Pencils. & Artists' Materials, 3950	1,038	28,540	233
	3960 Costume Jewelry, Costume Novelties, Buttons, & Notions	1,092	22,970	189
	3990 Miscellaneous Manufacturing Industries, 3990	8,803	171,667	338
Trans	portation, Communication, Electric, Gas, & Sanitary Services, Excluding 40			
	4110 Local & Suburban Passenger Transportation, 4110	9,536	194,756	419
	4120 Taxicabs, 4120	3,304	27,944	67
	4130 Intercity & Rural Bus Transportation, 4130	481	20,621	292
	4140 Bus Charter Service, 4140	1,432	29,190	97
	4150 School Buses, 4150	4,248	143,919	81
	4170 Terminal Facilities For Vehicle Passenger Transport	57	477	364
	4210 Trucking & Courier Services Except Air, 4210	116.861	1,725,748	257
	4220 Public Warehousing & Storage, 4220	11,856	121,344	441
	4230 Terminal & Joint Terminal Maintenance Facilities	80	766	3,434

-

<u>sic</u>	Industry	Total Number of Establishments	Total Number of Employees in all Establishments	Total MSD Incidence Rate (per 10,000 workers)
	4510 Air Transportation, Scheduled, & Air Courier Services	6.608	621.649	1,171
	4520 Air Transportation, Nonscheduled, 4520	1,831	28.845	175
	4580 Airports, Flying Fields, & Airport Terminal Services, 4580	4,014	104,581	322
	4610 Pipelines, Except Natural Gas, 4601	963	15,065	47
	4720 Arrangement Of Passenger Transportation, 4720	33,106	223,624	27
	4730 Arrangement Of Transportation Of Freight & Cargo, 4730	14,771	137.522	148
	4740 Rental Of Railroad Cars, 4740	116	2,326	88
	4780 Miscellaneous Services Incidental To Transportation, 4780	2,681	42.104	269
	4810 Telephone Communications, 4810	27.277	927.967	101
	4820 Telegraph & Other Message Communications, 4820	466	5,782	97
	4830 Radio & Television Broadcasting Stations, 4830	8,833	238,078	36
	4840 Cable & Other Pay Television Services, 4840	4,786	170,300	172
	4890 Communications Services Nec, 4890	1,488	22,405	36
	4910 Electric Services, 4910	6,278	382,861	187
	4920 Gas Production & Distribution, 4920	3,941	135.670	219
	4930 Combination Electric & Gas, & Other Utility Services, 4930	1,871	199,685	125
	4940 Water Supply, 4940	3,701	26,045	227
	4950 Sanitary Services, 4950	6,491	130,347	532
	4960 Steam & Air-Conditioning Supply, 4960	69	1.400	280
	4970 Irrigation Systems, 4970	366	1,785	225
Whole	esale Trade		-,	
	5010 Motor Vehicles & Motor Vehicle Parts & Supplies, 5010	45,779	520,711	218
	5020 Furniture & Home Furnishings, 5020	16.693	169,720	249
	5030 Lumber & Other Construction Materials, 5030	23,678	264,739	411
	5040 Professional & Commercial Equipment & Supplies, 5040	51,941	725,137	139
	5050 Metals & Minerals, Except Petroleum, 5050	11,416	154,821	296
	5060 Electrical Goods, 5060	41,707	508,202	156
	5070 Hardware & Plumbing & Heating Equipment & Supplies	26,119	269,607	303
	5080 Machinery, Equipment, & Supplies, 5080	76,249	762,397	223
	5090 Miscellaneous Durable Goods, 5090	40,029	354,068	190
	5110 Paper & Paper Products, 5110	18,712	291,514	129
	5120 Drugs, Drug Proprietaries, & Druggists' Sundries, 5120	7,316	173,960	147
	5130 Apparel. Piece Goods. & Notions, 5130	21,766	209,032	145
	5140 Groceries & Related Products, 5140	43,314	846,803	387
	5150 Farm-Product Raw Materials, 5150	10,680	98,112	82
	5160 Chemicals & Allied Products, 5160	15,171	163,603	152
	5170 Petroleum & Petroleum Products, 5170	13,177	153,471	161
	5180 Beer, Wine, & Distilled Alcoholic Beverages, 5180	5,055	148.567	553
	5190 Miscellaneouls Nondurable Goods, 5190	54,335	505,832	208
Retail	Trade		, ,	
	5210 Lumber & Other Building Materials Dealers, 5210	24,266	475,454	401
	5230 Paint, Glass, & Wallpaper Stores, 5230	9,777	49,415	315
	5250 Hardware Stores, 5250	14,282	124,402	215
	5260 Retail Nurseries, Lawn & Garden Supply Stores, 5260	11,258	80,822	254
	5270 Mobile Home Dealers, 5270	4,780	36,746	416
	5310 Department Stores, 5310	10,824	1,850,213	378
	5330 Variety Stores, 5330	10,848	92,765	513
	5390 Miscellaneous General Merchandise Stores, 5390	14,797	316,419	139
	5410 Grocery Stores, 5410	129,150	2,980,869	254
	5420 Meat & Fish Markets, Including Freezer Provisioners, 5420	7,868	45,979	183
	5430 Fruit & Vegetable Markets, 5430	3,342	19,178	105
	5440 Candy, Nut, & Confectionery Stores, 5440	4,742	27,794	70
	5450 Dairy Products Stores, 5450	2,550	14,746	70 99

<u>SIC</u>	Industry	Total Number of Establishments	Total Number of Employees in all Establishments	Total MSD Incidence Rate (per 10,000 workers)
	5460 Retail Bakeries, 5460	20,156	148,069	120
	5490 Miscellaneous Food Stores, 5490	9,904	55,450	89
	5510 Motor Vehicle Dealers (New & Used), 5510	24.639	1,014.799	200
	5520 Motor Vehicle Dealers (Used Only), 5520	21.951	85.892	13
	5530 Auto & Home Supply Stores, 5530	43,806	345.849	212
	5540 Gasoline Service Stations 5540	96,236	713.280	110
	5550 Boat Dealers, 5550	5.068	33,121	220
	5560 Recreational Vehicle Dealers, 5560	2,995	28.499	300
	5570 Motorcycle Dealers, 5570	3,785	29,387	27
	5590 Automotive Dealers Nec, 5590	1,234	5,654	203
	5610 Men'S & Boys' Clothing & Accessory Stores, 5610	13.844	92,334	67
	5620 Women'S Clothing Stores, 5620	40,559	327,351	40
	5630 Women'S Accessory & Specialty Stores, 5630	8,647	50,147	39
	5640 Children'S & Infants' Wear Stores, 5640	5,186	45.078	56
	5650 Family Clothing Stores, 5650	19,583	329,123	165
	5660 Shoe Stores, 5660 5690 Miscellaneous Apparel & Accessory Stores, 5690	31,737	180,967	67
	5710 Home Furniture & Furnishing Stores, 5710	10,161 66,004	53,173 475,508	31
	5720 Household Appliance Stores, 5720	10,045	63,989	260 239
	5720 Radio, Television, Consumer Electronics, & MuStores	39,074	336.182	105
	5810 Eating & Drinking Places, 5810	466,386	7,416.595	79
	5910 Drug Stores & Proprietary Stores, 5910	43,221	588,160	75
	5920 Liquor Stores, 5920	28,812	128,995	32
	5930 Used Merchandise Stores, 5930	23,524	117,116	127
	5940 Miscellaneous Shopping Goods Stores, 5940	129,136	850.337	107
	5960 Nonstore Retailers, 5960	29,947	372,947	257
	5980 Fuel Dealers, 5980	11,317	95.385	155
	5990 Retail Stores Nec, 5990	95,174	468,433	83
Finan	ce, Insurance, and Real Estate	,,,,,,	100,100	
	6010 Central Reserve Depository Institutions, 6010	102	25.274	191
	6020 Commercial Banks, 6020	67,422	1,507,165	40
	6030 Savings Institutions, 6030	16,131	262,936	34
	6060 Credit Unions, 6060	14,921	163,027	65
	6080 Foreign Banking & Agencies Of Foreign Banks. 6080	656	33,830	1
	6090 Functions Related To Depository Banking, 6090	5.820	68,711	85
	6110 Federal & Federally-Sponsored Credit Agencies. 6110	1.333	22,884	67
	6140 Personal Credit Institutions, 6140	18,996	183.249	6
	6150 Business Credit Institutions, 6150	5,358	104,991	42
	6160 Mortgage Bankers & Brokers, 6160	21.897	226.475	34
	6210 Security Brokers, Dealers, & Flotation Companies, 6210	25.523	411,411	19
	6220 Commodity Contracts Brokers & Dealers, 6220	1.623	13,185	19
	6230 Security & Commodity Exchanges, 6230	117	7.650	62
	6280 Services For The Exchange Of Securities Or Commodities	18,123	135,349	12
	6310 Life Insurance, 6310	11,754	547,789	32
	6320 Accident & Health Insurance & Medical Service Plans	3,337	306,420	114
	6330 Fire, Marine, & Casulaty Insurance, 6330	20,361	594,733	83
	6350 Surety Insurance, 6350	579	10,255	131
	6360 Title Insurance, 6360	2,546	39,886	68
	6370 Pensions, Health, & Welfare Funds, 6370	2.747	33,107	35
	6390 Insurance Carriers Nec, 6390	292	4,018	72
	6410 Insurance Agents, Brokers, & Service, 6410	127,278	695,139	28
	6510 Real Estate Operators & Lessors. 6510	100.612	499,293	174
	6530 Real Estate Agents & Managers, 6530	124,530	756,905	73
	6540 Title Abstract Offices, 6540	5,195	35,417	32
	6550 Land Subdividers & Developers, 6550	18,561	115,746	201
	6710 Holding Offices, 6710	9,575	161,371	38
	6720 Investment Offices, 6720	920	24,933	32

-

SIC	Industry	Total Number of Establishments	Total Number of Employees in all Establishments	Total MSD Incidence Rate (per 10,000 workers)
	6730 Trusts, 6730	8,841	57.282	56
	6790 Miscellaneous Investing, 6790	8.419	56.460	82
Service	es, Excluding 88			
	7010 Hotels & Motels, 7010	45,252	1,539,037	241
	7020 Rooming & Boarding Houses, 7020	1,624	9.302	285
	7030 Camps & Recreational Vehicle Parks, 7030	7,435	35,478	15
-	7040 Organization Hotels & Lodging Houses, Memberships	2,410	12.891	40
	7210 Laundry, Cleaning, & Garment Services, 7210	56.704	443,179	200
	7220 Photographic Studios, Portrait, 7220	13,168	70,481	74
	7230 Beauty Shops, 7230	81,872	390,177	31
	7240 Barber Shops, 7240	4,499	14.506	190
	7250 Shoe Repair Shops & Shoeshine Parlors, 7250	2.216	5,807	134
	7260 Funeral Service & Crematories, 7260	15,784	99.027	65
	7290 Miscellaneous Personal Services, 7290	30,697	254,674	9
	7310 Advertising, 7310	19,664	242.468	49
	7320 Cons. Credit Reporting, Mercantile Rpt., & Collection	6,914	109,523	52
	7330 Mailing, Reproduction, Com. Art, Photography, Stenog.	35,058	285,511	118
	7340 Services To Dwellings & Other Buildings, 7342	65,559	916,370	165
	7350 Miscellaneous Equipment Rental & Leasing, 7350	24.814	229,196	142
	7360 Personnel Supply Services, 7360	37,374	2,778,419	48
	7370 Computer Program., Dataprocessing, & Other Services	88,911	1,266,890	33
	7380 Miscellaneous Business Services, 7380	85,634	1,366,526	70
	7510 Automotive Rental & Leasing, Without Drivers, 7510	10,643	149,154	93
	7520 Automobile Parking, 7520	8.892	65,390	57
	7530 Automotive Repair Shops, 7530	139,184	608,702	108
	7540 Automotive Services Except Repair, 7540	26,948	211,838	211
	7620 Electrical Repair Shops, 7620	19.328	144,758	53
	7630 Watch, Clock, & Jewelry Repair, 7630	1,805	5,705	1,346
	7640 Reupholstery & Furniture Repair, 7640	6,842	22,674	244
	7690 Miscellaneous Repair Shops & Related Services, 7690	39,008	262,495	160
	7810 Motion Picture Production & Allied Services, 7810	14,680	240,953	216
	7820 Motion Picture Distribution & Allied Services, 7820	1,456	21,899	498
	7830 Motion Picture Theaters, 7830	6,572	118,921	280
	7840 Video Tape Rental, 7840	20,816	129.258	270
	7910 Dance Studios, Schools, & Halls, 7910	5,719	27,063	18
	7920 Theatrical Producers, Bands, Orchestras, & Entertainers	16.839	161,158	94
	7930 Bowling Centers, 7930	5.735	90,614	50
	7940 Commercial Sports, 7940	4,763	101,728	218
	7990 Miscellaneous Amusement & Recreation Services, 7990	61,841	991.444	181
	8010 Offices & Clinics Of Doctors Of Medicine, 8010 8020 Offices & Clinics Of Dentists, 8020	186,994	1,688,823	78
		113,054	634,709	27
	8030 Offices & Clinics Of Doctors Of Osteopathy, 8030 8040 Offices & Clinics Of Other Health Praactioners, 8040	9.105	53,700	182
		84,667	353,204	166
	8050 Nursing & Personal Care Facilities, 8050	24,009	1,806,086	706
	8060 Hospitals, 806 8070 Modical & Dontal Laboratorica, 8070	7,282	5,067,349	327
	8070 Medical & Dental Laboratories, 8070	15,243	190,629	84
	8080 Home Health Care Services, 8080	16,106	779,365	285
	8090 Miscellaneous Health & Allied Services Nec, 8090	20.849	387,020	121
	8110 Legal Services, 8110 8210 Elementary & Secondary Schools, 8210	168,276	959,809	39
	8210 Elementaary & Secondary Schools, 8210	18,017	609,190	45
	8220 Colleges, Universities, Prof. Schools, & Junior Colleges	3,663	1,258,979	46
	8230 Libraries, 8230 8240 Vesetional Schools, 8240	2,252	22,343	73
	8240 Vocational Schools, 8240 8200 Schools & Educational Scawings Neg. 8200	6,816	79,561	22
	8290 Schools & Educational Services Nec, 8290	15,395	124,076	13
	8320 Individual & Family Social Services, 8320	43,047	596,191	190
	8330 Job Training & Vocational Rehabilitation Services, 8330	9,114	325,655	107

Table VIII-1: Estimated Number of Establishments and Employees and Estimated Annual Incidence of All MSD's, by 3-Digit SIC (Continued)

SIC	Industry	Total Number of Establishments	Total Number of Employees in all Establishments	Total MSD Incidence Rate (per 10,000 workers)
	8360 Residential Care, 8360	28.762	550,745	353
	8390 Social Services Nec. 8390	15,702	216.649	87
	8410 Museums & Art Galleries, 8410	4,520	63.818	129
	8420 Arboreta & Botanical Or Zoological Gardens, 8420	585	16.044	172
	8610 Business Associations, 8610	15,767	111.371	30
	8620 Professional Membership Organizations, 8620	7.033	63.638	24
	8630 Labor Unions & Similar Labor Organizations, 8630	19.536	169.366	16
	8640 Civic, Social, & Fraternal Associations, 8640	36,944	369.808	70
	8650 Political Organizations, 8650	2,579	10.719	95
	8660 Religious Organizations, 8660	158,299	1,380.975	8
	8690 Membership Organizations Nec, 8690	9.072	106,606	81 38
	8710 Engineering, Architectural, & Surveying Services, 8710	78,815	910,439	38
	8720 Accounting, Auditing, & Bookkeeping Services, 8720	84,175	639,896	59
	8730 Research, Development, & Testing Services, 8730	19,471	458,980	113
	8740 Management & Public Relations Services, 8740	95,033	985,335	65
	8990 Services Nec, 8990	17,221	105,803	245
	Total	5,904,039	92,725,578	

Sources: Office of Regulatory Analysis, OSHA

Number of establishments is taken from "County Business Patterns". U.S. Bureau of Census (1996)

MSD rates are calculated by multiplying, for each industry, the number of lost workday MSDs reported by employers to the BLS by the ratio of all lost workday injuries and illnesses for that industry to all non-lost workday injuries and illnesses for that industry. OSHA used this approach because the BLS only reports the number of lost workday MSDs by industry.

BILLING CODE 4510-C

Table VIII–2 shows that about 2 million of the establishments in general industry (or about one-third of all establishments) will be covered by the standard (either by a basic or a full program) in the first year after the standard goes into effect (Table VIII–2). This table breaks these establishments out by those within the scope of the proposed standard because they have employees engaged in manufacturing operations, because they have employees engaged in manual handling, or have employees engaged in other activities that have caused a covered MSD. About 373,000 establishments are estimated to need a basic program as a result of having employees engaged in manufacturing operations, and a total of about 976,000 establishments will need a basic program because they have employees engaged in manual handling. In the first year of the standard's implementation, about 600,000 establishments whose employees engage in other general industry jobs (*i.e.*, have jobs that do not involve either manual handling or manufacturing operations) will need to fix jobs because they have an employee who has incurred a covered MSD. In the first year, approximately 7.7 million jobs will be fixed as a result of the ergonomics program standard. At the end of ten years, approximately 30 million problem jobs will have been fixed (see Chapter IV of the Preliminary Economic Analysis).

BILLING CODE 4510-26-P

Table VIII-2

SIC	Industry	Total Number of Establishments in SIC	Total Number of Establishments with Manufacturing Jobs	Total Number of Establishments With Manual Handling Jobs (a)	Total Number of Establishments Not Engaged in Manual Handling or Manufacturing, but incurring a Covered MSD	Total Number of Establishments in First Year in the Scope of the Standard
071	Soil prep. services	641	0	239	74	313
072	Crop services	4,133	0	1,538	986	2,524
074	Veterinary services	22,807	0	8,488	1,183	9,672
075	Animal serv., excpt vet.	10,369	0	3,859	189	4,048
078	Lndscape & hort. services	68,157	0	31,355	4,732 83	36,087
081 083	Timber tracts Forest products	862 137	0	321 51	83 26	404 77
085	Forestry services	1,568	0	584	20	683
091	Commerical fishing	1,947	ŏ	725	90	815
092	Fish hatcheries	95	0	35	14	49
097	Hunting & trapping	339	0	126	17	143
131	Crude petrol. & nat. gas	7,758	0	1,553	480	2,032
132	Natural gas liquids	560	0	112	100	212
138	Oil & gas field services	8,764	0	1,754	1,707	3,461
201 202	Meat products Dairy products	3,080 1,881	3,080 1,881	0	0 0	3,080 1,881
202	Presrvd fruits & vegetables	2,016	2,016	0	0	2,016
203	Grain mill products	2,603	2,603	0	0	2,603
205	Bakery products	3,523	3,523	0	0	3,523
206	Sugar and confect. prods	1,098	1,098	0	0	1,098
207	Fats and oils	507	507	0	0	507
208	Beverages	2,286	2,286	0	0	2,286
209	Misc. food products	4,007	4,007	0	0	4,007
211	Cigarettes	15	15	0	0	15
212 213	Cigars Chausing & smaking tobacco	47 26	47 26	0	0	47 26
213	Chewing & smoking tobacco Tobacco stemm. & redrying	32	32	0	0	32
221	Brdwven fab. mills, cotton	412	412	ů 0	ő	412
222	Broadwoven fabric mills	458	458	0	0	458
223	Brdwvn fab. mills, wool	99	99	0	0	99
224	Narrow fabric mills	277	277	0	0	277
225	Knitting mills	1,945	1,945	0	0	1,945
226 227	Tex. finishing, excpt wool	852 484	852 484	0	0 0	852
228	Carpets and rugs Yarn and thread mills	588	588	0	0	484 588
229	Misc. textile goods	1,010	1,010	Ő	0	1,010
231	Men's & boys' suits & coats	293	293	0	Ő	293
232	Men's & boys' furnishings	2,112	2,112	0	0	2,112
233	Wm's & misses' outerwear	8,954	8,954	0	0	8,954
234	Wm's & chldrn's undergarmnts	372	372	0	0	372
235	Hats, caps, & millinery	381	381	0	0	381
236 237	Girls' & chldrn's outerwear Fur goods	585 133	585 133	0	0 0	585 133
237	Misc. apparel & accessories	933	933	0	0	933
239	Misc. fab. textile prods	8,797	8,797	ő	ŏ	8,797
241	Logging	14,273	14,273	0	Ō	14,273
242	Sawmills & planing mills	6,103	6,103	0	0	6,103
243	Millwork & plywood	9,548	9,548	0	0	9,548
244	Wood containers	2,830	2,830	0	0	2,830
245	Wood bldings & mobile homes	1,044	1,044	0	0	1,044
249	Misc. wood products	3,536	3,536	0	0	3,536
251 252	Household furniture Office furniture	5,500 1,033	5,500 1,033	0	0 0	5,500 1,033
253	Pub blding & related furn.	449	449	0	0	449
254	Partitions and fixtures	2,996	2,996	Ő	ŏ	2,996
259	Misc furniture and fixtures	1,412	1,412	Ő	Ő	1,412
261	Pulp mills	62	62	0	0	62
262	Paper mills	344	344	0	0	344
263	Paperboard mills	228	228	0	0	228
265	Paperbrd containers & boxes	2,809	2,809	0	0	2,809
267	Misc. cnvrtd paper products	3,033	3,033	0	0	3,033
271 272	Newspapers Periodicals	8,878	8,878	0	0 0	8,878
272	Books	5,781 3,559	5,781 3,559	0	0	5,781 3,559
				v		

Table VIII-2

SIC	Industry	Total Number of Establishments in SIC	Total Number of Establishments with Manufacturing Jobs	Total Number of Establishments With Manual Handling Jobs [a]	Total Number of Establishments Not Engaged in Manual Handling or Manufacturing, but incurring a Covered MSD	Total Number of Establishments in First Year in the Scope of the Standard
275	Commercial printing	34,435	34,435	0	0	34,435
276	Manifold business forms	911	911	Ó	. 0	911
277	Greeting cards	143	143	0	0	143
278	Blankbooks & bookbinding	1,583	1,583	0	0	1,583
279	Printing trade services	3,436	3,436	0	0	3,436
281 282	Indust. inorganic chemicals Plastics mat. & synthetics	1,390 876	1,390 876	0	0	1,390 876
282	Drugs	1,637	1,637	0	0	1,637
284	Soap, clnrs, & toilet goods	2,434	2,434	Ő	ů 0	2,434
285	Paints & allied products	1,479	1,479	0	0	1,479
286	Indust. organic chemicals	946	946	0	0	946
287	Agricultural chemicals	938	938	0	0	938
289	Misc. chemical products	2,566	2,566	0	0	2,566
291	Petroleum refining	275	275	0	0	275
295 299	Asphlt pavng & roofng mat. Misc. pet. & coal prods	1,368 466	1,368 466	0	0	1,368 466
301	Tires and inner tubes	171	171	. 0	ő	171
302	Rubber & plastics footwear	61	61	0	0	61
305	Hose, bltng, and gaskets	826	826	0	0	826
306	Fab. rubber prod., n.e.c.	1,767	1,767	0	0	1,767
308	Misc plastics, n.e.c.	13,648	13,648	0	0	13,648
311	Leather tan. & finishing	343	343	0	0	343
313	Footwear cut stock	70	70	0	0	70
314 315	Footwear, except rubber Leather gloves & mittens	378 69	378 69	0	0	378 69
315	Luggage	261	261	0	0	261
317	Hndbags & prsnal leathr gds.	343	343	Ő	ő	343
319	Leather goods, n.e.c.	418	418	0	0	418
321	Flat glass	81	81	0	0	81
322	Glass, pressed or blown	589	589	0	0	589
323	Prod. of purchased glass	1,640	1,640	0	0	1,640
324 325	Cement, hydraulic Structural alou products	231 593	231 593	0	0	231 593
325	Structural clay products Pottery & related prods	1,200	1,200	0	0	1,200
327	Concrete & plast. prdcts	9,498	9,498	0	0	9,498
328	Cut stone & stone prods	1,071	1,071	Ō	0 0	1,071
329	Misc. nonmet. mineral prods.	1,599	1,599	0	0	1,599
331	Basic steel products	1,284	1,284	0	0	1,284
332	Iron and steel foundries	1,160	1,160	0	0	1,160
333	Primary nonfer. metals	201	201	0	0	201
334 335	Secondary nonfer. metals Nonfer. rolling & drawing	299 1,105	299 1,105	0	0	299
336	Nonfer. foundries (cstngs)	1,662	1,103	0	0	1,105 1,662
339	Misc. primary metal prdcts	947	947	Ő	ő	947
·341	Met. cans & ship. containers	435	435	0	0	435
342	Cutlery, hndtls, & hardware	2,446	2,446	0	0	2,446
343	Plumbing & heating fixtures	688	688	0	0	688
344	Fab. struct. metal prdcts	13,334	13,334	0	0	13,334
345	Screw machine products	2,602	2,602	0	0	2,602
346 347	Met. forgings & stampings Metal services, n.e.c.	3,694	3,694 5,529	0	0	3,694
348	Ordnance and access., n.e.c.	5,529 438	438	0	0	5,529 438
349	Misc. fab. metal products	7,266	7,266	ů 0	0	7,266
351	Engines and turbines	371	371	0	0	371
352	Farm & garden machinery	1,761	1,761	0	0	1,761
353	Construct. & related mach.	3,324	3,324	0	0	3,324
354	Metalworking machinery	11,811	11,811	0	0	11,811
355	Special industry mach.	4,790	4,790	0	0	4,790
356	General indust. mach.	4,378	4,378	0	0	4,378
357 358	Computer & office equip. Refrig. & serv. indust mach.	2,112 2,246	2,112 2,246	0	0 0	2,112 2,246
359	Industrial mach., n.e.c.	25,875	2,240	0	0	2,246 25,875
361	Elect. dist. equipment	875	875	ő	ő	875
362 363	Elect. indust. apparatus	2,260	2,260	0	0	2,260

Table Vill-2

SIC	Industry	Total Number of Establishments in SIC	Total Number of Establishments with Manufacturing Jobs	Total Number of Establishments With Manual Handling Jobs [a]	Total Number of Establishments Not Engaged in Manual Handling or Manufacturing, but incurring a Covered MSD	Total Number of Establishments in First Year in the Scope of the Standard
364	Elct. Ightng & wire equip.	2,117	2,117	0	0	2,117
365	Household audio & vid. equip.	815	815	0	.0.	815
366	Communications equipment	2,110	2,110	0	0	2,110
367	Electrnic compnnts & access.	6,570	6,570	0	0	6,570
369 371	Misc. elect. equipment Motor vehicles & equipt.	1,788 5,049	1,788 5,049	0	0	1,788 5,049
372	Aircraft and parts	1,693	1,693	0	0	1,693
373	Ship, boat blding and repair	2,676	2,676	0	0	2,676
374	Railroad equipment	213	213	0	0	213
375	Motorcycles & bicycles	370	370	0	0	370
376	Guided missiles	105	105	0	0	105
379 381	Misc. transportation equip. Srch & navigation equipment	1,135 696	1,135 696	0	0	1,135 696
382	Meas. & contriling devices	4,755	4,755	ů 0	Ő	4,755
384	Medical instrmnts & supplies	4,471	4,471	0	0	4,471
385	Ophthalmic goods	587	587	0	0	587
386	Photo. equip. & supplies	721	721	0	0	721
387	Watches, clocks, & parts	141	141	0	0	141
391 393	Jwlry, slvrwre, and plate Musical instruments	2,813 550	2,813 550	0	0	2,813 550
394	Toys and sporting goods	3,515	3,515	Ő	0	3,515
395	Office and art supplies	1,038	1,038	0	0	1,038
396	Costume jewelry & notions	1,092	1,092	0	0	1,092
399	Misc. manufactures	8,803	8,803	0	0	8,803
411	Local & suburban trans.	9,536	0	0	5,555	5,555
412 413	Taxicabs Intercty & rural bus trans.	3,304 481	0	0	183 346	183 346
414	Bus charter service	1,432	Ő	ů	258	258
415	School buses	4,248	0	0	1,019	1,019
417	Bus terminals	57	0	0	20	20
421	Trking & Courier Service	116,861	0	0	37,262	37,262
422 423	Pub. warehousing & storage Trucking terminal fac.	11,856 80	0	0	4,384 31	4,384 31
451	Air trans., scheduled	6,608	0	0	6,608	6,608
452	Air trans., nonsched.	1,831	0	0	445	445
458	Airports and services	4,014	0	0	2,303	2,303
461	Pipelines, excpt natural gas	963	0	193	393	586
472 473	Pass. trans. arrangements	33,106	0	9,025 4,027	438	9,463
473	Freight trans. arrangements Rental of railroad cars	14,771 116	0	4,027	1,391 17	5,418 49
478	Misc. trans. services	2,681	ů 0	731	680	1,411
481	Telephone communication	27,277	0	7,201	5,844	13,045
482	Telegrph & other comm.	466	0	123	30	153
483	Radio & TV broadcasting	8,833	0	2,332	604	2,936
484 489	Cable & othr pay TV services	4,786	0	1,263	1,623	2,886
489	Communication serv., n.e.c. Electric services	1,488 6,278	0	1,657	3,156	464 4,814
492	Gas product. & distribution	3,941	Ő	1,040	1,548	2,589
493	Comb. utility services	1,871	0	494	1,016	1,510
494	Water supply	3,701	0	977	406	1,383
495	Sanitary services	6,491	0	. 1,714	3,182	4,896
496	Steam & air-cond. supplies	69	0	18	19	37
497 501	Irrigation systems Motor vehicles	366 45,779	0	97 18,296	28 6,090	125 24,387
502	Furn. & homefurnishings	16,693	0	6,672	2,263	8,935
503	Lumber & construct. mat.	23,678	0	9,463	5,328	14,791
504	Prof. & commercial equip.	51,941	0	20,759	5,535	26,294
505	Met. & minerals, excpt pet.	11,416	0	4,563	2,294	6,856
506	Electrical goods	41,707	0	16,669	4,362	21,031
507 508	Hardware supplies Mach., equipt, & supplies	26,119 76,249	0	10,439 30,474	4,271 9,232	14,710 39,706
509	Misc. durable goods	40,029	0	15,998	3,753	19,751
511	Paper and paper products	18,712	Ŏ	7,479	2,052	9,531
512	Drugs, propriet., & sundries	7,316	0	2,924	1,303	4,227
513	Apparel and notions	21,766	0	8,699	1,712	10,411

Table VIII-2

SIC	Industry	Total Number of Establishments in SIC	Total Number of Establishments with Manufacturing Jobs	Total Number of Establishments With Manual Handling Jobs [a]	Total Number of Establishments Not Engaged in Manual Handling or Manufacturing, but incurring a Covered MSD	Total Number of Establishments in First Year in the Scope of the Standard
514	Groceries & related products	43,314	0	17,311	13,980	31,291
515	Farm-prod. raw materials	10,680	0	4,268	467	4,736
516	Chemicals & allied prods	15,171	. 0	6,063	1,387	7,450
517	Petrol. & petrol. prods	13,177	0	5,266	1,365	6,632
518	Beer, wine, & dist. bev.	5,055	0	2,020	2,465	4,485
519	Misc. nondurable goods	54,335	0	21,716	5,793	27,509
521 523	Lumber & other blding mat.	24,266	0	5,835	10,168	16,003
525 525	Paint, glass, wallpaper strs Hardware stores	9,777 14,282	0	2,351 3,434	1,108 1,871	3,459 5,305
526	Retail nurseries and gardens	11,258	0	2,707	1,871	4,148
527	Mobile home dealers	4,780	ő	1,149	916	2,066
531	Department stores	10,824	0	2,603	8,210	10,813
533	Variety stores	10,848	0	2,609	2,987	5,596
539	Misc. gen. merchandise strs.	14,797	0	3,558	2,910	6,468
541	Grocery stores	129,150	0	30,304	44,308	74,612
542	Meat and fish markets	7,868	0	1,846	617	2,463
543	Fruit & vegetable markets	3,342	0	784	151	936
544	Candy, nut, & confetnry strs	4,742	0	1,113	190	1,302
545 546	Dairy products stores Retail bakeries	2,550 20,156	0	598 4,729	76 1,309	674
540 549	Misc. food stores	20,138 9,904	0	2,324	368	6,038 2,692
551	New and used car dealers	24,639	0	5,925	10,556	16,482
552	Used car dealers	21,951	õ	5,279	185	5,464
553	Auto & home supply stores	43,806	0	10,534	5,171	15,705
554	Gas service stations	96,236	0	23,143	5,732	28,875
555	Boat dealers	5,068	0	1,219	521	1,739
556	Rec. vehicle dealers	2,995	0	720	573	1,293
557	Motorcycle dealers	3,785	0	910	44	954
559	Auto dealers, n.e.c.	1,234	0	297	12	309
561	Men's & boys' clothing strs	13,844	0	3,329	461	3,790
562 563	Women's clothing stores Wm's access.& specialty strs	40,559 8,647	0	9,754 2,079	981 154	10,735 2,234
564	Chldm's & infants' wear strs	5,186	0	1,247	179	1,426
565	Family clothing stores	19,583	Ő	4,709	3,633	8,342
566	Shoe stores	31,737	0	7,632	909	8,541
569	Misc. apparel stores	10,161	0	2,443	125	2,568
571	Furnitre & homefurnishng strs	66,004	0	15,872	8,674	24,547
572	Household appliance strs	10,045	0	2,416	1,088	3,503
573	Radio, TV, & comptr strs	39,074	0	9,396	2,569	11,966
581	Eating & drinking places	466,386	0	112,155	41,754	153,909
591	Drug stores	43,221	0	10,394	3,207	13,600
592 593	Liquor stores	28,812 23,524	0	6,929	308 1,097	7,237
595 594	Used merchandise stores Misc. shopping goods strs.	129,136	0	5,657 31,054	6,697	6,754 37,751
596	Nonstore retailers	29,947	Õ	7,202	6,307	13,508
598	Fuel dealers	11,317	Ő	2,721	1,060	3,782
599	Retail stores, n.e.c.	95,174	0	22,887	2,916	25,803
601	Central res. depository	102	0	9	92	101
602	Commercial banks	67,422	0	6,220	5,238	11,458
603	Savings institutions	16,131	0	1,488	799	2,287
606	Credit unions	14,921	0	1,377	932	2,309
608	Foreign banking	656	0	61	128	189
609	Banking-related functions	5,820	0	537	505	1,042
611	Federal credit agencies Personal cred, institutions	1,333	0	123	30	153
614 615	Business cred. institutions	18,996 5,358	0	1,753 494	177 384	1,929 878
616	Mortgage bankers & brokers	21,897	0	2,020	693	2,713
621	Security brokers & dealers	25,523	0	2,355	682	3,037
622	Commodity contracts brokers	1,623	Ő	150	22	172
623	Security & commod, exchanges	117	Ő	11	36	46
628	Security & commod. services	18,123	0	1,672	152	1,824
631	Life insurance	11,754	0	1,084	1,501	2,586
632	Medical & health insur.	3,337	0	308	1,972	2,280
633	Fire, marine, & caslty ins.	20,361	0	1,878	3,976	5,855
635	Surety insurance	579	0	53	43	97

Table Vill-2

SIC	Industry	Total Number of Establishments in SIC	Total Number of Establishments with Manufacturing Jobs	Total Number of Establishments With Manual Handling Jobs (a)	Total Number of Establishments Not Engaged in Manual Handling or Manufacturing, but incurring a Covered MSD	Total Number of Establishments in First Year in the Scope of the Standard
636	Title insurance	2,546	0	235	328	563
637	Pension and health funds	2,747	0	253	123	376
639	Ins. carriers, n.e.c.	292	0	27	25	52
641	Insurance agents	127,278	0	11,743	1,785	13,527
651	Real estate operators	100,612	0	9,282	7,638	16,920
653	RE agents and managers	124,530	0	11,489 479	4,936 319	16,425 798
654 655	Title abstract offices Subdividers & developrs	5,195 18,561	0	1,712	2,005	3,718
671	Holding offices	9,575	ů 0	883	796	1,679
672	Investment offices	920	Õ	85	70	155
673	Trusts	8,841	0	816	288	1,103
679	Miscellaneous investing	8,419	0	777	216	992
701	Hotels and motels	45,252	0	2,242	24,234	26,477
702	Rooming & boarding houses	1,624	0	80	236	316
703	Camps and rec. vehicle parks	7,435	0	368	72	440
704	Membership-basis org. hotels	2,410	0	119	26	146
721	Laundry & garment srvices Photo studios, portrait	56,704 13,168	0	9,420 653	6,906 485	16,325 1,137
722 723	Beauty shops	81,872	0	4,057	1,129	5,187
724	Barber shops	4,499	ů 0	223	182	405
725	Shoe repair	2,216	Ő	110	73	183
726	Fun, service and crematories	15,784	0	782	599	1,381
729	Misc personal services.	30,697	0	1,521	226	1,748
731	Advertising	19,664	0	1,814	2,539	4,353
732	Credit report.& collection	6,914	0	638	494	1,132
733	Mailing, reprod, steno., serv	35,058	0	3,234	2,933	6,167
734	Services to buildings	65,559	0	6,048	12,373	18,422
735	Misc. equipt. rental	24,814	0	2,289	2,784 10,210	5,073 13,658
736 737	Pers. supply services Comptr & data proc. services	37,374 88,911	. 0	3,448 8,203	3,680	11,883
738	Misc, business services	85,634	0	7,901	8,251	16,151
751	Auto rentals, no drivers	10,643	Ő	527	1,241	1,768
752	Automobile parking	8,892	0	441	347	788
753	Automotive repair shops	139,184	0	6,897	6,143	13,040
754	Automotive serv., exc repair	26,948	0	1,335	2,932	4,267
762	Electrical repair shops	19,328	0	958	1,754	2,711
763	Watch and jewelry repair	1,805	0	89	71	161
764	Reupholstery & furn. repair	6,842	0	1,137	179	1,316
769	Misc. repair shops	39,008 14,680	0	1,933 727	3,811 4,736	5,744 5,464
781 782	Motion picture production Motion picture dist.	1,456	0	72	816	888
782	Motion picture theaters	6,572	0	326	2,802	3,127
784	Video tape rental	20,816	Õ	1,032	3,530	4,562
791	Dance studios & schools	5,719	0	283	503	787
792	Prducrs, orch., entertainers	16,839	0	834	1,389	2,223
793	Bowling centers	5,735	0	284	418	702
794	Commercial sports	4,763	0	236	1,702	1,938
799	Misc. recreation services	61,841	0	3,064	14,941	18,005
801	Offices of medical doctors	186,994	0	22,836	11,247	34,083
802	Dentists offices and clinics	113,054	0	13,806	2,775	16,582
803 804	Osteopathic physicians Other health practitioners	9,105 84,667	0	1,112 10,340	133 5,001	1,245 15,340
804 805	Nursing & personal care fac.	24,009	0	10,540	13,326	23,955
806	Hospitals	7,282	Ő	3,224	4,058	7,282
807	Med. & dental labs	15,243	ŏ	1,861	1,339	3,201
808	Home hith care services	16,106	0	1,967	10,642	12,608
809	Hlth & allied serv., n.e.c.	20,849	0	2,546	3,693	6,240
811	Legal services	168,276	0	20,550	3,266	23,817
821	Elem. & secondary schools	18,017	0	2,200	2,243	4,443
822	Colleges & universities	3,663	0	447	2,566	3,013
823	Libraries	2,252	0	275	42	317
824	Vocational schools	6,816	0	832	158	991
829	Schools, n.e.c. Individual & fam. services	15,395 43,047	0 0	1,880 5,257	235 8,814	2,115 14,071
832						

Table VIII-2

NUMBER OF ESTABLISHMENTS ESTIMATED TO FALL WITHIN THE SCOPE OF THE STANDARD IN YEAR 1, BY 3-DIGIT SIC

SIC	Industry	Total Number of Establishments in SIC	Total Number of Establishments with Manufacturing Jobs	Total Number of Establishments With Manual Handling Jobs [a]	Total Number of Establishments Not Engaged in Manual Handling or Manufacturing, but incurring a Covered MSD	Total Number of Establishments in First Year in the Scope of the Standard
835	Child day care services	53,592	0	6,545	3,726	10,271
836	Residential care	28,762	0	3,512	12,565	16,077
839	Social services, n.e.c.	15,702	0	1,918	1,569	3,487
841	Museums & art galleries	4,520	0	552	663	1,215
842	Bot. & zoolog. gardens	585	0	71	194	265
861	Business associations	15,767	0	1,925	291	2,217
862	Prof. organizations	7,033	0	859	132	991
863	Labor organizations	19,536	0	2,386	238	2,623
864	Civic & social assoc.	36,944	0	4,512	2,192	6,704
865	Political organizations	2,579	0	315	88	403
866	Religious organizations	158,299	0	19,332	976	20,308
869	Membership orgs., n.e.c.	9,072	0	1,108	728	1,835
871	Eng. and arch. services	78,815	0	9,625	2,952	12,577
872	Accntng, auditng, & bkeeping	84,175	0	10,280	3,276	13,555
873	Research & testing services	19,471	0	2,378	4,032	6,410
874	Management & pub. relations	95,033	0	11,606	5,746	17,351
899	Services, n.e.c.	17,221	0	2,103	2,174	4,277
Tota		5,904,039	373,413	975,595	618,104	1,967,112

[a] Establishments in SICs 20-39 are not counted in the column because they have already been determined to be in the scope of the rule.

Source: Office of Regulatory Analysis, OSHA, U.S. DOL, from data presented in Tables II-1 and II-4.

BILLING CODE 4510-26-C

C. Technological Feasibility (Chapter III)

Only a few of the proposed rule's provisions are related to technological feasibility; these are the job hazard analysis and control provisions in sections 1910.917 through 1910.922. These provisions require employers to analyze those jobs that have been linked to a covered MSD, as well as other jobs in the workplace that involve the same work activities and conditions as the job in which the covered MSD was reported. Once the job has been analyzed, employers must evaluate the risk factors identified by the job hazard analysis and implement controls to eliminate or materially reduce the MSD hazards in the job.

Employers are permitted by the proposed standard to use any combination of engineering, administrative, or work practice controls to achieve the required level of control. Engineering controls are always the control method of choice, because they eliminate the hazard at its source. However, the standard permits employers to use work practice and administrative controls to address MSD hazards as well. Personal protective equipment (PPE) may be used to supplement engineering, work practice, and/or administrative controls, but it may not be used as the only method of control unless other controls are not feasible. In addition, the proposed standard notes that back belts and wrist braces are not considered PPE under this standard because these devices do not provide an effective barrier between the MSD hazard and the employee. The standard also permits employers to implement an incremental abatement process, *i.e.*, to try a control that is reasonably anticipated to materially reduce the MSD hazard adequately and to try another such control if the first control fails.

The proposed rule also clearly states that the controls that must be applied to the problem job are limited to those that are feasible. The Technological Feasibility chapter of the analysis provides an extensive list exemplifying the control measures that employers have found effective in addressing the risk factors of concern: forceful exertion, repetitive motions, awkward postures, vibration, contact stress, static postures, and cold temperatures. These are discussed in connection with manual handling, manufacturing production, and other general industry jobs.

Chapter III includes lists of controls to address each of the relevant risk factors associated with these jobs. Numerous intervention studies have also shown that controls of these kinds work to reduce risk factors and MSDs among workers in the jobs targeted by this standard. In addition, thousands of employers have implemented successful ergonomics programs and have identified many feasible engineering, administrative, and work practice controls to reduce the number and severity of the MSDs occurring in their workplaces. In addition, OSHA's 1993 ergonomics survey showed that 50% of general industry employees worked in establishments that have ergonomics programs, and OSHA expects that this percentage has grown since that time. Based on this evidence, OSHA preliminarily concludes that the proposed standard is technologically feasible for general industry employers with problem jobs. Ergonomic controls, including engineering, work practice, and administrative controls, as demonstrated by the many published case studies (such as those captured by the scenarios in Appendix III–A to Chapter III), are widely available, well understood, and demonstrably effective in reducing MSD hazards in the workplace.

D. Benefits Analysis (Chapter IV)

In its analysis of both the benefits and costs of the proposed standard, OSHA has estimated MSD rates based on BLS data. As discussed in the Preliminary Risk Assessment section of the Preamble, there is extensive evidence that MSDs are underreported to the BLS, perhaps by as much as 50 percent. To the extent that those provisions of the standard that are designed to encourage reporting increase the number of MSDs reported, both the costs and benefits of the proposed standard would be affected. (See the Initial Regulatory Flexibility Analysis, Section VIII. H., for a discussion of possible impacts of increased reporting on both the benefits and costs of the proposed standard.) However, the proposed standard also creates incentives for employers to discourage employee reporting of MSDs, because the reporting of a covered MSD is the event under the standard that triggers the need to implement job controls and/or a full program. In this Preliminary Economic Analysis, OSHA has chosen to assume that these two effects will leave the current MSD reporting rate unaffected. However, OSHA welcomes data and comments on the extent of MSD underreporting, possible increases in the reporting of MSDs that may occur after employers implement an ergonomics program, and on the incentive effects of the proposed standard on employee reporting of MSDs.

Most of the benefits of the proposed standard will be generated when employers fix their problem jobs and thus reduce the number of covered MSDs these jobs cause. Hazard information, MSD management and work restriction protection will also generate benefits because they will ensure that MSDs are identified and treated early in their development, thus preventing progression of the MSD to a serious long-term disability. However, OSHA has not yet found ways to separately calculate the benefits of fixing problem jobs and the benefits of early detection, although the Agency is aware that early reporting and medical management have substantial benefits that are similar to those associated with preventive medicine in general. For example, Oxenburgh et al. (1985) compared two groups of VDU operators (Ex. 26-1041). In Group A, which did not report early or receive medical management early, 22% of cases were at the second or third stage by the time they sought medical attention, compared with 8% at these stages in Group B, which had been made aware of the need to report early and the value of prompt medical management. The mean period of absence for Group A workers was 33.9 days; only 25% of this group continued to work (i.e., at alternate duty) throughout the period of recuperation. In Group B, however, the mean period of absence from work was only 3.4 days, and fully 80% of this group remained in alternate duty throughout. The mean number of alternate duty days was 91 days for Group A workers and 31.5 days for those in Group B. The total amount of time the average worker in Group A lost, either to days away or alternate duty, was 124.9 days; in Group B, this figure decreased by 72%, to 34.9 days. Thus the elements of the basic program plus medical management can have substantial benefits even in the absence of a full program. Most employers who have implemented ergonomics programs agree, and have included both hazard identification, early reporting, and medical management elements in their programs.

Most of the preventive, as against remedial, benefits of the proposed ergonomics program standard will stem, however, from the implementation of the full program, because the standard's most important preventive elements are job hazard analysis and control. The proposed standard (and therefore this economic analysis) is structured in such a way that the number of jobs fixed in any given year depends on the number of covered MSDs projected to occur and the number of workers OSHA estimates hold jobs that involve the same physical work activities as the job giving rise to the covered MSD. The number of workers holding the same job, as defined by the standard, varies by industry and job.

A review of 88 studies of ergonomics program interventions showed that they reduced MSDs by an average of 67 percent (the median effectiveness rate for these studies was 64 percent). (These case studies are largely pre- and post-intervention studies of control effectiveness, expressed in terms of reductions in the MSD rate.) Those studies from this group that provide information on reductions in lost workday case rates and reductions in the value of workers' compensation claims demonstrate that these programs are even more effective in reducing more serious MSDs than they are in reducing all types of MSDs. These intervention studies are, in turn, supported by the results of a large group of epidemiological studies of the work-related risk factors leading to MSDs (see the Preliminary Risk Assessment section of this preamble). That section describes the results of a large number of risk ratio studies reviewed by NIOSH (NIOSH 1997), which found that reducing the risk factors present in the jobs of the exposed populations (those who had experienced MSDs) to the risk factor levels found in the jobs of the control (non-exposed) populations in these studies would result in a 69% reduction in the number of MSDs of the neck or shoulder in the exposed population, a 57% to 86% reduction in the number of upper extremity disorders in this population, and a 56% reduction in the number of MSDs of the back. OSHA assumes, for the purpose of this benefits analysis, that the levels of risk factors present in the jobs of the workers in the control populations (*i.e.*, the exposures of the control group workers to forceful exertions, awkward or static posture, repetitive motions, etc.) are equivalent to the levels of these risk factors that would be present in jobs that have been controlled or "fixed," as would be required by the proposed standard. Based on the data from these two sources (the intervention studies and the risk ratio studies), which report effectiveness rates that are strikingly consistent, OSHA estimates that the ergonomics program required by the proposed standard will prevent 50 percent of the covered MSDs that would otherwise have occurred in problem jobs. OSHA believes that this estimate of the effectiveness of the proposed standard is conservative, because many programs achieve substantially higher reductions and some eliminate MSD hazards entirely.

Determining the number of employees whose jobs will be fixed by the full ergonomics program required by the standard is unusually complicated because of the structure of the proposed standard itself. For example, the full program is applicable only to employees in a job in which a covered MSD has occurred and to other employees in the establishment in the same job, as defined by the standard.

Any analysis of the number of employees affected by the program envisioned by the proposed rule must consider: (1) That some MSDs initially reported to employers will turn out, on closer examination, not to be covered MSDs, and (2) that some MSDs will continue to occur in jobs that have already been fixed. To OSHA's knowledge, there are no data on either of these points.

Lacking such data, OSHA assumes, for analytical purposes, that all OSHA-recordable MSDs, rather than a portion of all OSHA-recordable MSDs, that occur in jobs that have not been fixed will require employers to implement a full program, and that all MSDs, rather than some MSDs, subsequently occurring in jobs that have already been fixed will not be covered MSDs and will thus not require employers to implement a full program. In other words, in terms of this analysis, OSHA treats these two factors as offsets of each other, i.e., that the number of MSDs screened out will be equal to the number of MSDs subsequently occurring in controlled jobs. In actuality, some problem jobs that have been fixed will need further hazard control, and some covered MSDs will continue to occur in jobs that have not been fixed but will nevertheless not trigger implementation of the full program. The result of these simplifying assumptions is to overestimate the frequency with which a full program will be needed in the first years after the standard is implemented and to underestimate the frequency with which a full program will be needed in the out-years. Because this analysis only covers the first 10 years following the proposed standard's effective date, OSHA believes that these simplifying assumptions are likely to lead to an overestimate of both the benefits and costs. (In its cost analysis, OSHA assumes that employers will incur costs to investigate all MSDs that occur; thus, the simplifying assumptions used here are not carried forward into the cost analysis, which instead assumes that employers will assess the OSHA recordability and then the covered status of all MSDs occurring among their employees.)

OSHA estimates that employers will be required to fix approximately 7.7 million jobs in the first year the standard is in place, and a diminishing number every year thereafter. Over ten years, approximately 30 million jobs will be fixed. OSHA estimates that fixing these jobs will reduce the number of covered MSDs caused by these jobs by 50 percent per year (based on the effectiveness rate derived above) for the next ten years (the time horizon of this analysis). In the first 10 years, the proposed standard is therefore projected to avert approximately 3 million MSDs. By the tenth year the proposed standard is in place, it will have reduced the number of general industry MSDs by 26 percent, compared with the number of MSDs reported by the BLS for general industry in 1996.

OSHA estimates that the direct cost savings associated with each MSD, including the savings in lost productivity, lost tax payments, and administrative costs for workers' compensation claims, are \$22,500 per MSD (1996 dollars). These direct cost savings do not attribute a value or assign a monetary cost to the pain and suffering of injured or ill workers, losses to their families, or losses of the worker's ability to contribute at home, and are thus conservative estimates of these savings. Based on this estimate of the direct cost savings associated with each covered MSD avoided, the annualized benefits (using a discount rate of 7%) accruing in the first ten years the standard is in effect are estimated to be \$9.1 billion per year.

E. Costs of Compliance (Chapter V)

This chapter presents OSHA's estimates of the costs employers would incur to comply with the proposed ergonomics program rule. The costs reported are annualized costs measured in 1996 real dollars for the first 10 years the rule is in effect. To calculate annualized costs, non-recurring costs have been annualized using a discount rate of 7 percent for an estimated life of 10 years. The cost analysis does not account for any changes in the economy over time, or for possible adjustments in the demand and supply of goods, changes in production methods, investment effects, or macroeconomic effects of the standard. Taking account of all of these effects could increase or decrease the cost or benefit estimates presented here, although the macroeconomic effects of any rule whose costs are less than 0.05 percent of GNP are likely to be minimal. OSHA believes that its approach, *i.e.*, of determining the benefits and costs of the standard for industry as it is today, is the least

speculative and least controversial way of presenting the benefits and costs of the proposed standard.

OSHA relied on responses to a 1993 ergonomics survey (see Appendix II–A to Chapter II of the Preliminary Economic Analysis) of thousands of general industry employers to estimate the extent to which establishments within the scope of the standard already have implemented ergonomics programs involving the control of jobs. This current industry baseline was taken into account in calculating industry-by-industry and size-of-establishment cost estimates, *i.e.*, any costs employers have already incurred, and any benefits they have already accrued, to voluntarily implement such programs have not been attributed to the proposed rule.

Costs were calculated separately at the three-digit SIC code level for all industries. These industry-by-industry cost estimates account for differences among industries in terms of wage rates, turnover, baseline rates of compliance, and the MSD rate for the industry. To facilitate analysis of the impacts of the proposed rule on small businesses, costs were calculated separately for each of three size classes of establishments. The Initial Regulatory Flexibility Analysis (Section VIII. H. of this Preamble) provides a detailed summary of OSHA's unit cost estimates for each element of the standard.

Table VIII–3 presents the annualized costs of the proposed ergonomics program standard. As this table shows, the total annualized costs to society are \$3.4 billion, and the costs to employers are \$4.2 billion. (The difference in these cost estimates is accounted for by the fact that an annualized cost of \$875 million represents a shift in the costs employees are currently paying in the form of lost wages to costs that employers would be required to incur in the form of work restriction protection costs, *i.e.*, a shift in costs from employees to employers.) The job control provisions of the standard account for \$2.3 billion, or 54 percent of the standard's total costs, and the work restriction protection provision accounts for \$875 million, or 21 percent of this total.

BILLING CODE 4510-26-P

TABLE VIII-3

SIC	Industry	Familiarization and MSD Coverage Costs	Basic Program	Full Program	Job Fixes	SUBTOTAL (cost to society)	Work Restriction Protection	TOTAL (cost to employers)
710	Soil preparation services	\$4,987	\$6,476	\$35,359	\$103.643	\$150,466	\$91,498	\$241,964
	Crop services	\$57,711						\$5,197,071
	Veterinary services	\$111,426		,	. ,	. , ,		\$6,267,235
750	Animal serv., excpt vet.	\$33,281	\$24,234	\$242,781	\$662,335	\$962,631	\$203,076	\$1,165,707
	Lndscape & hort. services	\$446,243						\$30,381,372
	Timber tracts	\$9,390						\$589.058
	Forest products	\$2,388			\$143,886			\$200,949
	Forestry services Commerical fishing	\$14,054 \$14,682						\$660,032
	Fish hatcheries	\$1,380			,		. ,	\$662,291 \$111,384
	Hunting & trapping	\$2,701					,	\$99,324
	Crude petrol. & nat. gas	\$99,996						\$2,602,196
	Natural gas liquids	\$9,477						\$398,693
1380	Oil & gas field services	\$141,424	\$194,504	\$1,444,641	\$6,607,716	\$8,388,285	\$1,025,762	\$9,414,047
	Meat products	\$1,292,571						\$34,851,928
	Dairy products	\$290,536						\$8,208,027
	Presrvd fruits & vegetables	\$336,169		· · ·				\$10,025,305
	Grain mill products	\$268,330						\$6,834,758
	Bakery products Sugar and confect. prods	\$431,082 \$169,220				\$8,524,186 \$3,211,788		\$12,487,588 \$4,549,510
	Fats and oils	\$42,723			. ,			\$1,220,954
	Beverages	\$476,309						\$9,052,754
	Misc. food products	\$352.217		\$1,814,634				\$8,143,826
	Cigarettes	\$36,621						\$816,198
2120	Cigars	\$2,016	\$1,973	\$16,353	\$41,198	\$61,540	\$7,674	\$69,214
	Chewing & smoking tobacco	\$3,871		,				\$67,355
	Tobacco stemm. & redrying	\$8,889						\$223,753
	Brdwven fab. mills, cotton	\$153,345				\$2,430,229		\$3,267,589
	Broadwoven fabric mills	\$84,935			\$1,770,076			\$3,031,163
	Brdwvn fab. mills, wool Narrow fabric mills	\$12,264 \$38,341			\$240,228 \$404,408	\$369,691 \$705,011	\$66,897 \$275,322	\$436,588 \$980,333
	Knitting mills	\$227,250			\$4,460,433	\$6,546,701	\$1,803,827	\$8,350,528
	Tex. finishing, excpt wool	\$74,571		\$560,822	\$1,323,802		\$569,439	\$2,577,740
	Carpets and rugs	\$49,156			\$1,297,526		\$377,969	\$2,179,492
	Yarn and thread mills	\$90,869	\$68,818		\$1,990,103	\$2,894,267	\$766,120	\$3,660,386
2290	Misc. textile goods	\$76,312	\$73,124	\$644,138	\$1,366,090	\$2,159,665	\$531,245	\$2,690,910
	Men's & boys' suits & coats	\$33,934		\$222,330	\$373,337			\$949,413
	Men's & boys' furnishings	\$352,945		\$1,883,609	\$3,050,871	\$5,433,930		\$8,238,170
	Wm's & misses' outerwear	\$222,143		\$1,787,931	\$2,328,675	\$4,561,521	\$1,631,513	\$6,193,035
	Wm's & chldrn's undergarmnts	\$40,659 \$20,727			\$645,985			\$1,483,644
	Hats, caps, & millinery Girls' & chldrn's outerwear	\$20,727 \$22,136			\$173,942 \$436,384	\$353,233 \$688,529	\$208,095 \$299,964	\$561,328 \$988,493
	Fur goods	\$1,228		\$7,788	\$703	\$10,741	\$5,621	\$16,361
	Misc. apparel & accessories	\$39.652		\$274,268	\$491,478	\$835,516	\$341,331	\$1,176,847
	Misc. fab. textile prods	\$295,417	4 ,	\$2,042,306	\$4,008,768	\$6,565,067	\$2,378,172	\$8,943,239
	Logging	\$93,363		\$462,751	\$402,670	\$1,017,767	\$224,823	\$1,242,590
2420	Sawmills & planing mills	\$287,000		\$2,529,980	\$3,763,949	\$6,842,496	\$2,360,422	\$9,202,918
	Millwork & plywood	\$583,281		\$4,528,356	\$7,012,486	\$12,528,327	\$4,814,627	\$17,342,953
	Wood containers	\$56,634		\$672,815	\$832,834	\$1,624,892	\$700,480	\$2,325,372
	Wood bldings & mobile homes	\$226,958		\$1,380,386	\$3,153,345	\$4,845,181	\$1,838,941	\$6,684,122
	Misc. wood products	\$146,568		\$1,323,917	\$1,831,541	\$3,432,054	\$1,776,602	\$5,208,656
	Household furniture	\$459,522		\$3,133,991	\$6,229,989	\$10,036,630	\$6,212,126	\$16,248,756
	Office furniture Pub blding & related furn.	\$174,209 \$189,745		\$979,383 \$758,473	\$1,966,554 \$1,216,464	\$3,189,942 \$2,199,001	\$1,818,118 \$2,400,525	\$5,008,060 \$4,599,526
	Partitions and fixtures	\$161,634		\$1,242,244	\$1,210,404	\$3,332,165	\$2,400,323	\$5,464,792
	Misc furniture and fixtures	\$72,016		\$527,579	\$848,365	\$1,498,794	\$774,678	\$2,273,471
	Pulp mills	\$11,424		\$107,993	\$280,466	\$413,031	\$111,883	\$524,915
	Paper mills	\$247,924		\$1,765,412	\$3,765,953	\$5,911,121	\$2,140,699	\$8,051,820
	Paperboard mills	\$52,638		\$492,099	\$1,034,327	\$1,654,459	\$444,921	\$2,099,380
2650	Paperbrd containers & boxes	\$341,820	\$321,545	\$2,823,669	\$4,842,285	\$8,329,319	\$3,480,788	\$11,810,106
	Misc. cnvrtd paper products	\$401,244		\$3,008,784	\$5,519,766	\$9,270,094	\$3,520,132	\$12,790,226
	Newspapers	\$438,601	\$509,171	\$4,174,010	\$8,718,626	\$13,840,408	\$4,002,609	\$17,843,017

TABLE VIII-3

SIC	Industry	Familiarization and MSD Coverage Costs	Basic Program	Full Program	Job Fixes	SUBTOTAL (cost to society)	Work Restriction Protection	TOTAL (cost to employers)
2720	Periodicals	\$86,785	\$111,521	\$916.865	\$956,982	\$2,072,152	\$753,383	\$2,825,535
	Books	\$146,049		- ,	\$2,307,355			\$5,444,833
	Miscellaneous publishing	\$58,441			\$601,677			
	Commercial printing	\$789,771						
2760	Manifold business forms	\$76,103		\$761,960	\$751,585	\$1,674.499	\$603,556	\$2,278,055
	Greeting cards	\$39,944			\$907,814			\$1,523,799
	Blankbooks & bookbinding	\$89,296			\$1,511,860			\$3,319,832
	Printing trade services	\$59,889			\$211,823			\$1,203,741
	Indust. inorganic chemicals	\$96,797 \$122,740			\$1,294,714 \$1,417,255			\$2,574,966 \$3,108,644
	Plastics mat. & synthetics Drugs	\$122,740			\$3,175,181			\$7,450,017
	Soap, clnrs, & toilet goods	\$173,485			\$2,111,037			\$5,041,549
	Paints & allied products	\$72,281			\$682,993			\$2,101,792
	Indust. organic chemicals	\$125,520			\$1,303,483			\$2,860,929
	Agricultural chemicals	\$40,787	\$31,766		\$452,629	\$782,056	\$241,451	\$1,023,507
2890	Misc. chemical products	\$138,254	\$97,315	\$801,899	\$1,128,929	\$2,166,396	\$880,254	\$3,046,650
2910	Petroleum refining	\$59,716		· · · · ·	\$1,805,294			\$2,842,044
	Asphit pavng & roofng mat.	\$40,114			\$968,332			\$1,695,212
	Misc. pet. & coal prods	\$9,003			\$289,620			\$465,984
	Tires and inner tubes	\$219,488			\$1,424,982			
	Rubber & plastics footwear	\$24,725			\$223,485 \$1,450,210			\$488,467
	Hose, bltng, and gaskets Fab. rubber prod., n.e.c.	\$143,626 \$266,659						\$3,067,784 \$5,694,221
	Misc plastics, n.e.c.	\$1,347,716			\$15,672,256			\$32,190,288
	Leather tan. & finishing	\$33,820			\$589,913			\$1,034,796
	Footwear cut stock	\$3,110		\$25,830	\$58,823	,		\$128,064
	Footwear, except rubber	\$65,979	,	,	\$1,624,062			\$3,024,541
	Leather gloves & mittens	\$6,700	\$4,470	\$43,163	\$42,981	\$97,313	\$84,666	\$181,979
	Luggage	\$8,752		,	\$187,250			\$414,688
	Hndbags & prsnal leathr gds.	\$9,358			\$304,038			\$593,413
	Leather goods, n.e.c.	\$14,962			\$260,087			\$647,189
	Flat glass	\$47,351			\$493,156			\$1,266,615
	Glass, pressed or blown	\$211,449 \$148,964			\$2,051,162 \$2,146,211			\$4,895,889 \$4,662,472
	Prod. of purchased glass Cement, hydraulic	\$28,128			\$442,401	\$705,117		\$868,727
	Structural clay products	\$72,612			\$918,782			\$1,939,023
	Pottery & related prods	\$105,087		\$531,420	\$1,344,773			\$2,766,970
	Concrete & plast. prdcts	\$349,702			\$5,057,981			\$10,941,438
	Cut stone & stone prods	\$29,602		\$235,326	\$338,425	\$634,667	\$180,071	\$814,738
3290	Misc. nonmet. mineral prods.	\$131,038	\$98,700	\$860,158	\$2,155,367	\$3,245,263	\$886,282	\$4,131,545
	Basic steel products	\$539,361		\$3,525,180	\$6,436,770			\$13,686,455
	Iron and steel foundries	\$436,536			\$3,432,151	\$6,049,263		\$9,351,449
	Primary nonfer. metals	\$73,026			\$879,707			\$1,875,674
	Secondary nonfer. metals	\$36,839			\$417,990			\$936,683
	Nonfer. rolling & drawing	\$389,851			\$3,935,671 \$2,164,493	\$6,350,051	\$2,425,542	\$8,775,592
	Nonfer. foundries (cstngs) Misc. primary metal prdcts	\$235,885 \$38,664		\$1,101,117 \$295,634	\$2,164,495 \$557,634		\$1,773,747 \$249,554	\$5,371,804 \$1,184,752
	Met. cans & ship. containers	\$78,724			\$919,556			\$2,135,293
	Cutlery, hndtis, & hardware	\$297,616			\$3,877,717		\$2,061,445	\$8,421,878
	Plumbing & heating fixtures	\$167,692			\$1,660,249			\$4,048,663
	Fab. struct. metal prdcts	\$849,767		\$6,855,786	\$11,168,871	\$19,567,575		\$26,007,372
	Screw machine products	\$219,273			\$2,116,672			\$5,840,663
	Met. forgings & stampings	\$824,129			\$8,679,062		\$5,659,519	\$20,285,253
	Metal services, n.e.c.	\$218,656		\$1,942,865	\$2,174,274			\$6,196,660
	Ordnance and access., n.e.c.	\$73,076			\$1,033.571	\$1,622,202		\$2,058,754
	Misc. fab. metal products	\$589,495			\$7,479,527		\$4,425,629	\$17,375,910
	Engines and turbines	\$220,541			\$1,991,508		\$1,320,904	\$4,768,256
	Farm & garden machinery	\$267,611			\$3,108,824			\$6,588,850
	Construct. & related mach.	\$454,768 \$582,427		\$2,880,890	\$5,709,236			\$12,495,792
	Metalworking machinery Special industry mach.	\$582,437 \$345,325			\$5,752,420 \$3,898,661	\$11,498,678 \$7,110,875		\$14,111,089 \$8,656,442

TABLE VIII-3

SIC	Industry	Familiarization and MSD Coverage Costs	Basic Program	Fuli Program	Job Fixes	SUBTOTAL (cost to society)	Work Restriction Protection	TOTAL (cost to employers)
3570	Computer & office equip.	\$289,582	\$179,785	\$1,910,387	\$4,544,423	\$6,924,177	\$1,103,833	\$8,028,010
	Refrig. & serv. indust mach.	\$518,937	\$201,047	\$2,811,471	\$6,359,093			\$12,363,365
	Industrial mach., n.e.c.	\$674,379		\$5,692,592				\$14,660,107
	Elect. dist. equipment	\$131,116	\$40,529	\$594,404	\$1,066,571	\$1,832,620	\$605,637	\$2,438,256
	Elect. indust. apparatus	\$392,662						\$6,283,325
	Household appliances	\$358,851	\$41,165	\$1,235,281	\$2,306,060	, .		\$4,936,022
	Elct. lghtng & wire equip.	\$361,387		\$1,550,582				\$5,611,641
	Household audio & vid. equip. Communications equipment	\$104,773		\$436,041	\$774,993 \$2,971,302			\$1,637,998
	Electrnic compnnts & access.	\$268,372 \$636,637		\$1,354,173 \$3,325,890				\$5,340,881 \$12,418,064
	Misc. elect. equipment	\$377,907						\$5,736,202
	Motor vehicles & equipt.	\$6,110,272		\$19,067,888				\$48,318,866
	Aircraft and parts	\$1,059,333						\$13,957,517
3730	Ship, boat blding and repair	\$190,463	\$34,962	\$566,210	\$586,265	\$1,377,901	\$928,782	\$2,306,682
3740	Railroad equipment	\$113,000	\$12,212	\$400,980	\$448,930	\$975,122		\$1,588,327
	Motorcycles & bicycles	\$62,338		\$198,199			. ,	\$731,427
	Guided missiles	\$71,402						\$1,355,357
	Misc. transportation equip.	\$147,968 \$144,859	\$23,286 \$96,191	\$464,301 \$982,575	\$661,711	\$1,297,267 \$3,394,716		\$2,150,247 \$4,014,037
	Srch & navigation equipment Meas. & contriling devices	\$388,984	\$218,685	\$2,165,034				\$4,014,037 \$8,552,066
	Medical instrmnts & supplies	\$339,754		\$1,903,998			\$1,612,150	\$8,432,651
	Ophthalmic goods	\$40,265	\$18,210				\$221,269	\$909,196
	Photo. equip. & supplies	\$114,816	\$36,190	\$776,989	,		\$600,797	\$2,811,411
	Watches, clocks, & parts	\$4,192	\$2,796					\$134,887
3910	Jwiry, slvrwre, and plate	\$58,762	\$48,592	\$424,219	\$878,379	\$1,409,952	\$607,505	\$2,017,457
3930	Musical instruments	\$30,303	\$15,592	\$161,092				\$1,020,526
	Toys and sporting goods	\$253,054	\$127,950	\$1,322,435	\$3,039,197		\$2,971,917	\$7,714,553
	Office and art supplies	\$39,717	\$32,649	\$276,576			\$373,807	\$1,270,737
	Costume jewelry & notions	\$21,488 \$250,226	\$18,643	\$166,935	\$364,354	\$571,419		\$819,428
	Misc. manufactures Local & suburban trans.	\$259,336 \$270,438		\$1,920,586 \$3,177,413	\$3,892,492 \$16,349,789	\$6,283,101 \$20,274,770	\$3,200,145 \$3,743,337	\$9,483,246 \$24,018,108
	Taxicabs	\$14,951	\$18,710	\$155,751	\$927,276	\$1,116,687	\$106,769	\$1,223,456
	Intercty & rural bus trans.	\$23,248	\$40,727	\$247,503	\$2,189,167	\$2,500,645	\$286,125	\$2,786,770
	Bus charter service	\$14,224	\$38,954	\$229,616	\$1,010,765	\$1,293,558		\$1,454,794
4150	School buses	\$43,496	\$158,402	\$827,641	\$5,623,426		\$653,889	\$7,306,855
	Bus terminals	\$1,151	\$2,084	\$12,486	\$18,547	\$34,268	\$11,598	\$45,866
	Trking & Courier Service	\$1,991,571	\$3,193,985	\$20,696,026		\$183,609,250	\$19,927,167	\$203,536,417
	Pub. warehousing & storage	\$252,812	\$429,735	\$2,707,392	\$7,580,477	\$10,970,415	\$2,911,025	\$13,881,441
	Trucking terminal fac.	\$1,879	\$2,786	\$19,845	\$60,210		\$20,769	\$105,488
	Air trans., scheduled Air trans., nonsched.	\$3,141,829 \$28,911	\$1,654,817 \$50,403	na na		\$50,696,087 \$913,521	\$34,383,061 \$306,469	\$85,079,148 \$1,219,990
	Airports and services	\$151,961	\$228,651	na			\$1,857,214	\$7,949,012
	Pipelines, excpt natural gas	\$43,291	\$71,575	\$430,575	\$779,380	\$1,324,821	\$371,508	\$1,696,329
	Pass. trans. arrangements	\$130,767	\$80.858	\$675,387	\$1,180,784	\$2,067,796	\$433,400	\$2,501,195
	Freight trans. arrangements	\$148,131	\$273,075	\$1,912,863	\$4,538,363	\$6,872,431	\$1,346,468	\$8,218,900
4740	Rental of railroad cars	\$1,637	\$2,506	\$19,417	\$47,391	\$70,951	\$16,151	\$87,102
	Misc. trans. services	\$58,293	\$116,336	\$761,558	\$2,239,613	\$3,175,800	\$687,512	\$3,863,312
	Telephone communication	\$736,341	\$687,065	\$5,141,577	\$15,471,865	\$22,036,849	\$6,357,405	\$28,394,255
	Telegrph & other comm.	\$4,403	\$3,520	\$26,693	\$54,733	\$89,349	\$30,420	\$119,769
	Radio & TV broadcasting	\$89,118	\$114,740	\$598,802	\$713,401	\$1,516,060	\$612,917	\$2,128,977
	Cable & othr pay TV services	\$150,488	\$140,247	\$1,085,772	\$3,365,180	\$4,741,687	\$1,944,488	\$6,686,176
	Communication serv., n.e.c. Electric services	\$8,823 \$484,291	\$7,231 \$402,785	\$57,693 \$3,164,075	\$130,585 \$7,285,459	\$204,333 \$11,336,610	\$71,041 \$4,684,979	\$275,374 \$16,021,589
	Gas product. & distribution	\$209,739	\$402,783 \$161,388	\$1,260,935	\$7,285,459 \$2,777,015	\$4,409,076	\$4,084,979 \$1,957,335	\$6,366,411
	Comb. utility services	\$157,931	\$174,209	\$1,289,606	\$3,645,897	\$5,267,643	\$1,647,225	\$6,914,868
	Water supply	\$47,828	\$31,445	\$279,398	\$365,967	\$724,638	\$398,715	\$1,123,354
	Sanitary services	\$369,617	\$192,723	\$1,681,523	\$3,905,228	\$6,149,092	\$4,356,458	\$10,505,550
	Steam & air-cond. supplies	\$1,981	\$1,889	\$13,831	\$18,099	\$35,800	\$21,137	\$56,936
	Irrigation systems	\$3,846	\$2,313	\$20,862	\$23,444	\$50,465	\$27,529	\$77,993
	Motor vehicles	\$670,124	\$1,119,295	\$7,372,540	\$17,544,541	\$26,706,500	\$7,340,983	\$34,047,483
5020	Furn. & homefurnishings	\$270,260	\$420,597	\$2,778,495	\$5,450,047	\$8,919,399	\$2,891,441	\$11,810,839
	Lumber & construct. mat.	\$529,424	\$868,999	\$5,701,892	\$12,053,857	\$19,154,171	\$7,166,477	\$26,320,648

TABLE VIII-3

SIC	Industry	Familiarization and MSD Coverage Costs	Basic Program	Full Program	Job Fixes	SUBTOTAL (cost to society)	Work Restriction Protection	TOTAL (cost to employers)
				· · · · · · · · · · · · · · · · · · ·				
	Prof. & commercial equip.	\$767,460 \$250,863			\$19,071,169	· · ·		\$36,223,129
	Met. & minerals, excpt pet. Electrical goods	\$250,863 \$478,477			\$6,224,460 \$12,036,297			\$12,655,098 \$24,613,012
	Hardware supplies	\$470,424						\$21,157,742
	Mach., equipt, & supplies	\$1,169,252					\$11,848,377	\$49,965,358
	Misc. durable goods	\$465,035						\$20,713,707
	Paper and paper products	\$240,016	\$372,882	\$2,427,331	\$8,007,675	\$11,047,904		\$12,880,434
5120	Drugs, propriet., & sundries	\$195,812	\$263,578	\$1,750,403	\$5,626,906	\$7,836,699	\$1,208,244	\$9,044,943
	Apparel and notions	\$268,799				\$7,209,526		\$8,713,403
	Groceries & related products	\$1,527,746			\$42,961,160		\$14,326,055	\$72,832,496
	Farm-prod. raw materials	\$66,736			\$1,078,621			\$2,248,346
	Chemicals & allied prods Petrol. & petrol. prods	\$208,707 \$166,173			\$3,603,976 \$3,996,954			\$7,357,284
	Beer, wine, & dist. bev.	\$367,763			\$8,440,158			\$7,383,326 \$16,774,482
	Misc. nondurable goods	\$693,384			\$15,953,876			\$30,921,394
	Lumber & other blding mat.	\$699,520		\$8,503,116		· · ·	\$11.288,080	\$54,026,123
	Paint, glass, wallpaper strs	\$66,022			\$1,847,081	\$3,098,289		\$4,146,859
5250	Hardware stores	\$116,198	\$263,783	\$1,748,911	\$3,515,909	\$5,644,801	\$1,797,909	\$7,442,710
	Retail nurseries and gardens	\$98,921	\$211,193	\$1,384,171	\$4,074,662	\$5,768,946	\$1,366,958	\$7,135,904
	Mobile home dealers	\$75,960			\$2,286,762			\$4,373,670
	Department stores	\$1,456,112		\$18,543,511	\$86,647,527			
	Variety stores	\$148,025		\$1,991,237	\$2,637,282		\$2,864,574	\$8,004,993
	Misc. gen. merchandise strs.	\$202,970 \$2,935,417		\$2,836,343	\$8,674,125		\$2,975,324	\$15,157,380
	Grocery stores Meat and fish markets	\$2,935,417 \$69,086		\$26,283,328 \$561,701	\$113,882,170 \$1,239,539		\$47,341,032 \$585,028	\$194,675,511 \$2,545,677
	Fruit & vegetable markets	\$23,636	,		\$266,400		\$147,343	\$2,545,677 \$616,344
	Candy, nut, & confetnry strs	\$32,298			\$264,010		\$187,128	\$731,363
	Dairy products stores	\$15,944		\$90,534	\$122,416		\$75,394	\$316,946
	Retail bakeries	\$162,972			\$1,811,860		\$1,287,555	\$4,816,282
5490	Misc. food stores	\$65,862	\$58,657	\$414,300	\$521,922	\$1,060,742	\$362,575	\$1,423,316
	New and used car dealers	\$895,819		\$13,666,384	\$61,678,633	\$79,455,619	\$8,931,247	\$88,386,866
	Used car dealers	\$112,022		\$323,147	\$464,113	\$939,196	\$187,272	\$1,126,468
	Auto & home supply stores	\$382,532		\$5,571,912	\$15,653,650		\$5,007,197	\$27,461,415
	Gas service stations	\$550,926		\$6,601,353	\$12,641,485	\$20,709,510	\$5,664,091	\$26,373,601
	Boat dealers Rec. vehicle dealers	\$53,560 \$47,080		\$672,657 \$616 305	\$1,384,860	\$2,218,725 \$2,410,520	\$497,866	\$2,716,592
	Motorcycle dealers	\$20,053	· · ·	\$616,395 \$77,519	\$1,644,332 \$156,348	\$2,419,529 \$264,931	\$547,481 \$44,384	\$2,967,010 \$309,316
	Auto dealers, n.e.c.	\$6,423		\$21,672	\$41,515	\$72,348	\$12,298	\$84,647
	Men's & boys' clothing strs	\$57,123	\$69,153	\$561,816	\$763,952	\$1,452,045	\$249,329	\$1,701,374
	Women's clothing stores	\$232,823	\$213,332	\$1,480,170	\$1,757,782	\$3,684,107	\$536,675	\$4,220,782
	Wm's access.& specialty strs	\$48,236	\$33,257	\$242,898	\$231,625	\$556,017	\$84,389	\$640,405
5640	Chldrn's & infants' wear strs	\$33,654	\$40,250	\$267,092	\$542,086	\$883,082	\$96,966	\$980,049
	Family clothing stores	\$268,162	\$658,432	\$3,646,772	\$8,852,053	\$13,425,419	\$1,946,312	\$15,371,732
	Shoe stores	\$228,146		\$1,508,850	\$1,444,254	\$3,402,680	\$492,592	\$3,895,272
	Misc. apparel stores	\$49,834	\$24,788	\$190,112	\$194,717	\$459,451	\$68,416	\$527,866
	Furnitre & homefurnishng strs	\$699,700	\$1,473,531	\$9,311,645	\$22,284,325	\$33,769,201	\$4,439,257	\$38,208,458
	Household appliance strs Radio, TV, & comptr strs	\$126,596	\$237,972	\$1,369,086	\$3,324,919	\$5,058,573	\$545,741	\$5,604,314
	Eating & drinking places	\$322,158 \$4,248,762	\$528,607 \$7,266,370	\$3,541,892 \$42,553,440	\$7,962,991 \$70,883,331	\$12,355,649 \$124,951,904	\$1,355,193 \$22,914,838	\$13,710,842 \$147,866,742
	Drug stores	\$372,398	\$796,948	\$4,612,042	\$10,215,051	\$15,996,439	\$1,743,740	\$17,740,179
	Liquor stores	\$91,255	\$42,835	\$392,767	\$301,406	\$828,263	\$168,944	\$997,207
	Used merchandise stores	\$162,168	\$204,697	\$1,409,967	\$2,404,560	\$4,181,392	\$577,048	\$4,758,441
	Misc. shopping goods strs.	\$887,324	\$1,250,591	\$8,597,085	\$14,732,139	\$25,467,139	\$3,547,251	\$29,014,390
	Nonstore retailers	\$503,122	\$825,565	\$4,963,604	\$24,029,191	\$30,321,482	\$3,109,435	\$33,430,917
5980	Fuel dealers	\$87,883	\$181,195	\$1,268,193	\$4,122,069	\$5,659,339	\$560,282	\$6,219,621
	Retail stores, n.e.c.	\$535,805	\$538,601	\$4,091,752	\$6,973,613	\$12,139,771	\$1,567,049	\$13,706,820
	Central res. depository	\$19,144	\$24,128	\$165,488	\$372,874	\$581,634	\$158,978	\$740,611
	Commercial banks	\$620,662	\$835,361	\$4,935,074	\$8,888,205	\$15,279,302	\$2,394,004	\$17,673,306
	Savings institutions	\$128,150	\$141,972	\$843,489	\$1,035,567	\$2,149,177	\$366,166	\$2,515,343
6060	Credit unions	\$100,628	\$120,393	\$810,520	\$885,011	\$1,916,553	\$422,449	\$2,339,002
	Foreign banking	\$15,270	\$34,485	\$145,489	\$229,772	\$425,016	\$61,800	\$486,815

TABLE VIII-3

SIC	Industry	Familiarization and MSD Coverage Costs	Basic Program	Full Program	Job Fixes	SUBTOTAL (cost to society)	Work Restriction Protection	TOTAL (cost to employers)
6110	Federal credit agencies	\$8,492	\$5,013	\$34,195	\$49,581	\$97,282	\$13,935	\$111.216
	Personal cred. institutions	\$112,035	\$27,803	\$207,198	\$263,851	\$610,888	\$81,123	\$692,011
6150	Business cred. institutions	\$57,056		\$396,646	\$724,486			
	Mortgage bankers & brokers	\$157,167	\$110,887	\$777,704	\$879,280	\$1,925,038	\$313,295	\$2,238,332
	Security brokers & dealers	\$159,455			\$1,452,879		\$311,818	\$2,916,269
	Commodity contracts brokers	\$7,261	\$3,252	\$26,627	\$44,464		\$13,277	\$94,882
	Security & commod. exchanges	\$3,025	\$5,276	\$36,921	\$69,316		,	
	Security & commod. services	\$123,175	\$28,186	\$224,831	\$355,502		· · · · · ·	
	Life insurance Medical & health insur.	\$187,677 \$191,754	\$235,235 \$195,434	\$1,407,818 \$1,653,638	\$3,429,444 \$4,601,419		\$931,857 \$2,281,161	\$6,192,032 \$8,923,407
	Fire, marine, & caslty ins.	\$414,568	\$332,119	\$3,059,917	\$4,652,261	\$6,642,246 \$8,458,865		\$10,894,478
	Surety insurance	\$6,499	\$5,635	\$38,479	\$72,517	4		\$148,627
	Title insurance	\$29,427	\$34,115	\$231,572	\$301,887		\$199,132	\$796,133
	Pension and health funds	\$22,958	\$15,827	\$111,956	\$129,160		\$73,601	\$353,503
6390	Ins. carriers, n.e.c.	\$2,789	\$2,925	\$19,629	\$24,678			
6410	Insurance agents	\$757,305	\$322,150	\$2,557,541	\$2,192,452	\$5,829,448	\$1,074,351	\$6,903,799
	Real estate operators	\$745,191	\$872,979	\$7,055,751	\$12,868,326	\$21,542,247	\$3,265,756	\$24,808,003
	RE agents and managers	\$815,824	\$690,631	\$5,574,350	\$11,897,961	\$18,978,767	\$2,169,868	\$21,148,635
	Title abstract offices	\$37,586	\$48,876	\$364,140	\$235,700	,	\$143,450	\$829,752
	Subdividers & developrs	\$164,809	\$211,960	\$1,651,162	\$4,537,840		\$844,484	\$7,410,254
	Holding offices Investment offices	\$109,973 \$8,167	\$116,620	\$813,320	\$2,127,896	\$3,167,810	\$353,154	\$3,520,964
	Trusts	\$59,082	\$5,938 \$38,007	\$69,362 \$303,743	\$383,912 \$482,252	\$467,380 \$883,084	\$31,101	\$498,481
	Miscellaneous investing	\$53,744	\$29,185	\$237,240	\$402,232		\$128,345 \$96,823	\$1,011,429 \$932,823
	Hotels and motels	\$1,252,550	\$1,765,915	\$12,608,058	\$42,680,891	\$58,307,415	\$16,348,430	\$74,655,845
	Rooming & boarding houses	\$17,330	\$25,809	\$154,750	\$172,712	\$370,601	\$126,581	\$497,181
	Camps and rec. vehicle parks	\$16,921	\$5,171	\$54,269	\$129,092	\$205,454	\$41,783	\$247,237
7040	Membership-basis org. hotels	\$12,231	\$3,629	\$28,094	\$27,747	\$71,701	\$15,167	\$86,868
	Laundry & garment srvices	\$468,255	\$789,972	\$6,846,313	\$10,450,279	\$18,554,820	\$4,352,819	\$22,907,639
	Photo studios, portrait	\$50,880	\$42,265	\$378,061	\$944,847	\$1,416,052	\$361,206	\$1,777,258
	Beauty shops	\$224,867	\$107,624	\$1,030,277	\$1,373,722	\$2,736,490	\$654,226	\$3,390,716
	Barber shops	\$28,636	\$26,634	\$196,420	\$163,675	\$415,365	\$102,219	\$517,584
	Shoe repair	\$13,392	\$10,468	\$80,069	\$106,671	\$210,599	\$41,254	\$251,854
	Fun. service and crematories Misc personal services.	\$88,972	\$87,960 \$35,070	\$640,687 \$266,366	\$1,060,634	\$1,878,252	\$341,909	\$2,220,161
	Advertising	\$137,183 \$235,413	\$35,970 \$239,994	\$266,366 \$1,886,567	\$920,342 \$4,375,182	\$1,359,861 \$6,737,157	\$131,568 \$1,472,713	\$1,491,429
	Credit report.& collection	\$69,094	\$74,800	\$456,050	\$591,161	\$1,191,105	\$297,398	\$8,209,870 \$1,488,503
	Mailing, reprod, steno., serv	\$281,025	\$257,467	\$1,933,844	\$4,658,495	\$7,130,831	\$1,697,626	\$8,828,457
	Services to buildings	\$628,043	\$634,021	\$5,033,478	\$5,364,864	\$11,660,407	\$7,187,708	\$18,848,115
	Misc. equipt. rental	\$215,210	\$259,345	\$1,847,785	\$5,712,640	\$8,034,980	\$1,649,167	\$9,684,148
	Pers. supply services	\$640,818	\$1,623,943	\$7,848,843	\$59,345,512	\$69,459,117	\$6,215,022	\$75,674,139
	Comptr & data proc. services	\$718,770	\$559,503	\$4,167,141	\$9,421,916	\$14,867,330	\$2,016,630	\$16,883,961
	Misc. business services	\$590,380	\$587,373	\$4,843,727	\$17,179,287	\$23,200,768	\$4,444,159	\$27,644,927
	Auto rentals, no drivers	\$124,728	\$205,961	\$1,300,782	\$4,846,224	\$6,477,696	\$641,664	\$7,119,360
	Automobile parking	\$41,040	\$42,374	\$326,895	\$1,339,248	\$1,749,556	\$106,678	\$1,856,234
	Automotive repair shops	\$886,925	\$978,950	\$7,413,679	\$15,186,779	\$24,466,334	\$1,863,043	\$26,329,376
	Automotive serv., exc repair Electrical repair shops	\$183,481 \$158,028	\$335,697 \$243,078	\$2,372,396 \$1,761,330	\$6,070,140	\$8,961,714	\$1,495,848	\$10,457,562
	Watch and jewelry repair	\$11,782	\$11,285	\$1,761,339 \$88,236	\$5,467,305 \$126,849	\$7,629,750 \$238,152	\$892,065 \$36,642	\$8,521,815 \$274,794
	Reupholstery & furn. repair	\$41,646	\$32,828	988,290 na	\$326,022	\$400,496	\$107,400	\$507,897
	Misc. repair shops	\$317,624	\$511,068	\$3,682,545	\$10,337,609	\$14,848,846	\$1,916,580	\$16,765,426
	Motion picture production	\$336,437	\$295,610	\$4,360,858	\$10,643,414	\$15,636,318	\$2,155,898	\$17,792,216
	Motion picture dist.	\$50,910	\$70,707	\$441,887	\$776,095	\$1,339,599	\$467,747	\$1,807,346
	Motion picture theaters	\$127,253	\$314,744	\$1,984,981	\$2,170,895	\$4,597,873	\$1,616,051	\$6,213,923
	Video tape rental	\$204,854	\$418,048	\$2,346,539	\$713,797	\$3,683,238	\$1,745,730	\$5,428,968
	Dance studios & schools	\$48,181	\$71,072	\$460,552	\$451,053	\$1,030,858	\$252,972	\$1,283,830
	Prducrs, orch., entertainers	\$115,309	\$136,276	\$1,071,893	\$3,415,871	\$4,739,349	\$709,114	\$5,448,464
	Bowling centers	\$44,678	\$76,822	\$445,225	\$704,821	\$1,271,546	\$224,639	\$1,496,184
	Commercial sports	\$117,673	\$143,715	\$1,056,575	\$3,759,981	\$5,077,943	\$909,627	\$5,987,571
/990	Misc. recreation services	\$762,471	\$1,283,504	\$8,739,338	\$34,654,985	\$45,440,298	\$7,594,554	\$53,034,852
	Offices of medical doctors	\$1,393,281	\$1,355,048	\$10,068,080	\$26,817,760	\$39,634,170	\$6,350,341	\$45,984,511

 U^{n}

Total Cost of Compliance, by Provision of the Proposed Rule and 3-Digit SIC

SIC	Industry	Familiarization and MSD Coverage Costs	Basic Program	Full Program	Job Fixes	SUBTOTAL (cost to society)	Work Restriction Protection	TOTAL (cost to employers)
8030	Osteopathic physicians	\$35,075	\$15,032	\$128,267	\$179,195	\$357.570	\$77,167	\$434,736
8040	Other health practitioners	\$536,674	\$481,334	\$3,987,147	\$5,847,699	\$10,852.854	\$2,800,602	\$13,653,456
8050	Nursing & personal care fac.	\$3,759,898	\$2,114,261	\$24,074,294	\$77,752,250	\$107,700,702	\$51,294,314	\$158,995,016
8060	Hospitals	\$7,239,105	\$4,890,903		\$209,521,909	\$276,766.994	\$68,404,131	\$345,171,125
8070	Med. & dental labs	\$152,323	\$155,108	\$1,123,088	\$4,132,142	\$5,562,660	\$748,539	\$6,311,199
8080	Home hith care services	\$815,588	\$990,964	\$6,851,537	\$33,742,269	\$42,400,358	\$9,114,120	\$51,514,478
8090	Hith & allied serv., n.e.c.	\$290,769	\$448,678	\$2,834,519	\$9,416,424	\$12,990,390	\$2,145.692	\$15,136,082
	Legal services	\$1,078,509	\$636.931	\$4,975,954	\$6,296,553	\$12,987,947	\$1,839,321	\$14,827,269
8210	Elem. & secondary schools	\$252,669	\$536,448	\$2,408,558	\$7,409,246	\$10,606,920	\$1,315,740	\$11,922,661
	Colleges & universities	\$297,420			\$27,745,022			\$36,950,253
	Libraries	\$12,931				\$123,346		\$147,528
8240	Vocational schools	\$39,821			\$329,784	\$568,502		\$659,256
8290	Schools, n.e.c.	\$83,539	\$33,915	\$262,448	\$372,197			\$1,001,157
8320	Individual & fam. services	\$501,092	\$942,073	\$5,686,199	\$24,515,841	\$31,645,206	\$8,689,296	
8330	Job train. & related serv.	\$127,353			\$13,721,380			\$18,644,738
8350	Child day care services	\$294,739	\$474,979		\$5,616,982			\$13,661,574
	Residential care	\$603,128	\$1,135,315	\$6,226,790	\$29,787,259	\$37,752,492		\$51,440,382
8390	Social services, n.e.c.	\$119,886	\$201,304	\$1,338,684	\$5,819,126	\$7,479,000		\$9,045,724
8410	Museums & art galleries	\$47,270	\$66,558		\$1,239,604		\$632,280	\$2,425,886
	Bot. & zoolog. gardens	\$11,271	• •	. ,	\$821,371	\$964,903	\$199,648	\$1,164,551
	Business associations	\$101,194		\$453,625	\$593,807	\$1,208,527	\$303,599	\$1,512,126
	Prof. organizations	\$42,146		\$203,430	\$346,495	\$620,240		\$758,809
	Labor organizations	\$70,138			\$539,511	\$971,460	\$252,578	\$1,224,039
	Civic & social assoc.	\$213,175		\$2,421,858	\$5,697,880	\$8,647,454	\$2,230,603	\$10,878,058
	Political organizations	\$16,951			\$114,082	\$252,577	\$87,849	\$340,427
	Religious organizations	\$718,771	\$209,759		\$2,986,046	\$5,463,144	\$1,043,032	\$6,506,177
	Membership orgs., n.e.c.	\$62,510		\$750,596	\$3,132,955	\$4,045,172	\$717.630	\$4,762,801
	Eng. and arch. services	\$640,764	\$610,807	\$4,228,773	\$10,162,590	\$15,642,934	\$3,020,533	\$18,663,467
	Accntng, auditng, & bkeeping	\$680,660	· · · ·	\$3,690,408	\$9,984,888	\$14,843,479	\$3,180,317	\$18,023,796
	Research & testing services	\$347,366		\$3,817,933	\$15,079,435	\$19,803,244	\$3,906,451	\$23,709,695
	Management & pub. relations	\$753,839		\$5,792,697	\$25,689,167	\$32,948,400	\$5,564,929	\$38,513,329
	Services, n.e.c.	\$206,385		\$2,199,863	\$2,763,293	\$5,456,503	\$2,157,591	\$7,614,094
	TOTAL	\$108,632,674	\$106,997,692	\$823,597,643	\$2,317,443,741	\$3,356,671,750	\$875,526,111	\$4,232,197,861

Source: Office of Regulatory Analysis, OSHA, U.S. DOL

BILLING CODE 4510-26-C

Estimates of the costs of job control are presented as net costs, because OSHA has taken the benefits employers often accrue from productivity improvements associated with job controls as offsets to the costs of job control. OSHA estimates that the labor savings (productivity improvements) provided by the job controls the standard will require will amount to approximately \$1.3 billion per year in annualized savings.⁶ OSHA believes that many ergonomic interventions improve productivity, either because they reduce employee fatigue and relieve muscle pain (which means that the employee will do more work in less time), or because they involve automating portions of jobs in ways that can be expected to improve productivity. In addition to such direct effects on productivity, ergonomic interventions frequently offset the employers' cost for controls by:

• Reducing absenteeism because a worker is less likely to take time off to recover from muscle soreness, fatigue, etc.;

• Reducing turnover, particularly since new hires are more likely to find an ergonomically designed job within their physical capacity;

• Improving product quality because fewer errors are made when processes are more automated and demand less physical effort.

These positive productivity impacts are attested to by the experience of many employers (see the productivity tables in Chapter V of the Preliminary Economic Analysis). OSHA's 1993 ergonomics survey of general industry employers found that 30 percent of those employers who had implemented ergonomics controls reported that their ergonomics programs had had measurable positive impacts on productivity. On average, these employers (including the few employers who reported that their controls had negative impacts on productivity) reported a weighted average productivity improvement of 7 percent per intervention. A review of the case studies of ergonomics programs discussed in Chapter IV found that one program in four reported having produced an increase in productivity.

F. Economic Feasibility (Chapter VI)

The OSH Act requires the Agency to set standards for toxic materials and harmful physical agents (such as musculoskeletal risk factors) that are feasible, both technologically and economically. To demonstrate that a standard is feasible, the courts have held that OSHA must "construct a reasonable estimate of compliance costs and demonstrate a reasonable likelihood that these costs will not threaten the existence or competitive structure of an industry, even if it does portend disaster for some marginal firms" [United Steelworkers of America, AFL-CIO-CLC v. Marshall (the "Lead" decision)].

OSHA's analysis of economic feasibility is conducted on an establishment basis. For each affected industry, estimates of per-establishment annualized compliance costs are compared with per-establishment estimates of revenues and per-establishment estimates of profits, using two worst-case assumptions about the ability of employers to pass the costs of compliance through to their customers: the no cost passthrough assumption and the full cost passthrough assumption. Based on the results of these comparisons, which bound the universe of potential impacts of the proposed standard, OSHA then assesses the proposed standard's economic feasibility for establishments in all covered industries.

OSHA assumed that the establishments falling within the scope of the proposed standard had the same average sales and profits as other establishments in their industries. This assumption is reasonable because there is no evidence suggesting that the financial characteristics of those firms whose employees experience covered MSDs are different from firms that do not have covered MSDs among their workforce. Absent such evidence, OSHA relied on the best available financial data (those from the Bureau of the Census (Ex. 28–6) and Robert Morris Associates), used commonly accepted methodology to calculate industry averages, and based its analysis of the significance of the projected economic impacts and the feasibility of compliance on these data.

The analysis of the potential impacts of the proposed standard on before-tax profits and sales shown in Table VIII– 4 is a screening analysis because it simply measures costs as a percentage of pre-tax profits and sales under the worstcase assumptions discussed above, but does not predict impacts on these before-tax profits or sales. The screening analysis is used to determine whether the compliance costs potentially associated with the proposed standard could lead to significant impacts on affected establishments. The actual impact of the proposed standard on the profit and sales of establishments in a given industry will depend on the price elasticity of demand for the products or services of establishments in that industry.

Table VIII–4 shows that the potential impacts of the proposed standard on average industry profits are small, even under the worst-case scenario of no cost passthrough. For all industries as a whole, annualized compliance costs are 0.6 percent of profits. Compliance costs potentially exceed 5 percent of profits only for 10 industry groups, and they exceed 10 percent of profits only in one industry (SIC 561, Men's and boy's clothing stores). This potential impact is accounted for in this industry by the fact that, as reported by Robert Morris Associates (RMA), this industry's profits are extremely small—0.1 percent of sales (compared with an average profit of 4.89 percent for all industries).

Based on the data for establishments in all industries shown in Table VIII–4, OSHA preliminarily concludes that the proposed ergonomics program standard is economically feasible for the industries covered by the standard. OSHA reaches this conclusion based on the fact that, even under the worst case scenarios of full cost passthrough and no cost passthrough, respectively, impacts on average industry revenues are only 0.03 percent, and impacts on average profits are only 0.6 percent. In only one industry, SIC 561, do worst-case profit impacts exceed 10 percent and, as discussed above, this industry's profits are abnormally low (only 0.1 percent of sales). The average annual profit per establishment for the establishments in SIC 561 is \$721, by far the lowest profit for any of the approximately 300 industries shown in Table VIII–4.

BILLING CODE 4510-26-P

⁶OSHA estimated productivity impacts by determining the average percentage reduction from gross costs caused by productivity in a set of examples of ergonomic interventions. Please see the Preliminary Economic Analysis, particularly Tables V–17 through V–19, for details.

		and all	and all Affected	Establishments	hments								_
						For	All Establishments		For Affecte	For Affected Establishments (Those with MSDs)	hose with MSDs)		
		Annualized	Revenues	ė		Annualized Com-	Annualized Com-		Total Number	Annualized	Annualized	Annalized	_
		Compliance Costs for all	for all Establishments	Pronts as a Percentage	Profits	pliance Costs as a Percentage of	pitance Costs as a Percentage of	Conputance Cost per	or Attected Establishments	Percent of	Percent of	Affected	_
SIC	Industry	Establishments	(\$1,0005)	of Revenues	(\$1,000s)	Revenues	Profits	Establishment	over 10 years	Revenues	Profits	Establishment	_
710	Soil prep. services	\$241,964	\$932,972	6.0%	\$55,698	0.03	0.0	\$377	268	0.06	1.04	\$902	_
720	Ŭ	\$5,197,071	\$5,966,617	7.9%	\$471,363	0.09	=	S1,257	1,848	0.19	2.47	\$2,812	_
740	Veterinary services	\$6,267,235	\$7,693,839	8.7%	\$669,364	0.08	0.9	\$275	8,982	0.21	2.38	8698	_
750		\$1,165,707	\$1,821,371	6.0%	\$108,736	0.06		S112	1,704	0.39	6.52	5684	_
780		\$30,381,372	S19,389,342	4.4%	5853,131	0.16	3.6	S446	22,430	0.48	10.82	S1,355	_
810		\$589,058	5851,843 50 / 1 1 1	3.1%	\$26,322	0.07		2895	260	0.23	7.42	32,266	_
830		S200,949	5247,111	3.1%	57,636	0.08	9.6	S1,467	45	57.0	8.04 2 4 8	34,484 51 407	_
850	Forestry services	\$660,032 \$660,032	51,069,094 51 343 346	3.1%	551,655 567 167	90.0 V 0.0	0.2	1740	347	17.0	0.00	104'10 81 910	_
000		111384	547 643	20°5	201,102	0.18	96	S1.172	16	0.54	10.80	23.522	_
026	-	S99.324	\$167.605	5.0%	S8.380	0.06	21	\$293	67	0.30	5.97	S1,475	_
1310		\$2,602,196	\$59,652,592	5.7%	\$3,406,163	0.00	0.1	SUUS	696.1	0.02	0.43	S1,901	_
1320	_	£693865S	\$41,021,720	4.8%	\$1,977,247	0.00	0.0	S712	239	0.00	0.05	\$1,667	_
1380	-	\$9,414,047	\$9,630,581	2.0%	\$188,759	0.10	5.0	\$1,074	1,917	0.45	22.80	54,911	_
2010		\$34,851,928	S117,204,932	2.3%	\$2,695,713	0.03	6 .1	311,316	824	0.11	4.84	542,320	_
2020		\$8,208,027	\$59,676,113	2.2%	S1,312,874	0.01	0.6	\$4,364	518	0.05	1.1	\$15,860	_
2030	Presrvd fruits & vegetables	\$10,025,305	\$47,486,808	4.2%	\$1,994,446	0.02	0.5	\$4,973	523	0.08	1.94	S19,174	_
2040	-	\$6,834,758	\$55,960,493	2.7%	\$1,510,933	0.01	0.5	\$2,626	726	0.04	1.62	\$9,412	_
2050		\$12,487,588	S31,963,430	2.2%	\$703,195	0.04	8 . 1	\$3,545	874	0.16	7.16	514,291 515 252	_
2060		54,549,510	S22,593,884	4.6%	916,950,18	0.02	9.9	54,143	812	90'n	57.1 57.0)00°010	_
0107		406'077'16	041,22,126	7.6.7	207/000C	10.0	7.0	904'76	EDK	70'0	001	101 913	_
10002	Deverages Mire food moduots	+C/'7CN'66	537 067 010	9/ C' 14	210/10/170 1100 770			100C'CT	1001	000	2 96	S8.138	_
2110	-	5816.198	\$25,695,548	3.9%	\$1.002.126	0.00	0.1	\$54.413	4	0.0	0.31	\$204,270	_
2120	-	\$69,214	\$315,743	3.9%	\$12,314	0.02	0.6	\$1.473	•••	0.13	3.42	\$8,964	_
2130	-	567,355	\$1,544,972	3.9%	\$60,254	0.00	0.1	\$2,591	9	0.02	0.46	S10,572	_
2140		\$223,753	\$3,104,375	3.9%	S121,071	0.01	0.2	\$6,992	•	0.02	0.64	\$24,180	_
2210		\$3,267,589	56,018,357	3.6%	\$216,661	0.05	1.5	166'13	154	0.15	4.04	\$21,270	_
2220		\$3,031,163	\$9,703,013	2.4%	\$232,872	0.03	.	\$6,618	170	0.08	3.51	S17,823	_
2230		\$436,588	S1,720,695	2.4%	541,297	0.03	= :	54,410		0.07	2.78	511,606	_
2240		55,0862	51,485,068	1.3%	005'61S	0.0		900'N	111	9 19	50.21	38,4UI C10 001	_
0966	The finishing acout mod	870'000'86 071 113 13	51/,414,105 57 408 188	2.176	3404,/01	60'D		547'HC	10/	110	15 B	250.02	_
2270	Ŭ	\$2.179.492	\$12,446.310	1.7%	\$211.587	0.02	9	\$4,503	168	0.05	6.97	\$12,956	_
2280		\$3,660,386	\$12,173,797	4.0%	\$486,952	0.03	0.8	\$6,225	151	0.07	4.04	S14,548	_
2290		\$2,690,910	\$8,817,910	2.4%	S211,630	0.03	13	\$2,664	380	0.08	3.38	S7,074	_
2310		S949,413	S1,906,167	4.0%	S76,247	0.05	1.2	\$3,240	87	0.17	1.52	\$10,959	_
2320	Men's & boys' furnishings	\$8,238,170	\$15,125,809	3.2%	\$484,026	0.05	1:7	\$3,901	665	0.17	5.40	\$12,386	_
2330		S6,193,035	\$19,500,842	2.0%	\$390,017	0.03	1.6	\$692	2,390	0.12	5.95	\$2,591	_
2340		\$1,483,644	\$2,918,268	2.1%	\$64,202	0.05	3	886'83	116	0.16	7.43	512,821	_
2350		S561,328	51,098,786	4.3%	547,248	0.05	23	51,473	2	0.18	12.4	567,68	_
2360		5988,493	52,258,886	1.4%	531,624	0.04	1.5	51,690	174	0.15	10.51	790'55	_
0167	Miss more B.	100016	070'7610	747 6	074'FC	0.01		1716	97	0.0		C4 480	_
0.027		150,011,16	1009 040 CCS	24F C	1010CSS	0.0	1	1015	1460	0.14	6.02	12915	_
2410		S1.242.590	S15.538.413	1.9%	\$605.998	0.01	0.2	587	2.002	0.06	1.46	S621	_
2420		\$9.202.918	\$25.776.399	3.8%	\$979,503	0.04	0.9	\$1.508	2.260	0.10	2.54	\$4,072	_
2430		S17,342,953	\$31,414,582	3.7%	\$1,162,340	0.06	1.5	\$1,816	3,534	0.15	4.03	\$4,908	_
2440		\$2,325,372	\$4,006,433	3.6%	S144,232	0.06	1.6	\$822	1,076	0.15	4.24	\$2,160	_
2450	Wood bldings & mobile homes	\$6,684,122	\$12,663,722	3.7%	\$468,558	0.05	1.4	S6,402	388	0.14	3.84	S17,215	_

 Table VIII-4
 Estimated Economic Impact of the Proposed Ergonomics Standard on All Industries

		Annalized	Revenues			For Annualized Com-	All Establishments Annualized Com-	ts	For Affected Total Number	For Affected Establishments (Those with MSDs) Jumber Annualized	hose with MSDs) Annualized	Annualized
		Compliance	for all	Profits as a		pliance Costs as	pliance Costs as	Compliance	of Affected	Costs as a	Costs as a	Cost per
SIC	Industry	Costs for all Establishments	Establishments (S1,000s)	Percentage of Revenues	Profits (S1,000s)	a Percentage of Revenues	a Percentage of Profits	Cost per Establishment	Establishments over 10 years	Percent of Revenues	Percent of Profits	Affected Establishment
2490	Mise wood products	\$5.208.656	\$13,133,205	28%	012 2913	104	14	11 473	1151	0 1 C	34.7	61 510
2510	Household furniture	\$16,248,756	S24,242,412	2.9%	\$703,030	0.07	13	\$2,954	1.585	0.23	8.02	\$10.249
2520	Office furniture	\$5,008,060	\$9,836,788	3.9%	\$383,635	0.05	6.1	\$4,848	316	0.17	4.27	\$15,843
2530	Pub blding & related furn.	\$4,599,526	\$6,139,247	3.0%	\$184,177	0.07	2.5	S10,244	151	0.22	7.44	\$30,520
2540	Partitions and fixtures	SS,464,792	58,109,037	3.0%	S243,271	0.07	11	S1,824	169	0.22	62.7	\$5,871
2590	Misc furniture and fixtures	\$2,273,471	\$4,857,016	3.0%	\$145,710	0.05	1.6	\$1,610	436	0.15	5.05	\$5,216
2610	Pulp mills	\$524,915	\$5,810,924	3.8%	\$220,815	0.01	0.2	\$8,466	ង	0.02	0.64	\$22,716
2620	Paper mills	\$8,051,820	\$35,582,333	4.7%	S1,672,370	0.02	0.5	\$23,406	142	0.05	1.17	\$56,681
2630	Paperboard mills	S2,099,380	519,899,897	4.7%	5935,295	0.01	0.2	59,208 51204	86	0.02	0.52	\$21,519
0190	Reperting containers or poxes Miss counted assest products	001,010,116	540,019,000	4.0.4 7.1	00/'000'15	000 100	/ 0	407'4C	961,1	0.0	6/-1 1.73	8/8/6C
2710	Mewspapers	S17.843.017	\$37,006.756	5.0%	S2.220.405	50.0	20 80	117'85	3 294	0.00	107	857,016
2720	Periodicals	\$2,825,535	\$26.525.283	3.7%	\$981.435	0.01	0.3	5489	1501	0.04		51.882
2730	Books	S5,444,833	\$26,774,751	4.0%	51,070,990	0.02	0.5	S1,530	1,105	0.07	1.64	\$4,925
2740	Miscellaneous publishing	\$1,577,673	\$10,624,468	5.1%	\$541,848	0.01	0.3	\$484	866	0.06	1.10	51,821
2750	Commercial printing	\$22,314,783	S66,006,851	3.3%	\$2,178,226	0.03	1.0	S648	12,615	0.09	2.80	S1,769
2760	Manifold business forms	\$2,278,055	57,941,418	2.7%	S214,418	0.03	11	\$2,501	432	0.06	2.24	\$5,268
2770	Greeting cards	S1,523,799	54,434,535	3.8%	\$168,512	0.03	0.9	\$10,656	55	0.09	2.33	\$27,512
08/2	Blankbooks & bookbinding	268'616'63	\$5,222,155	3.8%	S198,442	0.06	1.1	S2,097	106	0.14	3.75	S4,703
	Printing trade services	51,203,741	54,984,730	3.0%	5149,542	0.02	8.0	2350	803	0.10	3.44	S1,499
0187	Indust. morganic chemicals	52,574,966	550,002,480 557 333 671	4.1%	51,230,102	0.0	0.2	S1,852	245	0.05	61.1	510,511
0707	Flasues mai. & synthetics	50'100'01'CC	1/6,000,/00	2.0.C	770000075 52 400 101	10.0		94C'7C		0.0	4C.0	BCC'/ 10
2840	Soan churs & toilet woods	\$5.041.549	548.294.820 \$48.294.820	2.9%	\$1,400.550	0.0	1.0 7 G	100,94	010 447	0.04 0.06	0/3	270,926
2850	Paints & allied products	\$2,101.792	517.587.225	2.8%	S492.442	0.01	0.4	51.421	299	0.06	2.11	\$7,018
2860	Indust. organic chemicals	\$2,860,929	\$79,254,515	3.3%	\$2,615,399	0.00	0.1	\$3.024	661	0.02	0.54	S14.814
2870	Agricultural chemicals	\$1,023,507	\$22,569,700	3.4%	\$767,370	0.00		S1,091	173	0.02	0.72	\$5,905
2890	Misc. chemical products	\$3,046,650	\$27,864,576	3.8%	\$1,058,854	0.01	6.0	\$1,187	764	0.04	0.97	686'85
2910	Petroleum refining	\$2,842,044	\$145,808,878	3.1%	\$4,520,075	0.00	0.1	\$10,335	121	0.00	0.14	S23,466
2950	Asphit paving & roofing mat.	\$1,695,212	\$9,765,070	3.3%	\$322,247	0.02	0.5	\$1,239	505	0.04	1.35	\$3,170
0662	Misc. pet. & coal prods	5465,984	56,900,468	3.7%	\$255,317	0.01	0.2	21,000	160	0.02	0.53	\$2,908
0100	Butter Purpose	191,108,55	512,649,425 5200 070	5.9%	5495,528	0.0	8.0	522,268 52 000	4:	0.11	2.82	581,275
3050	Rubber in pressure rootweet	\$3.067.784	S8.004.186	4.4%	\$352.184	0.04		000'9t	10	07.0	116	51,420 513 480
3060	Fab. rubber prod., n.e.c.	\$5,694,221	\$13,765,033	3.9%	\$536,836	0.04	3 3	S3 223	1	0.15	3,88	S11.792
3080	Misc plastics, n.e.c.	\$32,190,288	\$106,907,067	3.4%	\$3,634,840	0.03	0.9	\$2,359	4,168	0.10	2.90	\$7,723
3110	Leather tan. & finishing	\$1,034,796	\$2,738,038	1.7%	\$46,547	0.04	2.2	\$3,017	129	0.10	5.90	58,004
3130	Footwear cut stock	\$128,064	\$213,944	1.8%	\$3,851	0.06	3.3	S1,829	27	0.15	8.52	S4,687
3140	Footwear, except rubber	\$3,024,541	\$3,634,490	1.9%	S69,055	0.08	4	\$8,001	148	0.21	11.12	S20,489
22	Leather gloves & mittens	5181,979	S149,789	1.8%	\$2,696	0.12	6.7	\$2,637	53	0.29	16.19	S6,325
1200	Luggage Hadhare & armal laster ada	5414,088	51,007,874	9/ B. I	518,142	0.04	2.3	51,589	66 1	0.12	6.39	54,445 67 305
0616	leather coode n.e.c.	5647 180	2661 476	1 8%	201010	0.0		00/10		17.0	0/-EI	107'CT
3210	Flat glass	\$1,266,615	\$2,709,081	4.5%	\$121,909	0.05	1.0	515.637	12	0.14	3.10	\$46,637
3220	Glass, pressed or blown	\$4,895,889	\$9,244,687	6.8%	\$628,639	0.05	0.8	\$8.312	168	0.19	2.74	\$29,227
3230	Prod. of purchased glass	\$4,662,472	\$9,109,494	4.4%	\$400,818	0.05	11	\$2,843	479	0.18	3.99	\$9,741
3240	Cement, hydraulic	S868,727	\$4,720,190	4.5%	S212,409	0.02	0.4	\$3,761	98	0.05	1.18	\$10,878
3250	Structural clay products	\$1,939,023	\$3,232,723	6.0%	S 193,963	0.06	1.0	S3,270	208	0.17	2.85	515,92
3260	Pottery & related prods	\$2,766,970	701,076,62	4.5%	\$151,659	0.08	1.8	\$2,306	339	0.29	6.45	58,151
3270	Concrete & plast. prdcts	S10,941,438	\$29,948,845	4.3%	\$1,287,800	0.04	0.8	\$1,152	3,309	0.10	2.44	70E.ES

Table VIII-4 Estimated Economic Impact of the Proposed Ergonomics Standard on All Industries and all Affected Establishments

-

		and all	and all Affected	Establis	Establishments							
						For	All Establishments		For Affected	For Affected Establishments (Those with MSDs)	hose with MSDs)	
		Annualized	Revenues			4	Annualized Com-		Total Number	Annualized	Annualized	Annualized
		Compliance	for all E-tablishments	Profits as a	Dunfite	pliance Costs as a Porcentaria of	pliance Costs as a Percentage of	Compliance Cost ner	of Affected Fatshichments	Costs as a Percent of	Costs as a Percent of	Cost per Affected
SIC	Industry	Establishments	(\$1,000s)	of Revenues	(\$1,000s)	Revenues	Profits	Establishment	over 10 years	Revenues	Profits	Establishment
3280	Cut stone & stone prods	5814.738	\$1.218.989	4.2%	\$51,198	0.07	1.6	\$761	348	0.21	4.90	\$2,341
3290	Misc. nonmet. mineral prods.	\$4,131,545	\$12,831,147	5.7%	S75, 1575	0.03	0.6	\$2,584	507	0.10	1.78	58,144
3310	Basic steel products	\$13,686,455	\$69,010,676	4.7%	\$3,243,502	0.02	0.4	\$10,659	337	0.08	1971	\$40,584
3320	Iron and steel foundries	\$9,351,449	\$15,484,686	4.7%	S727,780	0.06	23	58,062	347	0.20	4.30 2.5	016,016
3330	Primary nonfer metals	\$1,875,674 5037 203	Si7,465,720	4.5%	5785,957 5770 740	0.01	0.2	266,98	5 5	0.04	0.93 1 10	6/7'0PC
0900 0900	Secondary nonrer, metals	000'00'KK	00C'17C'/C	9/0/C	20/0/72 23 242 287	0.07		57 947	000	0.07	011	\$27.412
0655	Nonfer, foundries (cenne) Nonfer foundries (cenne)	26°°′′′26	540,4/0,554 \$9,611,068	3.7%	\$355.610	0.0 0.0	51	55.52	920 476	0.20	5.27	S11.278
0611	Mise primary metal pricts	51.184.752	S4.169.927	0.5%	521.267	0.03	5.6	51,251	283	0'0	18.62	54,181
3410	Met. cans & ship. containers	\$2,135,293	\$13,004,892	2.8%	\$364,137	0.02	0.6	\$4,909	166	0.04	1.54	\$12,850
3420	Cuttery, hndtls, & hardware	S8,421,878	\$17,122,208	4.7%	S804,744	0.05	1.0	S3,443	876	0.14	2.92	\$9,611
3430	Plumbing & heating fixtures	S4,048,663	\$7,375,857	3.8%	S280,283	0.05	1.4	\$5,885	257	0.15	3.87	S15,746
3440	Fab. struct. metal prdcts	S26,007,372	\$56,840,749	4.0%	\$2,273,630	0.05	:	\$1,950	4,927	0.12	3.10	\$5,279
3450	Screw machine products	\$5,840,663	S11,596,795	3.9%	\$452,275	0.05	1.3	\$2,245	1,012	0.13	3.32	\$5,772
3460	Met. forgings & stampings	\$20,285,253	\$40,752,728	4.5%	S1,833,873	0.05	F	S5,491	1,417	0.13	2.88	S14,315
3470	Metal services, n.e.c.	\$6,196,660	\$12,900,758	5.7%	S735,343	0.05	0.8	S1,121	2,013	0.13	1.51	20,02
3480	Ordnance and access, n.e.c.	\$2,058,754	54,686,212	4.4%	\$206,193	0.04	9. 3	54,700 53,700	132	61.9	10.0	49C'CIC
3490	Misc fab metal products	517,375,910	538,754,246	4.8.4	51,860,204	0.04	6	165,28	1/6/7	0.1J	+0.7	30,/36 616 766
3510	Engines and turbines	54,768,250	510,985,030	4.4	000°/4/0	0.0	0.0	709/716	671	0.10		007'000
0266	Farm & garden machinery	000,000,000 (17,405,702)	511,0/1,144 513 857 157	4.1.% 4.0%	51.697.858	0.04	7.0	51.750 51.750	1.127	0.11	2.16	511.092
1540	Matchine machines	\$14 111 USO	AT 1 24 863 714	46%	51.603.709	0.04		201.125	1.901	0.12	2.66	\$3.617
3550	Special industry mach	58.656.442	\$29,950,693	4.5%	S1.347,781	0.03	0.6	\$1,807	1,544	0.09	1.99	\$5,607
3560	General indust. mach.	\$13,075,736	\$38,890,135	4.5%	\$1,750,056	0.03	0.7	22,987	1,492	0.10	2.19	S8,761
3570	Computer & office equip.	\$8,028,010	S72,679,343	3.3 %	\$2,398,418	0.01	6.9	\$3,801	554	0.04	1.28	S14,499
3580	Refrig. & serv. indust mach.	\$12,363,365	\$36,688,548	2.0%	\$733,771	0.03	1.7	\$5,505	746	0.10	5.07	S16,564
3590	Industrial mach., n.e.c.	\$14,660,107	\$35,100,649	5.5%	S1,930,536	0.04	0.8	S567	5,982	0.18	3.28	\$2,451
3610	Elect. dist. equipment	\$2,438,256	\$11,273,986	4.0%	\$450,959	0.02	0.5	52,787	1 9	0.12	2.85	514,851
3620	Elect. indust. apparatus	S6,283,325	S21,854,697	4.0%	5874,188	0.03	0.7	SZ,780	416	0.16	0.5 07.5	101,614
3630	Household appliances	34,936,022	5/5,005,125	3.4%	000 120 13	70'0		414'01C				514 014
1450	trict. Igning & wire equip. Unitability and a south	140,110,05	111 912 213	× 0.4	5809.251	100	0.2	S2.010	136	0.07	121	512.018
3660	riouscione autor e via equip. Communications equipment	\$5.340.881	\$57.675.808	5.4%	\$3,114,494	10.0	13	52,531	337	0.06	1.07	\$15,840
3670	Electrnic compunts & access.	\$12,418,064	\$103,870,202	5.4%	\$5,608,991	0.01	0.2	51,890	1,115	0.07	1.30	\$11,137
3690	Misc. elect. equipment	\$5,736,202	S26,674,704	5.0%	\$1,333,735	0.02	0.4	\$3,208	296	0.13	2.60	S19,407
3710	Motor vehicles & equipt.	\$48,318,866	\$339,576,992	3.9%	S13,243,503	0.01	6.4	\$9,570	630	0.11	1.92	576,717
3720	Aircraft and parts	\$13,957,517	593,016,989	4.3%	157,999,52	20.0	C 1	58,244	109	61.0 31.0	00.0	967'79¢
05/5	Ship, boat biding and repair	250,000,25	060,020,050 20,022,050	2.0% / 10 / 10	100//176	40.0		7000	90 1	010	10.1	\$63 379
3750	Kaliroad equipment	170'000'10	070'00'00'00'	7.0.7	170010	70'D		10110	6 E	0.21	5.54	S18.976
3760	Guided missiles	125.255.12	\$18.052.173	3.8%	\$685,983	10.0	0.2	\$12.908	: =	0.07	1.82	\$118,636
3790	Misc. transportation equip.	\$2.150.247	\$8,420,402	3.8%	\$19,975	0.03	0.7	\$1,894	186	0.16	4.09	\$11,541
3810	Srch & navigation equipment	\$4,014,037		4.7%	S1,416,212	0.01	0.3	\$5,767	134	0.07	1.47	\$29,875
3820	Meas. & contriling devices	\$8,552,066		5.3%	\$2,105,475	0.02	0.4	51,799	1,022	0.10	1.89	S8, 364
3840	Medical instrmnts & supplies	58,432,651	\$49,607,297	6.2%	\$3,075,652	0.02	0.3	\$1,886	892	0.09	1.37	\$9,45 8
3850	Ophthalmic goods	\$909,196		4.2%	\$119,711	0.03	0.8	\$1,549	120	0.16	3.70	\$7,551
3860	Photo equip & supplies	\$2,811,411	ŝ	5.3%	S1,012,497	0.01	3	S3,899	129	0.08	1.56	S21,876
3870	Watches, clocks, & parts	S134,887		5.6%	543,020	0.02		1965	17	60.00 7.10	1.00	600'CC
3910	Jwiry, sivrwre, and plate	\$2,017,457	S6,261,321	2.8%	515,512	0.03	23	1178	641	0.14	50.6 26.6	141,05
930	Musical instruments	51,020,526	51,515,948	•40.0	095,546	0.0	F.4	009'16	90		00.4	
												_

Estimated Economic Impact of the Proposed Ergonomics Standard on All Industries

Table VIII-4

						For	All Establishments		For Affecte	For Affected Establishments (Those with MSDs)	hose with MSDs)	
		Annualized	Revenues			Annualized Com-	•		Total Number	Annualized	Annualized	Annualized
		Compliance	for all	Profits as a	i	pliance Costs as	pliance Costs as	Compliance	of Affected	Costs as a	Costs as a	Cost per
SIC	Industry.	Costs for all Fetablichmente	Establishments (S1 0004)	Percentage of Revenues	(SI 000c)	a Percentage of Revenues	a Percentage of Profits	Cost per Fetshishmant	Establishments over 10 verre	Percent of	Percent of Profits	Affected
j.					(manual		and a second sec					
3940	Toys and sporting goods	\$7,714,553	514,422,948	3.5%	\$504,803	0.05	1.5	\$2,195	948	0.20	5.66	\$8,136
3950	Office and art supplies	S1,270,737	\$3,683,197	3.3%	\$121,546	0.03	0.1	\$1,224	268	0.13	4.05	54,747
3960	Costume jewelry & notions	S819,428	\$2,246,891	3.3%	S74,147	0.04	-	S750	244	0.16	4.95	\$3,360
0665	Misc. manufactures	59,483,246	219,008,990	3.4%	\$646,306	0.05		S1,077	4,174	0.11	3.09	52,272
4110	Local & suburban trans.	S24,018,108	58 ,742,145	6.2%	S542,013	0.27		\$2,519	5,338	0.49	7.92	S4,499
4120	l axicabs	51,223,456	51,286,889	5.9%	S75,926	0.10		\$370	714	0.44	7.45	SI,713
4130	Intercty & rural bus trans.	52,786,770	51,610,701	2.0%	S112,749	0.17		SS,794	246	0.34	4.83	01C'11S
4140	Bus charter service	S1,454,794	S1,653,193	3.8%	\$62,821	0.09		\$1,016	668	0.19	4.96	\$2,178
4150	School buses	\$7,306,855	54,192,484	5.9%	\$247,357	0.17		\$1,720	2,090	0.35	6.00	\$3,495
4170	Bus terminals	\$45,866	544 ,464	5.9%	\$2,623	0.10		\$805	29	0.20	3.39	\$1,560
4210	Trking & Courier Service	\$203,536,417	\$169,408,687	3.2%	\$5,421,078	0.12		S1,742	38,171	0.37	11.49	\$5,332
4220	Pub warehousing & storage	\$13,881,441	S11,696,021	9.4%	\$1,099,426	0.12	IJ	S1,171	5,717	0.25	2.62	S2,428
4230	I rucking terminal fac.	S105,488	82	4.2%	82	RU	_	81219	37	8	2	\$2,890
4510	Air trans, scheduled	S85,079,148	\$139,896,879	4.0%	\$5,595,875	0.06	5	\$12,875	4,757	0.08	2.11	\$17,886
4520	Air trans, nonsched.	\$1,219,990	\$4,596,451	6.0%	\$275,787	0.03	0	\$666	869	0.07	1.16	\$1,747
4580		\$7,949,012	\$9,429,735	4.6%	S433,768	0.08	1.8	S1,980	1,791	0.19	4.11	54,439
4610		\$1,696.329	\$8,949,097	4.9%	\$438,506	0.02	0.4	\$1,762	587	0.03	0.63	S2,890
4720		\$2,501,195	\$14,855,776	2.7%	\$401,106	0.02	0.6	S76	3,772	0.15	5.47	S663
4730		\$8,218,900	\$13,557,555	3.7%	\$501,630	0.06	1.6	\$556	5,923	0.15	4.09	\$1,388
4740	Rental of railroad cars	S87,102	\$2,475,148	3.4%	\$84,155	0.00	-	\$751	34	0.01	0.35	\$2,572
4780	Misc. trans. services	\$3,863,312	\$3,112,064	3.4%	S105,810	0.12	-	S1,441	952	0.35	10.28	\$4,056
4810	Telephone communication	\$28,394,255	S208,432,617	7.7%	S16,049,312	0.01	-	S1,041	4,532	0.08	1.06	\$6,266
4820	Telegrph & other comm.	S119,769	\$1,436,935	5.7%	S81,905	0.01	0.1	\$257	29	0.07	1.16	S2,037
48.50	Kadio & IV broadcasting	52,128,977	\$35,250,634	2.4%	\$846,015	0.01	-	S241	1,336	0.04	1.66	S1,594
4840	Cable & our pay I v services	0/1'020'00	169,809,646	5.4%	52,305,737	0.02	-	20218	1,050	0.07	1.29	S6,368
40104		4/5"5/76 515 515 515	06143 4490 515	2.7%	566,0256	0.00		5185	141	0.05	16.0	S1,957
10/04	Generation Services	60C'170'01C	040,044,2010	20.01 2 7 1 2	844'84C'/ 16	10.0		255,28	78 5.1	0.04	0.41	511,534
0101	Cas product, & usurburion Comb artility carriers	30°,000,911	CUC,UJC,705	0.176	110,070,050 CE 010 064	10.0	1.0	510,16	949 101	0.05	0.49	80C'/C
4940	Water sumply	51.123.354	SA 130 669	10 6%	411 841 841	10.0		060'CC \$104	104	CU.U	4C.U	207/16
4950		\$10.505.550	\$24.057.028	1.6%	51.828.334	0.04		11618	115	16.0	50'T	01/10
4960		\$56.936	S434.948	8.3%	\$36.101	0.01	_	5825	5	900	120	51 843
4970	Irrigation systems	S77,993	\$167,025	8.3%	\$13,863	0.05	_	\$213	86	0.17	2.10	S795
5010	Motor vehicles	S34,047,483	\$510,238,863	2.0%	\$10,204,777	0.01		S744	18.333	0.02	0.83	51.857
5020	Furn. & homefurnishings	\$11,810,839	\$68,862,490	2.0%	\$1,377,250	0.02	0.9	\$708	6,229	0.05	2.30	\$1,896
\$030	Lumber & construct. mat.	\$26,320,648	\$117,970,381	1.9%	S2,241,437	0.02		\$1,112	112,11	0.05	2.46	S2,326
5040		\$36,223,129	\$329,207,483	2.5%	\$8,230,187	0.01	-	S697	16,158	0.04	1.41	\$2,242
5050		\$12,655,098	\$151,787,907	2.8%	\$4,250,061	0.01		S1,109	4,929	0.02	0.69	\$2,567
5060		\$24,613,012	S337,183,776	2.2%	\$7,418,043	0.01	-	\$590	14,621	0.02	0.95	\$1,683
5070	Hardware supplies	\$21,157,742	\$95,859,741	2.2%	\$2,108,914	0.02		\$810	11,803	0.05	2.22	\$1,793
2080	Mach., equipt, & supplies	\$49,965,358	\$293,593,950	2.9%	\$8,514,225	0.02	-	S655	30,491	0.04	1.47	\$1,639
5090		\$20,713,707	S183,194,901	3.2%	\$5,862,237	0.01	-	\$517	11,575	0.04	1.22	S1,790
0110		50 51 2,880,434	5132,104,428	1.6%	52,113,671	0.01	-	S688	5,481	0.03	2.08	\$2,350
0710		59,044,940	170,800,9916	2.9%	25,641,617	0.00	-	21,236	2,055	0.02	0.57	\$4,400
		36,/13,4U3	9125,1/8,134	2.1%	14/ 979'741	10.0	-	2400	5,359	0.03	1.15	S1,626
0410		572,832,490	2587,575,642	1.4%	58,226,059	0.01	-	51,682	15,954	0.03	2.40	\$4,565
0010	Chamicale B. atted and a	045"947'75 194 L37 L3	9141,454,588 9170 707 4719		52,404,728 55 457 531	0.0	0.1	1125	2,702	0.01	10.0	\$832 21 221
0213	Detrol & metrol and d	107'/ CP*/ C	077'/0/'0/TC		100/704/00	0.0		0000	4,052	10.0	0.44	1/2/18
5180	reuor experior prous Rear wine & dist have	070000/0	01/ 000 SIC	0/7.1 7.1 C	50,/60,009 51 £10 £45		7.0	1000	4,005	10.0	0.56	51,603
					C1050.00510	70.0	2		C1 C17	CD-D	91	CC7'/C

Estimated Economic Impact of the Proposed Ergonomics Standard on All Industries and all Affected Establishments **Table VIII-4**

Annualized Compliance Costs for all Establish ments	Revenues for all Establishments (51,000s)	Profits as a Percentage of Revenues	Profits (S1,0005)	For Annualized Com- pliance Costs as a Percentage of Revenues	All Establishments Annualized Com- pliance Costs as a Percentage of Profits	Compliance Cost per Establishment	For Affect Total Number of Affected Establishments over 10 years	For Affected Establishments (Those with MSDs) umber Annualized Annualized eted Costs as Costs as a himents Percent of Percent of Years	Profile Profil	Annualized Cost per Affected Establishment
\$30,921,394	\$218,636,094	.9%	\$4,154,086	0.01	0.7	\$569	22,236	0.03	1.82	165.12
ц. С	\$94,882,400	1.9%	\$1,802,766	0.06	3.0	\$2,226	16,009	0.09	4.54	\$75,62
Paint, glass, wallpaper strs 54,146,859	\$7,137,672	0.9%	\$64,239	0.06	6.5	S424	5,611	0.10	11.25	S739
	\$11,768,982	2.3%	\$270,687	0.06	2.7	\$521	177,7	0.12	5.05	8565
Retail nurseries and gardens S7,135,904	S8,246,165	2.2%	S181,416	0.09	3.9	\$634	5,839	0.17	7.58	S1,222
040,572,55	512,128,180 C117 207 049	7.5%	5351,717 55 517 753	0.04	22	5165	2,953	0.0	10.2	51,481
SR.004.993	\$7.801.344	2.7%	S210.636	0.0		20/1010 8228	+10'A	0.0 71 0	5.48 5.48	100,016
Mise ven merchandise strs S15.157.380	207.870.572	1.6%	\$1.169.259	0.02		51.024	6.319	500	1.04	001 CS
	\$413,038,161	1.2%	\$4,956,458	0.05	9.E	51.507	45.877	0.13	11.06	54243
\$2,545,677	\$5,620,494	1.3%	\$73,066	0.05	3.5	\$324	1.11	0.16	12.07	51.121
Fruit & vegetable markets \$616,344	\$2,467,380	1.3%	\$32,076	0.02	6.1	5184	638	0.13	10.07	\$965
2	\$1,508,092	1.3%	\$19,605	0.05	3.7	\$154	1,097	0.21	16.12	\$667
\$316,946	\$746,400	1.3%	59,703	0.04	3.3	S124	488	0.22	17.08	\$650
54,816,282	\$5,837,642	3.0%	\$175,129	0.08	2.8	\$239	5,704	0.29	9.72	\$844
	S4,903,987	1.8%	\$88,272	0.03		S144	2,708	0.11	5.90	\$526
New and used car dealers 588.386,866	S473,713,203	N.I.I	\$5,210,845	0.02	1.1	53,587	18,989	0.02	2.20	\$4,655
51,120,468	526,046,018	2.5%	5651,150 6704 800	0.0	0.2	192	1,964	0.05	66'I	\$574
Gar carrière suppry stores 44 / 73 401	00/014/14C	7.71	100,00/C		3 :	1706	0CF(F2 20 E3 C	71.0	07.0	471'IC
100'0 mote	200 109 13	7.7%	922 0913	70'0 100	3 2	21.25	1070'40	-0-0	1 76	1000
\$2,967,010	\$9,355,689	1.7%	\$159,047	0.03	1 5	1665	1.757	0.05	3.15	51.689
316,9062	S6,487,093	3.1%	\$201,100	0.0	0.2	582	468	0.04	1.24	S660
	\$1,290,175	2.6%	\$33,545	0.01	0.3	\$69	126	0.06	2.47	\$672
Men's & boys' clothing strs 51,701,374	\$9,985,692	0.1%	\$9,986	0.02	17.0	\$123	3,814	0.06	61.85	\$446
ò	\$29,323,315	4.0%	S1,172,933	0.0	0.4	\$104	8,885	0.07	1.64	S475
	54,417,649	4.5%	5198,794	0.0	F 0	574	1.531	0.08	1.82	5418
Chidrin's & infants wear strs	24,249,580		566,052	0.02	6.1	5189	1,402	0.0		5693
20/11/0010	3-94,133,400 CIR 686 566	2 Y Y Y	5485 851	60 G	4.7 9 U	20/5	140,01	0.0 0.0	1. 10 1. 10	104/16
\$527,866	\$4,848,422	1.2%	\$58,181	0.01	6.0	222	1.273	0.09	7.24	\$415
Furnitre & homefurnishing strs \$38,208,458	\$63,978,206	2.3%	\$1,471,499	0.06	2.6	\$579	34,538	0.11	4.96	S1,106
	\$10,491,658	2.3%	\$241,308	0.05	2.3	\$558	4,546	0.12	5.13	S1,233
Radio, TV, & comptr strs \$13,710,842	\$59,843,357	2.3 %	\$1,376,397	0.02	1.0	1963	11,044	0.08	3.52	\$1,241
S147,866,742	\$253,760,234	3.0%	\$7,612,807	0.06	6.1	2105	166,985	0.16	5.42	\$886
S17,740,179	591,701,331	2.5%	52,292,533	0.02	0.8	S410	19,584	0.04	1.7	2006
107-1665	000'/ 05'170		0014/00/5	0.0	3:	2	707'5	0.04	567 	
Mice showing cools stre	100'000'1'F	× • • •	1012 696	20.0	3 2	7076	100,1	010	54	7/05
	\$71.726.499	2.0%	\$1.434.530	50.0	2	51115	11.107	013	1014 1019	010 53
\$6.219.621	\$17.012.865	0.8%	\$136.103	0.04	46	0553	5.417	0.08	9.55	51.148
\$13,706,820	\$39,343,051	2.6%	\$1,022,919	0.03	1	S144	17.648	0.19	11	STTT
S740,611	\$34,398,950	12.7%	\$4,368,667	0.00	0.0	\$7,261	51	0.00	0.03	\$14,419
\$17,673,306	\$362,240,850	12.7%	S46,004,588	0.00	0.0	\$262	15,433	0.02	0.17	\$1,145
\$2,515,343	\$86,099,788	12.7%	\$10,934,673	0.00	0.0	\$156	3,147	0.01	0.12	S799
\$2,339,002	\$28,386,945	12.7%	\$3,605,142	0.01	0.1	\$157	3,281	0.04	00	S713
	\$85,523,610	12.7%	\$10,861,498	0.00	0.0	\$742	234	0.00	0.0	\$2,078
Banking-related functions \$1,345,305	\$17,268,075	12.7%	\$2,193,046	0.01	0.1	1628	928	0.05	0.38	S1,449
	S27,976,840	14.6%	\$4,084,619	0.00	0'0	S8 3	16	0.01	0.04	\$1,150
	569,125,995	18.1%	512,547,252	0.00	0.0	20	839	0.02	0.12	5824
Federal credit agencies Personal cred. institutions	\$111,216 \$692,011	\$111,216 \$27,976,840 \$692,011 \$69,321,834		\$27,976,840 \$69,321,834	527,976,840 14.6% 569,321,834 18.1% S	527,976,840 14,6% 54,084,619 569,321,834 18,1% 512,547,252	527,976,840 14,6% 54,004,619 569,321,834 18,1% 512,547,252	\$77/976,840 14.6% \$4,084,619 0.00 0.0 \$69,321,834 18.1% \$12,547,252 0.00 0.0	\$77/976,840 14.6% \$4,084,619 0.00 0.0 553 \$69,221,834 18.1% \$12,547,252 0.00 0.0 536	\$17,976,840 14.6% \$4,084,619 0.00 0.0 0.0 \$133 97 \$69,221,834 18.1% \$12,547,252 0.00 0.0 8.36 839

		Annuelizad	Revenues			For Annualized Com-	All Establishments	8	For Affected	For Affected Establishments (Those with MSDs)	hose with MSDs)	Annualizad
		Compliance	for all	Profits as a		pliance Costs as	pliance Costs as	Compliance	of Affected	Costs as a	Costs as a	Cost per
		Costs for all	Establishments	Percentage	Profits	a Percentage of	a Percentage of	Cost per	Establishments	Percent of	Percent of	Affected
SIC	Industry	Establishments	(\$1,000s)	of Revenues	(\$1,000s)	Revenues	Profits	Establishment	over 10 years	Revenues	Profits	Establishment
6150	Business cred. institutions	51,408,915	\$\$4,425,294	15.5%	58,435,921	0.00	0.0	\$263	747	0.02	0.12	\$1,886
6160	Mortgage bankers & brokers	\$2,238,332	\$28,664,554	9.6%	\$2,751,797	0.01	0.1	S102	2,576	0.07	0.69	S869
6210	Security brokers & dealers	\$2,916,269	S136,415,141	10.5%	\$14,323,590	0.00	0.0	S114	2,497	0.02	0.21	\$1,168
6220	Commodity contracts brokers	S94,882	\$2,902,031	11.7%	\$539,538	0.00	0.0	\$58	103	0.05	0.44	S921
6230	Security & commod. exchanges	\$138,705	\$1,424,656	11.7%	\$166,685	0.01	0.1	\$1,186	24	0.05	0.40	\$5,715
6280	Security & commod. services	5823,324	\$30,330,543	14.1%	\$4,276,607	0.00	0.0	\$45	572	0.09	0.61	S1,439
6310	Life insurance	56,192,032	\$402,471,102	12.7%	\$51,113,830	0.00	0.0	\$527	1,775	0.01	0.08	\$3,488
6320	Medical & health insur.	S8,923,407	\$225,866,321	12.7%	\$28,685,023	0.00	0.0	S2,674	705	0.02	0.15	\$12,653
6330	Fire, marine, & caslty ins.	S10,894,478	\$304,968,860	12.7%	\$38,731,045	0.00	0.0	\$535	2,315	0.03	0.25	54,706
0000	Surety insurance	5148,627	55,184,734	12.7%	5058,401		83		3 (0.0	17.0	100,26
0000	I itle insurance	5/90/133	204'00''CC	×1.71	9//'N805	10.0		120	2/4	80'n	CO'D	200110
0.00	rension and nealth funds	201,000	71,004,10	24/ 71 24	470'6076	70.0		6716	617	0.19 0.04	9 1 .1	007/10
0450	Ins. carriers, n.e.c.	007,506 64 903 700	110,0100	17.1.% 6 8°/	5107,918 E4 555 001	10.0		5176 5175	064 01	0.04	70°N	971'IC 2741
6210	Real estate operators	\$24.808.003	580.015.697	15.4%	213.711.497	0.03		2747	25.646	110	0.71	2962
6530	RF avents and managers	511 148 635	010 786 070	×1 (1	S8 807 718		12	0213	10 365	010	121	\$1.007
6540	Title abstract offices	\$829.752	\$2.702.283	12.1%	\$326.976	0.03	0.3	5160	1.425	0.11	0.93	\$582
6550	Subdividers & developrs	\$7.410.254	\$17.073.624	9.1%	\$1.553.700	0.04	59	6653	4.091	0.20	2.16	51.811
6710	Holding offices	\$3,520.964	\$49.468.775	17.5%	\$8,657,036	0.01	0.0	8368	1.401	0.05	0.28	\$2.514
6720	Investment offices	S498,481	\$12,829,710	17.5%	\$2,245,199	0.00	0.0	\$542	52	0.05	0.28	S6,833
6730	Trusts	\$1,011,429	\$12,102,680	17.5%	\$2,117,969	0.01	0.0	S114	987	0.07	0.43	\$1,025
6790	Miscellaneous investing	\$932,823	\$23,366,830	17.5%	\$4,089,195	0.00	0.0	S111	869	0.04	0.22	\$1,074
7010	Hotels and motels	\$74,655,845	\$85,827,743	7.0%	\$6,007,942	0.09	1.1	\$1,650	17,848	0.22	3.15	54,183
7020	Rooming & boarding houses	S497,181	\$427,076	7.0%	\$29,895	0.12	1.7	\$306	542	0.21	4.99	\$918
7030	Camps and rec. vehicle parks	S247,237	52,820,658	7.0%	51 97,446	0.01		B	\$	0.14	2.05	5545 5 100
7040	Membership-basis org. hotels	586,868	S762,685	7.0%	\$53,388	0.01	0.2	536	182	0.15	2.16	5478 51 027
017/	Laundry & garment srvices	222,907,059	190,308,918	3.8%	06/.90/.0	11.0	0.	2404	21,113	67.0	1.14 5.00	90,14
0771	Prioto studios, portrait	9C7'///'1C	140,000,440	5.7.5 2 2 2 2	C/0'0/15	0.04 0.02			10C'7	C7.0	0.70 Fe 3	7//5
0621	beauty shops Rather shons	01/'06ctor	311,357,050	7.0% 7.9%	577.484	9.0	0.0	110	0,0,0	17'0 144	1970 9970	7000
7250	Shoe repair	\$251,854	5280,028	4.6%	\$12,881	60.0	2.0	S114	450	0.44	69.6	\$560
7260	Fun service and crematories	\$2,220,161	\$8,817,707	7.9%	\$696,599	0.03	0.3	\$141	3,747	0.11	1.34	\$593
7290	Misc personal services.	\$1,491,429	S6,849,595	4.6%	\$315,081	0.02	0.5	\$49	1,285	0.52	ונוו	S1,161
7310	Advertising	58,209,870	\$28,132,776	3.8%	\$1,069,045	0.03	0.8	5418	3,504	0.16	4.31	\$2,343
7320	Credit report & collection	S1,488,503	\$8,373,157	7.0%	\$586,121	0.02	0.3	\$215	1,208	0.10	1.45	S1,233
0557	Mailing, reprod, steno., serv	58,828,457	S26,231,013	4.6%	51,206,627	0.03	0.7	2222	5,754	0.21	4.46	52,12 12,13
7350	Services to buildings	010,040,010 011,040,03	040'057'47\$ \$30 JEU 685	0.1.0	71C'069C	0.03	1.1	1976	56/171	0.13	1/101	6/ 1 / 10
7360	Pers sumpti terrar	011 120'ST	COL 837 848	× 1 .	S2 154 985	20.0 11 0	3	20102	0 768	0.47	91 11	58165
7370	Comptr & data proc. services	516.883.961	S181.997.360	5.2%	\$9.463.863	0.01	0.2	2190	8.304	0.10	161	\$2.033
7380	Misc. business services	\$27,644,927	\$71.061.254	3.4%	\$2,416,083	0.04		6268	16.228	0.21	6.04	\$1.704
7510	Auto rentals, no drivers	S7,119,360	\$28,628,943	5.7%	\$1,631,850	0.02	0.4	\$669	3,441	0.08	1.35	\$2,069
7520	Automobile parking	\$1,856,234	\$4,810,800	4.8%	\$230,918	0.04	0.8	\$209	1,854	0.19	3.86	\$1,001
7530	Automotive repair shops	\$26,329,376	\$52,456,660	3.9%	\$2,045,810	0.05	1.3	\$189	38,478	0.18	4.66	S684
7540	Automotive serv., exc repair	\$10,457,562	\$9,160,104	6.5%	\$595,407	0.11	8.1	3385	10,766	0.29	4.40	S971
7620	Electrical repair shops	\$8,521,815	\$12,355,727	2.6%	\$321,249	0.07	2.7	S441	6,191	0.22	8.28	S1,376
7630	Watch and jewelry repair	S274,794	\$374,160	3.4%	\$12,721	0.07	1	\$152	444	0.30	8.77	S618
7640	Reupholstery & furn. repair	\$507,897	\$1,276,653	3.4%	\$43,406	0.04	11	S74	1,422	0.19	5.63	S 357
7690	Misc. repair shops	\$16,765,426	\$24,393,605	5.9%	S1,439,223	0.07	12	S430	12,871	0.21	3.53	S1,303
7810	Motion picture production	517,792,216	\$28,310,206	5.4%	157,822,15	0.06	1.2	51,212	2,546	0.36	6.71	\$6,988

						<	8	For Affecte	For Affected Establishments (Those with MSDs)	[hose with MSDs)	
Annualized Compliance	lized iance	Revenues for all	Profits as a		Annualized Com- nliance Costs as	Annualized Com- nhance Costs as	Comilance	Total Number of Affected	Annualized Costs as a	Annualized Costs as a	Annualized Cost ner
Costs for all		Establishments	Percentage	Profits	a Percentage of	a Percentage of	Cost per	Establishments	Percent of	Percent of	Affected
Establishments	hments	(S1,000s)	of Revenues	(\$1,000s)	Revenues	Profits	Establishment	over 10 years	Revenues	Profits	Establishment
5	\$1.807.346	\$18.051.508	5.8%	\$1.046.987	0.01	0.2	\$1.241	687	0.02	0.37	52,631
Motion picture theaters So	\$6,213,923	\$7,023,730	5.8%	S407,376	0.09	1.5	\$946	4,168	0.14	2.40	51,491
	\$5,428,968	\$6,459,177	7.2%	\$465,061	0.08	12	\$ 261	966,01	0.17	2.34	\$522
Dance studios & schools S1	\$1,283,830	\$863,722	4.1%	\$35,413	0.15	3.6	\$224	2,062	0.41	10.05	S623
2	\$5,448,464	S16,444,890	3.6%	\$592,016	0.03	0.9	\$324	3,468	0.16	4.47	51,571
	\$1,496,184	\$2,944,692	4.2%	\$123,677	0.05	1.2	\$261	2,050	0.14	3.38	\$730
8	\$5,987,571	S12,089,744	3.6%	\$435,231	0.05	1.4	\$1,257	1,464	0.16	4.48	\$4,091
Mise. recreation services \$53	\$53,034,852	\$55,776,035	4.2%	\$2,342,593	0.10	2.3	\$858	18,362	0.32	7.62	52,888
•,	\$45,984,511	\$186,598,097	6.3%	\$11,755,680	0.02	0.4	S246	34,137	0.13	2.14	SI,347
Dentists offices and clinics \$5	\$9,425,820	S46,131,244	11.3%	\$5,212,831	0.02	0.2	\$83	16,155	0.14	1.27	\$583
	\$434,736	\$4,582,835	5.4%	S247,473	0.01	0.2	S48	810	0.11	1.98	\$537
Other health practitioners \$13	\$13,653,456	\$25,053,745	6.5%	S1,628,493	0.05	0.8	S161	18,219	0.25	3.90	S749
Nursing & personal care fac. \$150	\$158,995,016	S63,625,522	4.3 %	\$2,735,897	0.25	5.8	\$6,622	11,190	0.54	12.47	S14,209
S 34.	\$345,171,125	\$343,314,509	5.1%	\$17,509,040	0.10	2.0	\$47,401	3,634	0.20	3.95	\$94,988
ä	\$6,311,199	S16,543,625	7.9%	\$1,306,946	0.04	0.5	S414	2,625	0.22	2.80	\$2,404
	\$51,514,478	\$27,690,537	3.5%	\$969,169	0.19	5.3	\$3,198	5,961	0.50	14.36	\$8,643
Hith & allied serv., n.e.c. S15	\$15,136,082	\$26,036,633	11.0%	\$2,864,030	0.06	0.5	\$726	6,841	0.18	1.61	\$2,213
	\$14,827,269	\$116,202,122	5.0%	\$5,810,106	0.01	0.3	\$88	14,399	0.15	2.98	S1,030
sols	\$11,922,661	\$30,967,943	5.9%	\$1,827,109	0.04	0.7	S662	4,535	0.15	2.59	\$2,629
Colleges & universities 534	\$36,950,253	573,194,239	6.2%	54,538,043	0.05	0.8	S10,087	975	0.19	3.06	337,888
	875,1416	5640,00 / J	5.9% 2007	969,996	70.0		000	1/0	67 B	16.0	2000
i	007'4000	106'770'00			10.0	7.0	145		71'A	5.7	011'16 Gueo
schools, n.e.c. 3.	101,100,16	501'/ CP'/ C		CC8/1/CC	0.0	C.U	200	CCC,1	0.10	01.01	96/6 50 501
	S18 644 738	C8 830 464	7.5 4	C92 0 CCS	17.0	1.0	C) 046	3 793	0.51	20.29	516 FS
	513 661 574	\$17 459 047	18.2	2473 444	110		2255	17 000	0.13	8 60	6223
	S51.440.382	\$20.174.955	2.6%	\$524.549	0.25	8.6	51.788	14.449	0.51	19.52	\$3.560
Social services n e c	\$9.045.724	\$22,170,593	3.4%	\$753.800	0.04	.12	\$576	4.098	0.16	4.60	\$2.207
ies	\$2.425.886	\$3.660.267	6.1%	\$223.276	0.07		5537	1.040	0.29	4.72	\$2,332
	\$1.164.551	\$906.476	6.1%	\$55,295	0.13	2.1	51.991	174	0.43	7.09	\$6,700
	\$1,512,126	\$14,242,520	3.3%	\$470,003	0.01	0.3	\$96	1,703	0.10	2.98	\$888
	\$758,809	\$7,845,620	4.8%	S376,590	0.01	0.2	\$108	734	0.09	1.93	51,033
s	\$1,224,039	S11,731,332	6.4%	\$750,805	0.01	0.2	\$63	1,714	0.12	1.86	S714
	\$10,878,058	\$15,241,892	3.4%	\$518,224	0.07	2.1	S294	8,286	0.32	9.36	51,313
Political organizations	\$340,427	\$1,093,341	6.4%	\$69,974	0.03	0.5	S132	381	0.21	3.30	\$68\$
	\$6,506,177	\$57,709,235	9.1%	\$5,251,540	0.01	0.1	541	7,763	0.23	2.53	\$838
ri	\$4,762,801	58,262,479	6.4%	\$528,799	0.06	0.9	\$525	2,020	0.26	4.05	\$2,358
	\$18,663,467	\$98,926,133	4.2%	\$4,154,898	0.02	0.4	S237	11,110	0.13	3.19	51,680
5	S18,023,796	\$49,834,103	12.0%	\$5,980,092	0.04	6.0	\$214	10,055	0.30	2.52	S1,792
	\$23,709,695	\$47,185,349	3.4%	S1,604,302	0.05	1.5	\$1,218	4,780	0.20	6.02	S4,960
Management & pub. relations S31	\$38,513,329	\$96,714,846	6.2%	\$5,996,320	0.04	0.6	S405	13,819	0.27	4.42	\$2,787
8	\$7,614,094	\$13,388,980	5.0%	S669,449	0.06		S442	6,328	0.15	3.10	51,203
S4,23	\$4,232,197,861	\$15,802,862,958		\$766,327,987	0.03	0.6	\$717	1,585,552	0.10	2.06	\$2,669

Estimated Economic Impact of the Proposed Ergonomics Standard on All Industries

Table VIII-4

Revenue data is from to some weak we were the average rate for all establishments) was estimated for SICs 910,920,970,8110, and 8990; a profit rate of 4 percent Exclude A profit rate of 5 percent of revenues (the average rate for all establishments) was estimated for SICs 2280, 2310, and 5620, since they are recognized as industries with lower than average margins.

(a)

Federal	Registe	r/Vol	. 64	, No.	22	25/	Tue	sday,	No	vember 23	, 1999/Proposed
	Annualized Cost per Affected Establishment	\$2,631 \$1,491 \$522	5623 51,571 5730	54,091 52,888 51,347 \$583	\$537 \$749	594,988 594,988 57 404	S8,643 S2,213	51,030 52,629 \$37,888 \$868	51,118 5750 52,501	54,915 5759 57,560 53,560 52,207 52,332 56,700 5888 5888 51,033	5114 5125 5185 5185 5185 5185 5185 5185 5185
ustries	hose with MSDs) Annualized Costs as a Percent of Profits	0.37 2.40 2.34	10.05 4.47 3.38	4.48 7.62 1.14	3.90	3.95	14.36	2.98 2.59 3.06	2.04	20.29 8.60 19.52 4.72 2.98 2.98	186 186 186 186 187 198 198 198 198 198 199 199 199 199 199
on All Ind	For Affected Establishments (Those with MSDs) fumber Annualized Annualized fected Cotts as a Costs as a shamats Percent of Percent of Oyens Revenues	0.02 0.14 0.17	0.16 0.16 0.14	0.10 0.32 0.13 0.14	0.11	0.20	0.18	0.15 0.15 0.19	0.12 0.16 0.43	0.51 0.13 0.16 0.16 0.16 0.16 0.09	0.12 0.23 0.23 0.26 0.29 0.20 0.20 0.20 0.20 0.20 0.20
Economic Impact of the Proposed Ergonomics Standard on All Industries ed Establishments	For Affected Total Number of Affected Establishments over 10 years	687 4,168 10,396	2,062 3,468 2,050	1,464 18,362 34,137 16,155	810	3,634	5,961	14,399 4,535 975 170	590 1,335 16,130	1793 17,990 14,449 4,048 10,40 17,040 17,03 734	1,714 3,285 3,216 3,7765 7,765 7,765 7,765 7,765 1,710 4,730 4,730 4,730 4,730 4,730 1,5,819 1,5,85,552
nomics	Compliance Cost per Establishment	\$1,241 \$946 \$261	5224 5324 5261	51,257 5858 5246 583	\$161 \$161	547,401 547,401 5414	5726 5726	\$88 \$662 \$10,087 \$66	597 565 5937	52,046 5255 51,788 51,788 5576 5576 5537 51,991 5910 5108	563 5137 5137 5137 5137 5137 5135 5137 5138 5142 5442 5442
osed Ergc	For All Establishments om- Annalized Com- ias pliance Costs as of a Percentage of Profits	28 21 21	3.6 0.9 1.2	1.4 0.4 0.2	0.2	5.8 2.0	53 65	0.3 0.7 0.3	0.2 1.0 1.0	8 2 2 9 2 1 - 1 - 2 9 9 2 1 - 1 - 2 9 9 2 3 - 1 - 1 - 1 - 2 9 9 2 3 - 1 - 1 - 1 - 1 - 1 - 1 - 1 - 1 - 1 -	02 04 05 05 05 05 05 05 05 05 05 05 05 05 05
the Prop	For / Annualized Com- pliance Costs as a Percentage of Revenues	0.01 0.09 0.08	0.15 0.03 0.05	0.05 0.10 0.02 0.02	0.01	0.10	0.06	0.01 0.04 0.05 0.02	0.01 0.01 0.16	0.21 0.11 0.04 0.04 0.13 0.01	0.01 0.07 0.09 0.00 0.00 0.00 0.00 0.00 0.00
Economic Impact of ed Establishments	Profits (51,000s)	\$1,046,987 \$407,376 \$465,061	\$35,413 \$592,016 \$123,677	52,342,593 52,342,593 511,755,680 55,212,831	\$247,473 \$1,628,493	52,735,897 \$17,509,040 \$1 306 046	\$969,169 \$2,864,030	\$5,810,106 \$1,827,109 \$4,538,043 \$49,936	\$373,053 \$371,855 \$1,035,917	5220,762 5473,444 5524,549 5753,800 5753,296 5223,276 5523,276 5523,276 5576,590	250,85 518,224 5518,224 5518,228 54,154,898 54,154,898 54,154,898 55,980,320 55,980,320 55,980,320 55,980,320 55,980,320 55,980,320 55,980,320 55,980,320 55,980,320 56,947 56,947 56,947 56,947 57,067 57,067 57,067 57,067 57,067 57,067 57,067 57,067 57,067 57,067 57,067 57,067 57,067 57,067 57,067 57,067 57,067 57,0775 57,0775 57,0775 57,0775 57,0775 57,0775 57,0775 57,0775 57,0
onomic Establi	Profits as a Percentage of Revenues	5.8% 5.8%	4.1% 3.6% 4.2%	42% 42% 63%	5.4% 6.5%	5.1% 5.1%	3.5%	5.0% 5.9% 6.2%	5.9% 5.0% 4.1%	2.5% 3.8% 3.4% 6.1% 6.1% 4.8%	6.4% 5.4% 6.4% 11.0% 3.4% 5.0% 5.0%
ated Ec	Revenues for all Establishments (51,0003)			512,089,744 \$\$5,776,035 \$186,598,097 \$46,131,244		\$343,314,509 \$343,314,509 \$16,643,676		\$116,202,122 \$30,967,943 \$73,194,239 \$846,367	\$6,322,931 \$7,437,108 \$25,266,265	\$8,830,464 \$12,459,047 \$222,174,955 \$221,170,593 \$3,660,267 \$3,660,267 \$1,845,620 \$7,845,620	\$11,71,31,332 \$1,092,341 \$12,092,345 \$8,265,479 \$8,265,479 \$9,834,103 \$49,882,6133 \$49,882,6133 \$49,882,813,349,800 \$15,802,862,958
Estimated and all Affect	Annualized Compliance Costs for all Establishments	\$1,807,346 \$6,213,923 \$5,428,968	51,283,830 55,448,464 51,496,184	\$5,984,571 \$53,034,852 \$45,984,511 \$9,425,820	\$434,736 \$13,653,456	\$158,995,016 \$345,171,125 \$45,171,125	S51,514,478 S15,136,082	\$14,827,269 \$11,922,661 \$36,950,253 \$147,528	\$659,256 \$1,001,157 \$40,334,501	518,644,738 513,661,574 551,440,382 59,045,724 59,045,724 51,4251 51,126 51,512,126 51,5124 51,5124 51,5124	\$1,224,039 \$10,878,058 \$10,878,058 \$5,506,177 \$4,702,801 \$18,663,467 \$18,663,467 \$18,663,467 \$13,109,695 \$13,109,692 \$13,109,692 \$14,212,197,861
Table VIII-4	-	ure dist. ure theaters ental	s & schools 1., entertainers ters	sports tion services edical doctors ces and clinics	physicians practitioners	ersonal care fac. Inter-	are services d serv., n.e.c.	es ondary schools universities	chools c. fam services	related serv. tre services arr galleries us gardens ociations zaions	izations and lasco. ganizations ganizations orgsn ervices dingservices ergs. services ergs. pub. relations c.c.

Annualized Costs as a Percent of Profits	15.0	04-7 7	30.01	C0.01	/ F 'F	4.48	7.62	2.14	1.27	1.98	06°E	12.47	2.80	14.36	1.61	2.98	2.59	3.06	19.5	111	66.01	20.29	8.60	19.52	994 F	60.1	2.98	1.93	1.86	9.36	3.30	1.51	4.05	61.5	767	70.0	75.5
Annualized Costs as a Percent of Revenues	0.02	4.5	1.0	11-0	01.0	0.16	0.32	0.13	0.14	0.11	0.25	0.54	0.22	0.50	0.15	0.15	0.15	0.19	0.23	0 16	0.43	0.51	0.33	0.51	0.16	640	0.10	0.09	0.12	0.32	0.21	0.23	0.26	0.13	0.0	11.0	170
Total Number of Affected Establishments over 10 years	289	4,105	04C'01	700'7 1 468	0040	1.464	18.362	34,137	16,155	810	18,219	061,11	2,625	5,961	6,841	14,399	4,535	975	170	1.336	16.130	3,793	17,990	14,449	4,098	174	1,703	734	1,714	8,286	381	7,763	2,020	11,110	00'11	10, 4	10,01
Compliance Cost per Establishment	\$1,241 2017	946	1076	4776	1913	S1.257	\$858	\$246	583	S48	5161	36,622 C47 401	\$414	861,68	\$726	\$88	S662	S10,087	\$66 \$07	295	5937	\$2,046	\$255	S1,788	S576	166-15	296	\$108	\$63	S294	S132	H	S525	1576	4176 41713	017/10	
Annualized Com- pliance Costs as a Percentage of Profits	0.2	3 :	71		6 2	1 7	53	0.4	0.2	0.2	8.0	5.8	59	53	0.5	6.9	0.7	0.8	0.3	1 2	6.6	8.4	2.9	9.6		17	50	0.2	0.2	2.1	0.5		0.9	4.0	5.U		0.0
Annualized Com- pliance Costs as a Percentage of Revenues	0.01	60 m	00	CI.0	0.0	0.05	0.10	0.02	0.02	0.01	0.05	0.25	0.04	0.19	0.06	0.01	0.04	0.05	0.02	0.0	0.16	0.21	0.11	0.25	0.04	0.13	0.01	0.01	0.01	0.07	0.03	0.0	0.0	70'0	0.04		
Profits (\$1,000s)	\$1,046,987	0/0/000	100,0046	114,000	010'74CE	5435.231	\$2,342,593	\$11,755,680	\$5,212,831	S247,473	S1,628,493	52,735,897 \$17 \$00 040	\$1.306.946	\$969,169	\$2,864,030	\$5,810,106	S1,827,109	\$4,538,043	549,936 5173 053	\$371.855	\$1,035,917	\$220,762	S473,444	\$524,549	5755,800	\$55.295	S470,003	\$376,590	\$750,805	S518,224	S69,974	55,251,540	5528,799	54,154,898	260,086,56	700 200 20	040'D22'06
Profits as a Percentage of Revenues	5.8%	2.9.C		7. J. F	2.0.C	797	4.2%	6.3%	%E111	5.4%	6.5%	4.3%	2.9%	3.5%	11.0%	5.0%	5.9%	6.2%	5.9%	2.0%	4.1%	2.5%	3.8%	2.6%	3.4%	6.1%	3.3%	4.8%	6.4%	3.4%	6.4%	9.1%	6.4%	4.7.4	2462	701.7	2.0.2
Revenues for all Establishments (S1,000s)	 \$18,051,508	06/16701/16	111,454,04	17/ COOC	0444015	\$12.089.744	\$55,776,035	\$186,598,097	\$46,131,244	\$4,582,835	\$25,053,745	363,625,522 5343 314 500	S16.543,625	\$27,690,537	\$26,036,633	S116,202,122	\$30,967,943	\$73,194,239	\$846,367 56 377 931	\$7,437,108	\$25,266,265	58,830,464	S12,459,047	\$20,174,955	522,170,593	\$906.476	S14,242,520	\$7,845,620	\$11,731,332	S15,241,892	S1,093,341	557,709,235	58,262,479	178,940,133	547,634,103 CAT 185 140	210 111 103	010,11,010
Annualized Compliance Costs for all Establishments	\$1,807,346	676'617'06	006'07#'04	000,001,10	101'011'CC	55.987.571	\$53.034.852	\$45,984,511	\$9,425,820	\$434,736	\$13,653,456	\$158,995,016 \$345 171 125	S6.311.199	\$51,514,478	\$15,136,082	\$14,827,269	\$11,922,661	\$36,950,253	5147,528	21.001.157	\$40.334,501	\$18,644,738	\$13,661,574	S51,440,382	59,045,724 57 475 886	S1.164.551	\$1,512,126	\$758,809	\$1,224,039	\$10,878,058	\$340,427	54,506,177	54,762,801	313,000,40 / 518 017 70/	310,023,/90 \$71,700.605	CTU, TU , ULL	2 614 004 F3
Industry	Motion picture dist	Motion picture theaters	Video tape rental	Deduces studios ex schools	Fruucis, ordit, citertamers Boudian cantare	Commercial snorts	Misc. recreation services	Offices of medical doctors	Dentists offices and clinics	Osteopathic physicians	Other health practitioners	Nursing & personal care fac. Hosnitals	Med & dental labs	Home hlth care services	Hith & allied serv., n.e.c.	Legal services	Elem. & secondary schools	Colleges & universities	Libraries Vecetional schools	Schools ne c	Individual & fam. services	Job train. & related serv.	Child day care services	Residential care	Social services, n.e.c. Mussime & art collector	Bot. & zoolog. gardens	Business associations	Prof. organizations	Labor organizations	Civic & social assoc.	Political organizations	Keligious organizations	Membership orgs., n.e.c.	Eng and arch services	Accorne, auding, & okeeping Research & testing services	Monomone 8, mult relations	Carrier & puor relations
SIC			040				_	-	-			1 0508		_		_		-	8230 1		_		-		C 0658			-	_	-			8690 N				

Source: Office of Regulatory Analysis. Revenue data is from U.S. Dept. of Commerce, Bureau of Census. Compliance costs are from Chapter 5 of this Preliminary Economic Analysis. Profit rates are from, in most cases, Robert Morris Associates ''RMA Studies

However, because Table VIII–4 also shows that the proposed standard's worst-case impacts are potentially concentrated in a few industries, OSHA analyzed potential impacts on establishments in these industries, termed "affected industry establishments" in this analysis. Affected establishments are defined for this analysis as those without an ergonomics program and whose employees are projected to incur a covered MSD in the next 10 years. OSHA's analysis of affected establishments thus looks at the potential for adverse impacts on those firms likely to experience the greatest impacts under the two worst-case scenarios described above.

• The results of this analysis are presented in Table VIII– 4, which shows:

• Data on the number of affected establishments potentially affected over 10 years;

• Annualized costs of compliance per affected establishment; and

• Annualized costs of compliance as a percentage of establishment revenues and establishment profits.

Although Table VIII–4 projects, as would be expected, potentially greater impacts on the profits and revenues of affected establishments than was the case for all establishments, the proposed standard's worst-case impacts overall are only 0.1 percent of revenues and 2.1 percent of profits even for these affected establishments. Table VIII–4 shows that impacts do not exceed 1 percent of revenues for affected establishments in any affected industry, even using these worst-case assumptions.

However, under the worst-case no cost passthrough scenario, Table VIII–4 projects profit impacts exceeding 20 percent on affected establishments in three industry groups: SIC 138 (Oil and gas field services), SIC 561 (Men's and boy's clothing stores), and SIC 833 (Job training and related services). As discussed above, SIC 561's annual profit of \$721 is lower by a factor of 5 than the profit for affected establishments in any other industry shown on Table VIII– 4, and establishments in SICs 138 and 833 have average profits of only 2.0 percent and 2.5 percent, respectively, approximately one-half the average profit rate for firms in all industries.

Nevertheless, OSHA analyzed the impacts of the proposed standard on these four industries more extensively to determine what factors might account for these potential worst-case effects on profits. As discussed above, establishments in SIC 561, Men's and boy's clothing, have profits that are lower, by a factor of 5, than those for any other industry shown on Table VIII–4. In an industry such as this, even the very small per-establishment cost of the ergonomics standard—\$404—represents a large share of annual profits. Establishments in this industry are already experiencing serious problems, but the compliance costs of the standard are not the source of these problems.

In the oil and gas field services (SIC 138) and job training and related services (SIC 833) industries, establishments are likely to be able to raise their prices without losing business, because both of these services serve local markets and/or occupy a specialized niche. For job training establishments, a price increase of only 0.5 percent would totally restore profits, even under this worst-case scenario. For oil and gas field services establishments, the story is the same: a price increase of 0.45 percent would restore profits. Even if establishments in these industries were completely unable to pass any costs through, a highly unlikely event, as the Court pointed out in *ADA* v. *Secretary of Labor*, the profits of these industries would only decline to 2.25 percent, compared with the current 2.5 percent rate for SIC 833, and to 1.8 percent, compared with the current 2.0 percent profit rate for SIC 138. These kinds of changes in profit rates are within the range of normal fluctuations in profits in most industries.

Thus, OSHA preliminarily finds, even for the potentially most impacted industries, and even assuming absolutely no cost passthrough, that the viability of affected firms will not be adversely impacted by the compliance costs associated with the proposed standard. OSHA has therefore preliminarily concluded that the proposed standard is economically feasible for all affected industries. OSHA has shown that, in the words of the *Lead* decision, the costs of compliance associated with the standard "will not threaten the existence or competitive structure" of any affected industry.

G. Economic Impacts

To identify possible economic impacts, OSHA compared annualized costs to revenues and profits for all covered establishments, for all establishments defined as small using Small Business Administration (SBA) size criteria, and for all establishments with 1–19 employees (Ex. 28–3). The comparison was made for establishments in each of these three size classes, for all establishments, and for affected establishments alone (affected establishments are defined as those without programs in place and whose employees will experience at least one covered MSD in the 10 years after the standard is promulgated). Costs were annualized over ten years, including the costs of controlling all of the MSDs projected to occur in the facility over that time period.

OSHA analyzed the impacts of the proposed standard's annualized compliance costs on establishments in each 3digit SIC industry. The results of this analysis are shown in Tables VIII–5 and VIII–6. OSHA's procedures call for the agency to conduct an Initial Regulatory Flexibility Analysis if, in any affected sector, the impact of the annualized compliance costs exceed 1 percent of revenues or 5 percent of profits for a substantial number of small entities. As Table VIII–5 shows, in no 3-digit industry do the expected costs of compliance exceed 1 percent of revenues. However, the impact of the compliance costs exceeds 5 percent of profits for 27 industries.

Table VIII–5 shows that, across all small business firms in all 3-digit industries, costs as a percentage of revenues average 0.04 percent. Focusing more narrowly on affected establishments (*i.e.*, those whose employees will experience a covered MSD), Table VIII–5 shows that, even in this extreme case, costs are not estimated to exceed 1.5 percent of revenues in any 3-digit industry. Table VIII–5 does show that costs in 27 industries exceed 5 percent of profits, and do so in approximately one-third of all 3-digit SICs, when impacts are considered only for affected establishments.

Table VIII–6 shows a similar pattern of impacts for employers with fewer than 20 employees: costs do not exceed one percent of revenues for very small establishments in any industry. Focusing only on affected establishments, Table VIII–6 shows that no 3-digit industry has estimated costs that exceed one percent of average revenues. The costs of compliance do, however, have higher impacts on the estimated profits of very small affected establishments. In almost half of all industry sectors, costs exceed 5 percent of profits for very small affected establishments.

BILLING 4510-26-P

Image: space	Name Name <th< th=""><th></th><th></th><th></th><th></th><th></th><th>i</th><th></th><th>For all small firms</th><th></th><th>For sma</th><th>For small affected firms (Those with MSDs)</th><th>ns (Those with</th><th>(SOSM</th></th<>						i		For all small firms		For sma	For small affected firms (Those with MSDs)	ns (Those with	(SOSM
Matrix Derivative Final Chances Chances <t< th=""><th>International state of the state o</th><th></th><th></th><th>SBA size</th><th>Average Revenue per</th><th>Profits as a Percentage</th><th>Average Profit per</th><th>Average Cost per</th><th>Annualized Com- pliance Costs as a Percentage of</th><th>Annualized Com- pliance Costs as a Percentage of</th><th>Number of Affected Small</th><th>Annualized Costs per Affected</th><th></th><th>Annualized Costs as a Percent of</th></t<>	International state of the state o			SBA size	Average Revenue per	Profits as a Percentage	Average Profit per	Average Cost per	Annualized Com- pliance Costs as a Percentage of	Annualized Com- pliance Costs as a Percentage of	Number of Affected Small	Annualized Costs per Affected		Annualized Costs as a Percent of
Optimulation Optimulation<	Optimus Optimus <t< th=""><th>SIC</th><th>Industry</th><th>(Number of Employees)*</th><th>Firm (SBA)</th><th>of Revenues [b]</th><th>Firm (SBA) (S)</th><th>Firm (SBA) (S)</th><th>Revenues-SBA (percent)</th><th>ProfitsSBA (percent)</th><th>Firms Over 10 ycars</th><th>Small Firms</th><th></th><th>Profits</th></t<>	SIC	Industry	(Number of Employees)*	Firm (SBA)	of Revenues [b]	Firm (SBA) (S)	Firm (SBA) (S)	Revenues-SBA (percent)	ProfitsSBA (percent)	Firms Over 10 ycars	Small Firms		Profits
Controline Display	Contraction Display	710	Soil nren. services	100	\$827.563	6.0%	\$49.406	\$232	00.0	0.5	261	1 \$569	0.07	1.15
Matrix function 100 1000	Matrix for solution and for control S100 S101	720	Crop services	100	\$920,171	7.9%	\$72,694	\$823	0.10	12	1,618	•••		2.83
Matrix, curvet, handbarr, curvet, strain, strai	Mathematication Constrained Constrained <thconstrained< th=""></thconstrained<>	740	Veterinary services	100	\$323,809	8.7%	\$28,171	\$259	0.08	0.0	8,885			2.35
Turner Turner<	Turner Constrained Constrained <t< td=""><th>750</th><td>Animal serv., excpt vet.</td><td>100</td><td>\$130,385</td><td>6.0%</td><td>\$7,784</td><td>665</td><td>0.08</td><td>. 13</td><td>1,68</td><td></td><td></td><td>7.81</td></t<>	750	Animal serv., excpt vet.	100	\$130,385	6.0%	\$7,784	665	0.08	. 13	1,68			7.81
Frequencia (i)	Free manual	08/	Ludscape & hort, services	000	\$224,169 \$555,110	4.4%	59,863	5411	0.19	4.2	22,19			18.21
Control Control <t< td=""><td>Function Contraction Contraction</td><th>010</th><td>l imoer tracts</td><td>001</td><td>11,000¢</td><td>3.1% 2.1%</td><td>320,243</td><td>3433 61 034</td><td>. 60.0</td><td>0.0</td><td>19. 7</td><td></td><td></td><td>20.01</td></t<>	Function Contraction	010	l imoer tracts	001	11,000¢	3.1% 2.1%	320,243	3433 61 034	. 60.0	0.0	19. 7			20.01
Control for the formation of the f	Control for the formation of the f	830	Forest products	0001	6641017	3.1% 2.1%	110 C 0 1 1 C	31,930 \$202	na 0 00	na A C	-6 1 V C			0 0 0 0 0 0 0 0 0 0 0 0 0 0 0 0 0 0 0
Control Control <t< td=""><td>International (antional) International (antional) <thinternational)< th=""> Internatis (antion</thinternational)<></td><th>010</th><td>Foresury services</td><td>000</td><td>110,1000</td><td>3.1% 5.002</td><td>911,026</td><td>5656</td><td>80.0 90.02</td><td>0.7</td><td>4. 2.2.</td><td></td><td></td><td>6.91</td></t<>	International (antional) International (antional) <thinternational)< th=""> Internatis (antion</thinternational)<>	010	Foresury services	000	110,1000	3.1% 5.002	911,026	5656	80.0 90.02	0.7	4. 2.2.			6.91
Contribution Distribution Distribution<	Contribution Distribution Distribution<	0.0	Commercial instance Fich hatcherine	8 8	5407,145 \$763 976	5 0%	100,026	0076	0.00	1.1	ς, Γ.			77.76
Numble for indications 00 550(3) 574 200(4) 574 200(4) 574 200(4) 574 200(4) 574 200(4) 574 200(4) 574 200(4)	Number for it in the form it	0 <u>7</u> 6	Hunting & trapping	001	\$221.182	5.0%	\$11.059	\$258	0.15	3.1	14			15.97
Name Name Statute Stat	Number of a point of	1310	Crude petrol. & nat. gas	500	\$3,965,915	5.7%	\$226,454	\$308	0.01	1.0	1,235			0.85
Old Standay St	No. Standard	1320	Natural gas liquids	500	\$48,139,333	4.8%	\$2,320,316	\$842	0.01	0.3	31			0.79
Mary mediation Sec. Sec. Sec. Sec. Sec. Sec. Sec. Sec.		1380	Oil & gas field services	500	\$626,980	2.0%	\$12,289	\$828	0.14	1.7	1,73(33.97
Day product Sin May and the system	Day product Single Si	2010	Meat products	500	\$ 8,956,331	2.3%	\$205,996	\$ 2,623	0.03	1.4	55			5.55
Perror land, weights 00 933(3) 233 933(3) 233 933(3) 233 933(3) 733(3)	Proved finant, weigneds Total in the weigned	2020	Dairy products	500	\$15,094,385	2.2%	\$332,076	\$3,388	0.03	1.4	34(5.46
Retrink Induct 00 2270,300 226 260,30 000 270,30 000 270,30 000	Constraint Constra	2030	Presrvd fruits & vegetables	200	\$9,121,313	4.2%	\$383,095	\$ 2,397	0.03	0.8	37:			3.24
Sign and Notices	Sign Monoclas 00 SZA13 5.75 SZA14 0.75 SZA14 SZA14 0.75 SZA14	2040	Grain mill products	200	\$9,680,093	2.7%	\$261,363	\$2,053 \$2,053	0.03	1.2	43:			4.62
Mathematical state Sector	matrix matrix<	0502	Successful and a success	000	06710/778	7.7.70	349,940 6700 610	240,24	01.0	4./	.67	•		19.08
	Manual Mathematican Sector S	0007	Sugar and contect, prods Eate and oils	000	\$17 708 417	4.0%	3200,019 5516 157	51,413 57,750	0.04	0.1	77			06.5
Mer. Konf product	Kinck for points Sign Ord Sign Ord Sign Ord Sign Sign Ord Sign	2080	Reverances	500	\$10,514,066	4 5%	S473 133	S3 163	100	80	44; 44;			1.26
	Cyntret 000 1300	2090	Misc. food products	200	\$4.590,098	2.9%	\$133,113	\$1.808	0.04	15	85			6.31
Game State S1,115 Off H C T/30 S1,115 Off T/30 C T/30 T/30 C T/30 <thc< th=""> T/30 <tht 30<="" th=""> <tht 30<="" th=""> T/30</tht></tht></thc<>	Grant function 50 13/13/10 13/13/13/13 13/13/13/13 13/13/13/13 13/13/13/13 13/13/13/13 13/13/13/13 13/13 1	2110	Cigarettes	1000	na [c]	3.9%	na	\$58,343	na	na		3 \$328,533		na
		2120	Cigars	500		3.9%	\$70,368	\$1,115	0.07	1.8	~	6 \$7,95		11.31
$ \begin{array}{cccccccccccccccccccccccccccccccccccc$	Develop for with a character for the form of the form	2130	Chewing & smoking tobacco	500	\$ 21,752,278	3.9%	\$848,339	\$2,309	0.02	0.4		4 \$13,614		1.60
Browker and browker index million 000 51,01,17 0.03 51,01,17 0.03 51,01,01 0.03 Nerwer index million 000 54,01,17 2,46 51,02,1 0,19 1,10 0,11 1,10 0,1 1,10 0,1 1,10 0,1 1,10 0,1 1,10 0,1 1,10 0,1 1,11 1,10 1,11 1,10 1,11 1,11 1,11 1,11 1,11 1,11 1,11 1,11 1,11 1,11 1,11 1,11 1,11 1,11 1,11 1,11 1,11	Drower factor multi-scale Source for multi-sc	2140	Tobacco stemm. & redrying	200	na [c]	3.9%	na rece cou	\$4 ,760	na	ua .			c	
Between the vertice 000 577631 276 51360 57234 000 577631 276 51361 57234 000 577631 276 51361 000 577631 000 577631 000 577631 000 577631 000 577631 000 577631 000 5777631 000 5777631 000 5777631 000 5777631 000 5777631 000 5777631 000 57777631 000 57777631 000 57777631 000 57777631 000 5777631 000 5777631 5777530 577723 577230 577723 577730 5777230 5777230		0177	Broadworks fabric mills	0001 \$005	07/10/10 01	0/0/C	£130 700	190,16	-0.04 0.00	4 K	101			10.01
Narrow fibric milit 50 53,4460 1.74 54,483 52,54 0.06 6,4 98 71/10 0.21 1 Tartiting requires 500 53,448,00 1.75 53,34 0.77 25 56,37 0.93 57,170 0.21 1 1 25 56,37 0.13 1 1 25 56,37 0.13 1 1 25 56,37 0.13 1 1 25 56,37 0.13 1 1 1 1 1 1 1 1 1 1 25 6,4 38 3 1 </th <th>Nurve fibric milit 500 514600 13% 54431 5254 0.06 64 98 51/10 0.21 Txt. finalings cols 500 51,3770 12% 530,311 22,334 001 56,375 013 013 Txt. finalings cols 500 54,373 17% 53,34 013 56,375 013 013 013 013 013 013 66,4 98 56,170 013 013 013 013 66,4 98 56,170 013 013 013 103 66,4 98 56,170 013 013 013 66,7 013 013 103 66,7 013 013 66,7 013 013 66,7 013<!--</th--><th>2230</th><th>Brdwyn fab, mills, wool</th><th>500</th><th>\$5.776.513</th><th>2.4%</th><th>\$138,636</th><th>\$1.624</th><th>0.03</th><th>5 13</th><th>2 M</th><th></th><th></th><th>3.56</th></th>	Nurve fibric milit 500 514600 13% 54431 5254 0.06 64 98 51/10 0.21 Txt. finalings cols 500 51,3770 12% 530,311 22,334 001 56,375 013 013 Txt. finalings cols 500 54,373 17% 53,34 013 56,375 013 013 013 013 013 013 66,4 98 56,170 013 013 013 013 66,4 98 56,170 013 013 013 103 66,4 98 56,170 013 013 013 66,7 013 013 103 66,7 013 013 66,7 013 013 66,7 013 </th <th>2230</th> <th>Brdwyn fab, mills, wool</th> <th>500</th> <th>\$5.776.513</th> <th>2.4%</th> <th>\$138,636</th> <th>\$1.624</th> <th>0.03</th> <th>5 13</th> <th>2 M</th> <th></th> <th></th> <th>3.56</th>	2230	Brdwyn fab, mills, wool	500	\$5.776.513	2.4%	\$138,636	\$1.624	0.03	5 13	2 M			3.56
Ter finishing sector word 500 3537.410 2.7% 597.11 2.13.3 0.07 2.6 58 57.14 0.19 Ter finishing sector word 500 53.77.10 1.7% 58.073 0.19 1.3 56.37 6.11 2.13 56.37 6.11 2.13 56.37 0.13 57.17 0.13 56.37 0.13 57.32 52.30 0.13 57.32 57.32 57.32 57.32 57.32 57.32 57.33 57.32 57.33 57.33	Ching inglise Constraint S734 OPT S334 OPT S6 S714 OPT Constraint S6 S714 OPT S714	2240	Narrow fabric mills	500	\$3,448,690	1.3%	\$44,833	\$2,554	0.08	6.4	. 8			15.99
Ter finishing. cerpt wold 500 54,255,317 1,25 58,082 51,25 0.15 1 Carpet million 500 51,177,52 1,75 56,84 51,25 0.1	Carpet mole S00 84,35,317 1,2% S008.24 1,9,23 0.05 4,1 253 8,5,75 0.15 1 Carpete und rugs 500 84,35,317 1,7% S00 84,35,317 1,2% S00 84,35,317 1,2% S00 84,34,30 2,5% 1,2% S1,000 0.25 Yan and thread nils 500 S1,37,10 2,4% S1,34,31 84,6% 0.03 2,5 1,2% S1,000 0.25 Wars & tork post 500 S1,17,012 2,4% S1,34,31 84,6% 0.03 2,6 1,1% S1,00 0.25 Wars & tork post 500 S1,77,012 2,4% 31,04 0.03 2,6 1,1% 7 2 2,1,23 0.13 10,1%	2250	Knitting mills	500	\$3,597,430	2.7%	\$97,131	\$2,354	0.07	2.6	651			16'9
Captes and rugs 500 $85177/32$ 173 88022 22040 0.04 225 1135 86824 0.13 Van and thread mills 500 $84334,331$ 0.76 $8134,73$ 8622 0.01 225 1125 $81,020$ 0.23 1125 $851,020$ 0.23 1125 $851,020$ 0.23 1125 $851,020$ 0.01 215 12555 1255 12555	Carpos nad thread migs 500 851777 273 82022 $82,040$ 0.04 225 1135 86824 0.13 Van and thread migs 500 851777 112 8737 0.13 85877 0.13 Miss textile goods 500 84445480 2.45 8106.67 813473 2.25 1125 8177 0.13 Mers & boy's sturk & costs 500 8234176 2.45 810.605 813473 0.20 2.3773 0.12 1125 112535 81863 0.07 118 72 2.4732 0.13 Win's & hubber of the misse outerwear 500 813.475 813.606 82310 82310 0.07 1187 22726 1117.012 2276 21076 21376 213736 213736 213736 213736 213736 213736 213736 213736 213736 213736 213736 213736 213736 213766 213736 213736	2260	Tex. finishing, excpt wool	500	\$4 ,235,317	1.2%	\$50,824	\$1,923	0.05	4.1	25.			12.54
Yam and thread millsYam and thread millsSo $8.33,313$ 1.07 5.4622 0.10 2.5 123 $521,020$ 0.25 Meris & boys suits & coars500 $8.34,713$ $1.66,652$	Yarm and thread miles 50 83,34,31 4.0% 53,41/3 54,62 0.10 25 125 51,020 0.25 Meric & boys suits & const 500 83,43,431 4.0% 511,525 51,665 0.0 23 72 57,223 0.25 Meric & boys suits & const 500 83,43,401 1.0% 511,525 51,660 0.0 72 57,223 0.3 Mars & buys' suits & const 500 51,540 2.4% 51,357 51,360 0.0 73 57,223 0.3 Win & & milery 500 51,540 2.4% 531,356 51,360 0.0 73 51,373 0.3 Win & & milery 500 51,540 2.4% 531,375 51,360 53,33 0.3 73	2270	Carpets and rugs	500	\$5,177,762	1.7%	\$88,022	\$2,040	0.04	2.5	13:			7.75
Mist. Reviel goods 500 $2443,480$ 24% $51,632$ $51,860$ 0.05 22 $23,871$ 0.13 Mist. Reviel goods 500 $24443,480$ 24% $51,652$ $51,860$ 0.05 12 $77,232$ 0.13 Meris & boys furnishings 500 $53,171,012$ $12,95$ $51,303$ 000 $11,672$ $52,619$ 013 $51,733$ 013 013 013 013 013 013 013 013 013 013 <th< td=""><td>Miss: textle goods 500 $54,45,400$ 24% $516,692$ $51,868$ 0.05 210 $35,877$ 0.13 Mers: a boys furnishings 500 $54,435,400$ 24% $510,6672$ $51,868$ 0.05 210 $31,877$ 0.13 Mers: & boys furnishings 500 $51,77,507$ 20% $511,673$ $52,77$ 0.13 $71,73$ $21,73,507$ $51,87,500$ 0.11 $71,73$ $21,73,507$ $51,73,750$ 0.12 $71,73$ 0.27 $71,73$ $21,73,730$ $21,83,750$ 0.12 $71,730$ $21,800$ $21,83,750$ 0.12 $71,730$ $21,800$ $21,800$ $21,900$ $21,800$ $21,800$</td><th>2280</th><td>Yam and thread mills</td><td>200</td><td>\$8,354,331</td><td>4.0%</td><td>\$334,173</td><td>\$4,622</td><td>0.10</td><td>2.5</td><td>12</td><td></td><td></td><td>6.29</td></th<>	Miss: textle goods 500 $54,45,400$ 24% $516,692$ $51,868$ 0.05 210 $35,877$ 0.13 Mers: a boys furnishings 500 $54,435,400$ 24% $510,6672$ $51,868$ 0.05 210 $31,877$ 0.13 Mers: & boys furnishings 500 $51,77,507$ 20% $511,673$ $52,77$ 0.13 $71,73$ $21,73,507$ $51,87,500$ 0.11 $71,73$ $21,73,507$ $51,73,750$ 0.12 $71,73$ 0.27 $71,73$ $21,73,730$ $21,83,750$ 0.12 $71,730$ $21,83,750$ 0.12 $71,730$ $21,83,750$ 0.12 $71,730$ $21,83,750$ 0.12 $71,730$ $21,83,750$ 0.12 $71,730$ $21,83,750$ 0.12 $71,730$ $21,800$ $21,83,750$ 0.12 $71,730$ $21,800$ $21,800$ $21,900$ $21,800$ $21,800$ $21,800$ $21,800$ $21,800$ $21,800$ $21,800$ $21,800$ $21,800$ $21,800$ $21,800$ $21,800$	2280	Yam and thread mills	200	\$8,354,331	4.0%	\$334,173	\$4,622	0.10	2.5	12			6.29
Meris & boys functions 500 $3.281/3$ 4.0° $511/2$ $51,805$ 0.07 1.8 72 $57/23$ 0.23 Wris & bys functions 500 $3.71/101$ 3.76 $511/520$ $510/37$ $51,865$ 0.07 1.8 72 $57/23$ 0.23 Wris & hys functions 500 $31.71/101$ 37.37 51.360 51.367 51.366 51.366 51.366 51.366 51.366 51.366 51.366 51.366 51.366 51.366 51.366 51.366 51.366 51.366 51.366 51.366 51.366 51.3666 51.3666 51.36666 $51.3666666666666666666666666666666666666$	Meris & boys functions 500 $X_1381,170$ 4.0% $S11,122$ $S11,322$	2290	Misc. textile goods	200	54,445,480	2.4%	\$106,692	\$1,868	0.05	2.0	31			5.51
Wrisk & misses' outerwear 500 51,517,012 2,570 0,103 0,113 0,103 0,103 0,103 0,113 0,103 0,113 0,103 0,113 0,103 0,113 0,113 0,103 0,113 0,113 0,103 0,113 <	Writs $\&$ modelSolution <th< td=""><th>1127</th><td>Men's & boys' suits & coats</td><td>000</td><td>32,881,370 52 171 A12</td><td>4.0%</td><td>CC7,CL18</td><td>51,803</td><td>0.07</td><td>8.1</td><td>i in</td><td></td><td></td><td>17.0</td></th<>	1127	Men's & boys' suits & coats	000	32,881,370 52 171 A12	4.0%	CC7,CL18	51,803	0.07	8.1	i in			17.0
Wire & endergammt 500 3775,00 2.2% 583,061 2.6,13 0.08 3.6 9.1 510,33 0.27 Hats, caps, & milinery 500 51,775,003 2.2% 583,061 52,613 0.08 3.6 9.1 \$10,333 0.27 Hats, caps, & milinery 500 51,077,401 1.4% \$37,376 \$12,83 0.05 3.6 9.1 \$10,333 0.27 Furgods 500 \$1,077,401 2.4% \$37,376 \$1,28 0.05 3.6 9.1 \$10,333 0.21 Furgods 500 \$1,077,401 2.4% \$37,376 \$1,28 0.05 3.5 \$24,661 \$38 0.01 \$37,333 0.21 Mise, abaret & accressories 500 \$1,08,724 \$37,327 \$54,661 \$33,33 0.21 Mise, fab, textile prods 500 \$1,304,873 \$2,466 \$37,337 0.05 \$24,461 \$3,333 0.21 Mise, fab, textile prods 500 \$1,304,873 \$36,525	Win & endingramits500 $5775,03$ 2.2% 83061 2.613 0.06 3.6 91 51038 0.27 Hats, caps, & milinery500 $51,775,03$ 2.2% 83061 $2.669,77$ 1.4% $5775,03$ 2.2% $810,03$ 0.05 112 104 $51,2308$ 0.19 Hats, caps, & milinery500 $51,669,77$ 1.4% $5775,603$ $51,755,03$ 2.2% $837,376$ $51,233$ 0.27 104 $51,2308$ 0.19 Furgods500 $51,569,777$ 1.4% $5773,606$ $51,569,777$ 1.4% $5773,606$ $51,500,775,606$ 2.4% $51,75,700$ 2.4% $51,75,700$ 2.4% $51,75,700$ 2.24% $51,757,900$ 2.24% $51,757,900$ 2.24% $51,757,900$ 2.24% $51,757,900$ 2.24% $51,757,900$ 2.24% $51,752,900$ 2.24% $51,757,900$ 2.24% $51,757,900$ 2.24% $51,732,9000$ 0.19 Mise, radie, radie pools500 $51,757,900$ $3.57,520$ $51,757,900$ $51,757,900$ 2.24% <	0757	Wen's & boys turnismings Wm's & missee' outerwear	005	210,171,02	2.2.6	214,1016	060'78	0.10	0.c A 1	00 18 b c			5 96 S
Has, caps, & milinery5051, 649,0054.3%570,90758810.051.210453,2080.19Ginfs & chidar's outerwear50022, 669,7471.4%537,37551,2650.053.61.384,7520.18Fur, gopta50051,027,5012.4%537,37551,2650.053.61.32954090.04Mis., spharel & accessories50051,027,540(c)2.4%537,32751,3230.010.32.353,3330.21Mis., fab., textle prods50051,304,8732.4%537,32751,31757050.010.22.22.353,3330.21Mis., fab., textle prods50051,304,8732.4%511,31757050.010.22.22.33552,4420.19Mis., fab., textle prods50051,304,8732.4%511,31757050.010.22.22.33552,4420.19Mis., fab., textle prods50051,304,8733.3%51,31320.010.22.22.32552,4420.19Nord containers50051,304,93351,3140.060.22.22.32552,4420.19Nord containers50051,306,52931,32451,31240.060.21.31.94851,8260.19Nord containers50051,369,52931,34654,93551,3440.061.41.94151,930.14Nood conta	Has, caps, & milinery50 $51,649,005$ 4.3% $570,907$ 581 0.05 112 104 $57,208$ 0.19 Girls & childrr's outerwer500 $12,669,747$ 14% $577,376$ $51,253$ 0.05 33.6 2147 2147 Fur good500 $51,560,747$ 14% $577,376$ $51,263$ 0.05 33.6 293 5409 0.18 Fur good500 $51,580,292$ 2.4% $573,7927$ $51,380,292$ 2.4% $517,372$ 201 237 223 2533 2014 Misc. apparel & accessories500 $51,360,292$ 2.4% $517,372$ 500 $51,390,292$ 24% 5733 0.21 Misc. hb, textile prods500 $51,360,292$ 2.4% $517,372$ 500 $21,394,373$ 223 2733 0.21 Misc. hb, textile prods500 $51,300,292$ 3.8% $51,325$ $51,332$ 0.02 113 223 2333 0.21 Misc. fab500 $51,300,292$ 3.8% $51,325$ $51,332$ 0.03 2333 0.21 Nose & phywood500 $51,326,293$ 3.7% $51,332$ 0.03 $23,332$ 0.21 Millwork & phywood500 $51,326,593$ $51,332$ 0.03 0.03 0.14 0.06 No do contairers500 $51,326,993$ $51,332$ 0.03 0.14 0.14 0.14 Wood contairers500 $51,326,992$ $51,332$ 0.03	2340	Wm's & chidm's undergarmuts		\$3,775,503	2.2%	\$83.061	\$2.613	0.08	3.6	6	•7		12.45
Girls & childm's outervear500 $32,669,747$ 1.4% $537,376$ $51,263$ 0.05 3.6 154 $47,72$ 0.18 11 Fur goods500 $51,027,540$ $[e]$ 2.4% $537,375$ $51,263$ $51,333$ 0.04 Misc. aparte & accessories500 $51,027,540$ $[e]$ 2.4% $537,927$ 59460 204 Misc. aparte & accessories500 $51,027,540$ $51,317$ 5705 $51,313$ 0.01 Misc. aparte & accessories500 $51,304,973$ 2.4% $537,957$ $51,317$ 5705 $52,333$ $53,3333$ 2133 Nisc. fulls500 $51,304,973$ 2.4% $537,357$ $51,317$ 5706 0.05 12 7986 $53,333$ 0.06 LoggingLogging 500 $51,304,973$ 3.9% $51,312$ 0.01 0.02 12 $7,918$ $53,333$ 0.06 LoggingNow do king a mile 500 $51,365,529$ $31,346$ 0.06 114 $51,918$ 0.14 Miswerk & phywood 500 $51,365,529$ $31,346$ 0.06 0.13 $31,340$ $51,918$ 0.14 Wood building & mobile homes 500 $51,365,529$ $31,346$ $54,956$ $54,956$ $54,956$ $51,772$ 0.26 Wood building & mobile homes 500 $51,7529$ 2566 $51,772$ 0.26 1041 $51,918$ 0.14 Wood building & mobile homes 500 $21,78,297$ 2136	Girls & childm's outerwer 500 32,669,747 1.4% 537,376 51,263 0.05 36 154 54,752 0.18 1 Fur goods 500 51,02540 [c] 2.4% 537,376 51,263 0.01 0.3 2.9 5409 0.01 Miss. appareds 500 51,037,540 [c] 2.4% 537,327 0.05 2.9 5409 0.01 Miss. appared 500 51,04,873 51,317 5705 0.01 0.3 2.24 53339 0.21 Miss. ippared 500 51,04,873 51,317 5705 0.01 0.2 2.4% 53339 0.21 Miss. ippictude 500 52,054 3.9% 51,317 5705 0.01 0.2 2.235 52,404 0.14 Miss. word 500 52,9054 3.9% 51,012 2.4% 53,325 0.24 0.19 Miss. word 500 51,048 3.1,033 51,333 0.05 1.340 </td <th>2350</th> <td>Hats, caps, & millinery</td> <td></td> <td>\$1,649,005</td> <td>4.3%</td> <td>\$70,907</td> <td>5881</td> <td>0.05</td> <td>1.2</td> <td>10</td> <td></td> <td></td> <td>4.52</td>	2350	Hats, caps, & millinery		\$1,649,005	4.3%	\$70,907	5881	0.05	1.2	10			4.52
Fur goods 500 51,07,540 [c] 2.4% 537,651 538 0.01 0.3 29 5409 0.04 Misc. appared 500 51,07,292 2.4% 537,927 5044 0.06 2.2 2.53 53,333 0.21 Misc. appared 500 51,367,922 2.4% 537,927 504 0.06 2.2 2.535 57,423 0.19 Misc. appared 500 51,367,929 3.6% 51,317 5705 0.01 0.2 2.43 5339 0.01 Misc. apparing mills 500 51,367,929 3.7% 51,317 5705 0.01 0.2 1.398 5740 0.14 Milwark & plywood 500 51,367,020 3.7% 51,317 5705 0.13 3.340 51,318 0.14 Wood containers 500 51,367,020 3.6% 516,32 51,318 0.14 1.041 51,918 0.14 Wood containers 500 51,366,020 3.6%	Fur goods 500 51,077,540 [c] 2.4% 537,651 538 0.01 0.3 29 5409 0.01 Misc. apparel & accessories 500 51,077,540 [c] 2.4% 537,927 5944 0.06 2.4 2.63 53,333 0.21 Misc. apparel & accessories 500 51,347 57,927 5944 0.06 2.2 2.535 52,432 53,333 0.21 Misc. uparel & accessories 500 51,347 57,92 51,317 57,00 2.2 2.235 52,432 0.19 0.19 Misc. wold 500 52,96,14 3.9% 51,317 57,00 2.2 2.235 52,442 0.19 Sawmills 500 52,96,14 3.9% 51,312 0.06 2.2 2.235 52,442 0.19 Milwork & plauing mills 500 52,96,14 3.9% 51,012 0.06 2.1 3.40 51,91 0.14 Wood binducts 500 51,935	2360	Girls' & chldrn's outerwear	500	\$2,669,747	1.4%	\$37,376	\$1,263	0.05	3.6	15.			12.71
Mise. apparel & accessories 500 51,308,792 2.4% 57,37 59,44 0.06 2.4 2,333 0.21 Mise. apparel & accessories 500 51,308,73 2.4% 57,37 0.06 2.2 2.25 57,442 0.19 Mise. fab. textile prods 500 51,308,73 2.4% 51,317 570 0.05 2.2 2.255 57,442 0.19 Loggin 500 51,306,733 3.9% 51,617 575 0.01 0.22 2.03 54,04 0.14 Number & planing mills 500 51,306,739 3.7% 51,512 51,312 0.05 1.3 7.40 0.14 Number & planing mills 500 51,306,239 3.7% 51,312 0.06 0.21 1.340 53,29 0.21 Wood boling wills 500 51,369,020 3.6% 549,235 51,313 0.06 0.14 1.340 53,29 0.21 Wood boling wills 500 51,369,020 3.6% 549,2	Mise. apparel & accessories 500 51,360,292 2.4% 57,327 59,44 0.06 2.4 2.53 51,333 0.21 Mise. apparel & accessories 500 51,360,292 2.4% 51,317 5705 0.015 2.2 2.535 52,442 0.19 Mise. fub excile prods 500 51,304,73 2.4% 51,317 5705 0.01 0.2 1,998 5339 0.06 Logging 500 52,910,249 3.8% 51,0559 51,332 0.05 1.3 2.028 54,004 0.14 Nilwork & plywood 500 51,0529 3.7% 51,0532 57,582 51,332 0.03 2.1 3,998 5339 0.21 Wood builwork & plywood 500 51,0520 3.7% 51,058 51,058 51,314 0.06 2.1 3,20 2.19 3,240 0.14 Wood builwork & plywood 51,055 0.53 51,332 51,344 0.06 2.1 3,404 0.14 Wood builwork & plywood 51,359 51,358 51,358 51,359 0.16 <	2370	Fur goods	500	\$1,027,540 [c]	2.4%	\$24,661	\$88	0.01	0.3	2			1.66
Mist. Rb. Rxtife prods 500 $31,504,503$ 2.4% $31,517$ 3.00 0.00 2.2 2.523 $32,442$ 0.19 Logging 500 57,905,614 3.9% 53,525 $57,5$ 0.01 0.2 $1,293$ 5339 0.06 Savmills & planing mills 500 52,910,249 3.8% 51,032 0.13 1.3 2,028 53,39 0.06 Savmills & planing mills 500 51,910,249 3.8% 51,032 51,332 0.03 1.3 2,028 $44,004$ 0.14 Wood containers 500 51,364 0.08 51,332 0.03 0.13 3.796 $51,737$ 0.14 0.14 Wood containers 500 51,364 0.08 $54,936$ 0.13 3.796 0.14 <	Mist. ratio. textife prods 500 $31,204,323$ $53,432$ 0.17 0.00 2.2 2.223 $35,442$ 0.17 Logging 500 520,910,249 3.8% 53,615 57,32 0.13 0.22 2.22 $2,223$ $35,440$ 0.14 Nillwork & plywood 500 52,910,249 3.8% $51,652$ $51,322$ 0.01 0.2 $2,22$ $2,440$ 0.14 Nillwork & plywood 500 51,920,249 3.8% $51,325$ $51,32$ 0.03 $11,340$ $53,29$ 0.01 0.14 Wold contributing & plaving mills 500 $51,320,529$ 3.7% $51,346$ 0.03 $11,940$ $51,910,249$ 0.14 Wood contributing & mobile homes 500 $51,320,230$ 3.7% $51,316,529$ 3.7% $51,316,529$ 0.14 0.14 Wood contributing & mobile homes 500 $51,320,529$ 3.7% $51,316,529$ 3.7% $51,910,549$ 0.14 Wood contributing & mobile homes 500 $51,320,529$ 0.13 0.13 0.14	2380	Misc. apparel & accessories	500	\$1,580,292	2.4%	\$37,927	\$944 5205	0.06	2.4	26.			8.79
Longing Longing 500 3.770 3.770 3.77 3.77 3.77 3.77 3.77 3.77 3.77 3.77 3.77 3.77 3.77 3.77 3.70 3.70 3.70 3.70 3.70 3.70 3.70 3.70 3.70 3.70 3.70 3.73 3.70 3.70 3.70 3.70 3.70 3.70 3.70 3.70 3.70 3.70 3.70 3.70 3.73 3.70 3.77 3.70 3.77	Substrike Description 500 3270 500 5103 500 51032 500 51032 500 51032 500 51032 5104 014 Millwork & plywood 500 $51,85,529$ 3.7% 57582 $51,344$ 008 2.1 3.40 51826 0.21 Wood contracts 500 $51,826,529$ 3.7% 57582 $51,344$ 008 2.1 3.40 51826 0.14 Wood contracts 500 $51,366,529$ 3.7% $513,460$ 0.03 1.14 $1,918$ 0.14 Wood contracts 500 $51,36,9302$ 3.7% $513,660$ 0.03 1.14 $1,918$ 0.14 Wood contracts 500 $51,36,9302$ 3.7% $513,660$ 0.13 3.7% 0.16 $317,727$ 0.36 Wise. wood products 500 $52,178,297$ 2.8% $560,992$ $51,033$ 0.05 1.8 $1,040$ $53,502$ 0.16 Mise. wood products 500 $52,178,297$ 2.8% $560,992$ $51,033$ 0.05 1.8 $1,040$ $53,502$ 0.16	0657	Misc. fab. textile prods	005	\$1,304,5/3 \$070,414	2.00/	115,156	CU/6	0.0	7.7	7,52.			1.80
Millwork & plywood 500 51,255,259 3.7% 567,82 51,342 0.03 2.1 3.340 53,29 0.11 Willwork & plywood 500 51,365,229 3.7% 567,82 51,342 0.03 2.1 3.340 53,29 0.21 Wood containers 500 51,369,020 3.6% 549,285 57,66 0.05 1.4 1,011 51,918 0.14 Wood containers 500 51,369,020 3.6% 549,285 57,06 0.05 1.4 1,041 51,717 0.36 Wood buildings & mobile homes 500 52,178,297 2.8% 560,992 51,033 0.05 1.8 1,040 53,502 0.16 Misc. wood products 500 52,178,297 2.8% 560,992 51,033 0.05 1.8 1,040 53,502 0.16	Millwork & plywood 500 51,716,529 3.7% 567,82 51,312 0.03 11 3.340 53,829 0.21 Wood containers 500 51,369,020 3.6% 549,525 57,82 51,34 0.08 1.4 1,041 51,918 0.14 Wood containers 500 51,369,020 3.6% 549,525 0.13 3.3 5.29 0.21 Wood containers 500 51,369,020 3.6% 549,526 0.13 3.3 0.14 51,918 0.14 Wood bidings & mobile homes 500 54,956,488 3.7% 5133,168 54,995 0.13 3.5 2.29 0.14 51,918 0.14 Wood bidings & mobile homes 500 52,178,297 2.8% 56,992 51,033 0.05 1.8 1,040 55,02 0.16 Misc. wood products 500 52,178,297 2.8% 56,992 51,033 0.05 1.8 1,040 53,502 0.16	2420	Logging Sourceille & clasica mille	000	\$10,22%	0/.4°C	\$110 \$80	C/4	0.05	2.0	2006	÷		2 F.1
Wood containers 500 31,369,020 3.6% \$49,285 \$706 0.05 1.4 1.041 \$1,918 0.14 Wood containers 500 34,950,488 3.7% \$183,168 \$4,955 0.13 3.5 290 \$17,727 0.36 Wood bidings & mobile homes 500 \$2,178,297 2.8% \$60,992 \$1,033 0.05 1.8 0.16 33,502 0.16 Mise. wood products 500 \$2,178,297 2.8% \$60,992 \$1,033 0.05 1.8 0.16 33,502 0.16	Wood containers 500 \$1,369,020 3.6% \$49,285 \$706 0.05 1.4 1.041 \$1,918 0.14 Wood containers 500 \$4,950,488 3.7% \$183,168 \$4,995 0.13 3.5 290 \$17,727 0.36 Wood bidings & mobile homes 500 \$4,950,488 3.7% \$183,168 \$4,995 0.13 3.5 290 \$17,727 0.36 Mise. wood products 500 \$2,178,297 2.8% \$60,992 \$1,033 0.05 1.8 1,040 \$3,502 0.16	2430	Millwork & pivwood	500	\$1.826.529	3.7%	S67.582	S1.344	0.08	2.1	3.34(5.67
Wood bldings & mobile homes 500 54,950,488 3.7% \$183,168 54,995 0.13 3.5 290 517,727 0.36 Mise. wood products 500 \$2,178,297 2.8% \$60,992 \$1,033 0.05 1.8 1,040 \$3,502 0.16	Wood bldings & mobile homes 500 54 , 950, 488 3.7% 513 , 168 54 , 995 0.13 3.5 290 51 ,727 0.36 Mise. wood products 500 \$2 , 178, 297 2.8% \$60, 992 \$1 ,033 0.05 1.8 1,040 \$3 ,502 0.16	2440	Wood containers	500	\$1,369,020	3.6%	\$49,285	\$706	0.05	1.4	1,04			3.89
Mise. wood products 500 \$2,178,297 2.8% \$60,992 \$1,033 0.05 1.8 1,040 \$3,5 02 0.16	Mise. wood products 500 \$2,178,297 2.8% \$60,992 \$1,033 0.05 1.8 1,040 \$3,502 0.16	2450	Wood bldings & mobile home:		\$4,950,488	3.7%	\$183,168	\$4 ,995	0.13	3.5	29	\$		9.68
		2490	Mise. wood products		\$2,178,297	2.8%	\$60,992	\$1,033	0.05	1.8	1,041			5.74

-

	Table	VIII-5 Es Er	Estimated E Ergonomics	iconomic Standar	lmpact (d on Firm	Jnder Wo is Meeting	conomic Impact Under Worst-Case Scenarios Standard on Firms Meeting SBA Size Criteria	Table VIII-5 Estimated Economic Impact Under Worst-Case Scenarios, of the Proposed Ergonomics Standard on Firms Meeting SBA Size Criteria	of the Proj	Proposed	as (Those with)	
					140 M	and the second sec	Annualized Com-	Annualized Com-	Number of	Annualized	Annualized	Annualized
SIC	Inductor	SBA size (Number of Employees)*	Average Revenue per Firm (SBA)	Profits as a Percentage of Revenues 1b1	Average Profit per Firm (SBA) (S)	Average Cost per Firm (SBA) (S)	pliance Costs as a Percentage of RevenuesSBA (percent)	pliance Costs as a Percentage of ProfitsSBA (percent)	Affected Small Firms Over 10 years	Costs per Affected Small Firms	Costs as a Percent of Revenues	Costs as a Percent of Profits
2510	Household furniture	005	\$2.073.124	2.9%	\$60 121	\$1.595	0.08	2.7	1.49			9.59
2520	Office furniture	500	\$3,012,350	3.9%	\$117,482	\$2,455	0.09	2.3	272			7.65
2530	Pub blding & related furn.	500	\$5,819,938	3.0%	\$174,598	\$5,263	0.10	3.4	130	•,		10.13
2540	Partitions and fixtures	200	\$2,089,272 52,12,221	3.0%	\$62,678	S1,216	0.06	6.1	940			6.17
2610 2610	Misc furniture and fixtures Putp mills	750 750	\$134,667,674 [c]	3.8%	\$10,505 \$5,117,372	\$10,469	0.0	0.2	÷	4 30,473 6 \$40,502	0.03	0.79
2620	Paper mills	750	\$191,302,866	4.7%	\$8,991,235	\$35,806	0.02	0.4	£ .	7 \$160,361		1.78
2630	Paperboard mills	750	\$196,732,297 [c]	4.7%	59,246,418 5346 810	\$17,393 \$1,573	0.01	0.2	43	3 S91,758 8 S14915		0.99
2670	Misc. cnvrtd paper products	200	\$6,820,292	2.7%	\$184,148	\$3,055	0.06	2.0	937			5.26
2710	Newspapers	500	\$1,125,756	6.0%	\$67,545	\$1,195	0.12	2.1	2,564		0.36	6.04
2720	Periodicals	000	52,200,657 57 A57 053	3.7% 4.0%	581,424	3320 5816	20.0	0.4	1,407	200'18 1		2.85
2740	Miscellaneous publishing	200	\$1 ,795,050	5.1%	\$91,548	\$407	0.02	0.5	783			1.85
2750	Commercial printing	500	\$1,315,823	3.3%	\$43,422	\$539	0.04	1.2	12,442			3.43
2760	Manifold business forms	500	\$5,561,192 \$2,527,011	2.7%	\$150,152	\$2,493 52,793	0.05	2.0	308	8 \$7,334 6 \$10,000		4.88
0//7	Urecting cards Rlankhooks & hookhinding	005	\$1,749,401	3.8%	\$66.477	\$1.752	0.11	2.8	40 645			4.12 6.42
2790	Printing trade services	500	\$1,124,497	3.0%	\$33,735	\$306	0.03	0.0	77			4.01
2810	Indust. inorganic chemicals	0001	\$50,087,613	4.1%	\$2,053,592	\$3,489	10.0	0.2	901			2.24
2820	Plastics mat. & synthetics Drive	750	\$100,234,215 \$11 576 143	5.0% 5.5%	\$5,011,711 \$636 688	54,326 S1 450	0.00	0.3	230	0 \$9.702	0.08	1.52
2840	Soap, clurs, & toilet goods	500	S6,619,474	2.9%	\$191,965	\$1,083	0.02	0.6	385			3.52
2850	Paints & allied products	500	\$6,147,975	2.8%	S172,143	\$947	0.02	0.7	228		5 0.10 2.00	3.55
2860	Indust. organic chemicals A arisultural chemicals	90 200	\$18,842,994 \$7 976 078	3.3%	5621,819 571 185	\$1,554 \$688	10.0	0.4	C6 711			2.30
2890	Misc. chemical products	500	\$6,784,471	3.8%	\$257,810	\$939	0.02	0.5	494	4 \$4,860		1.89
2910	Petroleum refining	1500	\$836,868,684 [c]	3.1%	\$25,942,929	\$15,004	0.00	0.1	1.5			0.21
2950 2990	Asphit pavng & rooting mat. Mise net & coal prods	200	\$7,498,719 \$10,440,575 [c]	3.7%	\$247,458 \$386.301	\$1,614 \$1,111	0.04	0.4	234	4 \$9,441 2 \$4,603	0.04	1,19
3010	Tires and inner tubes	1000	\$110,959,868	3.9%	\$4,327,435	\$27,946	0.03	0.0	£			3.54
3020	Rubber & plastics footwear	1000	\$14,058,755 \$2 \$76 040	4.2%	\$590,468 \$170 546	168'65	0.07	1.6	13		0.33	77.7 77.7
3060	Fab. nibber prod., n.e.c.	500	\$4,274,557	3.9%	\$166,708	\$2,682	0.08	1.9	369	9 512,622		7.57
3080	Misc plastics, n.e.c.	500	\$4,687,853	3.4%	\$159,387	\$2,109	0.05	1.6	3,269			5.47
3110	Leather tan. & finishing Footwear out stock	200	33,171,214 na [r]	1.1%	116,604	571,25 1350	0.0/	4.5 Ba	26			40.11 Bri
3140	Footwear, except rubber	500	\$ 3,351,889	1.9%	\$63,686	5 4,214	0.15	7.9	211		7 0.39	20.79
3150	Leather gloves & mittens	500	na [c]	1.8%	na e se oco	\$1,829	en s	an 5	0 0			na 40
0015	Luggage Hadhaas 2: arcaal leaths ade	00 00 00 00 00 00 00 00 00 00 00 00 00	[2] 800'000'76	1.8%	545,909	620,16	0.04	5.7 5.5	114	67 32,777 14 \$7,888		10.59
3190	Leather goods, n.e.c.	500	\$1,368,278	1.8%	\$24,629	166\$	0.07	4.0	143			11.71
3210	Flat glass	1000	\$44,411,164	4.5%	\$1,998,502	\$16,902	0.04	0.8	2	_	8 0.15	3.35
3220	Glass, pressed or blown	750	\$18,905,290 \$1,000,046	6.8% 1.4%	\$1,285,560 \$27 514	\$8,125 51 949	0.04	0.6 2 ¢	139	9 S34,412		2.68 8 57
3240	Frod. of purchased glass Cement hydraufic	000	\$37 779 097	4.4%	\$1.475.059	\$5.681	0.02	040	1			1.79
3250	Structural clay products	500	\$3,234,269	6.0%	\$194,056	\$3,422	0.15	2.4	137			7.63
3260	Pottery & related prods	500	\$1,082,204	4.5%	\$48,699	\$1,792 \$1275	0.17	3.8	317	7 S6,711	0.62	13.78
3270	Concrete & plast, procts Cut stone & stone prode	90 90	\$3,222,124 \$965,036	4.3%	\$40.532	0/ c'1 e	c0.0 70.0	2.1	5157 36			5.43
3290	Misc. nonmet. mineral prods.	500	\$3,852,558	5.7%	\$219,596	\$2,286	0.07	13	372	2 \$9,758	8 0.25	4.44
												-

							For all small firms		For sm	all affected firm	small affected firms (Those with MSDs)	MSDs)
SIC	Industry	SBA size (Number of Emnloweet#	Average Revenue per Firm (SRA)	Profits as a Percentage of Revenues Ibl	Average Profit per Firm (SBA)	Average Cost per Firm (SBA)	Annualized Com- pliance Costs as a Percentage of RevenuesSBA (nercent)	Annualized Com- pliance Costs as a Percentage of Profits-SBA (nercent)	Number of Affected Small Firms Over 10 veers	Annualized Costs per Affected Small Eirme	Annualized Costs as a Percent of Revenues	Annualized Costs as a Percent of Profits
		- Text Taidura		, <u>1</u> 21	101 TO 100			() : :	5
3310	basic steel products from and steel foundries	005	\$/1,28/,858 \$5 316 943	4.7%	\$5,304,628 \$749 896	\$10,440 \$4.038	0.01	0.1	5C7 6L6	5 \$52,946	0.0/	10.1
3330	Primary nonfer, metals	750	\$104.585,150	4.5%	\$4.706.332	\$8,632	0.01	0.2	4			0.86
3340	Secondary nonfer. metals	500	\$19,152,945	3.6%	\$689,506	\$2,661	0.02	0.5	ο Ο			1.8.1
3350	Nonfer. rolling & drawing	750	\$58,983,857	5.6%	\$3,303,096	\$8,858	0.01	0.3	22	•1		1.33
3360	Nonfer. foundries (cstngs)	500	\$3,491,201	3.7%	\$129,174	\$2,284	0.07	1.9	42	5 58,841		6.84
0655	Misc. primary metal proces	750	\$5,066,740	0.5%	\$25,840	S1,177	0.02	4.5	24			17.51
3410	Met. cans & ship. containers Cutlery hndtls. & hardware	000	53,487,749 53 168 148	2.8% 4 7%	\$148 903 \$148 903	54,197	0.10 0.07	3.7 16	7.57	3 5 24,972 4 5 6,859	67.0	10.01
3430	Plumbing & heating fixtures	200	\$5,500,578	3.8%	\$209,022	\$3,724	0.08	2.0	214			5.60
3440	Fab. struct. metal prdcts	500	\$3,142,031	4.0%	\$125,681	\$1,523	0.05	1.3	4,464	4 \$4,533		3.61
3450	Screw machine products	200	\$3,399,471	3.9%	\$132,579	\$1,750	0.05	1.4	92			3.70
3460	Met. forgings & stampings	500 500	\$5,900,679 \$1,020,150	4.5%	\$265,531 \$110,025	\$3,484 \$075	0.06	4.1	1,216	•		3.93
3480	Metal Scrytces, n.e.c. Ordnance and access in a r	005	\$1,930,439 \$1,916,047	0.1%	\$110,030 \$84 306	676 6	60.0	9.0 1.0	1,55			2.40
3490	Misc. fab. metal products	500	\$3,139,004	4.8%	\$150.672	S1.779	0.06	13	2.26	9 \$5.655		3.75
3510	Engines and turbines	0001	\$56,430,684	4.4%	\$2,482,950	\$12,325	0.02	0.5	101	•		1.82
3520	Farm & garden machinery	500	\$3,024,716	4.1%	\$124,013	\$1,768	0.06	1.5	514			4.77
3530	Construct. & related mach.	500	\$4,366,578	5.0%	\$218,329	\$2,252	0.06		974			3.46
3540	Metalworking machinery	200	5 1,923,153	4.6%	588,465	\$925	0.05	1.1	3,68			3.34
3560	opectat muusu y mach. General indust mach	005	54 271 460	0/C-1-	10, 210	500° CX	0.06	1.3	745'1			C/ 7
3570	Computer & office coup.	500	\$6.625.168	3.3%	\$218.631	\$1.234	0.02	06	47	5 \$5.265		2.41
3580	Refrig. & serv. indust mach.	500	\$4,721,613	2.0%	\$94,432	\$2,869	0.07	3.5	(11)	φ,		10.75
3590	Industrial mach., n.e.c.	500	\$1 ,086,294	5.5%	\$59,746	\$459	0.04	0.8	5,890			3.37
3610	Elect. dist. equipment	750	\$14,873,332	4.0%	\$594,933	\$2,500	0.02	0.4	142	2 \$15,357		2.58
3620	Elect. indust. apparatus	200	5 3,392,834	4.0%	\$135,713	S1,478	0.05	<u>.</u>	46 1			7.03
1640	Household appliances Flot Jahtna & wite equin	005	0/700/200	5.4% A 6%	51/,C61&	518.24 5	0.06	8.1	2			(0.01 (1.5
3650	Household audio & vid. equip.	750	\$17.721.076	5.9%	SI.045.543	- -	0.01	0.2	129	9 \$11.620		71.c
3660	Communications equipment	750	\$30,039,483	5.4%	\$1,622,132	0	0.01	0.1	30			00.1
3670	Electrnic compunts & access.	500	\$ 4,279,984	5.4%	\$231,119	1665	0.02	0.4	94			2.72
3690	Misc. elect. equipment	200	\$4,403,609	5.0%	\$ 220,180	SI ,758	0.05	0.0	24			5.74
01/6	Motor ventcies & equipt. Aircraft and narts	000	\$5,821,619 \$64 738 757	3.9% 4 3%	100'/77¢	566,16 64 463	0.04	0.1	47 14	0 318,//4		8.27
3730	Ship, boat blding and repair [a]		\$1,358,254	3.6%	\$48,897	\$433	0.03	0.9	261			9.05
3740	Railroad equipment	-	\$43,644,454 [c]	2.8%	\$1,222,045	\$5,496	0.01	0.4	-	8 \$64,378		5.27
3750	Motorcycles & bicycles	500	\$2,531,479 \$126 855 170 5-1	3.8%	\$96,196 59 705 407	\$531	0.02	0.6	ē,	6 \$5,329		5.54
00/5	Mice transmission amin	000	\$2,20,633,179 [C]	0.02.C	\$6,090,497	\$9,460 \$705	0.00	1.0	8 170			05.1
3810	Srch & navigation equipment	750	\$51,158,168	4.7%	\$2,404,434	\$5.279	0.01	0.2		4 \$32,312		1.34
3820	Meas. & contriling devices	500	\$3,508,984	5.3%	\$185,976	\$1,013	0.03	0.6	87			2.90
3840	Medical instrunts & supplies	200	\$3,717,069	6.2%	\$230,458	1 50'13	0.03	0.5	757			2.58
3850	Ophthalmic goods	500	\$1,524,020	4.2%	\$64,009	5803	0.06	1.4	0	4 \$4461		6.97
3850	Wotches cluste & supplies	000	\$3,934,531 \$7 171 654	5.3%	\$208,530	51,085	0.03	0.0 8 0	112			3.29
3910	Jwirv, sivrwre, and nlate	200	S1.704.571	2.8%	\$47.728	S4 32	0.02	6.0	199			3.92
3930	Musical instruments	500	\$1,432,933	3.3%	\$47,287	\$1,273	0.09	2.7	Ē			10.11
3940	Toys and sporting goods	500	\$2, 141, 491	3.5%	\$74,952	\$1,126	0.05	1.5	116			5.71
3950	Office and art supplies	500	\$1,910,943	3.3%	\$63,061	2700	0.04	1.1	255	5 \$2,829		4.49
0965	Costume Jewelry & notions	2005	1/7,261,18	3.3%	539,345	\$4 37	0.04		24			4.96

 Table VIII-5 Estimated Economic Impact Under Worst-Case Scenarios, of the Proposed

 Ergonomics Standard on Firms Meeting SBA Size Criteria

-

							For all small firms	· · · · · · · · · · · · · · · · · · ·	For sm	For small affected firms (Those with MSDs)	is (Those with P	(SDs)
SIC	Industry	SBA size (Number of Employees)*	Average Revenue per Firm (SBA)	Profits as a Percentage of Revenues [b]	Average Profit per Firm (SBA) (S)	Average Cost per Firm (SBA) (S)	Annualized Com- pliance Costs as a Percentage of Revenues-SBA (percent)	Annualized, Com- pliance Costs as a Percentage of Profits-SBA (percent)	Number of Affected Smail Firms Over 10 years	Annualized Costs per Affected Small Firms	Annualized Costs as a Percent of Revenues	Annualized Costs as a Percent of Profits
3990	Misc. manufactures	500	\$1,443,695	3.4%	\$49.086	\$676	0.05	14	4 12			2 93
4110	Local & suburban trans.	500	\$693,674	6.2%	\$43,008	\$2,341	0.36	5.7	4,738	38 54 ,702	0.68	10.93
4120	Taxicabs	200	\$334,160	5.9%	\$19,715	\$34I	0.10	1.7	12			7.98
4130	intercty & rural bus trans.	200	52,047,822	7.0%	\$143,348	\$4,431	0.29	4.2	١٩			10.13
4140	Bus charter service	200	SI, 112, 257	3.8%	\$42,266	\$1,055	0.10	2.5	(11)			5.85
4170	School buses	000	5023, 134	%6.C	338,654	51,663	0.31	5.3	1,601			11.38
41/0	Dus terminals Tabian & Countar Canadan	001	\$1 /8,23U	%6.C	510,517	\$520	0.31	5.3				10.45
4220	Pub. warehousing & storage	0001	202,2505	9.7% 0.4%	321,832 \$60.640	7665	CL.0 CC.0	4. ¢ 8. 4	32,512			15.38
4230	Trucking terminal fac	200	\$528,977 [c]	4 7%	\$77 717	204,16	77.0 0.76	4.7 7	4, 21			20.0
4510	Air trans., scheduled	1500	\$84,888,883	4.0%	\$3,395,555	\$18.711	0.02	0.5	55 1.186			107
4520	Air trans., nonsched.	1500	\$2,785,728	6.0%	\$167,144	S 172	0.01	0.1	62			0.30
4580	Airports and services	100	\$ 815,921	4.6%	\$37,532	\$200	0.03	0.6	1,32			1.53
4610	Pipelines, excpt natural gas	1500	\$85,999,109 [c]	4.9%	\$4,213,956	\$13,744	0.02	0.3				5.10
4720	Pass. trans. arrangements	100	\$291,573	2.7%	\$7,872	S 61	0.02	0.9	2,94			8.65
4730	Freight trans. arrangements	1000	51 ,127,447	3.7%	\$41,716	\$650	0.06	1.5	4,82			4.78
4/40	Mine the second cars	07	\$5,112,041	5.4%	\$103,809	1515	0.01	0.2	16			0.93
40101	The Least Services	001	858/1656	5.4%	975,025	8/65	0.20	6.0 2 :	679			18.42
4820	Telearnh & other comm	001	0/0,900,070 01 507 002	1.170	105,905,26	800,00	10.0	1.0	811,118 10			<u>66 1</u>
4830	Radio & TV broadcastine	001	5828.013	0/1.C	\$10 877	2016	0.00	7.0	49			5/11 5/10
4840	Cable & othr pay TV services		\$2.309.048	5.4%	\$124 689	8638	0.06 0.06	0.0	46			0.10
4890	Communication serv., n.e.c.		\$1,476,773	5.7%	\$84,176	56 S	0.01	0.1	12			1.36
4910	Electric services	001	\$ 10,459,747	10.8%	\$1,129,653	\$1,057	0.03	0.3	25	257 \$22,613		2.00
4920	Gas product. & distribution	10	\$5,639,801	6.7%	\$377,867	\$184	0.01	0.2	Ŷ			1.38
4930	Comb. utility services	20	51,749,337	8.3%	\$145,195	\$227	0.06	0.8	. 1			6.08
4940	water supply	00	541/,626	10.6%	544,268	5189	0.05	0.5	25			2.97
4960	Steam & air.cond sumlies	001	400'007'16	0/0/1	600,043	C086	60'0 EV 0	1.1	Ϋ́.	6/ \$,4/6		5.76
4970	Irriteation systems	80	\$176 445 [c]	8.3%	\$14 645	1900	0.0	6.0 I	- 0	05 34,020		4.44
5010	Motor vehicles	001	\$7,338,706	2.0%	\$146.774	5636	0.01	05	11 204			14.6
5020	Furn. & homefurnishings	100	\$3,107,868	2.0%	\$62,157	\$563	0.02	1.0	5,429			2.76
5030	Lumber & construct. mat.	00	\$3,956,240	1.9%	\$75,169	\$953	0.03	1.6	8,570			3.47
5040	Prof. & commercial equip.	00	52,865,424	2.5%	\$71,636	- 5 456	0.02	0.8	12,52			2.58
0505	Electrical mode	001	560,245,095	2.8%0 2.00/	6/9/6875	3880	10.0	0.4	3,648			0.94
5070	Liccurcar goous Hardware supplies	8	53 743 960	2 7 VG	200,111	10+6	10.01	C.D	C76'6			(0)1 21 C
5080	Mach., count. & supplies	001	53.120.491	2.9%	\$90.494	S567	0.00	C. 1	-7'8 17 8 C			00.6
5090	Misc. durable goods	001	\$3,072,234	3.2%	\$98.311	5389	0.01	0.4	10.65			1.47
5110	Paper and paper products	100	\$4,200,691	1.6%	\$67,211	\$519	0.02	1.0	3,765	55 \$2,540		3.78
5120	Drugs, propriet., & sundries	100	\$6,828,751	2.9%	\$198,034	\$566	0.01	0.4	1,45			1.37
5130	Apparel and notions	100	\$3,898,982	2.1%	\$81,879	\$297	0.01	0.4	4,75			1.63
5140	Croceries & related products	00	\$6,267,970	1.4%	\$87,752	\$1,003	0.02	1.3	12,56			3.79
0616	Farm-prod. raw materials	00	\$13,088,804 \$6 200 714	1.7%	\$222,510 \$214,020	\$233	0.00	0.1	1,8,1			0.61
0212	Circuitcais & airicu prous Petrol & netrol prode	001	\$15 200 160	0/7°C	9214,039 0776 700	1146	10.0	0.5	3,21			16.0
5180	teuor. et peuor. prous Reer wine & dist her	0	\$10,077,1U7 \$7 905 \$30	0/7-1 705 C	06/0778	1554	0.00	0.9	-6'7			CO 1
2190	Misc. nondurable goods	001	775 027 CS	7601	120,211	CU0,26	CO.O	2 -	-0,1 10.05			77.5
5210	Lumber & other blding mat.	001	\$2,041,155	%61	\$38.782	S1 480	0.09	4.8	10.95			5 1.2 8 0.3
5230	Paint, glass, wallpaper strs	100	\$746.327	0.6%	\$6.717	\$449	0.09	105	3.27			20.9
5250	Hardware stores	100	\$747,354	2.3%	\$17,189	\$514	0.08	3.3	6.76			631

	SBA siz SBA siz (Number Industry Employee Retail nurseries and gardens Mobile home dealers Department stores Variey stores Mise. gen. merchandise strs. Gran and fish markels Carali bacries Retail bacries Retail bacries Retail bacries New and used car dealers New and used car dealers Retail bacries Retail bacries Retail bacries Retail bacries Retail bacries Retail bacries Retail bacries New and used car dealers New and dealers New and and dealers Nonstore retailers New and	Average Revenue per Firm (SBA) \$685,629 \$685,629 \$565,918 \$569,6918 \$569,6918 \$569,6918 \$518,168 \$518,168 \$518,168 \$518,168 \$513,168 \$513,168 \$513,168 \$513,659 \$1356,500 \$3356,500 \$3356,500 \$3356,500 \$3356,500 \$3356,500 \$3356,500 \$3356,500 \$1356,500 \$1,564,906\$1,564,906 \$1,564,906 \$1,564,906\$1,5666 \$1,566	Profits as a Percentage of Revenues 2.2% 2.9% 2.2% 1.1.3% 1.1.3% 1.1.3% 1.1.8% 1.1.8% 1.1.9% 1.1.9% 1.1.9% 2.5% 1.1.9% 1.1.9% 1.1.9% 1.1.9%	Average Profit per Firm (SBA) (S)	Average Cost per	Annualized Com-	Annualized Com-	Number of	Annualized Costs per	Annualized Costs as a Percent of Revenues	Annualized Costs as a
Model metric result (1) Model metric	Retail nurseries and gardens Mobile houre detalers Department stores Variety stores Misc. gen. merchandise strs. Grocery stores Grocery stores Fruit & vegetable markets Fruit & vegetable markets Candy, nut, & confetury strs Day products stores Retail bakeries Misc. food stores Misc. food stores Misc. food stores Misc. food stores Misc. food stores Stati bakeries and tealers Auto & home supply stores Gas service stations Gas service stations Boat dealers Men & comput strs Funnitre & honmening stores Drug stores Drug stores Drug stores Liquor stores Drug stores Drug stores Drug stores Liquor stores Drug stores Commarcial banks Commercial banks	\$685,629 \$2,506,918 \$2,506,918 \$867,314 \$867,314 \$1,354,669 \$5670,436 \$5670,436 \$577,975 \$13,5650 \$1356,650 \$1,204,329 \$1,407,285 \$1,204,329 \$1,664,969 \$1,722,889 \$1,664,906 \$1,722,889 \$1,054,926 \$1,722,889 \$1,054,926 \$1,722,889 \$1,054,926 \$1,722,889 \$1,054,926 \$1,722,889 \$1,054,926 \$1,722,889 \$1,054,926 \$1,722,889 \$1,054,926 \$1,722,889 \$1,054,926 \$1,722,889 \$1,054,926 \$1,722,889 \$1,054,926 \$1,054,926 \$1,722,889 \$1,054,926 \$1,722,889 \$1,054,926 \$1,722,889 \$1,054,926 \$1,722,889 \$1,054,926 \$1,722,889 \$1,054,926 \$1,722,889 \$1,054,926 \$1,722,889 \$1,054,926 \$1,722,889 \$1,054,926 \$1,722,926 \$1,726,926\$26,926\$26,926\$26,926\$26,926\$26,926\$26,926\$26,926\$26,926\$2	2.2% 2.0% 2.0% 1.0% 1.3% 1.3% 1.3% 1.3% 1.3% 2.2% 1.1% 2.2% 1.1% 2.2%		Firm (SBA) (S)	a Percentage of RevenuesSBA (percent)	pliance Costs as a Percentage of Profits-SBA (percent)	Affected Small Firms Over 10 years	Affected Small Firms		Percent of Profits
Distribution (allor) (10 COLORI 270	Mobile home dealers Department stores Variety stores Mise. gen. merchandise strs. Groecy stores Groecy stores Groecy stores Fruit & vegetable markets Candy, nut, & conformy strs Retail bakeries Niss. food stores Niss. food stores Niss. food stores Niss. food stores Stati bakeries Auto & home supply stores Gas acretice stations Gas acretice stations Gas dealers Auto & home supply stores Gas acretice stations Gas acretice stations from stores Wins acretice dealers Men's & boys' clothing strs Wins acretice stores Wins acretice stores Mise. apparel stores Fumitre & homping goods strs. Nonstore retailers Fuel dealers Drug stores Liquor stores Licuores Liquor stores Liquores Liquores	 \$2,506,918 \$9,506,918 \$518,168 \$518,168 \$667,314 \$134,669 \$5135,650 \$570,475 \$570,475 \$575,650 \$575,650 \$575,650 \$575,650 \$575,650 \$575,650 \$512,649 \$51,664,818 \$51,664,806 \$51,564,906 \$	2.9% 2.6% 2.6% 1.0% 1.1.3% 1.3% 1.3% 1.3% 1.1.3% 1.1.9% 1.1.9% 1.1.9% 1.1.0% 1.1.0%	\$15.084	S616	010	44	5 2 2			8 78
Dyname and an analysis of a second	Department stores Nariety stores Nariety stores Finat and fish markets Fruit & vegrable markets Fruit & vegrable markets Candy, nut, & confetury strs Daity products stores Daity products stores Retail bakeries Mise. food stores New and used car dealers New and used car dealers and used car dealers Auto & home supply stores Gas service stations Boat dealers Rec. vehible dealers Auto dealers Rec. vehible dealers Auto dealers Rec. vehible dealers Men's & boy's clobing stores Boat dealers Rec. vehible dealers Auto dealers, n.c. Men's & forbing stores Wm's access. & specialty strs Chidm's & infant's wear strs Shoe stores Mise. apparel stores Shoe stores Mise. apperel stores Fumitre & homping stores Liquor stores Diged merchandise stores Nise. Atopping stores Diged merchandise stores Nise. Atopping stores Nis	\$90,424,242 \$867,216 \$867,168 \$867,314 \$6698,037 \$670,436 \$570,975 \$570,975 \$356,650 \$356,650 \$357,975 \$3366,650 \$1,204,329 \$1,497,285 \$1,204,329 \$1,664,966 \$1,722,889 \$1,054,926 \$1,722,889 \$1,054,926 \$1,722,889 \$1,054,926 \$1,722,889 \$1,054,926 \$1,722,889 \$1,054,926 \$1,055,926\$ \$1,055,926\$\$1,055,926\$ \$1,055,926\$ \$1,055,926\$\$1	2.6% 2.7% 1.2% 1.3% 1.3% 1.3% 1.1% 2.5% 1.1% 2.2% 1.1% 2.2%	\$72,701	S949	0.04	51	2.29			2.72
With the first state of the	Varicty stores Mise. get. merchandise strs. Grocery stores Meat and fish markets Frui & vegteble markets Eandy, nut. & concientry strs Dairy products stores Mise. food stores New and used car dealers New and used car dealers Used car dealers New and used car dealers Used car dealers ato & home supply stores Gas service stations Boat dealers Auto & home supply stores Gas service stations Boat dealers Auto dealers, n.c. Montor's clothing stores Women's clothing stores Women's clothing stores Women's dephing stores Wins access & speciality stis Family clothing stores Shoe stores Mise. apparel stores Fund appliances Drug stores Liquor stores Liquor stores Liquor stores Liquor stores Fuel dealers Vormer in ex. Nonstore retailers Fuel dealers Fuel dealers Commarcial banks	\$518,168 \$867,314 \$1,354,669 \$1,354,669 \$1,354,669 \$1,354,669 \$1356,669 \$1356,660 \$1356,660 \$1,264,329 \$1,497,285 \$1,497,285 \$1,497,285 \$1,7564,9064\$\$1,7564,906 \$1,7564,9064\$\$1,7564,906\$	2.7% 1.2% 1.2% 1.3% 1.3% 1.1% 2.5% 2.5% 1.1% 2.2% 1.1% 2.2%	\$2,351,030	\$13,243	06.0	34.6	14	ŝ		41.53
Mix. genutemakter, 100 31371 110 1337 130 1317 130 131 130	Mise. gen merchandise strs. Mera and fish markets Fruit & vegetable markets Candy, nut, & confertry strs Dairy products stores Retail bakerites Mise. food stores Nise. food stores Nise. food stores Nise. food stores Steat era dealers New and used car dealers New and used car dealers ator & home supply stores Gas service stations Boat dealers Auto & home supply stores Boat dealers Auto & home supply stores Boat dealers Auto dealers, n.c. Men's & boys' clothing strs Auto dealers, n.c. Men's & boys' clothing strs any clothing strs Wise apparel stores Furnity chores Drug stores Liquor s	8867,314 5867,314 5698,037 5698,037 5670,436 5569,037 5556,500 5356,500 5356,500 5136,435 51,264,305 51,564,90651,564,906 51,564,90651,564,906 51,564,90651,56555555555555555555555555555555555	1.6% 1.12% 1.13% 1.13% 1.13% 1.18% 1.18% 1.18% 1.19% 2.25%	166,513	\$782	0.37	13.8	2.69			22.52
Geno yang Solution 133 503 133	Crocery stores Fruit & vegetable markets Fruit & vegetable markets Candy, nut, & confetury strs Day products stores Miss. food stores Miss. food stores Miss. food stores New and used car dealers New and used car dealers a value & home supply stores Gas service stations Gas service stations Merr & bouncy stores Miss. apparel stores Miss. apparel stores Miss. apparel stores Fumitre & homefumishing strs Faundy cotting gases Drug stores Liquor stores Drug stores Drug stores Liquor stores Miss. shopping goods strs. Monstore retailers Fuel dealers Nonstore retailers Fuel dealers Commercial banks	 S1, 354,669 S608,007 S6098,007 S670,436 S135,597 S1310,532 S1310,532 S140,222,797 S140,222,797 S1204,326 S1,497,285 S1,497,285 S1,654,906 S1,722,889 S1,054,926 	1,2% 1,3% 1,3% 1,3% 1,3% 1,3% 1,3% 1,1% 1,1	\$13,877	\$620	0.13	8.4	2,83			22.01
Metandistantista 50 56/07 175 500 600 111 217 500 Text Keynble meter 500 56/07 175 870 111 217 500 Text Keynble meter 500 507.50 175 870 111 217 500 Text Keynble meter 500 173.50 175 870 111 217	Mett and fish markets Truit & vegetable markets Dairy products stores Bairy products stores Misc. food stores Misc. food stores Misc. food stores New and used car dealers New and used car dealers atto & home supply stores Gas service stations Gas service stations Boat dealers Monreycle dealers Auto dealers Monreycle dealers Monreycle dealers Monreycle dealers Monreycle dealers Monreycle dealers Monreycle dealers Men's & stores Wm's access. & specialty stus Wm's access. & specialty	\$698,037 \$670,436 \$356,630 \$356,630 \$357,975 \$330,652 \$485,584 \$14,022 \$1,204,329 \$1,204,329 \$1,204,329 \$1,204,329 \$1,204,329 \$1,204,329 \$1,252,849 \$1,722,849 \$1,722,849 \$1,054,926 \$1,722,849 \$1,054,926 \$1,056,926,926 \$1,056,926,926 \$1,056,926,926 \$1,056,926,926 \$1,056,926,926 \$1,056,926,926,926 \$1,056,926,926,926,926,926,926,926,926,926,92	1,3% 1,3% 1,3% 1,3% 1,1% 1,9% 1,1% 1,5% 3,1,5% 3,1,5%	\$16,256	\$1 ,395	0.14	11.4	31,00			35.70
Tirk A serticuts 00 STO(0 134 STA(0 134 STA(0) 134	Frui & vegetable markets Candy, nut, & confertuy strs Daity products stores Retail bakeries New and used car dealers New and used car dealers Used car dealers Used car dealers Auto de home supply stores Gas service stations Boat dealers Rec. vchible dealers Rec. vchible dealers Motorcycle dealers Auto dealers, n.c. Worn's & boys' clothing strs Worn's & boys' clothing stres Worn's & boys' clothing stres Win's access & specially strs Fundin's & infants' wear strs Fundin's & infants' wear strs Fundin's dores Dry stores Liquor stores Liquor stores Liquor stores Fuel dealers Nise. Appning goods strs. Nonstore retailers Fuel dealers Fuel dealers Commercial banks	5560,436 5356,630 5356,630 5357,975 5337,975 5337,653 5337,975 51,664,905 51,564,906 51,554,956 51,554,555551,5555 51,55555555555555555555555	1.3% 1.3% 1.1% 1.1% 1.1% 2.5% 1.1% 2.2%	\$9,074	\$280	0.04	3.1	2,19			11.05
Matrix No SSA(0) 135 4405 313 0.05 3140 <th< td=""><td>Candy, nut, & conferry strs Dairy products stores Retail bakeries Nise. food stores Nise. food stores Nise. food stores Used ear dealers Auto & home supply stores Gas service stations Boat dealers Auto extra stations Boat dealers Auto extra stations Boat dealers Rec. vehicle dealers Rec. vehicle dealers Auto for stores Warfs access & peciality strs Men's & boys' clothing stores Warfs access & peciality strs Men's & boys' clothing stores Warfs access & peciality strs Men's access & peciality strs Childm's & infants' wear strs Shoe stores Wirs. apparel stores Franniy clothing stores Mise. apparel stores Franning appared appliance strs Borg & drinking places Liquor stores Liquor stores Liquor stores Liquor stores Liquor stores Luquor stores Commercial banks</td><td>5356,50 5357,975 5357,975 5316,652 514,652,797 51,264,329 51,664,818 51,497,285 51,664,818 51,664,818 51,664,926 51,564,90651,564,906 51,564,906 51,564,90651,56555555555555555555555555555555555</td><td>1.3% 1.3% 1.18% 1.18% 1.19% 1.19% 1.6% 1.6% 1.7%</td><td>\$8,716</td><td>\$161</td><td>0.02</td><td>1.9</td><td>19</td><td></td><td></td><td>10.06</td></th<>	Candy, nut, & conferry strs Dairy products stores Retail bakeries Nise. food stores Nise. food stores Nise. food stores Used ear dealers Auto & home supply stores Gas service stations Boat dealers Auto extra stations Boat dealers Auto extra stations Boat dealers Rec. vehicle dealers Rec. vehicle dealers Auto for stores Warfs access & peciality strs Men's & boys' clothing stores Warfs access & peciality strs Men's & boys' clothing stores Warfs access & peciality strs Men's access & peciality strs Childm's & infants' wear strs Shoe stores Wirs. apparel stores Franniy clothing stores Mise. apparel stores Franning appared appliance strs Borg & drinking places Liquor stores Liquor stores Liquor stores Liquor stores Liquor stores Luquor stores Commercial banks	5356,50 5357,975 5357,975 5316,652 514,652,797 51,264,329 51,664,818 51,497,285 51,664,818 51,664,818 51,664,926 51,564,90651,564,906 51,564,906 51,564,90651,56555555555555555555555555555555555	1.3% 1.3% 1.18% 1.18% 1.19% 1.19% 1.6% 1.6% 1.7%	\$8,716	\$161	0.02	1.9	19			10.06
	Dairy products stores Retail bakeries Miss. food stores New and used car dealers Used car dealers Auto & home supply stores Gas service stations Boat dealers Rec. vehicle dealers Motorcycle dealers Auto dealers, n.c. Men's & boy's clobing stores War's access. & specialty strs Childrn's & infant's wear strs Family clothing stores Shoe stores Miss. apparel stores Family clothing places Shoe stores Miss. apparel stores Family clothing places Family clothing places Diged merchandise stores Niss. Apopping goods strs. Monstore retailers Fuel dealers Fuel dealers Fuel dealers Fuel dealers Fuel dealers Commercial banks	5357,975 5310,632 5485,584 5485,584 5485,584 51,061,284 51,402,229 51,407,285 51,722,889 51,722,889 51,054,926 51,055,926 51,055,956,956 51,055,956,956,956,956,956,956,956,956,956,9	3.0% 3.0% 1.8% 1.9% 1.9% 1.9% 1.5% 3.1%	\$4,636	\$153	0.06	4.3	69			22.49
Kall Materia 50 S(10/2) 70 8/31 7216 0.68 723 70 739 739 730	Niss. food stores New and used car dealers Used car dealers Used car dealers Gas service stations Boat dealers Gas service stations Boat dealers Monorcycle dealers Monorcycle dealers Auto dealers, n.c. Worris 2, boys' clothing strs Worris 2, boys' clothing strs Worris 2, boys' clothing strs Worris 2, boys' clothing strs Monorcycle dealers, n.c. Wirk a coss.& specialty strs Childm's & infinativ wear strs Family clothing stores Shoe stores Mise. apparel stores First, apparel stores First, apparel stores First, apparel stores First, apparel stores First, apparel stores Mise. stoparel stores Fuel dealers Liquor stores Liquor stores Liquor stores Liquor stores Fuel dealers Fuel dealers Fuel dealers Commercial banks	510,652 5485,584 5485,584 51,204,329 51,204,329 51,204,329 51,204,329 51,204,329 51,204,329 51,205,818 51,722,849 51,722,849 51,054,926 51,722,849 51,054,926 51,722,849 51,054,926 51,722,849 51,054,926 51,722,849 51,054,926 51,722,849 51,054,926 51,722,849 51,054,926 51,722,849 51,054,926 51,055,926 51,055,956,956 51,055,956,956,956,956,956,956,956,956,956,9	3.0% 1.1% 2.5% 1.9% 1.6% 1.7%	\$4,654	S111	0.05	3.7	29			20.42
Ways loop Name	Muss: lood stores Used car dealers Jato & home supply stores dato & home supply stores dato & home supply stores Boat dealers Rec. vchicle dealers Rec. vchicle dealers Rec. vchicle dealers Auto dealers, n.c. Men's & boys' clothing stres Auto dealers, n.c. Men's & boys' clothing stres Wm's acces.& peciality strs chdm's & infants' wear strs Family clothing stores Wm's acces.& peciality strs funding stores Mise. apparel stores Furnite & homefurnishing stres Household appliance strs Eating & drinking places Liquor stores Liquor stores Commercial banks	S 148.5.584 S 14.022.797 S 1.204.329 S 1.61.281 S 1.661.818 S 1.664.818 S 1.564.906 S 1.5264.906 S 1.5264.906 S 1.054.926 S 1.054.926 S 1.054.926 S 1.054.926 S 1.054.926 S 1.054.926 S 1.054.926	1.8% 1.1% 1.9% 1.6% 2.2% 1.7%	89,319	\$216	0.08	2.5	4,79			9.76
New network 000 3.43.2.7.9 3.5.0.1 5.2.0.1 5.7.0.1	verve and user car deaters Used car deaters Gas service stations Gas service stations Gas service deaters Rec. vehicle deaters Men's & boys' clothing strs Men's & boys' clothing strs Men's & boys' clothing strs Wonen's clothing stores Wan's access & specially strs Childm's & infants wear strs Family clothing stores Shoe stores Misc. apparel stores Hourschold appliance strs Faunite & hompin strs Faunite & hompin strs Eating & drinking places Drug stores Urged merchandise stores Misc. shopping goods strs. Nonstore retailers Fuel dealers Evel dealers Eating stores. n.c.c. Retail stores.	514,022,197 512,04,329 5734,699 51,661,818 51,564,906 51,722,849 51,722,849 51,054,926 51,054,936 51,054,936 51,055,936 51,055,936 51,055,936 51,055,956 51,055,956 51,055,956 51,055,556,556 51,055,556,556,556,556,556,556,556,556,556	1.1% 2.5% 1.9% 1.6% 2.2%	58,741	\$122	0.03	1.8	2,04			6.72
Answerging Distribution Distribution <td>Auto & home supply stores data & service stations Gas service stations Boat dealers Rec. vchicle dealers Monreycle dealers Auto dealers, n.e.c. Men's & foldning stores Wm's access. & specially stus Childm's & infants wear strs Family clothing stores Shoe stores Misc. apparel stores Shoe stores Misc. apparel stores Shoe stores Misc. apparel stores Liquor stores Diged merchandise stores Misc. Apophing goods strs. Monstore retailers Fuel dealers Fuel dealers Fuel dealers Fuel dealers Central res. depository Commercial banks</td> <td>51,244,227 57,34,699 51,497,285 51,497,285 51,664,906 51,722,849 51,054,926 51,055,956,956 51,055,956,956,956,956 51,055,956,956,956,956,956,956,956,956,956,9</td> <td>1.9% 1.6% 2.2% 3.1%</td> <td>102,9016</td> <td>52,830</td> <td>0.02</td> <td>2.0</td> <td>15,76</td> <td></td> <td></td> <td>2.64</td>	Auto & home supply stores data & service stations Gas service stations Boat dealers Rec. vchicle dealers Monreycle dealers Auto dealers, n.e.c. Men's & foldning stores Wm's access. & specially stus Childm's & infants wear strs Family clothing stores Shoe stores Misc. apparel stores Shoe stores Misc. apparel stores Shoe stores Misc. apparel stores Liquor stores Diged merchandise stores Misc. Apophing goods strs. Monstore retailers Fuel dealers Fuel dealers Fuel dealers Fuel dealers Central res. depository Commercial banks	51,244,227 57,34,699 51,497,285 51,497,285 51,664,906 51,722,849 51,054,926 51,055,956,956 51,055,956,956,956,956 51,055,956,956,956,956,956,956,956,956,956,9	1.9% 1.6% 2.2% 3.1%	102,9016	52,830	0.02	2.0	15,76			2.64
$\alpha_{\rm enclosed}$	Gas service stations Boat detafers Boat detafers Rec. vehicle dealers Motorcycle dealers, n.e.c. Women's a boys' clothing stres Women's access.& specialty strs Mora & boys' clothing stres Wirs's access.& specialty strs Family clothing stores Shoe stores Shoe stores Shoe stores Mise. apparel stores Furnite & homefurnishing strs Houschold appliance strs Earling & drinking places Drug stores Used merchandise stores Fuel dealers Fuel dealers Central res. depository Commercial banks	51,661,818 51,661,818 51,497,285 51,564,906 51,722,849 51,054,926 51,3446 51,3446 51,348 571,348	1.7% 2.2% 3.1%	\$30,108 \$12 050	000	0.00	7.0	56'I			06.1
Bit objection Distribution Statistic Statist Statistic Statistic	Baa deaters Rec. verhicle dealers Motorcycle dealers Auto dealers, n.c.c. War's & boys' clothing stres Wm's access. & speciality strs Wm's access. & speciality strs Chidm's & infants' wear strs Family colothing stores Shoe stores Mise. apparel stores Furmite & homefurmishing strs Household appliance strs Badio, TV, & comptr strs Camp & drinking places Dating & drinking places Liquor stores Liquor stores Central res. depository Commercial banks	51,497,285 51,564,906 51,722,849 51,054,926 5734,468 5734,468	2.2%	C14,510	040¢	0.0	7.0 F -	21,01			26.61
Resc Number of the relation 2 51/50/10 75/60<	Rec. vehicle dealers Moncrycle dealers Monrycle dealers Wernen's & boys' clothing strs Wornen's sclothing stores Wan's access & specialty strs Chidan's & infants' wear strs Family clothing stores Shoe stores Misc. apparel stores Household appliance strs Faunitre & honmefurnishing strs Household appliance strs Eadio, TV, & comptrastrs Eadio, TV, & comptrastrs Eadio, TV, & comptrastrs Drug stores Urged merchandise stores Nonstore retailers Fuel dealers Fuel dealers Fuel dealers Central ros. c.	 564,906 722,849 51,054,926 51,054,926 5734,468 5571,388 	1.7% 3.1%	C22 940	6653	10.0		26,77 BC C			5.5
Monorycia dealer (0) 31.72.3.46 31.8 55.4.68 55.4.68 55.4.68 56.6 57.1 56.6 57.1 56.7 56.6 57.1 56.7 56.6 57.1 56.7 56.6 57.1 56.7 56.7 56.6 57.1 56.7 56.7 56.7 56.7 56.7 56.7 56.7 56.7 56.7 56.7 56.7 56.7 56.7 56.7 56.7 56.7 56.7	Motorcycle dealers Auto dealers, n. c Auto dealers, n. c Womer's clothing strs Womer's clothing strs Wom's access & specially strs Chidn's & infants' wear strs Family clothing stores framily clothing stores Mise. apparet stores Household appliance strs Household appliance strs Household appliance strs Batio, TV, & compre strs Household appliance strs Batio, TV, & compre strs Liquor stores Used merchandics stores Used merchandics stores Vasis c. Roipping goods strs. Nonstore retailers Fuel dealers Fuel dealers Fuel dealers Central res. depository	\$1,722,849 \$1,054,926 \$734,468 \$571,388	3.1%	\$26,603	\$595	0.04	2.4	1 29			15.4
Anto delary, n.t. 500 11,04,906 27,43 567 001 012 153 566 0<1 Writer's obligations Mark Syst coluting atoms 001 521,13 154 151 156 151 156 151 156 151 156 151 156 151	Auto dealers, n.c.c. Muno dealers, n.c.c. Women's clothing stores Wm's access & specialty strs Childrn's & infant's wear strs Family clothing stores Shoe stores Shoe stores Mise. apparel stores Mise. apparel stores Mise. Apparel appliance strs Eadio, TV, & comptr strs Eadio, TV, & compt strs Eadio, TV, & compt strs Eadio, TV, & compt strs Liquor stores Used merchandice stores Used merchandice stores Naiser. Anoping goods strs. Nonstore retailers Fuel dealers Fuel dealers Central res. c. Central res. depository	\$1,054,926 \$734,468 \$521.388		\$53,408	58 0	0.00	0.2	45	_		1.25
Merri & Moys clothing area 100 5734, 80 134 0.04 394 1,60 3,1,18 0.05 Morris & Rosse & secondly area 100 573,46 7,75 50,3 1,17 0.04 1,93 1,093 3,193 0.05 3,131 0.05	Meri's & boys' clothing stres Women's clothing stores Win's acces. & speciality stris Chldm's a tress. & speciality stris Family clothing stores Shoe stores Mise. apparel stores Mise. apparel stores Mise. apparel stores and appliaces Funite & homenter Used merchandes stores Liquor stores Liquor stores Liquor stores Liquor stores Used merchandes stores Nonstore retailers Fuel dealers Fuel dealers Central res. depository Commercial banks	\$734,468 \$\$71,388	2.6%	\$27,428	S 67	0.01	0.2	12			2.42
Winters for high spects 100 537.38 517 0.05 1.12 5.107 0.05 1.12 5.107 0.05 1.12 5.107 0.05 1.12 5.107 0.05 1.12 5.107 0.05 1.12 5.107 0.05 1.12 5.107 0.05 1.13 5.107 0.05 1.13 5.107 0.05 1.13 5.107 0.05 1.13 5.107 0.05 1.13 5.107 0.05 1.13 5.107 0.05 1.13 5.107 0.05 1.13 5.109 0.05 1.13 5.109 0.05 1.13 5.109 0.05 1.13 5.109 0.05 1.13 0.05 1.13 0.05 1.13 0.05 1.13 0.05 1.13 0.05 1.13 0.05 1.13 0.05 1.13 0.05 1.13 0.05 1.13 0.05 1.13 0.05 1.13 0.05 1.13 0.05 1.13 0.05 0.05 <th0.05< th=""> 0.05 0.05<!--</td--><td>Women's slothing stores Wm's access & specialty strs Childm's & infants wear strs Family clothing stores Shoe stores Misc. apparel stores Furnitre & honnefunnishing strs Household appliance strs Radio, TV, & comptrastrs Eating & drinking places Drug stores Urged merchandise stores Misc. shopping goods strs. Monstore retailers Fuel dealers Fuel dealers Eatil stores. n.e.c. Retail stores. n.e.c. Retail stores. n.e.c.</td><td>£571 328</td><td>0.1%</td><td>\$734</td><td>\$146</td><td>0.04</td><td>39.4</td><td>1,69</td><td></td><td></td><td>161.69</td></th0.05<>	Women's slothing stores Wm's access & specialty strs Childm's & infants wear strs Family clothing stores Shoe stores Misc. apparel stores Furnitre & honnefunnishing strs Household appliance strs Radio, TV, & comptrastrs Eating & drinking places Drug stores Urged merchandise stores Misc. shopping goods strs. Monstore retailers Fuel dealers Fuel dealers Eatil stores. n.e.c. Retail stores. n.e.c. Retail stores. n.e.c.	£571 328	0.1%	\$ 734	\$146	0.04	39.4	1,69			161.69
With sets & specially are (0) 54.2.94 4.36 51.09 03 51.09	Wm's access, especially stirs Chidn's & infants' wear strs Family clothing stores Shoe stores Shoe stores Fumitre & homefumishing strs Household appliance strs Household appliance strs Radio, TV, & comptr strs Radio, TV, & comptr strs Eating & drinking places Drug stores Used merchandies stores Used merchandies stores Vasise. shopping goods strs. Nonstore retailers Fuel dealers Fuel dealers Fuel dealers Fuel dealers Central res. depository Commercial banks		4.0%	\$20,856	\$117	0.05	1.2	3,61			6.27
Channels ware sets 100 3417,13 12% 55,13 250 007 6.2 823 1,293 204 0 Miss spared stores 100 341,711 13% 51,33 52,30 007 6.2 823,31 52,64 0 Miss spared stores 100 548,401 12% 51,33	C mulcins & minants wear strs Family clothing stores Shoe stores Mise. apparel stores Hunter & homefurnishing strs Household appliance strs Radio, TV, & comptr strs Eating & drinking places Drug stores Used merchandise stores Used merchandise stores Nonstore retailers Fuel deaters Fuel deaters Fuel deaters Central res. depository Commercial banks	5 424,294	4.5%	\$19,093	58 6	0.04	0.9	70			5.49
Mainty states Dist Dist <thdist< th=""> Dist Dist</thdist<>	A many second sores Shoe stores Wise. apparel stores Furnite & homefurnishing strs Household appliances Radio, TV, & comptr strs Eating & drinking places Drug stores Liquor stores Used merchandise stores Nonstore retailers Fuel dealers Fuel dealers Fuel dealers Central res. depository Commercial banks	3442, /43 5011 771	.2%	515,58	2202	0.07	6.2	82			24.27
Mix. appart stores 500 546,401 1.26 510,71 520 0.00 1.201 520 52	Mise. apparel stores Furnitre & homefurnishing strs Household appliance strs Radio, TV, & comptrastrs Eating & drinking places Drug stores Liquor stores Liquor stores Nise. shopping goods strs. Mise. shopping goods strs. Mise. shopping goods strs. Mise. shopping goods strs. Certral res. depository Commercial banks	5720 108	0/C-1 /0/9/C	200,016 202 202	5//5	67.0	C/1	19,5			36.23
Tamile & home/functions gas 100 837/183 2.73 802 0.00 337/183 2.73 819.23 802 0.00 337/183 2.93 91.23 91.	Furnitre & homefurnishing strs Household appliance strs Ratio, TV, & comptr strs Rating & drinking places Drug stores Drug stores Uiquor stores Misc. shopping goods strs. Nonstore retailers Fuel dealers Fuel dealers Retail stores, n.e.c. Central res. depository Commercial banks	\$486.401	1 2%	\$5 837	(1) (9)	0.00	4.7 I	06'I			06.61
Household appliance stre 100 381,07 2.3% 519,57 5552 0.07 3.0 6.075 51,300 0.0 Ratio, TV, King planes 100 \$1,073,328 2.3% \$14,07 3323 0.07 30 \$1,300 0.05 Drug stores 100 \$1,275,589 2.3% \$11,915 \$350 0.06 2.4 100.5 \$1,300 0.05 Drug stores 100 \$1,275,589 2.3% \$11,30 \$350 0.06 2.4 100.55 \$12,30 0.0 Used methandise stores 100 \$17,37,589 \$11,30 \$237 0.01 10,30 \$12,30 0.0 Used methandise stores 100 \$15,02,002 \$16,13 \$11,30 \$237 \$109 0.0 Notatore training 500 \$15,010 \$237,144 4.6% \$11,19 \$238 \$1,19 \$24,67 \$103 Notatore training \$100 \$13,010 \$11,20 \$11,30 \$100 \$10,400 \$10,400	Household appliance strs Radio, TV, & compur strs Eating & drinking places Drug stores Used merchandies stores Used merchandies stores Nonstore retailers Fuel deaters Retail stores, n.e.c. Central res. depository Commercial banks	\$837.185	2.3%	\$19,255	2623	50 U	9.6	26 37			00.11
Radio, TV, & comper strs 100 31,073,38 2.3% 54,657 51,977 0 6,675 51,977 0 Darg stors 100 51,7549 2.9% 51,107 23 23 1,977 0 Darg stors 100 51,7549 2.9% 51,107 309 54,33 51,29 935 Darg stors 100 51,7549 2.9% 51,1248 54,5 0.01 0,4 30,9 54,3 51,190 0 Usd merchandise stores 100 51,7549 2.9% 51,1130 52,3 0.06 51,947 0 Nesstore retailers 100 51,7549 2.9% 51,1130 52,3 0.03 51,947 0 Nonstore retailers 100 550,632 2.7% 51,11,100 52,33 0.03 51,947 0 52,39 52,39 52,39 52,39 52,39 52,39 52,39 52,39 52,39 52,39 52,39 52,39 52,39 52,39 52,	Radio, TV, & comptr strs Eating & drinking places Drug stores Liquor stores Used merchandics stores Miss. shopping goods strs. Nonstore retailers Fuel deaters Fuel deaters Fuel deaters Central res. depository Commercial banks	\$851,037	2.3%	\$19,574	\$552	0.07	3.0	4,00			7.05
Earling & drinking places 500 \$450,053 10,05 \$14,072 \$323 0.08 2.8 11,190 0.0 128,415 \$11,190 0 0 128,415 \$11,190 0 0 128,415 \$11,190 0 0 128,415 \$11,190 0 0 24 10,653 \$1,21,41 \$1,241 \$450 0.06 2.4 10,653 \$1,21,00 0 31,21,01 0 31,21,01 0 31,21,01 0 31,21,01 0 31,21,01 0 31,21 3	Eating & drinking places Drug stores Liquor stores Used merchandise stores Miss. shopping geods strs. Miss. shopping geods strs. Miss. shopping geods strs. Ruel dealers Fuel dealers Ruel dealers Central ros. e. c. Retal stores. n. e. c. Retal stores. n. e. c.	\$1,073,328	2.3%	\$24,687	\$ 329	0.05	2.0	6,67			7.72
Drag stores 100 $81.75/589$ 2.5% 531.915 5430 0.06 2.4 10.658 51.821 0 Liquer stores 0.00 $81.77/648$ 811.248 8145 0.01 0.01 0.029 5425 0.01 0.029 5425 0.01 0.029 5425 0.01 0.029 5425 0.01 0.029 5425 0.01 0.029 0.029 0.029 0.029 0.099 5425 0.019 0.019 0.019 0.019 0.019 0.019 0.019 0.019 0.016 0.016 0.016 0.019 0.019 0.019 0.019 0.019 0.019 0.019 0.019 0.016	Drug stores Liquor stores Liquor stores Misc. shopping goods strs. Nonstore retailers Fuel dealers Fuel dealers Retail stores, n.e.c. Central res. depository Commercial banks	\$469,053	3.0%	\$14,072	\$328	0.08	2.8	128,41			8.46
Lequer stores 1000 \$\$303,413 1,4% \$\$11,248 \$\$45 0.01 0.04 3.029 \$\$423 0.02 Used mechanics stores 300 \$\$303,413 1,4% \$\$11,150 \$\$233 0.01 0.04 3.029 \$\$433 0.05 Mis: Japping goods strs. 100 \$\$331,934 $$2.7\%$ \$\$11,150 \$\$233 0.06 \$\$1,939 0.09 \$\$1,939 0.09 \$\$1,939 0.09 \$\$1,939 0.09 \$\$1,939 0.09 \$\$1,939 0.06 \$\$1,938 0.06 <	Liquor stores Used merchandise stores Misc. shopping goods strs. Nonstore retailers Fuel dealers Retail stores, n.e.c. Central res. depository Commercial banks	\$1,276,589	2.5%	\$31,915	\$450	0.06	2.4	10,65			5.71
Musc increating south states 500 $502,124$ 100 $502,124$ 100 $502,124$ 5100 523 000 $502,124$ 5100 $502,124$ 5100 $502,124$ $510,000$ $510,00$	Used merchanduse stores Nisc. shopping goods strs. Nonstore retailers Fuel dealers Retail stores, n.e.c. Central res. depository Commercial banks	58 03,413	1.4%	\$11,248	\$45	10.0	0.4	3,02			3.76
Nonstor training geous stays 100 $3313,342$ 2.73 $311,30$ 2.43 $310,340$ $2.8313,343$ 2.9906 $311,394$ 0.000 $2.3313,343$ $2.01,399$ 0.000 2.8 2.9906 $311,394$ 0.000 $2.832,394$ 0.000 $2.832,394$ 0.000 $2.832,394$ 0.000 $2.832,394$ 0.000 $2.832,394$ 0.000 $2.832,394$ 0.000 $2.832,394$ 0.000 $2.832,394$ 0.000 $2.832,394$ 0.000 $2.832,394$ 0.000 $2.832,394$ 0.000 $2.832,394$ 0.000 $2.832,394$ 0.000 $2.81,394$ 0.000 $2.81,394$ 0.000 $2.81,394$ 0.000 $2.81,394$ 0.000	wiss: surpying goves sus. Nonstore retailers Fuel dealers Retail stores, n.e.c. Retail res. depository Commercial banks	\$527,184	4.0%	050,614	1578	90:08 20 0	1.7	5,82			6.35
Fuel deters 100 31,02,002 0.8% 51,20.6 590 0.05 6.8 3,581 5,800 0.05 6.8 3,581 5,800 0.05 6.8 3,581 5,800 0.05 6.8 3,581 5,800 0.05 6.8 3,581 5,800 0.05 6.8 3,581 5,800 0.05 6.8 3,581 5,800 0.05 6.8 3,581 5,800 0.05 6.8 3,581 0.05 1 8 1 1 2,100 0.05	Fuel dealers Retail stores, n.e.c. Central res. depository Commercial banks	220,0006	200 C	011,116	3243 6664	0.00	8.2	06'67			9.40
Retail stores, $n.c.$ 100 5392.251 2.6% 510,199 5158 0.05 1.8 1,4159 51,053 0. Central rec, depository 10 5392.251 2.6% 510,199 5158 0.05 1.8 1,4159 51,053 0 Central rec, depository 10 51,774,398 12.7% 5219,443 567 0.14 1.1 112 52,054 1 Commercial banks 10 51,774,398 12.7% 5230,743 567 0.14 1.1 112 52,054 1 Savings institutions 10 51,774,398 12.7% 552,0749 573 0.02 0.1 112 53,054 1 Savings institutions 10 51,774,398 12.7% 552,0749 573 0.02 0.1 112 53,054 0 Foreign banking 10 51,774 51,776 51,744 5131 0.02 0.1 112 53,547 0 Foreign banking 100 <t< td=""><td>Retail stores, n.e.c. Central res. depository Commercial banks</td><td>\$1.502.002</td><td>0.8%</td><td>\$12.016</td><td>2590</td><td>0.05</td><td>5.5</td><td>3,58</td><td></td><td></td><td>15.21</td></t<>	Retail stores, n.e.c. Central res. depository Commercial banks	\$1.502.002	0.8%	\$12.016	2590	0.05	5.5	3,58			15.21
$ \begin{array}{c cccc} Central res. depository & 10 & na (c) 12.7\% & na & 5233 & na & na & 1 & 3,130 \\ commercial banks & 10 & 51,727,898 & 12.7\% & 5239,443 & 567 & 0.14 & 1.1 & 112 & 520,574 & 1 \\ Savings institutions & 10 & 51,774,399 & 12.7\% & 5239,749 & 555 & 0.08 & 0.6 & 33 & 51595 & 0 \\ Savings institutions & 10 & 54,1582 & 12.7\% & 552,812 & 552 & 0.02 & 0.1 & 917 & 5387 & 0 \\ Foreign banking & 10 & 56,156393 & 12.7\% & 55,8115 & 574 & 0.00 & 0.0 & 0.0 & 6 & 52,180 & 0.1 \\ Foreign banking & 10 & 56,156393 & 12.7\% & 55,8115 & 574 & 0.00 & 0.0 & 0.0 & 0.0 & 0.0 & 0.0 \\ Foreign banking & 10 & 56,156393 & 12.7\% & 55,812 & 574 & 0.00 & 0.0 & 0.0 & 0.0 & 0.0 & 0.0 \\ Foreign banking & 10 & 56,15639 & 12.7\% & 5151,544 & 5131 & 0.02 & 0.0 & 0.0 & 0.0 & 0.0 & 0.0 \\ Fetoral credit agencies & 20 & 51,814,711 & 15.5\% & 5151,524 & 519 & 0.01 & 0.1 & 128 & 52,706 & 0. \\ Business cared institutions & 20 & 51,814,771 & 15.5\% & 5151,200 & 519 & 51,151 & 0.0 \\ Rottigge banking credit agencies & 20 & 51,814,771 & 15.5\% & 5154,000 & 0.01 & 0.0 & 0.0 & 0.0 & 0.0 \\ Rottigge banking credit agencies & 20 & 51,814,771 & 15.5\% & 5154,000 & 0.01 & 0.0 & 0.0 & 0.0 & 0.0 \\ Rottigge banking credit agencies & 20 & 51,814,771 & 15.5\% & 5154,000 & 0.0 & 0$	Central res. depository Commercial banks	\$392,251	2.6%	\$10,199	\$158	0.05	1.8	14.15			10.43
	Commercial banks	na [c]	12.7%	na	\$ 233	na	na				na
Savings institutions 10 51/34/30 12.7% 52/30/39 52/50 0.08 0.6 33 51/505 Credit lunions 10 51/9/4.399 12.7% 52/30/39 52/30/30 51/505 33 51/505 33 51/505 Foreign lunions 10 51/9/4.399 12.7% 5/23/12 5/23 0.02 0.01 937 5/87 Foreign lanking 10 56/126/39 12.7% 5/16/4 5/13 5/3 5/3 5/3 Factal arctal agernations 100 56/126/39 12.7% 5/16/4 5/13 0.02 0.01 0.0 6 5/18 Factal arctal agernations 20 51/52/70 14.6% 5/15/4 5/13 0.02 0.02 0.02 0.0 5/15/3 Federal arctal agernations 20 51/5/2/70 14.6% 5/15/4 5/13 0.02 0.02 0.02 0.02 0.02 5/15/3 Presental credit agernations 20 51/4/71 15.5%		\$1,727,898	12.7%	\$219,443	\$ 67	0.14	1.1	Ξ	•,	-	9.38
Credit unions 10 \$494,582 12.7% \$52,812 \$52 0.02 0.1 937 \$587 Foreign banking 10 \$6,15,893 12.7% \$578,115 \$57 0.02 0.1 937 \$587 Foreign banking 10 \$6,12,693 12.7% \$578,115 \$57 0.02 0.1 93 \$53 Banking-related functions 10 \$6,126,93 12.7% \$116,644 \$531 \$000 0.0 6 \$2,180 Personal credi agencies 20 \$1,722,770 14,6% \$251,524 \$231 0.02 0.2 0.2 486 \$1,547 Federal credit agencies 20 \$1,722,770 14,6% \$251,524 \$231 0.02 0.01 12.8 \$57,66 Business cred institutions 20 \$1,727 9.55,550 \$81,470 \$258 \$21,500 \$53 \$57,66 Rutages bankers & hoksers & \$56,789 \$56,789 \$58,470 \$53 <	Savings institutions	\$1,974,399	12.7%	\$250,749	\$55	0.08	0.6	£			6.36
Turburg Turburg <t< td=""><td>Credit unions</td><td>\$494,582 \$4 175 803</td><td>12.7%</td><td>\$62,812 \$778,115</td><td>\$52</td><td>0.02</td><td>0.1</td><td>93</td><td></td><td></td><td>0.93</td></t<>	Credit unions	\$494,582 \$4 175 803	12.7%	\$62,812 \$778,115	\$ 52	0.02	0.1	93			0.93
Current functions 100 110,044 111 0.02 0.2 35,54 Federal credit agencies 20 31,72,770 14.6% 321,54 321 30 35,54 Federal credit agencies 20 51,722,770 14.6% 321,55,036 519 0.02 0.2 3 59,859 Fersonal cred institutions 20 51,722,770 14.5% 5251,536 519 0.01 0.1 128 52,706 Business cred institutions 20 51,81,771 15,5% 5281,290 555 0.01 0.1 128 52,706 Business cred institutions 20 51,81,711 15,5% 5281,290 555 0.01 0.0 219 51,151 Business cred institutions 20 51,81,771 15,5% 558,772 9,66,789 568 0.01 0.01 219 51,151 Scontrip brokers 100 51,66,789 581,790 581 0.01 0.01 0.01 0.01 0.01 0.01	r ureign baukring Daalvier eeleved fereviewe	5010 120,073	0/1/71	C11.0//4	4/4 1011	0.0	0.0				0.28
Personal cred institutions 20 355,530 18.1% 513,036 519 0.01 0.1 128 52,06 Business cred institutions 20 355,530 18.1% \$155,036 \$19 0.01 0.1 128 \$2,06 Business cred institutions 20 \$184,771 15.5% \$281,290 \$55 0.01 0.0 219 \$2,151 Mortgages bankers & buckers 100 \$565,772 9.6% \$566,789 \$56 0.01 0.2 \$1,549 \$949 Scurity brokers 100 \$557,722 10.5% \$88,479 \$513 0.01 0.1 0.1 319 \$646 Commodity contracts brokers 100 \$10,413 \$513,4180 \$513 0.00 0.0 \$17,46 \$749 \$546 Commodity contracts brokers 100 \$11,7% \$11,7% \$11,7% \$11,78 \$124,180 \$577 \$509 \$579 \$579 \$579 \$579 \$576 \$576 \$566,789 \$514,180	Federal credit agencies	\$1 722 770	14.6%	\$110,044	1016	20.0	7'D	48			55.1 50.5
Business cred. institutions 20 51,814,771 15.5% 5281,290 535 0.01 0.0 219 51,151 Mortgage bankers & brokers 100 5695,722 9.6% 566,789 568 0.01 0.2 1,549 5049 Security brokers & tackers 20 5842,572 10.5% 588,470 531 0.01 0.1 370 51,764 Commodity contracts brokers 100 51,061,365 11,7% 5124,180 537 0.00 0.0 370 51,764	Personal cred. institutions	\$856,550	18.1%	\$155,036	519	0.01	10	21			175
Mortgage bankers & hrokers 100 565,722 9.6% 566,789 568 0.01 0.2 1,549 5949 Security brokers & dealers 20 582,470 531 0.01 0.1 370 51,764 Commodity contracts brokers 100 51,061,365 11,7% 5124,180 537 0.00 0.0 85 370 50,00 51,764 Commodity contracts brokers 100 51,061,365 11,7% 5124,180 537 0.00 0.0 85 5709	Business cred. institutions	\$1,814,771	15.5%	\$281,290	\$55	0.01	0.0	21			0.41
Security brokers & dealers 20 \$82,572 10.5% \$88,470 \$31 0.01 0.1 370 \$1,764 Commit contracts brokers 100 \$1,061,365 11,7% \$124,180 \$37 0.00 0.0 0.0 85 \$770 comments brokers 100 \$1,060,345 11,7% \$124,180 \$37 0.00 0.0 0.0 85 \$770	Mortgage bankers & brokers	\$695,722	6.6%	\$66,789	\$68	0.01	0.2	1,54			1.42
Comments contracts relation 11.7% 514.180 537 0.00 0.0 85 5705 5705 5705 5705 5705 5705 5705	Security brokers & dealers	\$842,572	10.5%	\$88,470	183	0.01	0.1	37			1.99
	Commodity contracts brokers	\$1,061,365	11.7%	\$124,180	\$37	0.00	0.0	8			0.57

Table VIII-5 Estimated Economic Impact Under Worst-Case Scenarios, of the Proposed Ergonomics Standard on Firms Meeting SBA Size Criteria

-

	Table	VIII-5 Er Er	Table VIII-5 Estimated E Ergonomics		lmpact (d on Firm	conomic Impact Under Worst-Ca Standard on Firms Meeting SBA For all smal	conomic Impact Under Worst-Case Scenarios, of the Proposed Standard on Firms Meeting SBA Size Criteria	se Scenarios, o Size Criteria ^{Ilfirms}	f the Pro	Proposed For small affected firms (Those with MSDs)	as (Those with I	(EUS)	
SIC	Industry	SBA size (Number of Employees)*	Average Revenue per Firm (SBA)	Profits as a Percentage of Revenues [b]	Average Profit per Firm (SBA) (S)	Average Cost per Firm (SBA) (S)	Annualized Com- pliance Costa as a Percentage of Revenues-SBA (percent)	Annualized Com- pliance Costs as a Percentage of Profits-SBA (percent)	Number of Affected Small Firms Over 10 years	Annualized Costs per Affected Small Firms	Annualized Costs as a Percent of Revenues	Annualized Costs as a Percent of Profits	
6780	Country & commod convious	00	6731 A44	14.10/	6 LOS 077		~~~~						0
0129	Security & common. services	001	\$/31,044 \$7 730 146	14.1%	\$103,077	326	00.0	0.0	437		0.15	1.03	
6320	Life insurance Medical & health insur.	20	\$4,637.512	12.7%	\$588 964	5134	20.0	0.2	135	5 514,390 7 54,390		1.46	
6330	Fire, marine, & cashy ins.	1500	\$140,086,752	12.7%	\$17.791.018	\$3.452	0.00	0.0	248	5		1.60	
6350	Surety insurance	20	\$2,086,520	12.7%	\$264,988	\$56	10.0	0.0	13			0.76	
6360	Title insurance	100	\$628,048	12.7%	\$79,762	\$189	0.12	0.0	601		0.68	5.38	
6370	Pension and health funds	1000	\$758,021	12.7%	\$96,269	\$108	10.0	0.1	249	\$		1.24	
6410	ins. carriers, n.e.c. Insurance agents	001	51,836,789	12.7%	5233,272 575 595	5141 647	10.0	0.1	46		0.05	0.38	
6510	Real estate operators	001	\$723.466	15.4%	\$111414	242	10.0	2.0 7.0	C44,4 7 AP 17			2.18 0.76	
6530	RE agents and managers	100	\$452,717	12.1%	\$54,779	\$127	0.03	0.2	17.090	6165 0		1.68	
6540	Title abstract offices	100	\$450,454	12.1%	\$54,505	\$14 6	0.04	0.3	1,204			1.15	
6550	Subdividers & developers	100	\$686,118	6.1%	\$62,437	\$314	0.05	0.5	3,755			2.47	
6/10	Holding offices	00 00	\$1,458,012 \$7 £04.022	17.5%	\$255,152 \$428,752	\$161	0.02	0.1	846			0.69	
0710	Tructs	02 001	564,904,953	0/271	3438,303	207 200	00.0	0.0	32	5		0.38	
6790	Miscellaneous investing	9 R	110,405 13	17.5%	\$100,001	200 5.48	10:0	0.0	106			0.46	
7010	Hotels and motels	001	\$562.982	7.0%	\$39.409	S639	0.13	0.0	C/C	500°°°°°°°°°°°°°°°°°°°°°°°°°°°°°°°°°°°	0.00	67 D	
7020	Rooming & boarding houses	1000	\$274,294	7.0%	\$19,201	\$285	0.10	5	519			4.64	
7030	Camps and rec. vehicle parks	1000	\$403,297	7.0%	\$28,231	\$ 33	0.01	0.1	427		0.14	2.04	
7040	Membership-basis org. hotels	00	S 216,959	7.0%	\$15,187	\$29	0.01	0.2	167			2.72	5
017/	Laundry & garment srvices	001	5247,311	3.8%	59,398	\$365	0.15	4.1	19,329	~		11.30	
077/	FILOUS SUBUIUS, POTURIT Resulty chone	000	97/9/014	3.9%e	\$10,843 \$6 563	31 [4	90.0	0.5	112,1			9.18	
7240	Barber shops	00 00	\$82.197	4.6%	53 781	542 \$108	20:0 1 0	0.7	166,1	1 343U 6 5478		6.0 53 CT	
7250	Shoe repair	100	\$101,726	4.6%	\$4,679	S113	0.11	24	418			12.74	
7260	Fun. service and crematories	100	\$590,431	7.9%	\$46,644	\$150	0.03	0.4	2,838			1.79	
067	Misc personal services.	200	\$212,827	4.6%	\$9,790 520 103	\$50	0.03	0.6	160,1	I \$1,420		14.51	
7320	Credit report & collection	00 10	\$674.676	2.0% 7.0%	201,628 CAT 774	1176	0.0 0.00	0.8	250,5 220			4.72	
7330	Mailing, reprod, steno., serv	100	\$500,227	4.6%	\$23,010	\$163	0.03	0.7	5.396			4.55	
7340	Services to buildings	500	\$258,731	3.7%	\$9,573	\$176	0.07	61	12,290			9.76	
7350	Misc. equipt. rental	100	\$985,159	9.2%	\$90,635	\$327	0.04	0.5	4,016	6 \$ 2,010		2.22	
7370	reis, supply services Commit & data more services	005	51 007 687	5 70%	011,000	31,381	1.0	5.8 2.2	6,019			25.37	
7380	Misc. business services	200	\$557.848	3.4%	218 967	0010 0742	0.05	C.U A 1	7,140 1474			3.00 7.30	
7510	Auto rentals, no drivers	100	\$1,154,193	5.7%	\$65,789	S 427	0.07	1	1.671	52.651		4 03	
7520	Automobile parking	100	\$682,842	4.8%	\$32,776	\$254	0.12	2.5	414			16.54	
7530	Automotive repair shops	500	\$374,580	3.9%	\$14,609	8615	0.05	1.4	36,758		0.20	5.14	-
04C/	Automotive serv., exc repair	200	5 349,680	6.5%	\$22,729 \$2,023	5408	0.12	61	9,281	1 \$1,186		5.22	
070/	LICCUICAL REPAIR SNOPS Watch and invided renair	001	3384,514 CISK 422	2.6%0	766,66	3 363	0.10	4.0	5,382			12.94	
7640	Reupholstery & furn, repair	001	\$149.960	3.4%	070°00	1018	0.07	1.6	1 457			12.86	
7690	Misc. repair shops	001	\$456,359	5.9%	\$26,925	\$376	0.08	1.4	12.308	s1.186		441	
7810	Motion picture production	500	\$990,868	5.4%	\$53,507	\$418	0.04	0.8	2,454			4.66	
078/	Motion picture dist.	20	S1,444,490	5.8%	\$ 83,780	\$365	0.03	0.5	445			1.20	
7840	Wotion picture theaters	100	3652,241	%8.C	\$37,830	\$958 5376	0.33	5.7	1,580	0 \$3,958		10.46	
0162	Dance studios & schools	001	\$147,902	4.1%	36 064	0165	0.14	0.1 7 8	1,203			3.72 0.40	
7920	Prducrs, orch., entertainers	001	\$713,474	3.6%	\$25.685	1615	0.01	+ C 0	2,00			40.4 1.80	
7930	Bowling centers	500	\$480,995	4.2%	\$20,202	\$258	0.06	1.4	1,830	5809 S	0.17	4.00	_
													-

Annulled Construction Annulled Construction Annulled Construction Annulled Construction Annulled Construction Annualised Construction<	State Induct Average Freemene (Number of Fram Average Freemene Fram Profits an Percentage Fram Average Fram Fram State Fram Average Fram Fram State Fram Fram State Fram Average Fram Average Fram Fram Average Fram Average Fram Average Fram Average Fram Fram Average Fram Average Fram Average Fram Average Fram <th></th> <th></th> <th></th> <th></th> <th></th>					
Connected ports 100 51,04,778 305 58,133 51,13	100 51,064,778 3.6% 533,32 54,6 500 500,501 4.2% 523,305 56,6 500 501,172 5,4% 523,305 56,6 500 501,172 5,4% 523,305 56,6 500 501,172 5,4% 523,305 56,6 500 501,172 5,4% 523,305 56,6 500 501,172 5,4% 523,305 56,6 500 500,177 5,4% 510,60 55,93 500 500,2301 3,5% 510,60 55,93 500 51,75,063 51,7% 510,60 55,93 500 51,25,665 5,7% 510,60 55,93 500 51,25,665 5,7% 510,60 55,93 500 51,35,60 5,7% 510,60 55,93 500 51,35,60 5,7% 510,60 55,94 500 51,36,67 52,40 52,396 56,57 <td< th=""><th>Annualized Com- pliance Costs as a Percentage of Revenues-SBA (percent)</th><th></th><th>er of ed 0 years</th><th>lized Annualized Der Costs as a ed Percent of Revenues</th><th>Annualized Costs as a Percent of Profits</th></td<>	Annualized Com- pliance Costs as a Percentage of Revenues-SBA (percent)		er of ed 0 years	lized Annualized Der Costs as a ed Percent of Revenues	Annualized Costs as a Percent of Profits
Mile: reconsideration Open Second Second Second Second Second Second	500 5000		Ξ	1 259	C1 498 0 14	191
Offster function lottics 0 \$77779 6.48 \$164 0.00 0.17 0.00 0.01 0.	100 577,780 6.3% 548,75 518 500 5411,582 11,3% 546,753 518 500 5311,384 4.3% 516,83 5145 500 5313,384 4.3% 516,83 5145 500 5357,383 519% 5146,753 513 500 5357,383 519% 5146,844 53119 500 5357,383 519% 5146,854 5119 500 5357,312 135% 5146,867 5196 500 5357,312 135% 514,823 513,19 500 513,26,65 5.3% 539,09 524,980 524,980 1000 5390,317 5.9% 524,980 563,38 5420 1000 5390,317 5.9% 524,980 5523 1000 5390,317 5.9% 524,980 5523 1000 539,012 5.9% 523,012 552 1000 539,013 59,05 523,012<		2.8	17.198	5 2.443 0.41	9.65
Densitie of listing 0.0 \$113,30 113,30	500 5415,52 113% 546,75 57 500 550,172 5,4% 57,063 57 500 550,172 5,4% 51,063 57 500 550,172 5,4% 51,063 57,95 500 55,534 4,3% 510,875 57 500 55,534 5,7% 510,875 57 500 55,534 5,7% 510,876 57 500 51,352,121 1,3% 54,723 57,94 51,19 500 51,352,655 5,7% 516,67 57,96 57,94 57,94 500 51,32,665 5,2% 52,66 53,910 56 56 1000 5130,013 5,9% 52,61 57,94 57,94 56 1000 557,312 5,9% 52,61 52,51 56 56 56 56 56 56 56 56 56 56 56 56 56 56 56		0.4	30.591		2.28
Oscientification 500 2501/12 54% 127.06 54 127.06 54 127.06 54 127.06 54 127.06 54 127.06 54 127.06 54 127.06 54 127.06 54 127.06 54 127.06 54 127.06 53 54 127.04 54 127.04 54 127.04 53 54 127.04 53 54 127.04 53 54 127.04 53 54 127.04 <t< th=""><td>500 550,172 5.4% 527,063 543 500 5533,383 7.9% 518,838 5145 500 5533,383 7.9% 518,838 5145 500 5533,383 7.9% 516,805 55,958 500 5333,028 5.1% 516,805 53,958 500 51,342,121 11,9% 514,853 53,958 500 51,342,121 11,9% 514,853 53,958 500 51,342,121 11,9% 514,853 53,958 500 51,342,121 3.9% 544,823 53,958 5100 539,0131 5.9% 523,012 563 500 530,311 5.9% 523,012 563 500 560,148 4,1% 523,013 563 500 560,148 4,1% 523,013 563 500 560,148 4,1% 523,013 563 500 560,148 4,1% 523,019 553</td><td>-</td><td>0.2</td><td>15,864</td><td></td><td>1.14</td></t<>	500 550,172 5.4% 527,063 543 500 5533,383 7.9% 518,838 5145 500 5533,383 7.9% 518,838 5145 500 5533,383 7.9% 516,805 55,958 500 5333,028 5.1% 516,805 53,958 500 51,342,121 11,9% 514,853 53,958 500 51,342,121 11,9% 514,853 53,958 500 51,342,121 11,9% 514,853 53,958 500 51,342,121 3.9% 544,823 53,958 5100 539,0131 5.9% 523,012 563 500 530,311 5.9% 523,012 563 500 560,148 4,1% 523,013 563 500 560,148 4,1% 523,013 563 500 560,148 4,1% 523,013 563 500 560,148 4,1% 523,019 553	-	0.2	15,864		1.14
Native for the formal care fit. 50 \$239,10 6.56 \$113,10 0.05 0.8 $17,20$ 0.20 0.200 <	500 2239,816 6.5% 518,838 5145 100 557,385 7.9% 518,834 5145 100 557,385 7.9% 5149,567 5794 100 557,385 7.9% 5149,567 5794 100 557,312 1.9% 5149,567 5794 100 51,32,121 1.9% 5149,567 5794 100 51,32,612 1.0% 5149,567 5794 100 51,32,612 5.9% 523,698 54,724 1000 51,32,612 5.9% 524,980 54,20 1000 51,32,566 5.2% 523,012 569 1000 5390,013 5.9% 523,012 562 1000 5390,317 5.9% 523,012 562 500 500,148 4.1% 524,975 563 500 500,137 5.9% 523,012 552 500 500,148 4.1% 523,497 523,013		0.2	786	_	1.85
Number Number Signal Signal<	500 52,533,344 4.7% 5108,936 53,938 53,938 100 55,973,028 7,1% 51,49,566 53,93 500 51,322,121 3.5% 54,423 11,1% 100 55,97,32 59% 54,423 11,1% 100 51,322,121 3.5% 54,436 53,96 100 51,325,665 5.2% 524,980 569 100 51,325,665 5.2% 523,012 569 1000 557,312 5.9% 523,013 563 1000 557,312 5.9% 523,012 563 1000 557,312 5.9% 523,013 563 1000 557,312 5.9% 523,013 563 500 500,377 5.9% 523,013 563 500 550,377 5.9% 523,013 563 500 550,377 5.9% 523,013 523,013 500 51,050 573,418 523,50 523,50		0.8	_		3.73
Hopping State State State </th <td>100 52,93,028 5,1%</td> <td></td> <td>8.2</td> <td></td> <td></td> <td>21.58</td>	100 52,93,028 5,1%		8.2			21.58
Mode & detail at lasts 100 \$537,35 7.9% \$44,823 \$2.35 0.05 0.05 2.03 2.33 3.41 Hink a lifes are, in c: 300 \$132,123 37.9% \$134,85 3.00 \$132,123 3.41 2.03 \$132,123 3.44 2.03 \$2.32 3.00 \$132,123 3.44 2.03 \$2.32 0.01 0.05 3.01 3.132,103 5.2% \$323,103 \$5.9% \$323,103 <td>100 5567,385 7.9% 544,823 5236 500 51,322,121 1.9% 544,823 52,695 500 51,322,121 1.9% 5136,667 5794 100 51,324,121 1.9% 5136,667 5794 100 51,324,601 5.9% 569,388 5420 1000 51,325,617 5.9% 582,191 5632 1000 5390,031 5.9% 523,012 563 1000 5300,148 4.1% 523,013 563 500 5609,148 4.1% 523,013 563 500 5609,148 4.1% 523,013 553 500 5609,148 4.1% 523,038 533,03 500 5609,148 4.1% 523,038 533,33 500 5609,148 4.1% 523,388 533,438 500 5609,148 4.1% 523,388 533,438 500 566,733 38% 511,133 523,66 <!--</td--><td></td><td>3.4</td><td></td><td>:12,379 0.42</td><td>8.28</td></td>	100 5567,385 7.9% 544,823 5236 500 51,322,121 1.9% 544,823 52,695 500 51,322,121 1.9% 5136,667 5794 100 51,324,121 1.9% 5136,667 5794 100 51,324,601 5.9% 569,388 5420 1000 51,325,617 5.9% 582,191 5632 1000 5390,031 5.9% 523,012 563 1000 5300,148 4.1% 523,013 563 500 5609,148 4.1% 523,013 563 500 5609,148 4.1% 523,013 553 500 5609,148 4.1% 523,038 533,03 500 5609,148 4.1% 523,038 533,33 500 5609,148 4.1% 523,388 533,438 500 5609,148 4.1% 523,388 533,438 500 566,733 38% 511,133 523,66 </td <td></td> <td>3.4</td> <td></td> <td>:12,379 0.42</td> <td>8.28</td>		3.4		:12,379 0.42	8.28
Home hth are services 50 51/324 52/95 50/36 51/324 52/95 50/36 51/324 52/36<	500 \$1,323,121 3.5% \$47,37 \$2,695 100 \$1,325,655 5.9% \$24,980 \$69 100 \$1,355,655 5.9% \$23,980 \$69 100 \$1,355,655 5.9% \$23,980 \$69 100 \$590,377 5.9% \$23,019 \$63 100 \$590,377 5.9% \$23,019 \$63 100 \$590,377 5.9% \$23,019 \$63 500 \$500,377 5.9% \$23,019 \$53 500 \$500,377 5.9% \$23,019 \$53 500 \$500,377 5.9% \$23,019 \$53 500 \$500,377 5.9% \$23,019 \$53 500 \$500,377 5.9% \$23,019 \$53 500 \$500,377 5.9% \$23,019 \$53 500 \$500,377 5.9% \$23,019 \$53 500 \$500,377 5.9% \$23,010 \$23 500		0.6			3.85
Hurst and struct. D0 $31,2,4,2$ $11,1,6,0$ $31,0,600$ $57,9$ 0.03 0.01 $0.11,1,0,0$ $11,3,00$ Light arrites: 0.0 $51,1,5,0,7$ $59,6$ $52,38$ $52,0$ 0.01 0.7 $41,1$ Light arrites: 0.0 $51,1,5,0,7$ $59,6$ $52,38$ $52,00$ 0.01 0.7 $41,1$ Librates 0.00 $59,0,17$ $59,6$ $52,00$ 0.01 0.7 $41,1$ Schools, to 0.00 $59,0,17$ $59,6$ $52,00$ 0.01 0.2 0.01 0.7 $34,7$ Schools, to 0.00 $59,0,17$ $59,6$ $52,9,7$ $52,00$ 0.01 0.2 0.01 0.7 $34,7$ Schools, to 0.00 $59,0,17$ $59,6$ $52,9,7$ $52,9,7$ $52,9,7$ $52,9,7$ $52,9,7$ $52,9,7$ $52,9,7$ $52,9,7$ $52,9,7$ $52,9,7$ $52,9,7$ $52,9,7$ $52,9,7$ $52,9,7$	000 \$1,176,073 5,9% \$24,960 5,9% 1000 \$1,176,073 5,9% \$24,960 5,9% 1000 \$1,370,103 5,9% \$23,900 5,9% 1000 \$1,370,103 5,9% \$23,012 5,65 1000 \$1590,377 5,9% \$23,019 5,67 1000 \$1590,377 5,9% \$23,019 \$693 1000 \$1590,377 5,9% \$23,019 \$693 500 \$10,095,666 2,9% \$23,019 \$633 500 \$10,095,666 2,9% \$23,109 \$633 500 \$10,095,666 2,9% \$23,103 \$543 500 \$20,95,66 2,9% \$23,139 \$23,230 500 \$280,523 3,4% \$23,130 \$23,230 500 \$580,523 3,4% \$23,148 \$713 500 \$580,524 0,1% \$23,148 \$713 500 \$580,524 0,1% \$23,148 \$713 </td <td></td> <td>8.6</td> <td></td> <td>12,169 0.90</td> <td>17.52</td>		8.6		12,169 0.90	17.52
Ceff are Networks 100 3.77_{101} 5.076 5.0730	100 54,300 54,300 54,300 54,300 100 539,0031 59% 563,388 562 1000 539,0031 59% 553,388 563 1000 539,0131 59% 553,388 563 1000 550,317 59% 553,388 563 1000 550,317 59% 553,312 569 563 500 550,148 41% 523,019 563 563 500 550,148 41% 57,13 564 573 500 550,566 2.6% 523,60 553 573 500 586,750 2.6% 523,60 573 573 500 586,750 2.6% 573,40 573 573 500 586,750 2.6% 573,40 573 573 500 588,753 6.1% 573,40 573 573 500 588,54 3.74 573,418 571,3 573 </td <td></td> <td>0.7</td> <td></td> <td></td> <td>44.7 7 4 7</td>		0.7			44.7 7 4 7
Contract & universities District Statute of the statut	100 537,112 57% 52% 52,101 56.2 1000 537,112 59% 52,101 56.2 1000 530,131 59% 52,101 56.2 1000 530,131 59% 52,101 56.2 500 500,148 4.1% 52,497 56.3 500 500,566 2.3% 52,109 55.3 500 500,566 2.3% 51.1,13 57.1,39 57.3 500 500,566 2.9% 51.1,13 57.3 57.3 500 566,750 2.6% 51.4% 57.1,3 57.03 500 568,954 3.4% 51.1,3 57.03 57.33 100 558,654 3.4% 51.1,6 57.3 57.33 100 558,954 3.4% 521.7,45 567 567 100 558,554 3.7,65 521.7,45 567 57.1 100 5482,414 6.4% 571.13 57.1 57.1 100 547,266 57.3,48 571.45 567		0.0 F 0	100.01	C7 045 0.18	90 C
Conference 000 57/300 57/30	1000 572,000 572,001 572,011 523,011 523,011 568 1000 557,312 59% 523,019 568 553,019 568 1000 557,312 59% 523,019 568 553 568 500 500,377 50% 523,019 568 533 569 500 510,056.66 2.3% 573,320 573 523,50 544 500 586/52 2.8% 523,109 523,50 534 523,50 500 586/52 2.8% 523,400 54,50 523,400 523,50 500 588,954 3.4% 523,400 523,50 523,60 5713 100 588,954 3.4% 523,418 5713 553 567 100 588,954 3.4% 523,418 5713 567 100 588,954 3.4% 523,418 5713 567 100 588,954 3.4% 523,418 573			174'0		6.2
Vocational schools 100 537,312 5 %	100 557,312 59% 532,881 568 1000 550,377 5.0% 552,881 568 500 51095,665 2.9% 523,019 553 500 51095,665 2.9% 523,019 553 500 51095,665 2.9% 523,019 553 500 51095,665 2.9% 523,019 553 500 51095,665 2.9% 523,019 553 500 51095,665 2.9% 523,019 533 500 5113,094 6.1% 533,420 533,63 100 588,954 3.1% 533,418 5713 100 588,954 3.1% 517,45 567 100 558,954 3.1,46 571,45 5713 100 5382,131 3.4% 531,46 5713 100 5382,131 3.4% 531,49 5713 500 533,2131 3.4% 531,49 532 100 5382,131 3.4% 532,49 532,49 500 533,4		.0	164		170
Schools, In c. Schools	1000 5500,377 5.0% 523,019 553 500 5600,148 4,1% 523,019 533 500 5600,148 4,1% 523,019 533 500 5600,148 4,1% 523,019 533 500 580,750 2.6% 523,493 533,503 500 586,750 2.6% 523,403 5376 500 586,750 2.6% 523,420 5376 100 558,653 3.8% 517,43 557 100 558,534 3.3% 517,695 557 100 558,534 3.3% 517,695 557 100 558,534 3.3% 517,695 545 500 5382,131 3.4% 521,745 567 500 5382,131 3.4% 521,745 567 500 5382,131 3.4% 521,769 533 500 538,2131 3.4% 521,769 533 500		0.7	481	\$944 0 17	2.87
Individual & fam. services 500 500(48) 4.1% 57.392 57.30 0.16 3.8 12.854 Obli value & related serv. 500 \$600(48) 4.1% \$27.392 \$2.250 0.03 \$2.354 \$2.477 Child May & related serv. 500 \$1,055.666 2.5% \$27.392 \$2.250 0.03 \$2.366 \$2.477 \$2.477 Child May & restricts 100 \$1905.666 2.5% \$27.310 \$2.300 0.09 \$2.306 \$2.477 Residential car 500 \$1005.502 2.6% \$27.310 \$2.306 0.05 \$2.944 \$1.6 \$2.38 Noteins Revices, n.c.c. 100 \$113.094 \$17.30 \$2.316 \$2.316 \$2.944 \$1.1 \$2.94 \$2.945 Noteiners stored networes 100 \$380,525 \$6.1% \$231,413 \$7.13 \$1.1 \$2.94 \$2.94 Business associations 100 \$380,525 \$6.1% \$231,415 \$3.17 \$2.1 \$2.94 \$2.1 <td>500 500<td></td><td>0.0</td><td>1 288</td><td></td><td></td></td>	500 500 <td></td> <td>0.0</td> <td>1 288</td> <td></td> <td></td>		0.0	1 288		
	500 51,05,665 2.5% 57,392 52,20 1000 \$266,652 3.8% \$10,113 \$22,03 1000 \$580,750 2.6% \$27,392 \$27,392 1000 \$580,750 3.4% \$53,420 \$27,33 1000 \$580,025 6.1% \$23,418 \$27,13 1000 \$588,025 6.1% \$23,418 \$713 100 \$588,025 6.1% \$23,418 \$713 100 \$588,025 6.1% \$53,418 \$713 100 \$588,025 6.1% \$53,418 \$713 100 \$588,0131 3.4% \$23,418 \$713 100 \$532,131 3.4% \$23,419 \$575 100 \$532,131 3.4% \$23,416 \$575 500 \$532,131 3.4% \$53,489 \$514 500 \$532,414 \$57,465 \$514 \$525 500 \$532,414 \$57,465 \$534 \$52			12.854		
Child day are services 100 3266.62 3 8% S10,13 52.30 0.09 23 15.684 Residential are 500 \$860.750 2.6% \$22,380 \$2,038 0.26 9	1000 5266,652 3.8% 510,133 5250 500 5860,750 2.6% 522,380 52,038 1000 5413,094 6,1% 523,420 52,038 1000 5580,525 6,1% 523,418 5713 1000 5580,525 6,1% 523,418 5713 1000 5580,525 6,1% 523,143 5713 1000 5589,54 3.3% 513,418 5713 1000 5732,535 4.8% 523,174 567 1000 5732,535 4.8% 523,174 567 500 5732,535 4.8% 523,174 567 500 5732,535 4.8% 523,176 573 500 5732,235 54,9% 523,176 573 500 5732,231 9,1% 523,184 573 500 5732,231 54,9% 523,184 573 500 573,434 573,184 573 573		9.2	2.477		
Residential care 500 \$860,750 2.6% \$2.23,30 5.03 5.0	500 5860.750 2.6% 522.380 52,038 100 5982.940 3.4% 533.420 52,038 100 5580.625 6.1% 533.420 52,038 100 5580.625 6.1% 533.418 5713 100 5580.625 6.1% 523.418 5713 100 5583.954 3.3% 521.745 567 100 5583.243 6.4% 521.745 567 500 5322.243 6.4% 521.745 567 500 5322.243 6.4% 521.769 573 500 5322.243 6.4% 521.86 573 500 5322.243 6.4% 521.86 572 500 5322.241 6.4% 523.869 532 500 5324.14 6.4% 523.889 533 500 5324.14 6.4% 533.89 533 500 5324.14 6.4% 533.89 533 500	_	2.3	15,684		
Social services, n.e. 100 S982,940 3.4% \$333,420 \$337,6 0.05 1.3 2.944 Museums & at galferies 100 \$413,094 6.1% \$253,193 \$235,93 0.06 1.1 906 Museums & at galferies 100 \$543,954 5.1% \$253,193 \$235,13 0.13 2.2 1.1 906 Prof. organizations 100 \$538,954 3.3% \$21,743 \$67 0.01 0.2 1.56 Prof. organizations 100 \$732,733 6.4% \$27,7693 \$245 0.01 0.2 1.56 Linko reganizations 100 \$538,914 3.4% \$21,743 \$64% \$23,176 \$67 0.01 0.2 1.56 Linko reganizations 100 \$352,233 4.8% \$23,184 \$89 0.01 0.2 1.56 Political organizations 100 \$352,233 6.4% \$23,384 \$333 0.01 0.2 1.56 Religous organizations <td< th=""><td>100 592,940 3.4% 533,420 5376 100 580,554 6.1% 523,420 5376 100 5580,554 6.1% 523,143 5713 100 5580,554 6.1% 533,143 5713 100 5580,554 6.1% 533,176 567 100 5580,524 3.3% 573,175 567 100 5532,243 6.4% 523,176 567 500 5382,131 3.4% 523,169 545 500 5382,131 3.4% 523,169 545 500 5382,131 3.4% 523,169 545 500 536,243 6.4% 523,184 5325 500 532,213 9.1% 523,889 533 500 532,213 9.1% 533,889 533 500 532,414 6.4% 533,889 533 500 533,413 573,889 533 533 500</td><td></td><td>6.6</td><td>9,280</td><td>\$6,310 0.73</td><td></td></td<>	100 592,940 3.4% 533,420 5376 100 580,554 6.1% 523,420 5376 100 5580,554 6.1% 523,143 5713 100 5580,554 6.1% 533,143 5713 100 5580,554 6.1% 533,176 567 100 5580,524 3.3% 573,175 567 100 5532,243 6.4% 523,176 567 500 5382,131 3.4% 523,169 545 500 5382,131 3.4% 523,169 545 500 5382,131 3.4% 523,169 545 500 536,243 6.4% 523,184 5325 500 532,213 9.1% 523,889 533 500 532,213 9.1% 533,889 533 500 532,414 6.4% 533,889 533 500 533,413 573,889 533 533 500		6.6	9,280	\$6,310 0.73	
Museums & art galleries 100 \$413,094 6,1% \$225,199 \$228 0.06 1.1 906 Buick secondinations 100 \$580,635 6,1% \$35,418 \$713 0.13 2.2 133 Buick secondinations 100 \$589,635 6,1% \$35,418 \$713 0.13 2.2 135 Prof. organizations 100 \$573,333 \$373,176 \$67 0.01 0.2 135 Labor organizations 100 \$732,833 \$373,176 \$67 0.01 0.2 156 Labor organizations 100 \$732,833 \$373,176 \$67 0.01 0.2 642 Cvick social assoc. 500 \$332,131 \$47,893 \$273,693 \$34 0.01 0.2 0.0 642 Political organizations 100 \$332,321 \$17,893 \$371 \$323 0.01 0.01 0.2 0.2 \$275 Religious organizations 100 \$373,414 \$4,48 \$273,483 <td>100 5413,094 6.1% 525,199 5238 100 5580,625 6.1% 535,418 5713 100 5580,625 6.1% 535,418 5713 100 5583,613 3.3% 573,418 5713 100 5583,613 3.3% 573,418 5713 100 5432,735 6.4% 533,418 5713 500 5432,131 3.4% 512,992 545 500 5332,131 3.4% 523,184 589 500 5332,434 6.4% 523,184 589 500 5332,434 6.4% 539,891 5140 500 5334,342 12.0% 533,494 5120 500 5334,342 12.0% 533,494 5120 500 533,494 513,494 513,494 5194 500 534,342 12.0% 523,548 5194 500 534,342 12.0% 533,494 5194 <</td> <td></td> <td>1.3</td> <td>2,944</td> <td></td> <td></td>	100 5413,094 6.1% 525,199 5238 100 5580,625 6.1% 535,418 5713 100 5580,625 6.1% 535,418 5713 100 5583,613 3.3% 573,418 5713 100 5583,613 3.3% 573,418 5713 100 5432,735 6.4% 533,418 5713 500 5432,131 3.4% 512,992 545 500 5332,131 3.4% 523,184 589 500 5332,434 6.4% 523,184 589 500 5332,434 6.4% 539,891 5140 500 5334,342 12.0% 533,494 5120 500 5334,342 12.0% 533,494 5120 500 533,494 513,494 513,494 5194 500 534,342 12.0% 523,548 5194 500 534,342 12.0% 533,494 5194 <		1.3	2,944		
Bor. & zoology gardens 100 \$580,653 61% \$53,418 \$713 0.13 2.2 133 Porfices associations 100 \$580,553 61% \$53,418 \$713 0.13 2.2 133 Porfices associations 100 \$580,594 3.3% \$57 001 0.2 1566 Porfices associations 100 \$532,513 \$4% \$57,795 \$647 001 0.2 642 Civic & social assoc. 300 \$332,131 3.4% \$27,895 \$54 0.01 0.2 0.4 642 Civic & social assoc. 300 \$332,231 9.4% \$27,895 \$54 0.01 0.2 0.4 7712 Religious organizations 100 \$362,241 9.1% \$27,895 \$34 0.01 0.01 0.2 0.4 7712 Religious organizations 500 \$323,231 9.1% \$27,895 \$34 0.01 0.01 0.1 0.7 1577 Religious organiz	100 558(6.25 6.1% 5.15,418 5713 100 558,954 3.1% 521,745 567 100 558,954 3.3% 551,765 567 100 558,2735 6.4% 521,745 567 100 5432,735 6.4% 572,695 547 500 5382,131 3.4% 512,992 532 500 5382,131 3.4% 521,892 534 500 5382,131 3.4% 523,869 534 500 5328,231 9.1% 573,869 534 500 5328,231 9.1% 573,869 534 500 5328,434 6.4% 539,869 534 500 5328,434 6.4% 533,869 532 500 5324,342 12.0% 533,891 5120 500 533,434 533,94 5194 500 534,422 5.0% 533,494 5194 500 5470,966		1.1	906		
Business associations 100 \$558,94 3.3% \$21,745 \$57 001 0.3 1.566 Labor organizations 100 \$558,94 3.3% \$51,176 \$57 001 0.3 1.566 Labor organizations 100 \$532,313 \$47% \$53,176 \$57 001 0.2 642 Civic & social assoc. 500 \$332,131 \$47% \$23,184 \$53 0.01 0.2 0.4 \$37 Civic & social assoc. 500 \$332,131 \$47% \$23,184 \$53 0.01 0.2 0.4 \$37 Religious organizations 100 \$323,131 \$47% \$23,184 \$33 0.01 0.1 0.1 7,712 Religious organizations 100 \$324,344 \$23,889 \$34 \$001 0.1 0.1 7,712 Religious organizations 100 \$324,342 \$23,889 \$34 0.01 0.1 7,712 Membership orga. 100 \$324,342 <td< th=""><td>100 568,954 3.3% 521,745 567 100 \$573,2833 54% \$53,176 \$67 100 \$573,2833 64% \$53,176 \$67 100 \$532,243 64% \$53,176 \$67 100 \$532,243 64% \$23,693 \$44 500 \$538,2131 3.4% \$23,693 \$45 500 \$538,2131 3.4% \$23,893 \$54 500 \$538,2131 9.1% \$23,869 \$53 500 \$547,979 4.4% \$23,893 \$53 500 \$547,979 4.4% \$53,893 \$53 500 \$547,979 4.2% \$57,215 \$140 500 \$547,979 5.0% \$533,816 \$514 500 \$547,979 5.0% \$533,816 \$514 500 \$547,970 5.0% \$533,486 \$514 500 \$547,299 \$5.0% \$533,494 \$519 500</td><td></td><td>2.2</td><td>- 133</td><td></td><td></td></td<>	100 568,954 3.3% 521,745 567 100 \$573,2833 54% \$53,176 \$67 100 \$573,2833 64% \$53,176 \$67 100 \$532,243 64% \$53,176 \$67 100 \$532,243 64% \$23,693 \$44 500 \$538,2131 3.4% \$23,693 \$45 500 \$538,2131 3.4% \$23,893 \$54 500 \$538,2131 9.1% \$23,869 \$53 500 \$547,979 4.4% \$23,893 \$53 500 \$547,979 4.4% \$53,893 \$53 500 \$547,979 4.2% \$57,215 \$140 500 \$547,979 5.0% \$533,816 \$514 500 \$547,979 5.0% \$533,816 \$514 500 \$547,970 5.0% \$533,486 \$514 500 \$547,299 \$5.0% \$533,494 \$519 500		2.2	- 133		
Prof. organizations 100 \$732,835 4.8% \$557,105 567 001 02 642 Labor organizations 100 \$493,233 \$475 001 02 642 Labor organizations 100 \$493,233 \$475 \$01 02 02 642 Labor organizations 100 \$542,243 \$6.4% \$27,693 \$243 001 02 02 032 1571 \$5763 \$5763 \$5763 \$5763 \$5763 \$5763 \$5763 \$5763 \$5763 \$5763 \$5763 \$5763 \$5763 \$5763 \$5763 \$5763 \$57763 \$57763 \$57763 \$57763 \$57763 \$57763 \$57763 \$57763 \$57763 \$57763 \$57763 \$57763 \$57763 \$57763 \$57773 \$57773 \$57773 \$57773 \$57773 \$57773 \$57773 \$57773 \$57773 \$57773 \$57773 \$57773 \$57773 \$57773 \$57773 \$57773 \$57773 \$577733	100 \$772,835 4.8% \$55,176 \$67 00 \$432,735 4.8% \$27,695 \$45 500 \$382,243 6.4% \$27,695 \$45 500 \$382,131 3.4% \$22,1695 \$45 500 \$352,243 6.4% \$22,184 \$89 500 \$352,414 6.4% \$59,869 \$534 500 \$532,431 6.4% \$59,869 \$533 500 \$532,432 12.0% \$53,874 \$332 100 \$547,794 6.4% \$53,892 \$120 5100 \$547,795 \$12,0% \$51,0% \$51,0% 5100 \$547,795 \$12,0% \$51,0% \$51,0% 5100 \$547,095 \$51,0% \$51,0% \$51,0% 5100 \$547,095 \$523,48 \$194 \$194 5100 \$547,096 \$5,0% \$523,548 \$519 5100 \$547,096 \$5,0% \$533,494 \$194		0.3	1,566	\$669 0.10	3.08
Labor organizations 100 \$472,753 6.4% \$27,695 \$45 01 02 1,57 Civic & social assoc. 500 \$382,131 3.4% \$212,922 \$232 001 0.2 1,57 Civic & social assoc. 500 \$382,131 3.4% \$21,922 \$232 0.01 0.1 7,712 Religious organizations 500 \$352,231 9.1% \$23,989 \$23 0.01 0.1 7,712 Membership org. 100 \$443 \$23,889 \$233,48 0.01 0.1 0.1 7,712 Membership org. 100 \$342,414 6.4% \$23,3891 \$140 0.2 0.6 9,322 Membership org. 100 \$342,414 6.4% \$23,3891 \$140 0.02 0.01 0.1 7,712 Membership org. 100 \$373,413 \$27,513 \$213,614 \$200 0.01 0.01 0.1 5,712 Membership org. 100 \$373,615 \$33,165	100 5412,735 6.4% 527,695 545 500 5382,131 3.4% 512,992 525 100 5382,131 5,4% 523,184 589 500 5382,131 5,4% 523,184 589 500 5382,131 5,4% 523,184 589 500 5382,131 5,1% 523,184 589 500 533,2,321 5,1% 523,184 583 5100 534,342 12,0% 523,184 5140 5100 534,342 12,0% 533,8921 5120 5100 534,342 12,0% 533,494 5194 100 5470,966 5,0% 523,548 523,548 511,070,190 4,9% 533,548 513,64 5194 511,070,190 4,9% 5,0% 523,548 523,548 528		0.2	642		
Civical grainations 500 \$332,131 3.4% \$31,992 \$232 007 2.0 7,82 Political organizations 100 \$362,213 6.4% \$231,84 \$389 002 0.4 371 Religious organizations 500 \$352,213 6.4% \$23,869 \$34 001 0.1 7,712 Membership organizations 500 \$532,231 9.1% \$23,869 \$34 0.01 0.1 7,712 Membership organizations 500 \$532,821 9.1% \$23,869 \$34 0.01 0.1 7,712 Membership organizations 100 \$547,999 \$228,513 \$140 0.02 0.6 9.228 Acting, auding, & bic-pring 100 \$547,939 \$228,513 \$140 0.02 0.05 9.228 Acting, auding, & bic-pring 100 \$512,433 \$31,913 \$120 0.02 0.05 9.238 Acting, auding, & bic-pring 100 \$512,433 \$33,891 \$140 0.05	500 5382,131 5.4% 512,92 5252 500 5362,243 6.4% 523,84 589 500 5323,243 6.4% 523,84 589 500 5323,243 9.1% 523,84 533 600 547,979 4.2% 527,118 533 700 5547,979 4.2% 527,213 5140 700 5547,979 4.2% 533,891 5120 700 5374,023 3.4% 533,186 5120 700 5376,033 3.4% 533,186 5120 700 5470,966 5.0% 533,48 5194 700 5470,966 5.0% 523,48 5235 811,070,190 4.9% 541,756 51,89 518		0.2	1,557		
Political organizations 100 5362.243 6.4% 523,194 589 0.02 0.4 511 Religious organizations 500 5362.231 9.1% 523,669 534 0.01 0.1 7,71 Religious organizations 500 5322,231 9.1% 529,669 534 0.01 0.1 7,71 Renewsing orgs, n.e. 100 547,979 4.2% 533,814 5325 0.08 1.2 1,571 Eng. and arch, services 100 547,979 4.2% 533,814 5325 0.08 0.2 9.28 Accentrg, and arch, services 100 533,432 12.0% 533,3186 5504 0.06 1.8 3,434 Research & teting services 100 540,239 3.3,486 533,48 5134 0.06 1.8 3,434 Management & pub relations 100 5734 533,48 533,48 5134 0.06 1.1,955 Services, n.e.c. 100 5770,48 0.06 1.3 <td>100 5352,245 6.4% 5.25,184 5.89 500 \$538,231 9.1% \$229,869 \$34 100 \$647,979 4.2% \$53,874 \$323,40 100 \$547,979 4.2% \$53,874 \$324,42 100 \$547,979 4.2% \$53,874 \$3140 100 \$554,42 12.0% \$53,874 \$5120 100 \$554,42 12.0% \$53,874 \$5120 100 \$534,42 12.0% \$53,874 \$5120 100 \$540,053 3.4% \$533,494 \$194 100 \$540,056 5.0% \$23,348 \$236 \$100 \$540,066 5.0% \$23,348 \$236 \$100 \$470,966 5.0% \$23,348 \$238 \$11,070,190 4.9% \$33,494 \$218 \$238</td> <td></td> <td>2.0</td> <td>7,826</td> <td>51,187 0.51</td> <td>9.14</td>	100 5352,245 6.4% 5.25,184 5.89 500 \$538,231 9.1% \$229,869 \$34 100 \$647,979 4.2% \$53,874 \$323,40 100 \$547,979 4.2% \$53,874 \$324,42 100 \$547,979 4.2% \$53,874 \$3140 100 \$554,42 12.0% \$53,874 \$5120 100 \$554,42 12.0% \$53,874 \$5120 100 \$534,42 12.0% \$53,874 \$5120 100 \$540,053 3.4% \$533,494 \$194 100 \$540,056 5.0% \$23,348 \$236 \$100 \$540,066 5.0% \$23,348 \$236 \$100 \$470,966 5.0% \$23,348 \$238 \$11,070,190 4.9% \$33,494 \$218 \$238		2.0	7,826	51,187 0.51	9.14
Nembership orgs, n.e.c. 100 532,511 9.1% 523,897 53.4 0.01 0.1 7,11 Eng and arch services 100 547,979 4.2% 530,874 53.25 0.08 1.2 1,571 Eng and arch services 100 547,979 4.2% 537,215 5140 0.02 0.0 9.32 Acentng, and arch services 100 5647,979 4.2% 533,186 532,0 0.0 0.0 9.32 Acentng, and arch services 100 574,079 4.2% 533,186 5120 0.0 0.3 9.28 Acentng, and arch services 100 574,053 3.4% 533,186 5120 0.0 0.3 9.28 Anagement & pub relations 100 547,053 5.2% 533,186 513,4 0.06 11,355 Services, n.e.c. 100 547,056 5.0% 523,548 0.06 11,355 Services, n.e.c. 100 547,096 5.0% 523,548 0.06 1,355	200 3.2.5.4.31 9.176 3.2.9.69 3.34 100 548.2,41 6,4% 530,874 5325 100 5647,974 6,4% 530,874 5325 100 5647,974 6,4% 530,874 5325 100 5547,372 12.0% 538,921 5120 100 5540,505 3.4% 533,186 5504 100 5540,505 6.2% 533,186 5504 100 5470,966 5.0% 533,149 5194 100 5470,966 5.0% 523,348 5285 511,070,190 4.9% 5481,756 51,898		0.4	1/5		
Momentary for the condition of the	100 5647.514 0.7.6 527.614 51.2.5 2 100 \$547.519 4.7% 537.61 51.20 2 100 \$547.519 4.7% 537.8921 51.20 100 \$547.503 1.2.% \$533.186 5504 100 \$5470.956 5.2% \$333.196 \$504 100 \$5470.966 5.0% \$233.186 \$204 100 \$5470.966 5.0% \$233.186 \$285 100 \$470.966 5.0% \$233.548 \$285 \$11.070.190 4.9% \$241.756 \$1,898		1.0	11,11	_	CC-7
Colg and activities Doi: 0 044,373 -1.2.6 -0.2.5 0.02 0.03 9.288 Research & testing services 100 \$574,033 3.4% \$533,186 \$5504 0.04 0.3 3,434 Management & pub. relations 100 \$576,033 3.4% \$33,186 \$533,494 \$194 0.04 0.6 11,955 Services, n.e. 100 \$470,966 5.0% \$23,548 \$235 0.06 11,955 Total 10 \$770,966 5.0% \$23,548 \$235 0.06 1.3 5,755	2 100 344,572 12,08 53,211 51,20 100 \$976,053 3,4% \$538,211 \$1,20 100 \$976,053 3,4% \$538,318 \$5504 100 \$540,229 6,2% \$33,48 \$194 100 \$470,966 5,0% \$23,48 \$285 \$11,070,190 4,9% \$23,48 \$285		2.1	1121		
Research with a contract in the standard services 100 5976,053 3.4% 533,166 5504 0.06 1.8 3,434 Management & pub relations 100 \$576,023 3.4% \$33,166 5504 0.06 1.8 3,434 Management & pub relations 100 \$576,023 5.4% \$33,494 \$194 0.06 1.8 3,434 Services, n.e. 100 \$470,966 5.0% \$23,548 \$2385 0.06 1.3 5,755 Total 1 3 3.4 \$23,548 \$2385 0.06 1.3 5,755	0 577(03) 3.4% 533,186 504 1 100 \$540,229 6.2% \$33,494 \$194 1 100 \$470,966 5.0% \$23,448 \$285 100 \$470,966 5.0% \$23,548 \$285 \$11,070,190 4.9% \$481,756 \$1,898		0.3	9 288		
Management & pub. relations 100 \$540,229 6.2% \$33,494 \$194 0.04 0.6 11,955 Services, n.e. 100 \$470,966 5.0% \$23,548 \$2285 0.06 1.3 5,755 Trock 1.e. 5.0% \$23,548 \$2285 0.06 1.3 5,755	s 100 \$540,229 6.2% \$33,494 \$194 100 \$470,966 5.0% \$23,548 \$285 \$11,070,190 4.9% \$481,756 \$1,898		8.1	3,434		8.26
Services n.e.e. 100 \$470,966 5.0% \$23,548 \$285 0.0% 1.3 5.755 Troid	100 \$470,966 5.0% \$23,548 \$285 \$11,070,190 4.9% \$481,756 \$1,898		0.6	11 955		
2	\$11,070,190 4.9% \$481,756 \$1,898		1.3	5,755	5848 0.18	3.60
	\$11,070,190 4.9% \$481,756 \$1,898		:			
	011,10/0,190 4.9% b481,/30		0.1			
511,076,190 4.9% 3481,750 51,898 (1.2.10,007)		31,898			\$13,000 U.23	0.01
rce: Uttice of Keguatory Analysis.	ooutee: Ottoee of regulatory Antarysis. Revenue data is from U.S. Dept. of Commerce, Bureau of Census. Compliance costs are from Chapter 5 of					

Table VIII-5 Estimated Economic Impact Under Worst-Case Scenarios, of the Proposed Fronomics Standard on Firms Meeting SBA Size Criteria

Approximated, to make use of available firm revenue data.
 Excludes SIC 3731
 Excludes SIC 3731
 A pofit rate of 5 percent of revenues was estimated for SIC3 910,920,970,8110, and 8990; a profit rate of 4 percent.
 A pofit rate of 5 percent of revenues was estimated for SIC3 910,920,970,8110, and 8990; a profit rate of 4 percent.
 A profit rate of 5 percent of revenues was estimated for SIC3 910,920,970,8110, and 8990; a profit rate of 4 percent.
 A profit rate of 5 percent of revenues was estimated for SIC3 910,920,970,8110, and 8990; a profit rate of 4 percent.
 A profit rate of 5 percent of reverses dby the Census Bureau for the SBA small entity size category. Any projected economic impacts are therefore overestimated for these industries. Where estimated costs as a percent of profit suppressed by the Census Bureau for these industries for which the Bureau suppressed the data, OSHA reported profit impacts as "an a"

					1	For a	For all very small firms	irms	For	For very small affected firms (those with MSDs)	rms (those with MS	Ds)
SIC	Industry	Average Revenues for Very Small Firms (5)	Profits as a Percentage of Revenues	Profits (S1,000s)	Average Profits per firm (S)	Annualized Costs per Firm	Annualized Costs as a Percent of Revenues	Annualized Costs as a Percent of Profits	Total Number of Affected Firms over 10 years	Annualized Costs per Affected Very Small Firm	Annualized Costs as a Percent of Revenues	Annualized Costs as a Percent of Profits
210	Soil nren. services	\$354.118	6 0%	\$12.346	\$21.141	\$108	0.03	0.5	230	\$758	0.08	1
720	Crop services	\$363,704	7.9%	\$95,938	\$28,733	\$295	0.08	1.0	1,321	S746	0.21	2.6
	Veterinary services	\$147,753	8.7%	\$273,531	\$12,855	\$228	0.15	1.8	7,875	\$616	0.42	4.8
	Animal serv., excpt vet.	\$77,543	6.0%	\$46,742	\$4,629	\$69	0.09	1.5	1,519	S461	0.59	10.0
	Lndscape & hort. services	\$109,792	4.4%	S313,231	\$4,831	\$167	0.15	3.5	19,881	\$545	0.50	11.3
-	Timber tracts	\$241,574	3.1%	\$4,307	\$7,465	\$186	0.08	2.5	153	5 703	0.29	9.4
	Forest products	\$508,094	3.1%	\$1,335	\$15,700	\$ 204	0.04	1.3	23	\$ 769	0.15	4.9
	Forestry services	\$203,723	3.1%	\$6,389	\$6,295	\$167	0.08	2.7	247	\$687	0.34	10.9
	Commerical fishing	\$260,772	5.0%	518,541	\$13,039	290	0.03	0.7	225	\$568	0.22	4.4
	Fish hatcheries	S147,276	5.0%	5427	\$7,364	2613	0.13	2.7	13	2888	0.60	12.1
	Hunting & trapping	\$157,738	5.0%	51,893	\$7,887	\$48	0.03	0.6	40	5288	0.18	3.7
	Crude petrol. & nat. gas	\$1,063,503	5.7%	5 398,241	\$60,726	S77	0.01	0.1	874	\$580	0.05	1.0
	Natural gas liquids	500,478,211	4.8%	S11,865	\$312,250	5165	0.00	0.1	12	755 2	10:0	0.2
	Uni & gas neld services	3321,483 5599 774	%0'7	245,862	30,301	6716	0.04	0.7	984	7169	87.0	0.41
0107	Meat products	3088,3/4 6770 742	2.5% 2.0%	107'776	212,055	5240	0.04	80 F	6/ S	050,14	0.18	
	Darry finite & vecetables	\$1/0/142 \$510.610	70C V	510,218 510,730	006,016 C71 AA6	9776 C176	0.04	/ . I	C/ 1	207,16	0.17	0'/
	rrestvu truits or vegetavies Grain mill producte	\$964 208	2/7/F	\$78.481	\$26,034	5355	60.0 10.0	0.0	171	101 13	0.14	0.4
	Bakery products	\$217,705	2.2%	\$10.087	\$4.790	\$233	011	49	435	SI 127	0.52	516
	Sugar and confect prods	\$511 272	4 6%	\$13 758	\$23 519	2237	20.0	0	120	SI 155	1 23	4.9
	Fats and oils	\$1,433,935	2.9%	\$5,739	\$41,584	\$278	0.02	0.7	. .	51.127	0.08	2.7
	Beverages	\$2,376,764	4.5%	\$129,415	\$106,954	\$330	0.01	0.3	268	S1 ,490	0.06	1.4
	Mise. food products	\$525,021	2.9%	\$36,359	\$15,226	\$ 262	0.05	1.7	515	51, 212	0.23	8.0
	Cigarettes	u .		na	na	\$128	na	na	na	na	na	na
	Cigars			na	na	\$51	na	RI	2	S671	na	na
	Chewing & smoking tobacco	\$1,063,083	[c] 3.9%	\$498	\$41,460	S104	0.01	0.3	2	\$816	0.08	2.0
	Tobacco stemm. & redrying	_		na	na	\$8 3	na	na	na	BU	na	na
	Brdwven fab. mills, cotton	\$267,223	3.6%	\$2,799	\$9,620	\$275	0.10	2.9	94	\$855	0.32	8.9
	Broadwoven fabric mills	\$190,505	2.4%	\$ 933	\$4,572	S 139	0.07	3.0	48	5586	0.31	12.8
	Brdwvn fab. mills, wool	\$458,913	2.4%	\$507	511,014	568	0.01	9.0	12	5 .263	90.0	2.4
1 04/2	Varrow Tabric mills	006,4266	1.370	0/66	\$4,224 \$10.021	\$306 \$703	90.0 20.0	7.7	49 20r	3843 6460	97.0	0.02
	Tev finishing excert world	216,116	1 2%	COL CS	51 435	167	60.0 FU U	2.4	177	800¢	010	15.0
	Carnets and rugs	\$458.882	1.7%	\$2.317	\$7.801	\$150	0.03	61	78	\$572	0.12	5.2
	Yam and thread mills	\$380,590	4.0%	\$2.375	\$15.224	\$194	0.05	13	47	\$649	0.17	4.3
	Misc. textile goods	\$376,255	2.4%	\$4,632	\$9,030	\$240	0.06	2.7	145	\$845	0.22	9.4
2310	Men's & boys' suits & coats	\$247,145	4.0%	\$1,433	\$9,886	\$165	0.07	1.7	33	\$724	0.29	7.3
2320	Men's & boys' furnishings	\$303,121	3.2%	\$7,828	\$9,700	\$ 203	0.07	2.1	161	\$ 857	0.28	8.8
-	Wm's & misses' outerwear		2.0%	\$29,847	\$ 4,712	\$129	0.05	2.7	1,401	\$582	0.25	12.3
	Wm's & chidm's undergarmn		2.2%	S1 ,704	\$11,211	S19 0	0.04	1.7	37	S787	0.15	7.0
	Hats, caps, & millinery	\$172,675	4.3%	5 1,693	\$7,425	\$1 30	0.08	8	47	\$628	0.36	8.5
	Girls' & chidrn's outerwear	5425,055	1.4%	\$1,613	166,68	5124	0.03	2.1	09	8008	0.13	9.4
	Fur goods	5000,448	2.4%	\$2,124 \$2,250	108,018	505 2120	0.01	9.4 9.7	27	3 342	0.05	2.2
	Misc. apparel & accessories	104,0124	0/4/7	790'CC	007'56	0/10	0.08	4.0	9 <u>61</u> .	14/6	45.0 232	14.2
	Misc. tab. textile prods	210,9418	2.4%	334,16/	34,668	5165 500	0.08	0.0	1,889	2641	0.13	13.7
2410	Logging	\$421,274	3.9%	000,622\$	516,430	260	0.01	0.4	1,721	3415	0.11	2.9

						For	For all very small firms	irms	For	For very small affected firms (those with MSDs)	irms (those with MS	(Ds)
SIC	Industry.	Average Revenues for Very Small Firms (5)	Profits as a Percentage of Revenues	Profits (\$1,000s)	Average Profits per firm (5)	Annualized Costs per Firm	Annualized Costs as a Percent of Revenues	Annualized Costs as a Percent of Profits	Total Number of Affected Firms over 10 years	Annualized Costs per Affected Very Small Firm	Annualized Costs as a Percent of Revenues	Annualized Costs as a Percent of Profits
2420	Sawmills & planing mills	\$262,325	3.8%	\$39,774	\$9,968	\$314	0.12	3.2	1,365	8165	0.35	9.2
2430		\$245,373	3.7%	S64,469	\$9,079	\$ 346	0.14	3.8	2,492	2865	0.40	10.9
2440		•	3.6%	\$15,837	\$7,763	\$295	0.14	3.8	741	S813	0.38	10.5
2450			3.7%	\$6,758	\$13,516	\$339	0.09	2.5	159	\$1,065	0.29	7.9
2490		\$273,903	2.8%	\$19,012	\$7,669	\$267	0.10	3.5	713	\$ 929	0.34	12.1
2510		\$203,804	2.9%	\$23,257	\$5,910	\$245	0.12	4.2	1,028	\$940	0.46	15.9
2520		\$259,145	3.9%	\$6,115	\$10,107	\$ 320	0.12	3.2	167	\$1 ,164	0.45	11.5
0562	Pub blding & related furn.	5152,258 5145 147	3.0% 2.0%	\$2,203 ©15 006	\$9,968	\$664 \$777	0.20	6.7	14	\$2,059 51,112	0.62	20.7
2590		\$251,255	3.0%	\$7.402	\$7.538	\$219 \$219	0.09	2.9	286	5751 \$751	0.10	1.01
2610		na [c]	3.8%	ua	na		na	na	na	na	EII .	EU
2620		\$442,060	4.7%	\$1,039	\$20,777	\$218	0.05	1.0	12	2 913	0.21	4.4
2630			4.7%	na	na		na	na	\$	\$678	U 3	na
2650			4.0%	\$13,394	\$20,575	\$ 369	0.07	1.8	239	\$1,006	0.20	4.9
2670		\$498,582	2.7%	\$16,154	\$13,462	2 310	0.06	2.3	436	\$852	0.17	6.3
2710		\$171,876	6.0%	\$58,111	\$10,313		0.11	6.1	1,716	\$ 627	0.36	6.1
2720		\$372,480	3.7%	\$64,788	\$13,782	06 S	0.02	0.7	964	S 440	0.12	3.2
2730		\$399,819	4.0%	\$ 43,740	\$15,993		0.03	0.9	671	\$558	0.14	3.5
2/40		3 ,386,448	5.1% 5.2%	\$49,390	\$19,709		0.03	0.5	211	\$496	0.13	2.5
00/7		\$234,077	3.3%	5223,687	51,725	5200	60:0 0	2.6	9,661	\$600	0.26	7.8
06/7		3309,381	2.7%	53,690	\$16,973	5323	60.0	3.2	150	5794 5255	0.21	8.0
2780	Orccurg cards Blankhooke & hookhinding	C156 867	2.0%	55 705	042(114)	4073	0.10	7.7	747 126	0904	67'D	87
2790		5189836	3.0%	\$15 445	\$5,695	6113	0.06	, t C	1/6	VELS	0.40	1.21
2810		\$1.240.983	4.1%	\$15.061	\$50.880		0.01	0.2	t 82	1003	20 U	81
2820		\$1,246,308	5.0%	\$18.819	\$62.315		0.01	0.2	200	5864	0.07	0.1 7 1
2830		\$938,460	5.5%	\$40,312	\$51,615		0.01	0.2	101	\$975	0.10	61
2840		\$892,064	2.9%	\$4 0,331	\$25,870	\$154	0.02	0.6	234	\$1,029	0.12	4.0
2850		\$670,834	2.8%	\$15,064	\$18,783	\$165	0.02	0.0	. 137	\$ 968	0.14	5.1
0987		51,226,195	3.3%	\$10,561	\$ 40,464	\$104	0.01	0.3	32	S 850	0.07	2.1
0/07	Agricultural cnemicals	515,000,16 4 5 7 5 7 5 0	5.4% 2.00/	\$10,718	354,181	7714	10.0	0.4	68 2,2	5818	90.08 20.0	2.4
0102		\$732,034 \$7371557 [c]	0.020 2.01 5	027,720 EA 877	671 068		70.0	0.0	/0f	\$624 5000	0.0	x , c
2950		S1.955.981	3.1%	\$24.012	S64 547	2028	0.07	¥ 0	178	5/02 5858	0.0	0.1
2990		\$238,135 [c]	3.7%	\$1,894	\$8,811		0.06	1.7	42	\$754	0.32	8.6
3010		\$449,894	3.9%	\$1,158	\$17,546	\$ 334	0.07	1.9	16	51,416	0.31	81
3020		\$ 231,682	4.2%	\$214	\$9,731		0.12	2.8	ŝ	51,302	0.56	13.4
3050		\$334,264	4.4%	\$5,236	S14,708	5331	0.10	2.2	87	51,352	0.40	9.2
3060	Fab. rubber prod., n.e.c.	\$294,956	3.9%	\$8,812	\$11,503	\$ 313	0.11	2.7	183	\$1,308	0.44	11.4
3080	_	\$360,366	3.4%	\$74,960	\$12,252	\$252	0.07	2.1	1,872	\$823	0.23	6.7
3110		\$329,655	1.7%	\$ 1,233	\$5,604	\$295	0.09	5.3	12	016\$	0.28	16.2
3130		na [c]	1.8%	na	na	\$272	na	na	15	\$796	na	ВП
3140		\$ 335,179	1.9%	\$1,210	\$6,368	\$247	0.07	3.9	57	88 19	0.24	12.9
		na[c]	1.8%	na	na	1665	na	na	10	060'1\$	na	u
3160		na [c]	1.8%	na	na	5143	na	na	44	\$519	na	na
3170	Hndbags & prsnal leathr gds.	na [c]	1.8%	na	na	\$178	na	na	78	\$618	na	na

Table VIII-6 Estimated Economic Impact of the Proposed Ergonomics Standard on All Very Small Firms and All Very Small Affected Firms (Those with MSDs)*

	Tabl	Table VIII-6 Estimatec Very Small F	Estimated Very Small	- 17	nomic Impact and All Very	pact o /ery Sr	f the Prc nall Affe	posed E cted Fir	t of the Proposed Ergonomics Star Small Affected Firms (Those with	Economic Impact of the Proposed Ergonomics Standard on All rms and All Very Small Affected Firms (Those with MSDs)*	on All *	
					:	For \$	For all very small firms	irms	For	For very small affected firms (those with MSDs)	rms (those with MS	Ds)
SIC	Industry .	Average Revenues for Very Small Firms (S)	Profits as a Percentage of Revenues	Profits (51,000s)	Average Profits per firm (5)	Annualized Costs per Firm	Annualized Costs as a Percent of Revenues	Annualized Costs as a Percent of Profits	Total Number of Affected Firms over 10 years	Annualized Costs per Affected Very Small Firm	Annualized Costs as a Percent of Revenues	Annualized Costs as a Percent of Profits
190	l eather monds in a c	6192 170	1 8%	\$1113	1946 12	9163	0.14	08	107	6870	0.45	156
3210	Flat glass	\$207,842	4.5%	\$355	\$9,353	\$347	0.17	3.7	10	\$1 ,324	0.64	14.2
3220	Glass, pressed or blown	\$301,159	6.8%	\$8,089	\$20,479	\$326	0.11	1.6	16	\$1,419	0.47	6.9
3230	Prod. of purchased glass	\$230,435	4.4%	\$11,619	\$10,139	\$300	0.13	3.0	284	\$1,208	0.52	6.11
3240	Cement, hydraulic	51,050,298	4.5%	S 3,970	\$ 47,263	\$298 5275	0.03	0.6	23	\$1,070	0.10	2.3
0626	Structural clay products	\$256,304 \$132 403	6.0% 4.5%	55,645 55,186	8/5,016	C/ 58 2003	CI.0 CC 0	5 0 S	69 1 1 7 1	51,2/8	05.0	8.3
3270	Concrete & plast, prdcts	\$413,581	4.3%	\$73,804	\$17,784	S417	0.10	2.3	1,353	\$1,277	0.31	7.2
3280	Cut stone & stone prods	\$247,993	4.2%	\$9,103	\$10,416	\$358	0.14	3.4	271	\$1,156	0.47	I.I.
3290	Misc. nonmet. mineral prods.		5.7%	\$17,526	\$23,244	\$341	0.08	1.5	961	\$1,313	0.32	5.6
3310	Basic steel products	2197,017	4.7%	\$17,943	S 37,460	5182	0.02	0.5	84	\$1,043 51,043	0.13	80 H Cit
1120	iron and steel foundries Drimery confer metals	355/,456 C070 058	4.1%	207.0 2	098,CI &	5304	60.0	9.1 1.0	86	51,422 51,048	95.0	/./ P C
3340	Secondary nonfer, metals	\$1.072 780	3.6%	S4 557	\$38,620	\$294	0.03	80	29	51.186	0.11.0	3.1
3350	Nonfer. rolling & drawing	\$625,461	5.6%	\$10,333	\$35,026	\$237	0.04	0.7	9	SI,154	0.18	3.3
3360	Nonfer. foundries (cstngs)	\$240,793	3.7%	\$7,617	\$8,909	\$303	0.13	3.4	214	\$1,208	0.50	13.6
3390	Misc. primary metal prdcts		0.5%	\$617	\$1,461	\$189	0.07	13.0	511	2 693	0.24	47.4
3410	Met. cans & ship. containers	\$655,041	2.8%	52,256	518,341	5314	0.05		40	59770 6020	0.15	5.3
3430	Cuncity, mous, & mutware Plumbing & heating fixtures		3.8%	55 266	\$13.969	5438 5438	0.12		130	\$1.272 \$1.272	0.35	1.6
3440	Fab. struct. metal prdcts		4.0%	\$101,362	\$12,858	\$338	0.11	2.6	2,702	\$ 986	0.31	7.7
3450	Screw machine products	\$240,690	3.9%	\$13,029	\$9,387	\$392	0.16	4.2	513	\$1,063	0.44	11.3
3460	Met. forgings & stampings	\$337,019 \$775 946	4.5%	\$24,538 \$44 490	\$15,166	\$433 *201	0.13	2.9	565	\$1,240 \$285	0.37	8.2
3480	Ordnance and access n.e.c.	\$167 856	0.7% 4 4%	52 208	\$7.386	\$205 \$205	0.13	2.2	067,1	500¢	0.49	111
3490	Misc. fab. metal products	\$312,038	4.8%	\$65,453	\$14,978	\$312	0.10	2.1	166,1	6265	0.31	6.5
3510	Engines and turbines	\$413,304	4.4%	\$2,928	\$18,185	\$228	0.06	1.3	45	\$815	0.20	4.5
3520	Farm & garden machinery	\$326,580 \$304 130	4.1%	515,023 524 940	513,390 519,707	\$214 5270	0.07	1.6	328	\$733 \$1.057	0.22	5.5
3540	Metalworking machinery	\$232.627	4.6%	588.956	\$10,701	\$288	0.12	2.7	2.572	\$932 \$	0.40	1.8
3550	Special industry mach.	\$344,630	4.5%	\$44,711	\$15,508	\$250	0.07	1.6	822	\$876	0.25	5.6
3560	General indust. mach.	\$356,137	4.5%	\$34,857	\$16,026	\$291	0.08	8	629	2 961	0.27	9.0
3570	Computer & office equip.	\$621,373	3.3%	\$26,452	\$20,505	\$137 513	0.02	0.7	246	\$719 51 000	0.12	3.5
0805	Ketrig. & serv. indust mach.	\$15,455 6	2.0%	51, /90	30,080 610 266	0156	60.0	4. 0	336 77	31,096	0.33	10.4
0198	indusura macu., n.c.c. Flect dist equipment	\$394 178	%C.C	66C'+776	CC0'016	1913	0.05	1.7	4,1/2	51,15 51,187	01.0	1.01
0100	Elect indust annaratus	5189 474	4.0%	10,41	15 577	\$216	90.0	71	200	5113	0.34	5.4 8.6
3630	Household appliances	\$421,725	3.4%	\$3,284	\$14,339	\$250	0.06	11	35	\$1,636	0.39	11.4
3640	Elct. Ighting & wire equip.	\$338,127	4.6%	\$17,374	\$15,554	\$222	0.07	1.4	188	\$1,323	0.39	8.5
3650	Household audio & vid. equi		5.9%	\$18,383	\$33,607	\$170	0.03	0.5	80	\$1,168	0.21	3.5
3660	Communications equipment		5.4%	\$ 29,985	526,820	5.05	0.02	0.4	129	5842 691	0.17	3.1
0/00	Mine alore companies of access.	5. 3381,138 5280,069	0.4% 2.0%	508,104 €16 700	100,026	1015	50.0	c.0	423	1202	77.0 77.0	5,4 7,0
3710	Misc. ciect. equipment Motor vehicles & cauipt.	\$418.128	3.9%	\$42.659	\$16,307	\$104	0.02	0.6	313	\$868	0.21	5.3
3720	Aircraft and parts	•.	4.3%	\$13,317	\$15,133	\$135	0.04	0.0	64	\$1,855	0.53	12.3
3730	Ship, boat blding and repair[a	a \$188,726	3.6%	\$17,685	\$ 6,794	\$176	0.09	2.6	367	\$1,247	0.66	18.3

				1	5.1	TOTAL ACT & SUITE T		5	FOR VERY SMAIL ALICCICU HEIDS (INUSC WICH MICHAS)	The leave with the	(sri
	Average Revenues for Very Small Firms	Profits as a Percentage	Profits	Average Profits per firm	Annualized Costs per	Annualized Costs as a Percent of	Annualized Costs as a Percent of	Total Number of Affected Firms	Annualized Costs per Affected Very Small	Annualized Costs as a Percent of	Annualized Costs as a Percent of
SIC Industry	(8)	of Revenues	(\$1,000s)	8	Firm	Revenues	Profits	over 10 years	Firm	Revenues	Profits
3740 Railroad equipment	na [c]	2.8%	na	na		na	na	9	\$1,754	па	1
	\$364,505	3.8%	\$3,864	\$13,851	\$192	0.05	1.4	27	\$2,009	0.55	14.5
-	na [c]	3.8%	na	na		na	na	na	na	na	na
		3.8%	\$ 9,745	\$13,516	S18 0	0.05	13	131	066 S	0.28	7.3
		4.7%	\$ 4,797	\$14,537	\$78	0.03	0.5	37	\$698	0.23	4
	\$ 352,337	5.3%	\$51,951	\$18,674	\$151	0.04	0.8	491	\$853	0.24	4.6
-		6.2%	\$88,264	\$31,922	\$128	0.02	0.4	436	\$815	0.16	2.6
3850 Ophthalmic goods	\$ 253,881	4.2%	\$4 ,223	\$10,663	\$155	0.06	1.5	70	\$874	0.34	80
	\$ 442,828	5.3%	\$11,054	\$23,470		0.03	0.5	62	\$952	0.21	4
3870 Watches, clocks, & parts	\$ 260,379	5.6%	\$1,385	\$14,581		0.03	0.5	15	\$496	0.19	ë
3910 Jwiry, sivrwre, and plate	\$ 309,642	2.8%	\$21,302	\$8,670		0.04	<u>5.1</u>	503	\$623	0.20	.7
-	\$183,232	3.3%	\$2,763	\$ 6,047		0.11	3.2	102	\$869	0.47	14.4
	\$260,558	3.5%	\$24,696	\$9,120		0.08	2.4	651	616\$	0.35	10.
		3.3%	\$5,945	\$7,583	\$160	0.07	2.1	171	S711	0.31	.6
-		3.3%	\$7,280	\$8,044	\$104	0.04	1.3	172	\$551	0.23	6.9
	\$227,598	3.4%	\$55,097	\$7,738	\$182	0.08	2.3	3,571	\$362	0.16	4
_	\$131,754	6.2%	\$54,200	\$8 ,169	S441	0.33	5.4	3,061	\$957	0.73	11.7
	\$108,596	5.9%	\$19,298	S6,407	2 96	0.09	1.5	479	2 601	0.55	6
	\$209,955	2.0%	5 2,939	\$14,697	\$274	0.13	6.1	64	S 854	0.41	Ϋ́,
	\$190,309	3.8%	\$ 6,726	5 7,232	\$ 224	0.12	3.1	276	\$755	0.40	.0
4150 School buses	597'105 CICC 000	5.7% 2007	312, /09	30,438	2016	07.0	4. C	909	50/ 5	0/.0	2 0
41/0 Dus terminais 4210 Tribing & Courier Service	\$103,690 \$756 800	0/ 6' C 706 E	54/0	57,700	180	27.0	6.0 1.0	57 EC	5/15	0.10	1.0
		9.4%	\$205 020	\$26.744	5379	0.13	4.1	3.321	5874	10.0	
		4 7%	5436	\$17.765	\$178	61.0	4.5	24	\$806	0.47	
	\$753,374	4.0%	\$37,819	\$30,135	\$756	0.10	2.5	805	\$1,178	0.16	3.9
	\$469.131	6.0%	\$37,155	\$28,148	\$94	0.02	0.3	402	\$308	0.07	
	\$250,033	4.6%	\$31,825	\$11,502	S 161	0.06	1.4	937	\$476	0.19	4.1
		4.9%	na	na	\$510	na	na	61	\$869	na	na
4720 Pass. trans. arrangements	\$147,833	2.7%	\$102,597	166'83	\$35	0.02	0.9	2,283	\$397	0.27	6.9
		3.7%	\$122,564	\$11,319	\$ 230	0.08	2.0	3,725	\$668	0.22	5.9
	\$2,541,068	3.4%	\$6,307	\$86,396	\$6\$	0.00	0.1	16	\$446	0.02	0
-	\$214,235	3.4%	\$12,936	\$7,284	\$332	0.15	4.6	395	51,493	0.70	20.5
	S469,144	2.7%	\$202,620	\$36,124	\$ 92	0.02	0.3	638	\$810	0.17	5
	\$502,591	5.7%	\$10,428	\$28,648		0.01	0.2	35	\$651	0.13	2
		2.4%	\$20,951	\$3,849		0.03	1.1	481	\$489	0.30	12.7
	S	5.4%	\$67,663	\$39,919		0.02	0.4	290	2 900	0.12	2
		5.7%	\$31,498	\$25,925		0.01	0.1	10	\$551	0.12	6
		10.8%	\$61,318	S 113,133	S179	0.02	0.2	87	\$1,117	0.11	1.0
		6.7%	\$174,574	\$326,307	5773	0.00	0.1	26	51,231	0.03	0
	51,059,789	8.3%	5 15,393	\$87,962	5118	0.01	0.1	5	2065	0.09 0.0	0.1
	\$227,639	10.6%	\$\$0,087	5 24,130	\$137	0.06	0.6	494	6165	0.40	τ, .
		7.6%	\$108,712	525,816	\$320	60'0	1.2	164	51,707	0.50	6.6
		8.3%	\$2,196	S61,003	5 193	0.03	0.3	2	S1,049	0.14	·
4970 Irrigation systems	\$1 02,303	83%	\$7 938	107 03	640			5	2013		•

Table VIII-6 Estimated Economic Impact of the Proposed Ergonomics Standard on All Very Small Firms and All Very Small Affected Firms (Those with MSDs)*

						For	For all very small firms	irms	Fo	For very small affected firms (those with MSDs)	rms (those with MS	Ds)
SIC	Industry	Average Revenues for Very Small Firms (5)	Profits as a Percentage of Revenues	Profits (S1,000s)	Average Profits per firm (S)	Annualized Costs per Firm	Annualized Costs as a Percent of Revenues	Annualized Costs as a Percent of Profits	Total Number of Affected Firms over 10 years	Annualized Costs per Affected Very Small Firm	Annualized Costs as a Percent of Revenues	Annualized Costs as a Percent of Profits
5020	Furn. & homefurnishings	\$1,337,006	2.0%	\$346.900	\$26.740	\$252	0.02	0.9	4.333	\$753	0.06	2.8
5030	Lumber & construct. mat.	\$1,364,186	1.9%	\$399,109	\$25,920	\$453	0.03	1.7	6,888	\$1,013	0.07	3.9
5040	Prof. & commercial equip.	\$990,766	2.5%	\$910,291	\$24,769	\$ 163	0.02	0.7	9,285	\$645	0.07	2.6
5050	Met. & minerals, excpt pet.	\$4,613,645	2.8%	\$934,761	\$129,182	\$332	0.01	0.3	2,775	\$864	0.02	0.7
5060	Electrical goods	\$2,078,746	2.2%	\$ 1,153,646	\$45,732	\$192	0.01	0.4	7,613	\$635	0.03	1.4
5070	Hardware supplies	\$1,182,468	2.2%	\$415,032	\$26,014	\$374	0.03	1.4	6,787	\$ 879	0.07	3.4
5080	Mach., equipt, & supplies	5 1,192,421	2.9%	51,811,001	\$34,580	\$288	0.02	0.8	19,167	5787	0.07	2.3
0600	Misc. durable goods	51,312,292	3.2%	51,435,207	541,993	\$176 5140	10.0	0.4	8,590	2701	0.05	1.1
0110	raper and paper products Dates propriet & cundrine	51,119,129 \$1 550 160	1.0%0	5315,080 \$717713	010/76	0416	10:0	0.0	100,2	500	0.04	2.3
0210	Annarel and notions	901 / 222 13	2.2.0	617,125	017,070	5515	10.0		3755	2693	60-0	
5140	Groceries & related products		1.1%	505,000	\$30,809	9053	10.0	+ O -	0476	9205	0.04	
5150	Farm-prod. raw materials		1.7%	5416.951	\$69.399	\$124	0.00	0.2	1.277	\$583	0.01	9.0 8.0
5160	Chemicals & allied prods	\$2,415,490	3.2%	\$724,570	\$77,296	\$195	0.0	0.3	2,518	S727	0.03	60
5170	Petrol. & petrol. prods	\$5,853,007	1.2%	\$451,407	\$70,236	\$242	0.00	0.3	2,002	\$776	0.01	1.1
5180	Beer, wine, & dist. bev.	\$ 1,901,134	2.3%	\$107,741	\$ 43,726	\$ 490	0.03	E.	948	S1,272	0.07	2.9
5190	Misc. nondurable goods	\$991,448	1.9%	\$761,695	\$18,838	\$194	0.02	1.0	15,860	\$4 95	0.05	2.6
5210	Lumber & other blding mat	\$546,349	1.9%	\$150,831	\$10,381	\$534	0.10	5.1	8,461	2012	0.17	8.8
5230	Paint, glass, walipaper strs	\$405,055	0.9%	\$19,598	\$3,645	\$376	0.09	10.3	3,046	\$ 663	0.16	18.2
5250	Hardware stores		2.3%	\$77,950	\$6,901	\$ 296	0.10	4.3	5,681	\$588	0.20	8.5
0975	Ketail nurseries and gardens		2.2%	573,204	57,768	3366	0.10	4.7	4,567	\$755	0.21	9.7
0/70	Mobile nome dealers	\$1,010,599 \$1,124,000	2.9%	\$97,042 \$2 \$07	184,424	8/04	90.0	2.0	096'1	2911	01.0	5.5 9.1
0100	Veriety stores	5727 711	2/0/7 2/0/2	100,00	18C 93	2483	100	4 C C	71	+000 UCL3	0.0	9.1 2 11
5390	Misc. gen. merchandise strs.	\$326.089	7.1.7	5 34.320	\$5.217	5186	0.06	3.6	1.829	5668 2668	0.20	12.8
5410	Grocery stores	\$372,487	1.2%	\$341,608	\$4,470	\$217	0.06	4.9	21,284	5780	0.21	17.4
5420	Meat and fish markets	\$379,841	1.3%	\$34,886	\$4,938	\$ 207	0.05	4.2	1,924	\$ 759	0.20	15.4
5430	Fruit & vegetable markets		1.3%	\$13,396	\$4,473	\$98	0.03	2.2	487	2 603	0.18	13.5
5440	Candy, nut, & confetury strs		1.3%	\$5,801	\$2,082	\$126 \$250	0.08	6.0	612	\$571	0.36	27.4
2450	Dairy products stores	\$209,840	1.3%	54,035	\$2,728	\$6\$ \$153	0.02	3.6	263	549	0.26	20.1
00tc	Misc food stores	CH0'0010	3.0%	100,400	512,04 54 891	60 3	0.04	4.1	1,870	0000 7813	0.14	10.0
5510	New and used car dealers	51,181,684	1.1%	\$106,783	\$12,999	\$449	0.04	3.5	4.042	£16 S	0.08	1.0
5520	Used car dealers	\$746,731	2.5%	\$391,380	\$18,668	\$37	0.00	0.2	1,655	\$ 472	0.06	2.5
5530	Auto & home supply stores	\$365,409	1.9%	\$178,596	\$6,943	\$424	0.12	6.1	13,673	8613	0.22	11.5
5540	Gas service stations	\$807,554	1.6%	\$661,858	\$ 12,921	\$203	0.03	1.6	19,900	\$522	0.06	4.0
5550	Boat dealers	\$659,731	2.2%	\$ 62,846	S14,514	\$356	0.05	2.5	2,017	\$765	0.12	5.3
5560	Rec. vehicle dealers	\$780,614	1.7%	\$32,022	\$13,270	\$475	0.06	3.6	1,298	\$883	0.11	6.7
0/ 55	Motorcycle dealers	\$619,849 \$500 477	3.1%	564,602	519,215	754	10.0	0.3	332	\$ 524	80.0	2.7
0195	Maria & have alothing the	110,0406	0/0/7 0/10/	176'/16	900,014	44°	10.0	0.9	66	7755	60'0	4.C
0100	Women's clothing sus	PLC (1000	4.0%	\$160,417	111 013	580	0.00	8.0	3,065	5415 C115	0.16	1.4.7
5630	Wm's access & specialty strs		4.5%	\$36.751	\$9.516	\$68	0.03	0.7	631	S414	0.20	44
5640	Chidm's & infants' wear strs		1.2%	\$7,335	\$2,491	\$102	0.05	4.1	599	\$ 501	0.24	20.1
5650	Family clothing stores		1.3%	\$24,651	\$3,668	\$239	0.08	6.5	2.818	\$571	0.20	15.6
5660	Shoe stores	\$339,604	2.6%	\$62,117	\$8,830	\$124	0.04	1.4	1,739	\$503	0.15	5.7

Table VIII-6 Estimated Economic Impact of the Proposed Ergonomics Standard on All

	A				LOL.						
	Average Revenues for Verv Small	Profite ac a		Average	harilannak	Annualized	Annualized	Total Number of			
SIC Industry	Firms (S)	Percentage of Revenues	Profits (S1,000s)	per firm (S)	Costs per Firm	Percent of Revenues	Percent of Profits	Affected Firms over 10 years	Annualized Costs per Affected Very Small Firm	Annualized Costs as a Percent of Revenues	Annualized Costs as a Percent of Profits
5690 Misc. apparel stores	\$239,857	1.2%	\$20,798	\$2.878	\$4 3	0.02	1.5	795	2952	0 16	9 8 1
5710 Furnitre & homefurnishng str	•••	2.3%	\$426,227	\$9,006	\$369	60.0	4.1	23.388	\$747	0.19	
-		2.3%	\$78,000	\$9,197	\$323	0.08	3.5	3,630	\$755	0.19	
5730 Radio, TV, & comptr strs	\$473,892	2.3%	\$250,852	\$10,900	\$156	0.03	1.4	5,301	S675	0.14	62
5810 Eating & drinking places	\$127,704	3.0%	\$1,120,186	\$3,831	\$114	0.09	3.0	75,111	S444	0.35	11.6
5910 Drug stores	\$534,247	2.5%	\$287,745	\$13,356	\$192	0.04	1.4	7,500	\$551	0.10	4
5920 Liquor stores	\$457,765	1.4%	\$159,493	\$6,409	\$ 34	0.01	0.5	2,612	\$320	0.07	5.0
5930 Used merchandise stores	\$186,153	4.6%	\$158,330	\$8,563	\$138	0.07	1.6	5,139	\$495	0.27	5.8
_	\$257,537	2.2%	\$500,200	\$5,666	\$144	0.06	2.5	25,859	\$4 93	0.19	8.7
-	\$327,931	2.0%	\$158,214	\$6,559	\$220	0.07	3.4	7,510	S707	0.22	10.8
	\$574,269	0.8%	\$30,776	\$4,594	\$ 349	0.06	7.6	2,987	\$783	0.14	17.0
_	\$231,538	2.6%	\$444,991	\$6, 020	S114	0.05	.6.1	12,187	\$689	0.30	11.4
-	na [c]	12.7%	na	Цâ	\$ 161	na	na	na	na	na	na
-	\$600,009	12.7%	\$206,276	\$76,201	\$67	0.01	0.1	449	\$4 02	0.07	0.5
	\$977,677	12.7%	\$77,231	\$124,165	\$64	0.01	0.1	90	\$444	0.05	0.4
-	\$420,849	12.7%	\$445,274	\$53,448	\$ 67	0.02	0.1	1,438	\$387	0.09	0.7
	\$3,363,784	12.7%	\$43,574	\$427,201	\$74	0.00	0.0	18	\$408	0.01	0.1
	\$289,839	12.7%	\$109,656	\$36,810	261	0.02	0.2	394	\$463	0.16	1.3
	\$896,270	14.6%	\$9,683	\$130,855	\$20	0.00	0.0	3	\$435	0.05	0.3
0140 Personal cred. institutions	586,0664	18.1%	5439,043	5107,873	515	0.00	0.0	128	\$4 90	0.08	0.5
	•	%C.CI	5101, 500	5184,926	/55	0.00	0.0	219	5458	0.04	0.2
	5 011,270 5557 011	9/0/0	C14,1000	070'040	5 .54	0.01	0.1	1,057	5414	0.15	1.6
		0/.C.01	170,0046	000,004	176	0.00	0.0	9/9 22	5455 2000	80.0	0.8
		11.7%	\$10'7'S	+C0'7CE		0.0	0.0	70	9720	c0:0	0.4
		0/ 1.1 10 10/2	510,16 5775 73A	106 175	4+6 1 J	20.0	7.0	9	6446	61.0	0.1
	U	0/ 1-11 70/ 11	+C1'07/4	142,246	+1¢	00.0	0.0	607	1084	17.0	
-	\$3.241.956	12.7%	\$250 743	\$411.728	525	0.00	00	10	0404	60'D	7.0
6330 Fire, marine, & cashy ins.	\$1,049,008	12.7%	\$202,900	\$133,224	S4 2	0.00	0.0	5	2000	0.06	70 50
6350 Surety insurance	\$1,478,721	12.7%	\$38,311	\$187,798	\$38	0.00	0.0		\$584	0.04	0.1
-	\$272,718	12.7%	\$ 19,292	\$34,635	\$78	0.03	0.2	64	\$553	0.20	1.6
-	\$265,760	12.7%	5 73,207	\$33,751	\$ 34	0.01	0.1	141	\$523	0.20	51
_	\$469,706	12.7%	\$ 11,990	\$59,653	\$28	0.01	0.0	32	\$179	0.04	0.3
-	\$208,917	6.8%	\$1,594,937	\$14,206	\$27	0.01	0.2	7,411	\$4 09	0.20	2.9
	\$437,952	15.4%	\$6,147,986	\$67,445	\$119	0.03	0.2	21,631	\$500	0.11	0.7
	\$276,237	12.1%	\$3,597,325	\$33,425	\$58	0.02	0.2	13,824	\$455	0.16	1,4
	115,9918	12.1%	\$98,615	\$ 24, 141	865	0.05	0.4	666	\$404	0.20	1.7
	\$ 350,225	9.1%	\$525,289	\$31,870	\$130	0.04	0.4	3,086	\$ 692	0.20	2.2
	3769,686	17.5%	\$705,264	\$134,695	S4 6	0.01	0.0	455	\$535	0.07	0.4
6/20 investment offices	52, 142, 997	17.5%	\$257,267	\$375,024	\$24	0.00	0.0	32	\$ 502	0.02	0.1
	170,5056	%C'/ I	115,8000	C89'1/\$	341	10.0	0.1	688	\$470	0.11	0.7
7010 Uptol: and motils	2012/2010 2010 1010	0/C./I	01,18/,4/J	247,0014	456	0.00	0.0	6/6	5426	0.05	0.3
		9/0// 2007	140,000	100,216	2626 FOB	0.13	6.1.	065' 8	21185	0.47	6.3
		0/0/1	002,016	CI0,74	964	0.08	= :	407	2156	0.24	3.5
		0/0/1 /00/L	476'06¢	514,190	176	10.0	0.1	587	5457	0.23	3.2

		Ve	Very Small F	irms	and All \	All Very Sr Fort	Small Affecte	Small Affected Firms	(Thc	(Those with MSDs)* For very small affected firms (those with MSDe)))* rms (those with MS	2
SIC	Industry	Average Revenues for Very Small Firms (S)	Profits as a Percentage of Revenues	Profits (\$1,000s)	Average Profits per firm (S)	Annualized Costs per Firm	Annualized Costs as a Percent of Revenues	Annualized Costs as a Percent of Profits	Total Number of Affected Firms over 10 vears	Annualized Costs per Affected Very Small Firm	Annualized Costs as a Percent of Revenues	Annualized Costs as a Percent of Profite
The second se		7.5							010110100		NCVCIILLES	From s
7210	Laundry & garment srvices	\$115,139	3.8%	\$204,426	\$4,375	\$241	0.21	5.5	16,575	\$681	0.59	15.6
1220	Photo Studios, portrait	\$163,990	3.9%	\$53,621 \$253,521	5 6,396	\$ 63	0.04	1.0	1,339	\$ 394	0.24	6.2
7740	Barber shons	100,116	4.0%0	614 037	990,560	338	0.05		6,869	\$388	0.50	10.9
7250	Shoe repair	\$94.046 \$94.046	4.6%	58.830	240°08	\$100 \$40	CI.U	9.7 0.0	904 204	\$463	0.64	13.9
7260	Fun. service and crematories	\$346,624	7.9%	\$312,991	\$27.383	5124	0.04	50	2 484	007 6	77.0	8. t.
7290	Misc personal services.	\$101,738	4.6%	\$116,165	\$4,680	\$17	0.02	0.4	537	2790	0.78	1.2
7310	Advertising	\$328,643	3.8%	\$203,861	\$12,488	5 84	0.03	0.7	2,329	\$592	0.18	4.7
7320	Credit report & collection	\$ 190,234	7.0%	\$65,610	\$13,316	\$52	0.03	0.4	560	\$457	0.24	3.4
7340	Manual, reprod, steno., serv Services to huildings	3249,443 806 644	4.0%	5361, /41	511,474	\$72 \$72	0.03	0.6	4,282	\$531	0.21	4.6
7350	Misc. equipt. rental	\$319.788	9.2%	\$435,895	107 003	90¢	0.05	6.1 2	100,9	5429 111-1	0.44	12.0
7360	Pers. supply services	\$259,712	3.0%	\$134.401	162.72	542	0.0	5 0	117.6	11/5	77.0	2.4
7370	-	\$273,544	5.2%	\$1,005,842	\$14,224	\$28	0.01		3.539	555	02.0	3.0
7380		••	3.4%	\$514,432	\$ 7,300	\$ 40	0.02	0.6	10,487	\$271	0.13	3.7
7510	Auto rentals, no drivers	\$449,841	5.7%	\$125,281	\$25,641	\$176	0.04	0.7	1,200	S717	0.16	2.8
022/	Automobile parking	5282,968	4.8%	\$24,313 51 152 150	5 13,582	S114	0.04	0.8	286	\$717	0.25	5.3
7540	Automotive serv exc renair	\$145 597	5.9% 6.5%	001,001,16 006,130	58,913 CO 463	51/1	80.0	2.0	34,183	\$671	0.29	7.5
7620	Electrical repair shops	\$185,528	2.6%	\$78,622	\$4,824	\$206	01.0	0.4 1.4	4 478	2080	0.47	1.2
7630	Watch and jewelry repair	\$133,127	3.4%	\$7,219	\$4,526	\$132	0.10	2.9	378	\$556	0.42	12.3
7640	Reupholstery & fum. repair	\$125,164	3.4%	\$29,334	\$4,256	\$80	0.06	1.9	1,376	\$ 398	0.32	9.4
7810	Mise. repair snops Motion nicture production	\$210,042 \$440 712	5.9%	\$440,862 \$210,205	\$12,392 \$12,708	\$241 \$560	0.11	1.9	10,395	\$823	0.39	6.6
7820	Motion picture dist.	\$802,155	5.8%	\$50.340	\$46.525	366 \$366	0.02	9.0	1,763	\$667 5990	0.15	2.8
7830	Motion picture theaters	\$206,221	5.8%	\$25,178	\$11,961	\$530	0.26	4.4	1,167	2957	0.46	8.0
7840	Video tape rental	\$123,805	7.2%	\$120,891	\$8,914	\$257	0.21	2.9	6,646	\$524	0.42	5.9
016/	Dance studios & schools Prducre orch entertainere	\$95,808 \$451 773	4.1%	\$21,868 \$750.000	\$3,928 \$16,363	\$207	0.22	5.3	1,950	1653	0.62	15.0
7930	Bowling centers	\$118,745	4.2%	\$18,842	\$4.987	5137	0.02	C.D 7.¢	2,371	\$571 \$564	0.13	3.5
7940	Commercial sports	\$398,365	3.6%	\$58,354	\$14,341	\$121	0.03	0.8	954	5516 5516	0.0	3.6
7990	Misc. recreation services	\$179,978	4.2%	\$372,239	\$7,559	\$173	0.10	2.3	9,692	\$879	0.49	11.6
8070	Utilices of medical doctors	5375,838	6.3%	\$3,750,538	\$23,678	\$83	0.02	0.4	24,491	8239	0.14	2.3
8030	Osteonathic physicians	C112 0083	% C.11	C1C,00C,CC	211,105	4/4 273	0.03	0.2	15,010	\$535 \$102	0.19	1.7
8040	Other health practitioners	\$198,218	6.5%	\$1.025.567	\$12.884	S112	0.06	7.0	16 647	343/ 6539	CI.U 22.0	2.7
8050	Nursing & personal care fac.	\$186,764	4.3%	\$37,536	\$8,031	\$322	0.17	4.0	1 701	5000 888	0.47	4.2
8060	Hospitals	\$1,960,099	5.1%	\$24,192	\$99,965	\$165	0.01	0.2	54	\$735	0.04	0.7
8070	Med. & dental labs	\$227,997	7.9%	\$206,649	\$18,012	\$75	0.03	0.4	1,519	\$563	0.25	3.1
8080	Home hith care services	S178,999	3.5%	\$35,823	\$6,265	S 190	0.11	3.0	1,323	\$821	0.46	13.1
8110	l roal cervices	3241,340 C248 616	5 00%	04/,5C2&	326,548	\$134	0.06	0.5	2,631	\$486	0.20	1.8
8210	Elem. & secondary schools	\$174 855	%0°5	170'/ 66'16	124210 87366	970 166	10.0	0.9	9,243	S 601	0.24	4.8
8220	Colleges & universities	\$250,072	6.2%	\$15,706	\$15,504	\$35	0.0	0.2	040 65	\$10.05 \$608	0.43	6./ 0.5
8230	Libraries	\$76,904	5.9%	\$8,585	\$4,537	\$22	0.03	0.5	92	S454	0.59	10.0
8240	Vocational schools	\$176,678	5.9%	\$55,685	\$10,424	\$ 24	0.01	0.2	262	\$480	0.27	4.6

Average Averaues for Very Small Firms			i	For s	For all very small firms	irms	For	For very small affected firms (those with MSDs)	rms (those with MSI	Ds)
SIC Industry (S)	Profits as a Percentage of Revenues	Profits (51,000s)	Average Profits per firm (S)	Annualized Costs per Firm	Annualized Costs as a Percent of Revenues	Annualized Costs as a Percent of Profits	Total Number of Affected Firms over 10 years	Annualized Costs per Affected Very Smail Firm	Annualized Costs as a Percent of Revenues	Annualized Costs as a Percent of Profits
8290 Schools, n.e.c. \$161,333	5.0%	\$108,319	\$8,067	\$ 22	0.01	0.3	880	8331	0.21	4.1
Individual & fam. services	4.1%	\$127,896	\$4,594	\$150	0.13	3.3	8,322	\$504	0.45	11.0
Job train. & related serv.	2.5%	\$11,869	\$3,527	\$107	0.08	3.0	798	\$452	0.32	12.8
	3.8%	\$84,369	\$2,112	66\$	0.18	4.7	10,835	\$366	0.66	17.4
8360 Residential care \$\$90,977	2.6%	\$30,048	\$2,365	\$261	0.29	11.0	5,376	\$616	0.68	26.1
Social services, n.e.c.	3.4%	\$89,525	\$8,887	\$78	0.03	0.9	1,770	S444	0.17	5.0
8410 Museums & art galleries \$124,048	6.1%	\$27,687	\$7,567	\$72	0.06	0.9	109	\$437	0.35	5.8
Bot. & zoolog. gardens	6.1%	5 3,892	\$9,610	265	0.06	1.0	76	\$518	0.33	5.4
Business associations	3.3%	\$118,577	5 8,373	S 31	0.01	0.4	1,116	8 399	0.16	4.8
8620 Prof. organizations \$274,989	4.8%	\$ 82,233	\$13,199	\$26	0.01	0.2	408	\$397	0.14	3.0
Labor organizations	6.4%	\$208,586	\$12,075	S 21	0.01	0.2	1,072	\$335	0.18	2.8
Civic & social assoc.	3.4%	\$165,103	\$5,209	\$ 63	0.04	1.2	5,320	\$378	0.25	7.3
8650 Political organizations \$221,265	6.4%	\$35,162	\$14,161	\$27	0.01	0.2	316	\$213	010	2.1
Religious organizations	6.1%	\$1,594,072	\$11,092	\$13	0.01	0.1	4,244	\$435	0.36	3.9
Membership orgs., n.e.c.	6.4%	\$69,746	\$ 10,390	\$74	0.05	0.7	1,042	\$ 474	0.29	4.6
-	4.2%	\$626,839	\$9,679	\$ 42	0.02	0.4	5,884	S4 57	0.20	4.7
8720 Accntng, auditing, & bkeepin \$166,295	12.0%	\$1,552,730	\$19,955	\$4 5	0.03	0.2	7,513	\$ 463	0.28	2.3
8730 Research & testing services \$294,370	3.4%	\$128,680	\$ 10,009	\$82	0.03	0.8	1,900	\$553	0.19	5.5
8740 Management & pub relations \$256,909	6.2%	\$1,310,442	\$15,928	S 44	0.02	0.3	8,543	\$426	0.17	2.7
8990 Services, n.e.c. \$246,015	5.0%	\$185,496	\$12,301	\$153	0.06	1.2	5,099	\$ 452	0.18	3.7
Average \$537,098	4.9%		\$26,997	5183	0.06	1.80		S740	0.24	6.96
Total		\$69,586,551					896,908			

Table VIII-6 Estimated Economic Impact of the Proposed Ergonomics Standard on All

BILLING CODE 4510-26-C

firm" refers to firms with 1-19 employees.

• [9] •

"Very small firm" refers to firms with 1-19 employces. Excludes SIC 1391 (not in the scope of proposed standard) A profit rate of 3 part of 2 part of the resonance of SICs 910,920,970,8110, and 8990; a profit rate of 4 percent. A settimated for SICs 2280 (2310, and 520. Revenue data was wholly or partially suppressed by the Census Bureau for the 1-19 employee entity size category. Any projected economic impacts are therefore overestimated for these industries. Where estimated costs as a percent of profits would be in excess of 20 percent in those industries for which the Bureau suppressed the data, OSHA reported profit impacts as "na."

Federal Register/Vol. 64, No. 225/Tuesday, November 23, 1999/Proposed Rules

Based on these findings, OSHA convened a Small Business Regulatory Enforcement Fairness Act (SBREFA) Panel (the report of the Panel is in the docket of this rulemaking as Ex. 23) and an Initial Regulatory Flexibility Analysis, which is presented in the next section.

H. Initial Regulatory Flexibility Analysis

The Regulatory Flexibility Act, as amended in 1996, requires that an Initial Regulatory Flexibility Analysis (IRFA) contain the following elements:

 A description of the reasons why action by the Agency is being considered;

(2) A succinct statement of the objectives of, and legal basis for, the proposed rule;

(3) A description of and, where feasible, an estimate of the number of small entities to which the proposed rule will apply;

(4) A description of the projected reporting, recordkeeping and other compliance requirements of the proposed rule, including an estimate of the classes of small entities that will be subject to the requirements and the type of professional skills necessary for preparation of the report or record; and

(5) An identification, to the extent practicable, of all relevant Federal rules that may duplicate, overlap or conflict with the proposed rule.

In addition, a Regulatory Flexibility Analysis must contain a description of any significant alternatives to the proposed rule that accomplish the stated objectives of the applicable statute (in this case the OSH Act) and that minimize any significant economic impact of the proposed rule on small entities.⁵

1. Description of the Reasons for Agency Action

As discussed in detail in section H.2, below, OSHA has determined that it is appropriate to propose an ergonomics program standard to ensure that general industry employers whose employees have experienced an MSD covered by the standard are afforded the protection provided by the quick fix option or the full ergonomics program. Employers are required by the full program to perform a job hazard analysis of the job and to implement controls that are reasonably anticipated to eliminate or materially reduce the risk factors giving rise to the ergonomics injury or illness.

Musculoskeletal disorders have continued to occur in the workplace in large numbers: in 1996, 647,000 lost workday MSDs were reported by employers to the Bureau of Labor Statistics, and OSHA estimates that the number of non-lost workday MSDs (*i.e.*, restricted work MSDs and non-lost workday MSDs) occurring in the same year brings this total to about 1.8 million MSDs in that year.

OSHA establishes that workplace risk factors pose a significant risk of material impairment of health or functional capacity to workers in general industries in Sections VI and VII of this preamble, the Preliminary Risk Assessment and Significance of Risk sections, respectively. The OSH Act, as explained below, requires OSHA to act when the risk of harm posed to workers is significant and feasible means of reducing that risk exist. As demonstrated in Chapter III (Technological Feasibility) of the economic analysis, employers have many choices of controls available to address these risks. Further, because the standard allows employers to choose among several control approaches engineering, work practice, or administrative controls employers will have an even larger range of control choices. Thus, OSHA is considering regulatory action because workers in the industries covered by the rule are at significant risk of material health impairment and feasible methods of reducing this risk substantially are available.

2. Legal Basis and Objectives of the Proposed Rule

OSHA's authority to issue an ergonomics program standard derives from sections 2(b), 6(b)(5), 8(c)(1), and 8(g)(2) of the OSH Act. The objective of the proposed rule is to reduce the risk of occupational musculoskeletal disorders in exposed working populations through the use of an ergonomics program that includes management leadership and employee participation, hazard identification and reporting, job hazard control and analysis, training, MSD management, and program evaluation. Implementation of ergonomics programs incorporating these elements has been shown to substantially reduce the risk of MSDs among workers.

In developing the proposed standard, OSHA will be guided by eight principles: (1) The proposed standard should focus on operations where the risk of MSDs is the greatest and solutions are known; (2) it should maximize worker protection and cost-effectiveness; (3) it should include those program elements that best practices have shown to be effective; (4) it should be written in plain language; (5) it should recognize the unique needs of small businesses; (6) it should be performance-oriented and flexible; (7) it should recognize employers who already have effective ergonomics programs; and (8) it should include a tiered approach that does not require employers whose establishments do not have problem jobs to implement a full program.

OSHA standards must also be supported by substantial evidence in the record as a whole. OSHA has collected and analyzed thousands of scientific studies and articles on MSDs, successful interventions to control them, and ergonomic programs. Other government agencies have also found such programs to be effective. In August of 1997, for example, the Government Accounting Office (GAO) issued a report of its investigation of ergonomics programs. The GAO report, "Private Sector Ergonomics Programs Yield Results," is a detailed review of the ergonomics programs of five major corporations that shows that these companies have implemented programs that successfully address serious ergonomic problems (Ex. 26–5). A NIOSH publication entitled "Elements of Ergonomics Program" (1998) also identified the elements included in the program envisioned by the proposed standard as essential to program success (Ex. 26-2).

NIOSH (1997) also recently published a critical review of the large body of epidemiologic evidence on work-related MSDs and exposure to workplace risk factors. NIOSH identified more than 2,000 studies for this project and conducted a detailed review of over 600 of those studies (Ex. 26–1). NIOSH found that, for most combinations of MSDs and risk factors, the human evidence for causality was either sufficient or strong. NIOSH found the evidence convincing based on the strength of the associations, the lack of ambiguity in temporal relationships from projected studies, the consistency of the results of these studies, and these studies' use of adequate controls or adjustment for likely confounders. Similarly, a recent (1998) National Research Council (NRC) panel of 66 scientists considered the evidence for the work-relatedness of musculoskeletal

⁵The Regulatory Flexibility Act states that a Regulatory Flexibility Analysis need not contain all of the above elements *in toto* if these elements are presented elsewhere in the documentation and analysis of the rule. The Regulatory Flexibility Analysis should, however, summarize where these elements can be found elsewhere in the rulemaking record.

disorders. The most significant finding of the NRC report concerned the work-relatedness of MSDs: "there is a higher incidence of reported pain, injury, loss of work, and disability among individuals who are employed in occupations where there is a high level of exposure to physical loading than for those employed in occupations with lower levels of exposure." (Ex. 26–37)

3. Description of the Number of Small Entities

Determining the number of small entities falling within the scope of various provisions of the proposed standard at any given time is complicated, because all small entities in general industry are potentially affected by the rule in the sense that if a covered MSD occurs, the establishment will have at least to determine if the MSD is covered by the standard. (For the purpose of this economic analysis, a covered MSD is one that meets the criteria for an OSHA recordable injury or illness and additionally meets the screening criteria in section 1910.902.) The first step in the description of affected small entities for this IRFA is therefore to determine the number of small entities in general industry. However, in a typical year, most small entities will not in fact be within the scope of the standard, because only those small entities that have employees engaged in manual handling or manufacturing operations, or whose employee(s) experience a covered MSD, will be covered by the standard. Further, only establishments whose employee(s) experience a covered MSD will need to have a full program. Thus, to be within the scope of the standard, a small entity must have employees: (1) Engaged in manufacturing operations; (2) engaged in manual handling operations, or (3) who have experienced a covered MSD.

This analysis has been carried out in terms of small establishments rather than small entities. This was necessary because of the complexity of the probability calculation involving small entities owning multiple establishments. As a result, this economic analysis tends to overestimate the number of affected small entities, because some small establishments are owned by large entities. OSHA estimates that there are 5.8 million small establishments in general industry potentially affected by the rule. Of these, an estimated 1.45 million small establishment would be required by the proposed standard to maintain a basic ergonomics program at all times because they have employees engaged in manual handling or manufacturing operations. Over the course of 10 years, 1.5 million small establishments would need to initiate a full program at least once because an employee in the establishment had a covered MSD.

The proposed standard potentially covers an estimated 5.1 million very small entities (*i.e.*, those employing fewer than 20 employees). Of these, OSHA estimates that 1.27 million very small entities would be required to maintain a basic ergonomics program at all times. Over the course of 10 years, 1.1 million very small establishments would need to initiate a full program at least once because an employee in the establishment had a covered MSD.

4. Description of Proposed Reporting, Recordkeeping and Other Compliance Requirements

Compliance Requirements

There is widespread agreement that successful ergonomics programs include the following elements in some form:

- · Management leadership and employee participation
- Hazard information and reporting
- MSD management

- Job hazard analysis and control
- Training
- Program evaluation.

OSHA is proposing a tiered approach to program implementation in this standard. This would mean that general industry establishments with a somewhat lower probability of incurring a covered MSD (i.e., general industry establishments that do not engage in manual handling or manufacturing operations) would not be required to take action until an MSD has occurred. Moreover, further action would only be triggered if the MSD is determined by the employer to be one that is recordable under the OSHA recordkeeping standard, and, in addition, is determined by the employer to be a covered MSD. Establishments with a higher probability of incurring a covered MSD, *i.e.*, those whose employees engage in manufacturing operations or manual handling, would be required to implement a basic ergonomics program that emphasizes employer leadership and employee participation and hazard information and reporting, even in the absence of a covered MSD.

If no covered MSD occurs for three years in a job that has been controlled under the program required by the standard, the establishment is permitted by the proposed standard to drop back to the lesser program for that job (if the establishment had employees who were engaged in manufacturing or manual handling operations) or to a program consisting essentially only of maintaining the controls in the problem job and any associated employee training (if the establishment did not have employees engaged in manufacturing operations or manual handling).

The basic program includes those elements listed above that are appropriate to workplaces where covered MSDs and problem jobs have not yet been identified. The proposed standard includes the following elements in the basic program:

• Management leadership, including allocation of resources, information and training for responsible managers or supervisors, and assignment of program responsibilities;

• Establishment of an employee reporting system and protection against discrimination for employees participating in the program or reporting hazards;

• Providing employees with the information they need to recognize the signs and symptoms of MSDs and MSD hazards;

• Review of safety and health records the employer already keeps;

Employee participation in the basic program; and

• Determination of the recordability and then covered status of reported MSDs.

Once a covered MSD has been identified, a full ergonomics program is required. However, even the full program may not be necessary in some circumstances when an MSD is identified. For example, if the means of controlling a job are obvious and completely effective, such as eliminating the need for lifting by installing automated equipment, then a detailed job hazard analysis is unnecessary because the employer will be able to use the proposed standard's quick fix option.

Table VIII–7 shows the requirements of the rule, the circumstances that trigger these requirements, the hours or costs involved, and the level of expertise required. These are estimates made by OSHA and its ergonomics consultants, and they are based on experience in implementing such

programs in a variety of workplaces. To further ensure that OSHA's estimates reflect real experience in actual workplaces, OSHA reviewed its estimates of the costs of controlling jobs with an Expert Ergonomics Panel made up of ergonomists with experience in controlling jobs in general industry settings. These estimates have been significantly modified from the estimates provided to the SBREFA Panel in February 1999. The most significant modifications to the economic analysis in response to the recommendations of the SBREFA panel are:

• OSHA has added "familiarization" costs for all general industry employers to read and understand the proposed rule to determine whether it:

(1) Applies to their establishment, and

(2) Would allow their program to be grandfathered in.

• OSHA has significantly increased its estimates of the costs of the analysis necessary to identify appropriate controls for problem jobs;

• OSHA has added costs for employers to assess whether a given MSD is in fact a covered MSD;

• OSHA has increased its estimates both of the amount of time consultants would be needed and the cost of consultant services.

The following table (Table VIII–7) shows the assumption OSHA used to develop the costs estimates used in this Preliminary Economic Analysis.

Table VIII–7.—Assum	ptions Used To Develo	o Costs for Provisions	of the Proposed Rule

PROVISION	WHEN REQUIRED	HOURS OR COSTS INVOLVED	LEVEL OF STAFF OR EXPERTISE REQUIRED
Familiarization Costs to Re- view Standard to Determine Applicability to Establish- ment and Ability to Grand- father In (Cost to All Gen- eral Industry Firms)	Initially for all establishments in general industry	1 Hour	Manager
Cost to Investigate whether an MSD or Persistent Symptoms are Covered by the Standard (Cost to All General Industry Firms)	All establishments with manu- facturing or manual han- dling jobs; for other general industry establishments, only when an MSD occurs	0.25 hour of managerial time and 0.25 hour of employee time per recordable MSD	Manager who has received initial training
Cost to Implement Initial Pro- gram (designating respon- sible persons, providing re- sources, etc.) (Basic Pro- gram)	Establishments with basic programs: all with manual handling or manufacturing jobs; otherwise, only if MSD occurs	1 hour	Manager with initial training
Cost to Provide Managerial Training as Part of Manage- ment Leadership (Basic Program)	Establishments with basic programs: all with manual handling or manufacturing jobs; otherwise, only if MSD occurs	2 Hours	Manager
Cost to Set up Reporting Sys- tem (Basic Program)	Establishments with basic programs: all with manual handling or manufacturing jobs; otherwise, only if MSD occurs	1 hour	Manager with initial training
Cost to Provide Employee In- formation (Basic Program)	Establishments with basic programs: all with manual handling or manufacturing jobs; otherwise, only if MSD occurs	0.5 hour per employee plus 0.5 hour managerial time	Manager with initial training
Cost to Provide Managerial Training in Establishments with Full Program	If persistent symptoms or an MSD occurs in manufac- turing or manual handling establishments; otherwise, only where an MSD occurs	16 hours of managerial time	Manager with initial training

PROVISION	WHEN REQUIRED	HOURS OR COSTS INVOLVED	LEVEL OF STAFF OR EXPERTISE REQUIRED
Cost to Train Employees in Establishments with Full Programs	All establishments having problem jobs	1 hour of employee time per affected employee, 2 hours of managerial time per problem job to provide training; 25% of employers able to use quick fix option and do not need to conduct employee training	Manager with training re- quired for the full program
Cost of Job Hazard Analysis (Full Program)	All establishments with prob- lem jobs	1 hour of managerial time plus 1 hour employee time per problem job	Manager with full program training
Cost to Evaluate Job Controls (Full Program)	All establishments with prob- lem jobs	2–16 hours of employee and 2–32 hours managerial time, depending on prob- lem job; in 15% of cases, \$2,000 for consulting ergonomist's time is as- sumed to be required	In 85% of cases, manager with full program training; in 15% of cases, consult- ant ergonomist
Cost to Administer MSD Man- agement (Full Program)	All establishments with prob- lem jobs	1 hour of managerial time per MSD	Manager with full program training, health care professional, or ergonomist
Cost to Do Record-keeping (Full Program)	All establishments with an MSD or persistent symp- toms	0.25 hours of supervisory time per MSD	Supervisor
Cost to Conduct Program Evaluation (Full Program)	All establishments with full programs	4 hours of managerial time in the three years following occurrence of covered MSD. For 25% of problem jobs able to use quick fix option, no program evalua- tion is conducted	Manager with full program training
Cost To Implement Job Controls— Engineering, work practice, or adminis- trative controls	Job control costs: all estab- lishments with problem jobs	Costs per job intervention per affected employee vary by industry and occupational groups and are presented in detail in Chapter V of the Preliminary Economic Im- pact Analysis (affected em- ployees include the em- ployee incurring the cov- ered MSD and all other employees in the establish- ment with the same job)	Covered under costs cal- culated for evaluating and implementing controls (above)
Cost to Provide Work Restric- tion Protection	All establishments with prob- lem jobs	\$946 per MSD	Covered in costs for admin- istering MSD management, above

Table VIII–7.—Assumptions Used To Develop Costs for Provisions of the Proposed Rule—Continued

Benefits of the Proposed Standard

OSHA estimates that the proposed standard would, within 10 years, lower the current (1996) general industry rate of MSDs by 26 percent and produce direct cost savings of \$9.1 billion per year; direct cost savings are defined as the value of lost production, medical costs, administrative costs of insurance, and indirect costs to employers. Direct cost savings do not include any quantitative benefits for the pain and suffering of workers and their families, and thus do not represent a full measure of the economic benefits of the proposed standard.

OSHA's benefits estimates are based on the following key assumptions, data, and estimates:

• Estimates of MSD rates are based on the BLS data on MSD rates for lost workday MSDs, multiplied by the ratio of lost workday injuries to all injuries and illnesses in an industry to arrive at the total number of MSDs for an industry (see Industrial Profile, Chapter II, for a table showing MSD rates by industry);

• When a job is fixed, the MSD rate in that job is assumed to be reduced by 50% (the basis for this estimate is discussed in the Benefits chapter of this Preliminary Economic Analysis and in the Preliminary Risk Assessment section of the Preamble); and

• Establishments already having ergonomics programs are assumed already to have achieved a 50% reduction in their rates of MSDs.

Key Assumptions of the Preliminary Economic Analysis

OSHA's analysis of the benefits, costs and economic impacts of the proposed standard uses a variety of data and estimates from a number of sources. These data and estimates have been outlined in detail in the Industrial Profile, Costs of Compliance, and Benefit chapters of the Preliminary Economic Analysis (Chapters II, V, and IV, respectively). There are, however, certain issues for which data are lacking, and OSHA has had to make reasonable assumptions to bridge the data gaps in these cases. This section outlines certain key assumptions that OSHA has made, and solicits information and data that could be used to refine these assumptions.

1. BLS maintains data distinguishing MSDs from other types of occupational injuries and illnesses only for MSDs involving days away from work. This means that MSDs that involve restricted work (assignment of the injured worker to "light duty" work) or that involve time off only on the day of the injury are not counted by the BLS. Lacking any other information, OSHA has assumed that the ratio of all MSDs to MSDs with days away from work is the same for each industry as the ratio in that industry of total injuries and illnesses to all injuries and illnesses involving days away from work. The average value of this ratio is three, but the value varies greatly by industry. OSHA solicits information concerning the actual experience of employers with respect to the number of MSDs involving days away from work and the number of OSHA recordable MSDs that do not involve lost time.

2. OSHA does not have information concerning how many MSDs meet the proposed standard's test for covered MSDs (*i.e.*, the number of MSDs that would "pass" the screening criteria in section 1910.902) and thus would require the implementation of a full program. In the absence of such information, OSHA has assumed that all jobs that have already been controlled will not subsequently give rise to a covered MSD, while all jobs that have not been controlled will have covered MSDs that require the implementation of a full program. This assumption is discussed in detail in the Benefits chapter (Chapter IV), but it affects both the benefits and costs estimates for this proposed standard. OSHA welcomes any information concerning the frequency with which covered MSDs and non-covered MSDs occur, both in previously controlled and in uncontrolled jobs.

3. Lacking more detailed information, OSHA has assumed that MSD rates within an industry are determined by whether or not establishments have ergonomics programs. Many SERs were concerned that the proposed standard would result in significantly increased reporting of MSDs. OSHA examined this possibility by conducting a sensitivity analysis of the direct cost savings (benefits) and costs that would occur if the number of MSDs reported increased by 50 percent. OSHA found that, if the new MSDs reported had the same severity as those currently being covered by workers' compensation, the new reporting would increase the costs of the proposed standard to employers only by 24 percent but would increase the direct cost savings (benefits) associated with the proposed standard by 66 percent. This disproportion between the costs and benefits would be the case unless the new MSDs being reported were only 20% as severe as those being reported today. Further, based on the NCCI's estimate that employee-perpetrated fraud accounts for less than 2 percent of all workers' compensation fraud, and on the fact that the work restriction protection provision of the standard is triggered only when the employer—not the employee—makes the determination that WRP is necessary, OSHA does not believe that the proposed standard will encourage an increase in employee perpetrated fraud or that such fraud will affect the standard's costs or benefits.

Recordkeeping Requirements

Firms with fewer than 10 employees do not have to keep any records under this proposed standard. Firms that do not meet this condition must keep the following records:

- Employee reports and responses to those reports;
- Results of job hazard analyses;
- · Hazard control records;
- · Quick fix control records
- Evaluations of the program; and
- MSD management records.

5. Federal and State Rules That May Duplicate, Overlap or Conflict With the Proposed Rule

There are no existing Federal regulations requiring ergonomics programs of employers in general industry. OSHA published voluntary guidelines for ergonomics program management in meatpacking plants in 1990 to assist employers in that industry voluntarily to establish and maintain ergonomics programs. Only one state, California, currently has an ergonomics program standard in effect. The California program requirement is triggered by two or more MSDs of any type occurring in the same job. If OSHA were to adopt a similar approach, fewer full programs would be required than is the case with the proposed rule; however, the California rule requires a program if there are two MSDs of any kind, even if they do not meet OSHA's criteria for a covered MSD. (For a more detailed discussion of alternative triggers, see the last section of this chapter.) Several other States-Washington, Rhode Island, Minnesota, North Carolina-are currently developing enforceable ergonomics standards.

Currently, employers are required to correct some ergonomic hazards (i.e., those posing a risk of death or serious physical harm) under the General Duty Clause of the OSH Act. OSHA's draft safety and health program rule (once in effect) would provide a framework requiring employers to address those ergonomic hazards citable under the General Duty Clause. OSHA has reviewed the current drafts of both the safety and health program rule and the ergonomics program standard and found that the ergonomics program required by the ergonomics program rule is consistent with and could easily be made a part of a safety and health program set up to comply with the draft safety and health program rule (once in effect). Indeed, the ergonomics program standard could be viewed as augmenting the safety and health program rule in three ways: (1) By expanding the coverage of the safety and health program rule to cover ergonomic hazards not covered by the General Duty Clause, (2) by providing additional detail concerning how MSD hazards should be addressed, and (3)

by requiring MSD management, including work restriction protection, for workers experiencing job-related musculoskeletal disorders.

Small entity representatives (SERs) who participated in the SBREFA process expressed concern that the proposed ergonomics standard might present conflicts with the National Labor Relations Act (NLRA) and with the Americans with Disabilities Act (ADA) and other equal opportunity legislation. These possible conflicts are discussed in detail in the Preamble to the proposed rule, along with a discussion of the perception among some SERs that the proposed standard may provide incentives to violate these statutes, *e.g.*, by encouraging selective hiring.

6. Alternatives to the Proposed Standard

Regulatory Flexibility Elements Already Incorporated Into the Proposed Rule

OSHA's proposed rule already incorporates a variety of regulatory flexibility features. First, the proposed rule has many performance-oriented aspects and is designed to provide all firms with flexibility in meeting the rule's core requirements. For example, the core requirement for employee participation states only that employees must have ways to report problems, get responses, and be involved in developing, implementing, and evaluating the ergonomics program. Employers have great flexibility in how to establish such systems and ensure such participation. Some employers may use formal mechanisms, such as employee surveys and joint employee-management committees. Others may find it more effective simply to designate a person who can receive employee reports and discuss problems with affected employees. The choice is up to the employer.

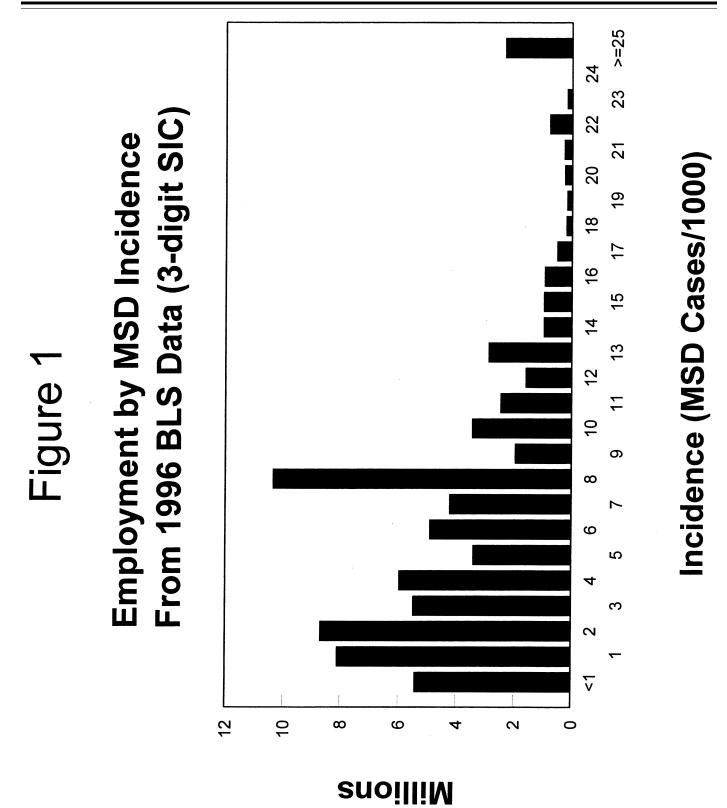
In addition to these general flexibility features, OSHA's proposed rule has been tailored to recognize the special problems potentially faced by employers with fewer than 10 employees in complying with the new rule. Although these employers cannot be exempted from the rule under the mandate of the OSH Act, the requirements for these employers have been reduced in some instances. For example, OSHA has tailored the proposed rule to very small employers by exempting them from all documentation requirements. However, the most important regulatory flexibility features incorporated into the proposed standard are those related to tiering and the use of triggers. Tiering refers to the two levels of ergonomics program embedded in the standard: a "basic" program with few requirements for establishments without covered MSDs, and a "full" program with additional requirements for establishments with such MSDs. Triggers, on the other hand, are events occurring in the workplace that require certain employer actions under the standard. These mechanisms are designed to address the range in risk encountered by employees potentially within the scope of the standard.

Figures 1 and 2 show the distribution and cumulative distributions of the general industry population by level of risk of incurring a lost-workday MSD. The average risk of incurring such an MSD for all general industry employees covered by the BLS statistics is 7.1 per thousand employees per year (using 1996 data). As the table shows, less than 20 percent of the population is subject to levels of risk more than twice this average. Almost all employees experience a risk that is greater than 1 per 1,000 per year. Thus, employees in general industry are almost universally subject to a significant annual risk of incurring a lost workday MSD; however, portions of the employee population are subject to unusually high risks. OSHA has preliminarily rejected the alternative of exempting some employers in general industry from the scope of the standard because significant risk exists for all employees in general industry and the Act does not envision the exemption of employers whose employees face such risks.

Recognizing the need to provide protection for employees subject to significant risk but wishing to minimize the burden associated with a full ergonomics program, OSHA has tried in the proposed rule to provide flexibility through a system of tiering and triggers, as discussed above. The proposed standard uses two types of triggers: (1) Whether a general industry employer has employees engaged in manufacturing operations or manual handling, and (2) whether or not an employee in a general industry facility has had a job-related MSD.

BILLING CODE 4510-26-P

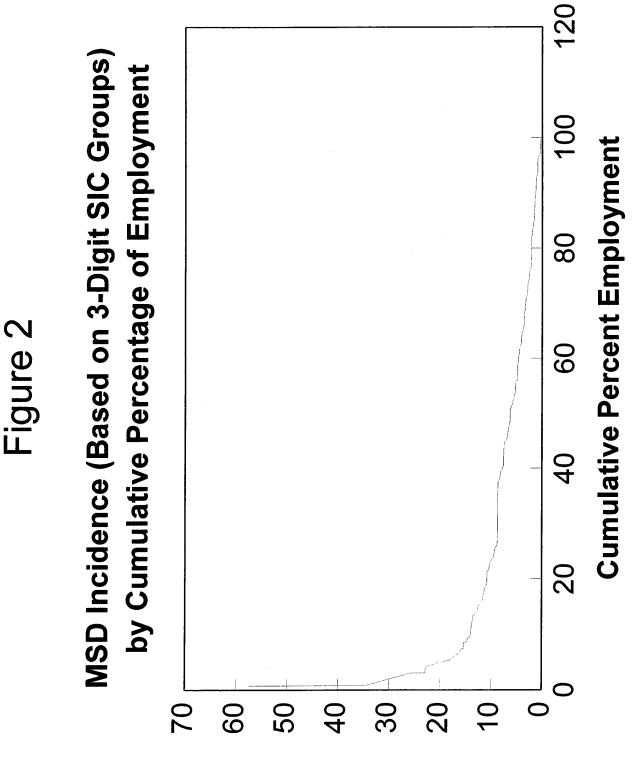
66040



Employment



Cases/1000 in Each 3-Digit SIC Group



Employers with employees engaged in manufacturing operations or manual handling are treated differently from other general industry employers because employees engaged in these activities account for 60 percent of all lost workday MSDs while accounting for only 28% of all employees in general industry. Firms with employees engaged in these two activities are required to set up a basic ergonomics program with management leadership, employee participation, and hazard identification and information even if no MSD has occurred at the facility. Approximately 25 percent of all general industry employers will need to set up a basic program for their employees engaged in manufacturing operations or manual handling as a result of this requirement. (The basic program need not be applied to other employees in the facility.) Other employers do not need to set up a basic program unless an MSD occurs. However, firms with employees engaged in manufacturing operations or manual handling are not required to have the full program elements of job hazard analysis and hazard control; training; MSD management; and program evaluation unless a covered MSD occurs. In other words, general industry employers who do not have any employees engaged in manufacturing operations or manual handling do not need to have any ergonomics program until a covered MSD occurs. Thus most program elements are only required in firms clearly demonstrated to have an MSD hazard, as evidenced by the fact that a covered MSD has occurred.

Approximately 75% percent of all employers will not need to respond to this standard in any way unless an MSD occurs in their facility. Even when an MSD occurs, the full program applies only to the injured employee (at his or her job) and to employees with the same job (with respect to physical work activities) as that of the employee who incurred the MSD. There is no need for the employer to set up a program for other employees (*i.e.*, those who are not in the problem job or a job judged to be the same as that job) in the facility.

The triggers used for additional program elements in the proposed standard are the presence of employees engaged in manufacturing or manual handling, and the presence of a covered MSD. A covered MSD is defined as one that meets the following criteria:

• It is, or would be, recordable on an OSHA 200 log;

• It occurred in a job where workplace conditions and physical work activities are reasonably likely to cause or contribute to the type of MSD reported; and

• The workplace conditions and physical work activities are a core element and/or make up a significant amount of the employee's worktime.

This multi-level trigger serves to eliminate many MSDs that may occur as a result of unusual activities on the job or that are not the result of routine exposure to risk factors of a kind known to cause or contribute to MSDs.

OSHA will respond to the need expressed by many small business stakeholders for guidance and outreach by providing extensive outreach materials when the rule is published in final form. For example, OSHA may develop one or more checklists that can be used to aid in determining if an MSD is covered and to aid in job analysis. OSHA solicits comments on the best ways to focus its outreach efforts and the best means for providing compliance assistance to small entities.

Presented below are a number of alternatives that OSHA has considered in developing the proposed standard. OSHA solicits comment on all of the alternatives discussed below.

Alternative 1: No Rule: Continue To Rely Only on Existing OSHA Programs and Policies. Some small entity stakeholders urged OSHA to continue to rely on outreach efforts to encourage employers to adopt ergonomics programs voluntarily, i.e., to continue to urge employers to voluntarily adopt the Agency's meatpacking guidelines, or a variant on these guidelines designed for all firms, rather than issuing a rule. OSHA has made the voluntary adoption of ergonomics programs a cornerstone of many of its injury prevention efforts for years. The Agency also has had regional ergonomics coordinators to provide technical assistance to OSHA area offices, consultation programs and state programs since 1987. OSHA issued the ergonomics program management guidelines for meatpacking plants in 1990 (Ex. 26-3). Since 1991, OSHA has also published a series of booklets designed to raise awareness and provide solutions to ergonomics problems. Since 1996, OSHA has had a formal four-pronged strategy for ergonomics, including outreach and education; research; and enforcement under the General Duty Clause, in addition to development of this proposed rule. As part of this strategy, starting in 1997, OSHA has held a series of national and regional "Best Practices" conferences on ergonomics. Such conferences have made a special effort to assure participation by small businesses. Starting in 1997, OSHA also has maintained an ergonomics page on its web site. This page provides access to OSHA publications on ergonomics, news about opportunities to participate in ergonomics conferences, and links to websites with ergonomics information.

Despite these efforts and the fact that many firms have found ergonomics programs cost-effective, only one-third of establishments surveyed by OSHA (OSHA survey, 1993) reported having done any risk analysis of ergonomic hazards in their workplaces. Even fewer have actually attempted to fix jobs that have ergonomic hazards. Firms that have begun to implement ergonomics programs cannot be distinguished by industry, SIC code, or other obvious factor from those that have not done so, *i.e.*, some firms have implemented such programs, while other firms that face similar musculoskeletal problems and belong to the same industry have not.

Although the Agency's efforts to encourage the voluntary adoption of ergonomics programs, backed by enforcement efforts involving the General Duty Clause (which have often led to corporate settlements), have resulted in thousands of employers and employees receiving the benefits of ergonomics programs, the majority of employers still have not adopted such programs. OSHA's experience also shows that outreach without enforcement is unlikely to be successful. The industries that have been most successful in adopting ergonomics programs and reducing MSDs-the automobile and meatpacking industries-both did so as a result of an OSHA strategy combining strong enforcement and outreach. At this stage, the additional incentive provided by a rule, in addition to targeted enforcement of the General Duty Clause and continued outreach, is needed if a majority of employers are to adopt ergonomics programs. OSHA will continue, and indeed plans to intensify, its outreach efforts in this area. Publication of a rule does not mean that OSHA is abandoning outreach, or choosing only to rely on this rule; instead, the Agency is adding a rule to all of its other efforts to encourage employers to adopt ergonomics programs. The ergonomics program rule thus supplements the Agency's other efforts and brings to bear the only major tool at the Agency's command that has not to date been employed in the effort to encourage employers to adopt these programs.

Some small entity stakeholders argued that because ergonomics programs are cost effective, there should be no need for regulation. Although OSHA agrees that ergonomics programs are cost effective for most small businesses, OSHA does not agree that cost effectiveness represents a sufficient motive for many small businesses to implement ergonomics programs. There are two major reasons for this.

First, many of the benefits of ergonomics programs do not accrue directly to smaller employers. Research has shown that workers' compensation costs do not, on the average, cover all income losses to injured workers, and do not attempt to account for their pain and suffering. Further, MSDs are significantly underreported to the workers' compensation system. One study found that the percent of medically diagnosed MSDs reported to the workers' compensation system ranged only from less than 1 percent to about 14 percent (Fine, Silverstein, Armstrong, Anderson and Sugano 1986 (Ex. 26-920)). An occupational safety and health professional participating in an ergonomics workshop sponsored by the Canadian Centre for Occupational Health and Safety (CCOHS) (1988) reported the same finding, stating that, "Many workers are afraid to report RSIs [repetitive strain injuries] * * *. Many seek private benefits and try to avoid any contact with workers' compensation because of the [bad] experience of other workers trying to get claims accepted." Another workshop participant was of the same opinion: "the vast majority of RSIs never reach the * * workers' compensation system at all. The costs [of these injuries] are in the medical system * * *." Other studies (Cannon, Bernacki, and Walter 1981 (Ex. 26-1212); Silverstein, Stetson, Keyserling, and Fine (1994) provide plant-specific evidence of this tendency (Ex. 26-28). For an analysis of the underreporting and underfiling issue as it relates to occupational injuries and illnesses generally and to MSDs in particular, see Section VII of the preamble, Significance of Risk.

The social burden of adverse health effects is also shared by taxpayer-supported programs such as welfare, social security disability payments, and Medicare. Employers therefore have less incentive to avoid such losses than they would if they were directly liable for, or even aware of, all such claims. This combination of problems not reported to employers and the transfer of risk to others is another reason why the market fails to internalize the social costs of occupationally related injuries and illnesses such as musculoskeletal disorders. If workers do not recognize a risk as work-related or do not report the problem to employers, it will not be adequately addressed by employers.

In addition, smaller employers typically are not experience-rated, so that they do not directly pay a significant share of the costs of workers' compensation claims. This is particularly true of smaller firms with fewer hazards. Economic analysis principles suggest that regulations should consider costs and benefits to all parties, not just to employers. When a substantial portion of all benefits go to parties other than employers, employers cannot be counted on to implement ergonomics programs to the extent that such programs are cost beneficial.

Second, small businesses typically take the very understandable approach of not fixing what isn't perceived to be broken. Because ergonomic injuries and illnesses are relatively rare events in small firms, and are paid for in part by workers' compensation insurance, many small employers, especially in lower hazard industries, often neglect ergonomic problems. This does not mean that ergonomics programs are not cost effective. Aggregate statistics show that small firms have a significant number of MSDs, and studies show that these MSDs can be reduced by ergonomics programs. However, because MSDs are rare events for an individual small employer, the need for ergonomics programs may not come to the attention of busy small business employers as often as is the case for larger employers. As a result, ergonomics programs are less likely to be adopted by employers with few employees. (See discussion below.) This is unfortunate, because ergonomics programs are one of the best ways to lower workers' compensation costs for small businesses over the long run.

The threat of higher workers' compensation premiums and the presence of a substantial number of ergonomics injuries and illnesses do provide economic incentives for larger firms, because these firms are aware of and internalize a larger proportion of the true costs of the job-related injuries incurred by their workers. Thus larger firms can be expected to have done more about musculoskeletal hazards than smaller firms. Results from OSHA's ergonomics survey (OSHA survey, 1993) bear out this theoretical proposition: they show that only 28 percent of firms with fewer than 20 employees have analyzed their jobs for risk factors, while fully 80 percent of establishments with 250 or more employees, *i.e.*, the largest firms and those most likely to self-insure, have done so. The same pattern holds for following through on these job analyses: 76 percent of the largest establishments have implemented at least some engineering controls to reduce risk factors, while only 23 percent of firms with fewer than 20 employees have done so. These data suggest that, where adequate awareness and economic incentives are present, firms find it in their interest to address the risk factors responsible for musculoskeletal disorders.

Alternatives 2 and 3: Tiering Approaches

Alternative 2: Eliminate the Basic Program Requirement for Employers in Manufacturing or Manual Handling. The advantages of a basic program are that it assures that MSDs will be reported as soon as they occur and that a system is in place to address problems as they occur. Many stakeholders who have initiated a basic program have found that having a reporting system, conducting some basic hazard identification, and providing information on MSDs to employees increases the number of reported MSDs and thus the number of cases where early intervention is possible. OSHA has been unable to demonstrate that a 'reporting blip'' in fact follows increased awareness of MSDs. OSHA's survey of employers with ergonomics programs (1993) would suggest that this is not the case. Even in the absence of a full ergonomics program, the early and complete reporting of MSDs can actually serve to lower the costs of MSDs because early reporting means that simple corrective action may take care of the problem and avoid extensive lost work time. Many employers and insurers feel that awareness and MSD management alone can significantly reduce the costs of MSDs. The proposed standard's requirements for a basic program for employers with employees in manufacturing or manual handling operations result in costs of \$36 million per year for all businesses. Eliminating the basic program in manufacturing and manual handling, as this alternative would require, would lead to fewer reported MSDs and to a greater likelihood that MSDs will not receive attention until they become very expensive in terms of lost time and the costs of medical care. On the other hand, dropping the basic program requirement would eliminate the need for any program in facilities that have no covered MSDs.

Alternative 3: Extend the Basic Program Requirement to All of General Industry. Because OSHA believes that having a basic program is of value to all employers whose employees are at risk of experiencing MSDs, OSHA considered extending the basic program to all employers in general industry. Because many general industry employers whose employees do not engage in manual handling or manufacturing operations generally have lower rates of injuries and illnesses, in addition to lower rates of MSDs, many of these general industry employers are not required even to maintain an injury and illness log under OSHA's recordkeeping requirements. However, employers who are not required to maintain an OSHA 200 Log or to have a basic program would be forced to rely primarily on workers' compensation claims for information about ergonomics hazards in their workplaces, and such claims have been shown to be an inadequate source of such information. Based on one study in the state of Wisconsin (NAS 1987), workers' compensation claims represented only 70% of all OSHA reportable injuries (Ex. 28–4). In the absence of a basic program with a formal reporting system, this means that 30 percent of MSDs might go unreported and uninvestigated. Extending the basic program to employers in all of general industry would result in additional initial costs of \$318 million and in significant additions to the number of MSDs reported and corrected, as well as providing employees additional protection by encouraging reporting before MSDs become workers' compensation claims. The proposed standard does not extend the basic program requirement to general industry because the Agency is committed to targeting the standard to those facilities that have been shown to have the greatest MSD hazards.

Alternatives 4 through 8: Use Different Triggers

General Discussion. One of the key features of the proposed standard is that a full program is only triggered by a covered MSD, and then only for employees with the same job as the employee who incurred the MSD. OSHA found that the average job had three persons per job and that the average uncontrolled job has an MSD rate of 5 percent per year. Under the proposed trigger, it would be 5 years before 50% of all of the uncontrolled jobs covered by the scope of the standard are controlled, and 15 years before 90% of such jobs are controlled. Some stakeholders were concerned that this trigger was insufficiently proactive, and, as a result, OSHA examined alternatives that would result in more rapid efforts to control currently uncontrolled jobs. Alternative 4 reflects a more proactive trigger, *i.e.*, that the signs and symptoms of MSDs be used as a trigger, and Alternative 5 is similarly proactive, because it would require a job hazard analysis of all jobs, without regard to whether MSDs have occurred to employees in them.

Other stakeholders were concerned that reliance on a trigger of one covered MSD would impose major expenses on employers to investigate and even control jobs that do not need controls, either because the job has already been controlled or because the MSD is one that has little or nothing to do with the kinds of risk factors a full ergonomics program can address. The OSHA proposal recognizes this potential problem by allowing, in section 1910.902, employers to rule out OSHA-recordable MSDs that are not related to the physical work activities and conditions in the job or do not constitute a core element or significant portion of the job. In the typical controlled job, where the average MSD rate is 2.5 percent per year, 50% of firms will incur an MSD within 9 years, and thus will have to determine if the MSD is one that will trigger a full program. Nevertheless, OSHA investigated the consequences of the use of alterative triggers involving more than one covered MSD. Alternative 6 is such an alternative: it would require a full program only

when an establishment has had two covered MSDs; Alternative 7 also reflects a more stringent trigger and would require a full program only when two MSDs have occurred in the same job within one year; Alternative 8 would require a full program only when two MSDs have occurred within two years in the same job; Alternative 9 would require a full program only when two MSDs have occurred within three years in the same job; and Alternative 10 would require a full program only when an MSD involving days away from work occurs. The analysis of alternatives 6 through 10 assumes that work restriction protection would continue to be triggered by a single MSD of any kind.

Alternative 4: Use Signs and Symptoms to Trigger the Program. OSHA's proposed standard uses the occurrence of a covered MSD to trigger the full ergonomics program. The use of this trigger is particularly advantageous to smaller firms, because the smaller the firm, the less likely it is to incur an MSD and thus to need a full program. The typical firm with 1 to 20 employees, for example, will need to initiate a full program only once every ten years. The majority of very small firms, those, for example, with only two or three employees, will go 10 years without ever having to initiate a full program. However, because use of this trigger also means that corrective measures will not be implemented for years even in some high risk jobs, OSHA considered other, more proactive triggers. If a more proactive trigger such as the signs or symptoms of MSDs were used to trigger the full program, the number of MSDs reported would increase by 2 to 7 times, and a substantially larger number of employers would be required to implement a formal reporting system.

Alternative 5: Use the Results of Job Hazard Analysis to Trigger the Program. OSHA also considered requiring employers to implement job hazard analyses for all jobs in their establishments and to implement a full program if the analysis identified any high risk jobs. OSHA has not proposed this approach because it would require substantial effort by all employers, even those whose employees do not have a high probability of incurring an MSD or have not yet incurred an MSD. In addition, such an approach would increase the first-year costs of the ergonomics program standard by a factor of at least 10.

Alternative 6: Use a Trigger of Two MSDs per Establishment. The SBREFA Panel recommended that OSHA consider as an alternative trigger the occurrence of two MSDs at an establishment in a one year period, rather than the proposed trigger of one MSD in a job. To analyze this alternative trigger, OSHA assumed that the two MSDs would be covered MSDs, as they are under the proposed standard. The chief advantage of the alternative two-MSD trigger is that it would eliminate the need for the employer to investigate the first MSD to occur in an establishment. This alternative trigger would therefore have little effect on larger firms. Indeed, the typical establishment with more than 100 employees and typical rates of MSDs for either controlled or uncontrolled jobs can expect to have two MSDs every year and would thus, under the two-MSD trigger, need a full program. Indeed, if two MSDs in an establishment trigger a full program for the entire establishment, larger establishments would permanently need to have a full program for all employees. For smaller establishments, however, this alternative would greatly extend the time necessary to ensure that uncontrolled jobs are controlled. For a five-employee establishment, the requirement of a two MSD per establishment trigger would mean that it would be 30 years before 50% of such establishments would have controlled any jobs. During this time period, over 3.5 potentially controllable MSDs would have occurred in each such establishment.

Alternative 7: Use a Trigger of Two Covered MSDs in the Same Job Within One Year. To limit the number of situations in which employers would have to establish a full program when a full program might not be needed, many stakeholders expressed interest in alternatives involving more than one MSD. The SBREFA Panel also recommended that OSHA examine such alternatives. This section examines the alternative of using a trigger of two covered MSDs in the same job within one year.

If this trigger were adopted, it would be 95 years before 50% of all typical uncontrolled jobs (where "typical" is defined as a job with a 5% MSD rate and three persons in the job) were controlled, and 325 years before 90% of such jobs were controlled. In this typical situation, use of this trigger would mean that more than 14 preventable MSDs would occur in an uncontrolled job before a full program to control that job would be required. For situations in which there is only one employee holding a job, a full program would almost never be triggered under this alternative. On the other hand, in the typical controlled job (MSD rate of 2.5%, 3 persons per job), 50% of firms would incur 2 MSDs in a year only once every 400 years, at which time they would have to determine if the two MSDs were covered. Thus use of this alternative trigger would ensure that employers would only rarely have to address MSD problems occurring in controlled jobs; however, this alternative achieves this by allowing many preventable MSDs to occur in uncontrolled jobs.

Under this alternative, economic costs would decline to \$0.85 billion per year, while costs to employers would decline to \$1.85 billion per year. Significantly fewer employers would need to control jobs or initiate full programs; however, the costs of WRP (the proposed rule's Work Restriction Protection provision) would be higher because the standard would prevent significantly fewer MSDs but many workers would continue to need time off to recuperate. This alternative would reduce the number of establishments subject to full programs, but would do nothing to mitigate the effect of a full program on those employers required to have a full program. Thus the economic impact on affected facilities would be virtually unchanged. Direct cost savings (benefits) would decline to \$2.18 billion per year under this alternative.

This alternative also would not significantly decrease employers' costs for determining the covered status of MSDs or for recordkeeping because, for this alternative to work, employers would need to keep records of all MSDs, and the records would need to contain sufficient investigative information for employers to determine, when a second MSD occurred, what control approach to adopt to address the risk factors present in the jobs giving rise to both MSDs.

Alternative 8: Use a Trigger of Two MSDs within Two Years in the Same Job. Both the SBREFA Panel and OSHA stakeholders recommended that OSHA evaluate an alternative trigger of two covered MSDs in the same job occurring within a two year period. If this trigger were adopted, it would be 35 years before 50% of typical (where "typical" is defined as a 5% MSD rate and three persons in the job) uncontrolled jobs were controlled, and 100 years before 90% of such jobs were controlled. In this typical situation, use of this trigger would mean that more than four MSDs would occur in an uncontrolled job before the employer would be required to implement a full program. On the other hand, in the typical controlled job (MSD rate of 2.5%, 3 persons per job), 50% of firms would incur 2 MSDs within two years only once in 130 years (and thus would have to determine whether the second MSD triggers a full program only once in the same period). Thus this alternative would mean that employers would only rarely have to investigate problems in controlled jobs, but it would do so by allowing many preventable MSDs to occur in uncontrolled jobs.

Under this alternative, economic costs would decline to \$1.40 billion per year, while costs to employers would decline to \$2.33 billion per year. Very few employers would need to control jobs or initiate full programs; however, the costs of WRP would be higher because the standard would prevent very few MSDs but many workers would still need time off to recuperate. This alternative would reduce the number of establishments subject to full programs, but would do nothing to mitigate the effect of a full program on those employers required to have such a program. Direct cost savings (benefits) would decline to \$4.24 billion per year under this alternative.

In OSHA's view, this alternative would also not significantly decrease an employer's costs for investigating MSDs or for recordkeeping. For this alternative to work, employers would need to keep records of all MSDs, and the records would need to contain sufficient investigative information for the employer to determine, if a second MSD occurred, what kinds of controls would be appropriate to address the risk factors associated with the two MSDs.

Alternative 9: Use a Trigger of Two MSDs within Three Years in the Same Job. OSHA also analyzed a trigger alternative of 2 MSDs in three years in the same job. If this trigger were adopted, it would be 10 years before 50% of typical uncontrolled jobs (where "typical" is defined as a 5% MSD rate and three persons in the job) were controlled, and 30 years before 90% of such jobs were controlled. Use of this trigger would thus mean that more than four MSDs would occur in an uncontrolled job before a full program to control that job would be required. On the other hand, in the typical controlled job (MSD rate of 2.5%, 3 persons per job), 50% of firms would incur 2 MSDs within two years only once in 80 years (and would then have to determine if the MSD is covered.) Thus this alternative would also ensure that employers would rarely have to investigate problems in controlled jobs, but the alternative achieves this by allowing many preventable MSDs to occur in uncontrolled jobs.

Under this alternative, economic costs would decline to \$1.70 billion per year, while costs to employers would decline to \$2.61 billion per year. Significantly fewer employers would need to control jobs or initiate full programs under this alternative; however, the costs of WRP would be higher because the standard would prevent significantly fewer MSDs but many workers would still need time off to recuperate. This alternative would thus reduce the number of establishments subject to full programs, but would do nothing to mitigate the effect of a full program on those employers required to have a full program. Direct cost savings (benefits) would decline to \$5.05 billion per year under this alternative.

Alternative 10: Use a Trigger of One Lost Workday MSD. The SBREFA Panel urged OSHA to consider an alternative trigger of one lost workday MSD, *i.e.*, one MSD involving days away from work. This alternative would have the effect of reducing the probability of triggering a full program by approximately 66 percent. If this trigger were adopted, it would be 14 years before 50% of typical uncontrolled jobs (where "typical" is defined as a 5% MSD rate and three persons in the job) were controlled, and 50 years before 90% of such jobs were controlled. On the other hand, in the typical controlled job (MSD rate of 2.5%, 3 persons per job), 50% of firms would incur 2 MSDs within two years only once in 30 years (and thus have to determine if the MSD would trigger a full program). Thus this alternative would also ensure that employers would rarely have to investigate problems in controlled jobs, but the alternative would achieve this by allowing many preventable MSDs to occur in uncontrolled jobs.

Under this alternative, economic costs would decline to \$1.64 billion per year, while costs to employers would decline to \$2.49 billion per year. This alternative would reduce the number of establishments subject to full programs, but would do nothing to mitigate the effect of a full program on those employers required to have a full program. Direct cost savings (benefits) would decline to \$5.24 billion per year under this alternative.

Alternative 11: Use a Trigger of One Lost Workday MSD or 2 MSDs. This alternative would provide two triggers. An employer would have to fix a job and/or implement a full program if *either* of two conditions occurred: (1) There was a lost workday MSD; or (2) There were two MSDs in that job. This alternative would remove an incentive that employers might have with the single lost workday MSD trigger, *i.e.*, to urge employee to be on restricted duty rather than away from the workplace to avoid the lost workday that would trigger the standard's job hazard analysis and control requirements. This approach would somewhat increase both the costs and direct cost savings as compared to alternative 10.

OSHA's Preliminary Conclusions With Respect to Alternative Triggers

OSHA has examined a number of alternative triggers, including triggers that are more and less proactive than the trigger included in the proposed standard. OSHA believes that the choice of trigger it has made in the proposalreliance on the occurrence of a single covered MSD in a job to trigger the full program for that job and all jobs in the establishments that are the same with respect to physical work activities-represents a reasonable compromise between the need to protect workers from MSDs, on the one hand, and the need, on the other, to target the standard to situations where the risk is greatest. OSHA believes that use of a trigger involving more than one MSD or a single lost workday MSD would inevitably mean that many workers will be injured, i.e., that many preventable MSDs will occur before action is taken. OSHA also believes that the provisions of the proposed standard that are designed to ensure that only covered (and thus job-related) MSDs trigger the full program are sufficient to ensure that full programs will not be required except where they are needed. OSHA solicits comment both on triggers and the use of more than one MSD as a trigger.

Alternatives 12,13, 14, and 15: Alternatives Related to Work Restriction Protection

General Discussion. Many stakeholders objected to the work restriction protection (WRP) provisions (called medical removal protection, or MRP in the draft standard reviewed by the SBREFA Panel) of the proposed standard. The SBREFA Panel recommended that OSHA re-examine the need for WRP and explore possible alternatives to WRP. In order to do this, it is first necessary to understand that OSHA believes WRP is necessary because, absent WRP, the proposed standard provides employers and employees with significant incentives to avoid recognizing and reporting workplace MSDs. First, employees may be reluctant to report MSDs if reporting them could cause the employee to suffer financial loss. In the hearing on OSHA's arsenic standard, for example, OSHA heard testimony to the effect that fully 42% of employees had chosen not to participate in a medical surveillance program that would potentially cause them to lose money or risk their jobs, and the rulemaking records in several other OSHA health standards (e.g., lead, cadmium) also support the need for MRP on the ground that it is needed if employees are to participate fully in medical programs. Two aspects of the proposed standard are especially relevant in this connection: first, the prompt reporting of MSDs is important because MSDs reported early are less likely to lead to long-term disability. One study (see Section VIII. D.) found that the severity of MSDs could be reduced by 75 percent or more through early reporting alone. Second, the proposed standard is designed specifically so that, if no covered MSD is reported, the employer need not implement the full program. Thus, employers covered by the standard have significant new incentives to discourage the reporting of MSDs and, absent WRP, employees have a significant incentive not to report them. Three examples, which are discussed separately below, highlight the range of employee disincentives to reporting and employer policies that could be invoked in the absence of WRP: (1) MSDs involving lost worktime and not covered by workers' compensation; (2) MSDs involving lost worktime that are covered by workers' compensation; (3) and assignment to light duty ("restricted work") involving no lost worktime.

MSD Not Covered by Workers' Compensation. There are two common reasons why a particular work-related MSDs may not be covered by workers' compensation: first, the length of the worker's absence from work may be shorter than the workers' compensation waiting period for that state. States have waiting periods of from one to seven days before the indemnity portion of workers' compensation comes into effect. This means that an employee who reports an MSD could be out of work for one to seven days without receiving pay for this period. The likelihood of receiving no pay during this interval is particularly important for employees in the 50% of small firms that provide their employees with no sick leave (BLS 1995). Thus employees in this situation clearly have an incentive to avoid reporting an MSD, particularly when, under the proposed standard, the employer or health care professional could recommend that the employee stay home for a few days to recuperate. In addition, in the absence of WRP, employers could greatly increase the disincentive for employees to report MSDs by instituting a policy requiring any employee who reports an MSD to take from one to 5 days off from work. Such a policy would, in many cases, cost the employer nothing, and might even seem like a good way of avoiding the worsening of the MSD. However, such a policy would also ensure that employees would be extremely reluctant to report MSDs. There are also situations where many types of work-related MSDs, e.g., rotator cuff tendinitis in Virginia, are not covered by workers' compensation no matter how long the absence from work. In this case, the employee could lose his or her job and all pay and benefits for an unlimited duration as a result of the MSD. Since an employee can never be certain that an MSD will be covered by workers' compensation (some employers routinely question all workers' compensation claims related to MSDs), this possibility is likely to be in the employee's mind whenever he or she reports an MSD.

MSD Covered by Workers' Compensation. When an MSD is covered by workers' compensation, the potential disincentives to underreporting are smaller. For example,

many States retrospectively pay indemnity for the waiting period once the claim is accepted and the waiting period is exceeded. However, workers' compensation does not address either tangible or intangible benefits other than salary. As a result, a worker out on workers' compensation could lose both tangible benefits (such as health insurance for himself/herself and his/her family) and intangible benefits, such as seniority and even the right to return to the job when able. These potential losses represent a serious threat to the income and job security of an employee and are therefore likely to lead to a reluctance to report.

Worker with MSD Placed on Restricted Work. When a worker is placed on restricted work within the employer's establishment, workers' compensation temporary disability payments do not come into play. In this situation, the chief disincentive to reporting is the possibility that the employer will cut pay because the available restricted work job involves lower pay, or that the employer will cut tangible or intangible benefits, such as seniority rights.

Nevertheless, to respond to the recommendation of the SBREFA Panel, OSHA examined a number of alternatives to the proposed work restriction protection provisions, which are discussed in detail below. For comparison, it should be noted that OSHA's proposed WRP provision has annualized costs of \$875 million per year. Twenty-four percent of these costs are associated with lost worktime that does not exceed the waiting limit for workers' compensation; 18 percent is associated with supplementing workers' compensation payments with additional pay and benefits; and 58 percent is associated with covered MSDs that would not be covered as workers' compensation claims at all. Alternatives 12 through 14 assume that a worker would receive 90 percent of take-home pay and full benefits when away from work.

Alternative 12: Do Not Require Work Restriction Protection. Work restriction protection accounts for approximately 22% of the costs of the rule to employers, or about \$875 million per year. All of these costs to employers could be saved by eliminating the WRP provision from the proposed rule. This approach would, however, provide employees with disincentives to report in any situation where either the employee's medical situation or the employer's policies would require the injured employee to spend time away from work. This approach would essentially enable the least conscientious employers to avoid the intent of the standard almost completely by adopting policies designed to discourage reporting; even employees of employers who do not intend to be punitive toward employees reporting MSDs would be somewhat discouraged from reporting because they would fear the economic loss potentially associated with reporting.

Relatively few of the SERs favored removing the WRP provision completely; many, if not most, of the objections to WRP focused on those situations where an employee would be paid for being absent from work, rather than on workers on restricted work or the loss of intangible benefits after the employee returns to work. In response, OSHA has revised the WRP provision in the proposal to differentiate somewhat between those injured workers who are out of work entirely and those who are on restricted work.

Alternative 13: Require Worker Restriction Protection for Only Three or Seven Days. Limiting WRP to 3 days with full pay and benefits would address the problem that the workers' compensation system in many States does not cover short term absences. This approach would reduce the costs of WRP by 76 percent, to \$210 million per year. However, this approach would still leave workers in some States subject to losses even for cases otherwise eligible for workers' compensation because some States have waiting periods that are longer than three days. More importantly, this alternative would provide injured employees with no pay beyond three days if the MSD turned out not to be covered by workers' compensation. Since whether an MSD is covered by workers' compensation cannot be known in advance, adoption of this alternative would, OSHA believes, have a chilling effect on MSD reporting.

Increasing the coverage to seven days would assure that workers eligible for workers' compensation would be covered in all states. This approach would have costs of \$320 million per year.

Alternative 14: Do Not Start WRP Until the Worker Has Been Absent Three Days. This alternative would be designed to avoid requiring the employer to cover the expenses of an injured employee who would not be eligible for workers' compensation (because of the waiting period) by providing that the first three days of absence with an MSD would not be covered by WRP. This alternative would reduce the costs of WRP by 24 percent, to \$667 million per year. However, this alternative would do nothing to deter employers from setting up policies requiring, for example, that any employee reporting an MSD take three days off without pay; such policies would, needless to say, have a chilling effect on reporting. This alternative would also mean that minor MSDs, *i.e.*, those requiring a day or two away from work, could result in loss of pay for the worker. As a result, this alternative would have the perverse effect of encouraging employees to wait until an MSD is serious enough to warrant more than three days away from work before reporting the MSD.

Alternative 15: Limit WRP to 3 Months. This alternative would be designed to limit the employer's costs of WRP by limiting the length of time that WRP is in effect. It would lower the costs to employers of WRP by 24 percent, to \$668 million per year. OSHA is concerned that this alternative will have a chilling effect on the reporting of MSDs that could be serious enough to lead to longer term disabilities.

Alternative 16: Provide WRP at the Level of 100% of Take Home Pay. This alternative would ensure that the worker suffers no economic loss as a result of reporting an MSD. This alternative would increase the costs to employers of WRP by 36%, to \$1.2 billion per year. This 36% increase in costs to employers represents a transfer in costs to employers from employees, who now bear these economic losses themselves.

Alternatives 17, 18, 19, and 20: Different Scope Provisions

OSHA has considered, and asked stakeholders to consider, four alternative scopes for the proposed standard:

(1) Apply it to manufacturing operations only;

(2) Apply it to manufacturing operations and manual handling;

(3) Take the approach reflected by the proposed standard, *i.e.*, provide coverage of all general industry jobs in which a covered MSD occurs; and

(4) Exempt low hazard firms.

The first two approaches listed above—applying the standard only to manufacturing operations, or only to these operations and manual handling—would have the effect of exempting most industries with somewhat lower, but still significantly high, rates of MSDs from coverage by the proposed standard. OSHA welcomes suggestions about other approaches to the scope of the standard that would reduce the burden on industries with somewhat lower rates of MSDs while still protecting employees from the significant risk of incurring an MSD. Each of these alternative scope provisions is discussed below.

Alternative 17: Cover Manufacturing Operations Only. A proposed standard covering manufacturing operations only would apply to 377,000 establishments and capture 30 percent of all lost workday MSDs. Such an approach would address one of the most concentrated areas of MSD risk. Manufacturing operations involve less than 10% of all establishments in general industry and fewer than 15% of all employees, but they account for almost one-third of all reported MSDs. This approach was strongly opposed by many stakeholders, who pointed out that many very high risk jobs and industries would not be covered by the proposed standard if this alternative were adopted.

Alternative 18: Cover Manufacturing and Manual Handling Operations Only. A standard covering manufacturing operations and manual handling only would cover 1.59 million establishments and capture 60 percent of all MSDs. This approach would expand coverage beyond manufacturing, particularly to the high risk transportation and health care sectors, while still maintaining a sharp focus on a limited number of establishments and employees within general industry. However, this approach would leave a large number of employees at significant risk of incurring debilitating injuries. For example, this approach would not cover carpal tunnel syndrome and tendinitis in airline ticket agents, telephone sales personnel or video display terminal personnel. Many stakeholders objected to this approach, and some stakeholders pointed out that it would not be appropriate to require a program when certain employees in an establishment incurred an MSD while other employees in the same facility would not receive the benefits of a program no matter how many MSDs they incurred.

Alternative 19: Exempt Small Businesses in General Industry. This option is not one that the OSH Act permits OSHA to consider; the Act requires the Agency to protect employees exposed to significant risk to the extent feasible. OSHA's data indicate that there is a significant risk of jobrelated MSDs even in very small general industry firms. As a result, although OSHA can and is seeking ways to mitigate the standard's impact on small firms, exempting small firms from the standard would leave their employees at significant risk when there are feasible ways of mitigating that risk. OSHA may, however, consider delaying the compliance date or otherwise modifying certain provisions for very small firms. OSHA requests comment on this alternative and on other ways of reducing the costs and impacts of the standard that would protect employees at these firms from the significant risk they face of incurring work-related MSDs.

Alternative 20: Exempt Low Hazard Firms. OSHA believes that the approach taken in the proposed standard of requiring a full program only when MSDs occur or persistent symptoms and supporting information are present will have the effect in practice of exempting most low hazard small firms from the coverage of the standard. However, it is possible under the proposed standard for a large firm with very low rates of MSDs still to be required to have a program. OSHA believes that coverage of such firms is appropriate, because even low hazard firms may have a few high hazard jobs that merit attention. OSHA welcomes comments on approaches that would exempt some operations from the standard's coverage based on a well-supported demonstration that employees in those firms are not at significant risk of incurring a MSD.

Alterative 21: Phased Implementation. The SBREFA Panel recommended that OSHA consider the possibility of phasing in implementation of the proposed standard. OSHA has adopted a phased implementation approach in the proposed rule that allows periods of from one to three years after the effective date of the rule for the implementation of various program elements. For example, establishments are permitted three years to implement permanent engineering controls. In addition, reliance on the one MSD trigger ensures that problem jobs are addressed gradually over time; a more proactive approach would be likely to require all problem jobs to be addressed immediately. These features of the proposed rule combine to ensure that small establishments will only be required to address problem jobs gradually. OSHA therefore believes that the proposed rule is fully responsive to this Panel recommendation.

Alternative 22: Adopt a Safety and Health Program Rule to Cover Ergonomics. OSHA is currently considering proposing a safety and health program rule that would require all establishments in general industry to set up safety and health programs to address hazards covered by existing OSHA standards and the General Duty Clause of the Act. Because there is currently no OSHA ergonomics standard or any other standard addressing work-related MSDs, the safety and health program rule would only address those MSDs that are presently covered by the General Duty Clause. In addition, because the safety and health program rule covers safety and health hazards of all kinds, the provisions it contains are necessarily general. Given that MSDs constitute one-third of all lost workday injuries and illnesses, OSHA feels that employers need more specific direction on how to address MSDs than would be provided through the general safety and health program rule.

In addition, OSHA's experience with the Maine 200 program, which encouraged firms with high numbers of injuries and illnesses to establish safety and health programs, has shown that the establishment of such programs does not necessarily ensure that MSDs will be adequately addressed. Although some firms incorporated ergonomics into their safety and health programs, many firms in the Maine 200 program established programs designed to address traditional safety concerns, but failed to address ergonomics problems at all. OSHA believes that an ergonomics program standard is essential if all general industry firms are to begin to address their ergonomics problems.

6. Responses to the SBREFA Panel Report

Because OSHA anticipated that this proposed standard would cause significant impacts on a substantial number of small entities, the Agency convened a SBREFA Panel as required by that Act. Table VIII–8 lists the recommendations of the SBREFA Panel and indicates how OSHA has responded to these recommendations.

Table VIII–8.—Summary of SBREFA Panel Recommendations and OSHA Responses

SBREFA PANEL RECOMMENDS THAT:	OSHA's RESPONSE
OSHA review its cost estimates in light of these comments, with specific attention to those comments that offered alternative cost and hour estimates or expla- nations of why the commenters believed the costs to be underestimated and to those areas of the program highlighted by the SERs and the Panel as major cost issues (training, consulting costs, medical removal protection, job hazard analysis, job control). This review, with a presentation of the estimates provided by the SERs, should be included as part of a revised IRFA.	OSHA has commented on the SERs' cost estimates in detail in the Cost Chapter (Chapter V) of this economic analysis. OSHA has since reviewed its costs and has obtained expert review of the Agency's estimated costs. In several cases, the costs now shown in the analysis, such as those for job control and consultants, have been revised upward.
A similar presentation [to that for costs] of the assumptions underlying benefits es- timates be included.	OSHA has added a discussion to the IRFA providing a schematic outline of the assumptions underlying the bene- fits analysis.
OSHA discuss the sources and bases of these assumptions, significant alternative assumptions, and the reasons OSHA selected the proposed assumptions.	OSHA has added this discussion to the IRFA.
OSHA reexamine its estimates of the average number of persons in similar jobs (see below for specific recommendation to modify the term "similar job"), and how this estimate may impact overall costs.	OSHA has revised both the proposed standard and its approach to meas- uring the number of jobs affected when an MSD occurs. OSHA has also changed the term to "same jobs" for clarity.
OSHA examine its cost estimates to be sure that it has adequately accounted for the burden on firms who do not have an MSD and are not required to have a basic program. This examination should include an examination of the costs of determining whether an MSD is work-related.	OSHA has added costs to its estimated costs of compliance to reflect that even establishments that do not fall within the scope of the standard will incur costs to familiarize themselves with the standard and determine that they are not covered.
OSHA consider whether the Agency's analysis may have underestimated the need for help from outside consultants and that OSHA examine the necessity for, and cost and availability of, the services of ergonomic consultants.	OSHA has reviewed its estimates of the need for consultants and special ex- pertise, and has revised upward both its estimate of the time required for employers to select necessary job controls, the percentage of time con- sultants will be needed, and the costs associated with consultant services.
OSHA consider the extent to which small firms can pass along any price increases to consumers or might experience feasibility problems if such costs could not be passed along.	This issue is addressed in the economic impact section of the Preliminary Economic Analysis (Chapter VII).
OSHA assess the SERs' statements [concerning selective hiring] as part of its analysis, consider how to mitigate any potential that may exist for expanding such selective hiring incentives or creating new ones, and solicit comment on these issues.	This issue is addressed in the Preamble to the proposed standard (in Section XI) and has been raised as an issue for comment.

Table VIII-8.—Summary of SBREFA Panel Recommendations and OSHA Responses—Continued

SBREFA PANEL RECOMMENDS THAT:	OSHA's RESPONSE
OSHA assess these data [on increases in the number of injuries and illnesses as a result of programs] as part of its analysis. In addition, OSHA provide additional data to support its arguments about the costs and cost-savings implications of these programs and specifically address any potential effects of medical removal protection in encouraging workers to remain off work.	OSHA has reviewed the responses em- ployers made to the Agency's ergonomics survey, and found that even in the first year of a program, firms typically have fewer rather than more MSDs. As discussed in the ben- efits section of the economic analysis (Chapter IV), OSHA estimates that the work restriction protection provision (formerly the medical removal protec- tion provision) will help to counter the disincentives to employees to report MSDs early.
OSHA conduct the analysis at a level of detail that does not mask the relevant economic differences among industries through aggregation.	OSHA has revised its analysis to con- duct the analysis at the three rather than the two digit SIC Code level of detail.
OSHA review whether small businesses would need consultants for other elements of the program, whether they may be necessary in a greater percentage of cases, and to what degree these factors would alter cost estimates.	As discussed in the cost analysis, OSHA has reviewed whether consultants would be needed for other elements of the program and found that consult- ants will not be needed, given the ma- terials available on how to set up a program.
OSHA evaluate the usefulness of checklists for these purposes. In the event OSHA develops checklists for its own enforcement personnel, it should make these checklists available to the public.	This issue is discussed in the Preamble and is raised as an issue for comment.
OSHA should either consider alternative approaches to this issue [the trigger cri- teria for a full program] or clarify these criteria.	Both the Preamble to the proposed standard and the IRFA provide discussions of alternative trigger provisions.
OSHA clarify that employers may, if they wish, rely on a physician's opinion in making a work-relatedness determination, and that OSHA would bear the burden of proof if it disagreed with such an opinion.	This issue is discussed in the Preamble.
OSHA clarify and consider alternatives to this trigger [known hazards] (these are discussed in the Alternatives Section at the end of this report), and that OSHA assure that any provision it adopts would not create disincentives to the proactive identification of ergonomic hazards.	OSHA has deleted the "known hazards" provision and is instead relying on a persistent-symptoms-plus-supporting information trigger in manufacturing and manual handling jobs.
OSHA seek ways to clarify, explain, and provide examples of these terms [key terms used in the reg text].	The Preamble to the proposed standard provides additional definitions and examples of the key terms used in the regulatory text.
OSHA clarify the idea of similar jobs and use a more precise term, such as "simi- lar work activities," in light of SER comments that all or a portion of employees sometimes engage in all or a portion of the work activities in the establishment. In addition, OSHA provide in the regulatory document examples of which similar work activities would or would not be covered by the standard.	The concept of "similar" jobs has been deleted from the proposed rule and been replaced with "same" jobs, which are defined in terms of the same work activities.
OSHA clarify that the draft proposed rule only requires the employer to control hazards to the extent feasible for that firm, using the normal OSH Act definition of feasibility (<i>i.e.</i> , "Is it capable of being done"), discuss in the preamble the factors that go into that determination, and seek ways to include such explanatory information in the preamble, outreach, and compliance assistance materials.	The technological feasibility chapter of the economic analysis discusses this issue, as does the Job Hazard Anal- ysis and Control section of the pre- amble.

SBREFA PANEL RECOMMENDS THAT:	OSHA's RESPONSE
Definitions of personal protective equipment and engineering controls be added to the proposed standard, with ergonomic examples that help to explain how they differ.	Definitions of these terms, with examples, have been added to the regulatory text.
OSHA discuss the issue of adequate control and provide examples. In addition, OSHA clarify the meaning of the proposed rule so that employers will have a better idea of when they have done enough to comply with the standard. Exam- ples should be added to the preamble to further clarify this point.	Examples of adequate control have been provided in the technological feasibility section of the economic analysis and are discussed in the Preamble as well. In addition, the regulatory text now in- cludes a step-by-step incremental abatement process.
The proposed standard be modified to clarify the requirement for program evalua- tions. Such modifications should reflect the flexibility of employers to use non- quantitative measures, quantitative measures, or a combination of these to evaluate their ergonomics programs.	This issue has been clarified in the regulatory text and the Preamble.
If MRP is included in the proposed rule, OSHA explain in the preamble how the proposed provision interacts with state workers' compensation laws and why OSHA believes the rule's MRP provision is not in conflict with Section 4(b)(4) of the OSH Act, and solicit comment on this issue.	OSHA has an extensive discussion of Work Restriction Protection in the Pre- amble, including a discussion of the relationship between WRP and work- ers' compensation.
OSHA draft the proposed rule to achieve these objectives [of EEO laws, the ADA and ADEA].	These issues are discussed in the Pre- amble to the proposed standard.
OSHA address how the ergonomics program accommodates the requirements of the ADA. Also, OSHA seek to minimize any unintended consequences of the rule that might undermine the protections afforded under the ADA, as well as the ADEA.	This issue is addressed in the Preamble to the proposed standard.
OSHA draft the proposed rule to achieve these objectives [of the NLRA] and dis- cuss and give examples of employee participation mechanisms that would allow employers to be in full compliance with both the NLRA and the proposed rule.	OSHA has added this material to the Preamble.
OSHA ensure that the two rules [the ergonomics proposal and the safety and health program proposal] are developed in a way that allows an employer's ergonomics program to be an integral part of that employer's general safety and health program and to avoid duplicative requirements or recordkeeping (for ex- ample, by making clear that an ergonomics program can be part of an effective safety and health program). In addition, the economic analyses supporting the two rules be compatible and not double count either costs or benefits. In addi- tion, that OSHA ensure consistency between relevant definitions in their upcom- ing revision of the recordkeeping rule and the proposed ergonomics standard.	OSHA is developing the two rules so they will be compatible. Because this rule precedes the safety and health program rule, the benefits and costs for this rule have not considered pos- sible overlaps with the safety and health program rule. OSHA has en- sured consistency between the defini- tions of "MSD" and "recordable" in this proposed ergonomics rule and the recordkeeping rule.
OSHA further explain its non-regulatory guidance efforts to date, the basis for its belief that a significant risk remains, and why it believes a proposed rule is now appropriate to reduce that risk. The Panel recommends that OSHA solicit comments on the need for a rule and on the effectiveness of non-regulatory approaches.	Discussions of these topics are included in the Preamble and in the IRFA.
OSHA discuss whether a safety and health program rule would adequately ad- dress MSDs, thereby eliminating the need for a separate ergonomics rule.	A discussion of this topic has been in- cluded in the IRFA.
OSHA explain why it does not wish to delay this proposed regulatory action until that time [when the second NAS study is completed], and consider any available results of the NAS study that are in the record of the final rule.	This topic is discussed in the Preamble to the proposed standard.
OSHA consider phased implementation, allowing additional time for small employ- ers and/or employers in particular industries where feasibility may be a concern.	A discussion of phased implementation has been included in the Preamble to the proposed rule and in the discus- sion of alternatives in the IRFA.

Table VIII-8.—Summary of SBREFA Panel Recommendations and OSHA Responses—Continued

Table VIII–8.—Summary of SBREFA Panel Recommendations and OSHA Responses—Continued

SBREFA PANEL RECOMMENDS THAT:	OSHA's RESPONSE
In addition to OSHA's proposed trigger of one work-related MSD, where regular work activities expose the employee to hazards likely to cause or contribute to that MSD, OSHA analyze and consider a variety of alternative triggers, paying special attention to:	A discussion of trigger alternatives has been added to the IRFA.
 A trigger using multiple work-related MSDs over a time frame that might exceed one year; and Staged implementation of program elements based on multiple work-related MSDs. In addition, the Panel recommends that OSHA look at other types of triggers, including lost workday MSDs, MSD rates, numbers of MSDs or MSD rates for different sizes of firms and different periods of time, as well as the use of a checklist to determine the presence of a hazard. OSHA consider this issue [the known hazard provision] and ensure that any provision it adopts would avoid disincentives to identify hazards. In addition, OSHA consider not including this provision in the proposed rule. 	OSHA had deleted the provision about known hazards.
The proposed rule clearly indicate which manual handling and other operations are included in the proposed rule and which are excluded from it.	The regulatory text and definitions sec- tion clearly delineate which operations are included and which are excluded, and the Preamble also clarifies this issue.
OSHA continue to analyze and solicit comments on the alternatives of limiting the proposed standard to manufacturing only, and to manufacturing and manual handling only.	The preamble and the IRFA continue to solicit comment on these issues, and the IRFA considers these alternatives.
 OSHA pay particular attention to the following issues related to MRP (now called WRP): Determine whether the evidence indicates that MRP or other provisions are necessary to achieve the goal of prompt and complete reporting of MSDs. The Panel realizes that, as with any other decision, OSHA's final determination of whether MRP is necessary must be based on substantial evidence in the standard's record considered as a whole. In addition, recommend that OSHA solicit comment on the alternative of excluding MRP from the rule; If MRP or another provision is necessary, examine whether the purposes of MRP could be met with a more limited form of MRP, such as a shorter time limit for MRP coverage, a smaller percentage of income replacement, or recognition of a feasibility limitation on MRP at the firm level, such as that used in OSHA's Methylene Chloride standard; Assess whether alternatives other than MRP would be as effective in achieving the goals of prompt and complete reporting, such as alternatives that may not involve payments to employees; and Examine whether MRP should be phased in over a period of time. Some SERs also expressed concern that, as currently drafted, OSHA's regulatory language could be interpreted as providing injured employees on MRP with more take-home pay than they would have had before the injury. The Panel recommends that, if a form of MRP is included in the proposed rule, OSHA make it clear that MRP will not result in higher take-home income for removed employees than they would otherwise have received. 	OSHA has modified the provision to re- quire a lower percentage of take-home pay for workers absent from work. These issues are discussed in detail both in the Preamble and in the IRFA.

References

Bernard, B., Fine, L., eds. [Bernard et al, 1997]. *Musculoskeletal Disorders and Workplace Factors*. Cincinnati, OH: U.S. Department of Health and Human Services, Public Health Service, Centers for Disease Control, National Institute for Occupational Safety and Health. DHHS (NIOSH) Publication #97–141. Ex. 26–1

Bureau of Labor Statistics. [BLS, 1996]. Unpublished data from the 1996 BLS Survey of Occupational Injuries and Illnesses. Bureau of Labor Statistics. Ex. 26–1413

Bureau of the Census [DOC, 1996]. U.S. Department of Commerce, CD–ROM issued November 1996. Ex. 28–6

Bureau of the Census [DOC, 1998]. U.S. Department of Commerce, *County Business Patterns*, 1996. Ex. 28–2

Cannon LJ, Bernacki EJ, Walter SD [1981]. Personal and occupational factors associated with carpal tunnel syndrome. J Occup Med 23(4):255–258. Ex. 26–1212

Cohen, A.L., Gjessing, C.C., Fine, L.J., Bernard, B.P., McGlothlin, J.D. [Cohen, et al,1997]. *Elements of Ergonomics Programs A Primer Based on Workplace Evaluations of Musculoskeletal Disorders*. Cincinnati, OH: U.S. Department of Health and Human Services, Public Health Service, Centers for Disease Control and Prevention, National Institute for Occupational Safety and Health. DHHS(NIOSH) Publication No. 97–117. Ex. 26–2 Eastern Research Group. [ERG, 1999]. Description of Cost Estimates of Ergonomic Controls Under Draft OSHA Ergonomics Standard Lexington, MA. 1999. Ex. 28–7

Fine, L.J., Silverstein, B.A., Armstrong, T.J., Anderson, C.A., Sugano, D.S. [Fine, et al, 1986]. *Detection of cumulative trauma disorders of upper extremities in the workplace*. Journal of Occupational Medicine, 28(8): 674–678. Ex. 26–920

General Accounting Office [GAO, 1997]. Worker Protection: Private Sector Ergonomics Programs Yield Positive Results. GAO/ HEHS-97-163. Ex. 26-5

Hanrahan, Lawrence P. [Hanrahan, 1987]. "Apppendix E: A Comparison of the BLS Annual Survey to Workers" Compensation for Wisconsin in 1984 and 1985", *Counting Injuries and Illnesses in the Workplace: Proposals for a Better System*, National Academy Press, 1987. Ex. 28–4

Mendeloff, J. [Mendeloff, 1996]. A Preliminary Evaluation of the "Top 200" Program in Maine. Pittsburgh, PA.: U.S. Department of Labor, Occupational Safety and Health Administration, Office of Statistics. Ex. 28–8

National Research Council [NRC,1999]. Work-Related Musculoskeletal Disorders: Report, Workshop Summary, and Workshop Papers. Washington, DC: National Academy Press. Ex. 26–37

Occupational Safety and Health Administration [OSHA, 1990]. Ergonomics Program Management Guidelines for Meatpacking Plants. U.S. Department of Labor, Occupational Safety and Health Administration. OSHA Publication #3123. Ex. 26–3

Occupational Safety and Health Administration. [OSHA, 1999]. Preliminary Economic Analysis and Regulatory Flexibility Analysis. Occupational Safety and Health Administration. Ex. 28–1

Oxenburgh, M. [Oxenburgh, 1991]. Increasing Productivity and Profit through Health & Safety. CCH International. Ex. 26–1041

Robert Morris Associates [RMA, 1996]. Annual Statement Studies 1996. Robert Morris Associates. Philadelphia, PA 1996

Silverstein, B.A., Stetson, D.A., Keyserling, W.M., Fine, L.J. [Silverstein, et al, 1997]. *Work-related musculoskeletal disorders: comparison of data sources for surveillance*. American Journal of Industrial Medicine, 31:600–608. Ex. 26–28

Small Business Regulatory Enforcement Fairness Act (SBREFA) Panel Report [April 1999]. Small Business Advocacy Review Panel on the Occupational Safety and Health Administration's Draft Proposed Ergonomics Program Rule. Ex. 23

U.S. Small Business Administration [SBA, 1996]. *Table of Size Standards.* Ex. 28–3

IX. Unfunded Mandates

OSHA reviewed the proposed ergonomics program standard in accordance with the Unfunded Mandates Reform Act of 1995 (UMRA) (2 U.S.C. 1501 *et seq.*) and Executive Order 12875. As discussed above in the Summary of the Preliminary Economic Analysis (Section VIII of the preamble), OSHA estimates that compliance with the proposed ergonomics program standard will require the expenditure of approximately \$4.2 billion dollars each year by employers in the private sector. Therefore, the proposed ergonomics program standard establishes a federal private sector mandate and is a significant regulatory action, within the meaning of Section 202 of UMRA (2 U.S.C. 1532). OSHA has included this statement to address the anticipated effects of the proposed ergonomics program standard pursuant to Section 202.

OSHA standards do not apply to state and local governments, except in states that have voluntarily elected to adopt an OSHA State Plan. Consequently, the proposed ergonomics program standard does not meet the definition of a "Federal intergovernmental mandate" (Section 421(5) of UMRA (2 U.S.C. 658(5)). In addition, the Agency has preliminarily concluded, based on review of the rulemaking record to date, that few, if any, of the affected employers are state, local and tribal governments. In sum, the proposed ergonomics program standard does not impose unfunded mandates on state, local and tribal governments.

The anticipated benefits and costs of this proposed standard are addressed in the Summary of the Preliminary Economic Analysis (Section VIII of this preamble), above, and in the Preliminary Economic Analysis (Ex. 28–1). In addition, pursuant to Section 205 of the UMRA (2 U.S.C. 1535), having considered a reasonable number of alternatives as outlined in this Preamble and in the economic analysis (Ex. 28–1), the Agency has preliminarily concluded that the proposed standard is the most costeffective alternative for implementation of OSHA's statutory objective of reducing significant risk to the extent feasible. This is discussed at length in the economic analysis (Ex. 28– 1) and in the Summary and Explanation (Section IV of this preamble) for the various provisions of the proposed ergonomics program standard.

X. Environmental Impact

OSHA has reviewed its proposed ergonomics standard in accordance with the National Environmental Policy Act (NEPA) (42 USC 4321 *et seq.*), the regulations of the Council on Environmental Quality (40 CFR Part 1500), and DOL's procedures (29 Part 11).

The proposed ergonomics standard will require businesses to correct those jobs that contribute to musculoskeletal disorders (MSDs) by modifying the conditions in which the work is performed. In investigating the regulatory impacts of the proposal, OSHA has identified a large number of possible forms of job modifications. The types of job modifications include work station modification, redesign of tools, job rotation, full or partial automation of tasks, and other changes.

Ergonomics is the science of fitting jobs to people. Job modifications typically result in greater productive efficiencies without the ongoing need for additional resources or increased discharge of pollutants. Frequently, process redesign results in improved quality control, resulting in fewer wasted materials. More broadly, reducing MSDs will reduce the need for medical care resources. For these reasons, OSHA has determined that these job modifications will not generate a significant impact on the external environment.

The proposed ergonomics standard would also require employers to develop ergonomic programs that train workers to recognize and avoid unhealthy work positions, provide for the management of MSDs, and perform analyses of the ergonomic characteristics of jobs. None of these programmatic activities would generate a significant environmental impact.

As a result of this review, OSHA has preliminarily concluded that no significant environmental impacts would result from this proposed rulemaking.

XI. Additional Statutory Issues

This chapter addresses additional issues OSHA has considered in developing this proposed rule. OSHA sets forth preliminary conclusions on each issue. The agency invites public comment on these issues.

A. Occupational hazard—Does OSHA have the authority to regulate MSD hazards, as occupational hazards that cause or contribute to occupational injuries?

OSHA's authority to set standards is limited to ameliorating "conditions that exist in the workplace."

66054

Industrial Union Dep't, AFL-CIO v. American Petroleum Inst. et al. (Benzene), 448 U.S. 607, 642 (1980). Before OSHA can promulgate a standard, the Agency must make a "threshold finding that a place of employment is unsafe." Id. (emphasis added). See also Atlas Roofing Co. v. OSHRC, 430 U.S. 442, 445 (1977) ("The [OSH] Act created a new statutory duty to avoid maintaining unsafe or unhealthy working conditions." (emphasis added)).

Some stakeholders have suggested that because MSDs can result from outside activities as well as from work conditions, OSHA lacks authority to protect workers from occupational exposures that can contribute to MSDs. This suggestion is contrary to precedent and common sense and is antithetical to the purpose of the Act to provide safe and healthy working conditions for every man and woman in the nation.

Many, if not most, of the adverse health conditions OSHA seeks to prevent can be caused by non-work as well as work activities. For example, many health standards, such as the asbestos standard, are designed to protect employees from lung and other cancers.

The courts have made clear that OSHA has authority to regulate workplace conditions that create a significant risk of an impairment, even if such impairments can also be caused by non-work activities. This authority was upheld by the en banc Court of Appeals for the Fourth Circuit in *Forging Industry Assn.* v. *Secretary of Labor,* 773 F.2d 1436,1442 (4th Cir. 1985) (Noise).

That case dealt with a challenge to the Hearing Conservation Amendment to OSHA's Occupational Noise standard. That amendment establishes certain requirements that must be met to reduce the incidence of and/or prevent hearing impairment due to occupational noise exposure. Before issuing the amendment, OSHA found that 10–15% of workers exposed to noise levels below the previous permissible exposure limit (PEL) would suffer material hearing impairment. Id. at 1443. OSHA based this finding on a "panoply of scientific reports and studies," including studies done by the National Institute for Occupational Safety and Health (NIOSH) and the Environmental Protection Agency (EPA). Id. OSHA also found that those employees who had suffered a hearing decrement of 10 decibels in either ear faced a greater risk from continued exposure to high levels of workplace noise than workers whose hearing was unimpaired. Id. OSHA's Hearing Conservation Amendment provided hearing-endangered workers with protection in the workplace in order to decrease the risk of hearing impairment. Id.

The Forging Industry Association (FIA) argued that "because hearing loss may be sustained as a result of activities which take place outside the workplace-such as listening to loud music, age, or engaging in certain recreational activities—OSHA acted beyond its statutory authority by regulating non-occupational conditions or causes." Noise, 773 F.2d at 1442. The court found "no merit'' in FIA's argument. Id. The court ruled that OSHA properly relied on "the extensive and thorough research of several scientific institutions in defining the problems related to industrially-caused hearing loss and designing its proposal." Id. at 1443. The court also stressed that OSHA excluded non-occupational hearing loss from the proposed rule. Id. at 1444 ("To be sure, some hearing loss occurs as a part of the aging process and can vary according to nonoccupational noise to which employees are exposed. The amendment, however, is concerned with occupational noise-a hazard of the workplace."). The court ruled that the fact that non-occupational hazards may contribute to hearing loss does not mean that OSHA should reform from regulating workplace conditions that are shown to cause such loss:

The amendment provides that non-occupationally caused hearing loss be excluded from its regulation. See 29 CFR §§ 1910.95(g)(8)(ii), 1910.95(g)(10)(ii) (1984). Assuming, however, that some loss caused by aging of smaller amounts of noise sustained for shorter periods also aggravates the hearing loss incurred by an individual employed in a high noise-producing industry, that is scant reason to characterize the primary risk factor as non-occupational. Breathing automobile exhaust and general air pollution, for example, is damaging to lungs, whether healthy or not. The presence of unhealthy lungs in the workplace, however, hardly justifies failure to regulate noxious workplace fumes. Nor would there be logic to characterizing regulation of the fumes as non-occupational because the condition inflicted is aggravated by outside irritants. Noise, 773 F.2d at 1444.

As with the Hearing Conservation Amendment to the Noise standard, the proposed ergonomics rule is limited to regulating work-related MSDs and occupational MSD hazards. The proposed standard requires employers to set up an ergonomics program to eliminate or control workplace MSD hazards. In addition, the proposed rule contains language that ensures that the OSHA recordable MSDs that trigger action under the proposed rule are work-related (*e.g.*, the MSD occurred in a job where the employee is exposed to MSD hazards and the workplace conditions and physical work activities are reasonably likely to cause or contribute to the type of MSD reported).

The Occupational Safety and Health Review Commission has reached the same conclusion in an ergonomics case brought under the Act's general duty clause. In Secretary of Labor v. Pepperidge Farm, Inc., 17 O.S.H. Cas. (BNA) 1993 (April 26, 1997) (*Pepperidge Farm*), the Commission held that where work was shown to be a substantial contributing factor to MSDs, the fact that non-work factors may also play a role did not preclude OSHA from requiring the employer to abate the workplace hazards. In that case, Pepperidge Farm contested a number of citations for recordkeeping and repetitive motion violations that OSHA had issued under section 5(a)(1) of the OSH Act. In order to prove a section 5(a)(1) violation, OSHA had the burden of showing that "a condition or activity in the employer's workplace presents a hazard to employees." Id. at 2009 (emphasis added). Pepperidge Farm argued that section 5(a)(1) should not apply to MSD workplace hazards because, among other things, "non-workplace factors may cause or contribute to the illnesses at issue and that individuals differ in their susceptibility to potential causal factors." Id. at 2013. The Commission held that such factors should not "ipso facto" preclude the possibility of enforcement under section 5(a)(1). Id. at 2013. The Commission also analyzed a significant amount of evidence that showed a causal relationship between MSDs and workplace hazards, including testimony from medical personnel who examined injured workers, epidemiological data, and injury incidence at a Pepperidge Farm plant. Id. at 2020-26. The Commission ultimately found that there was a causal connection:

We therefore conclude that the Secretary has established on this record a causal connection between [MSDs] affecting the employees at Downingtown [a Pepperidge Farm plant] and their work on the biscuit lines. In doing so, we are mindful that many of these injuries may have had more than one causal factor and of the experts who contend that the specific cause of such injuries is, essentially, unknowable or presently unknown. As is the case with many occupational ills with multiple possible causes, employees are more or less susceptible to injury on the job because of the individual attributes and backgrounds they bring to the workplace. As with these other ills, the Secretary is not thus foreclosed from attempting to eliminate or significantly reduce the hazard by regulating what is shown to be a substantial contributing factor to the worker injuries. *Id.* at 2029.

The fact that certain physical characteristics of employees may make them more susceptible to developing MSDs also does not divest OSHA of authority to issue the proposed rule. In setting standards under section 6(b)(5) of the OSH Act, OSHA must set the standard "which most adequately assures * * * that *no employee* will suffer material impairment of health or functional capacity even if such employee has regular exposure to the hazard dealt with by such standard for the period of his working life." 29 U.S.C. 655(b)(5) (emphasis added). OSHA may not decline to regulate a hazard because certain people are more susceptible or less susceptible than others to disease or injury if exposed to that hazard.

This principle was upheld by the Court of Appeals for the D.C. Circuit in a challenge to OSHA's Asbestos standard. In the Asbestos rulemaking, OSHA based its significant risk determination, in part, on epidemiologic studies that included workers who smoked. Asbestos, 838 F.2d at 1264–65. The Asbestos Information Association (AIA) claimed that because smoking and asbestos worked synergistically (*i.e.*, the cancer risks of smoking workers exposed to asbestos were greater than the sum of the risks of smoking and asbestos), OSHA overestimated the risks posed by asbestos. *Id.* at 1265. AIA did not claim that OSHA failed to control for smoking. Rather, AIA claimed that OSHA improperly considered smokers' incremental risks from asbestos. *Id.* In rejecting AIA's claim, the court stated:

[Section] 6(b)(5) calls on OSHA to set standards such that "no employee" will experience the forbidden level of risk. We understand the employers' aggravation that they are being forced to bear part of the burden imposed by employees' decision to smoke, but we do not think that at this stage of American history smokers can be regarded as so far beyond the pale as to require OSHA to disregard them in computing the risks of asbestos. *Id.*

See also *Reich* v. *Arcadian Corp.*110 F3rd 1192 (5th Cir. 1987) (Act's general duty clause protects especially susceptible employees). OSHA is properly regulating workplace MSD hazards and work-related MSDs.

B. Health standards—Is this proposed rule a section 6(b)(5) standard?

To determine whether the proposed rule is a section 6(b)(5) "health" standard first requires determining whether MSD hazards are the type of "health hazards" section 6(b)(5) is intended to cover.

1. Section 6(b)(5) "health" standards

"The [OSH] Act delegates broad authority to the Secretary to promulgate different kinds of standards." *Industrial Union Dept., AFL-CIO* v. *American Petroleum Institute,* 448 U.S. 607, 611 (1980) (Benzene). Where toxic substances or harmful physical agents are concerned, not only must a standard meet the requirements of section 3(8), it must also comply with section 6(b)(5) of the OSH Act. Section 6(b)(5) provides that in promulgating standards dealing with "toxic materials or harmful physical agents," OSHA shall:

- Set the standard which most adequately assures,
- To the extent feasible,
- On the basis of the best available evidence,

• That no employee will suffer material impairment of health or functional capacity,

• Even if such employee has regular exposure to the hazard dealt with by such standard for the period of his working life. 29 U.S.C. 655(b)(5).

While all standards must be highly protective, the "feasibility mandate" of section 6(b)(5) also requires OSHA to select "the most protective standard consistent with feasibility" that is needed to reduce significant risk of harm due to exposure to a health hazard. *American Textile Mfrs. Institute* v. *Donovan (Cotton Dust)*, 452 U.S. 490, 509 (1981). To help ensure that health standards provide such protection, Congress authorized OSHA to include the following among a health standard's requirements:

• Appropriate information or forms of warning about exposure to hazards, relevant symptoms, proper conditions and precautions, and appropriate emergency treatment;

- Monitoring or measuring of employee exposure;
- Medical examinations or tests;

• Suitable protective equipment and control or technological procedures;

• Other information gathering and transmittal provisions. 29 U.S.C. 655(b)(7).

2. Harmful physical agents

Section 6(b)(5) applies only to "toxic substances or harmful physical agents." 29 U.S.C. 655(b)(5). While the OSH Act does not define these terms, the courts have looked to the Act's legislative history and have concluded that Congress intended section 6(b)(5) to address "latent" risks of harm; that is, hazard exposures that take their toll over time or whose deleterious effect is not readily apparent. *International Union, UAW* v. *OSHA (LOTO I),* 938 F2d. 1310, 1314–15 (D.C. Cir. 1991); S. Rep. 91–1282, 91st Cong., 2d Sess. 2–39 (1970); H.R. Rep. 91–1291, 91st Cong., 2d Sess. 15 (1970), reprinted in Senate Committee on Labor and Public Welfare, Legislative History of the Occupational Safety and Health Act of 1970 (Legislative History).

In Senate debates, Senator Williams, sponsor of the OSH Act, and Senator Dominick referred to toxic materials and harmful physical agents as "hidden hazards" because of the latency period that exists between exposure to these hazards and the occurrence of harm:

A particularly urgent concern repeatedly brought out during our hearings is the frequent exposure of many workers to a great variety of toxic materials or harmful physical agents. [Workers] are often unaware of the nature of such exposure or of its extent. In some cases, the consequences of overexposure may be severe and immediate; in other cases, effects may be delayed or latent. Senator Williams, Legislative History at 415 (emphasis added).⁸

[A]nyone working in toxic agents and physical agents which might be harmful may be subjected to such conditions for the rest of his working life, so that we can get at something which might not be toxic now, if he works in it a short time, but if he works in it the rest of his life might be very dangerous * * *.'' Senator Dominick, Legislative History at 503 (emphasis added).

The courts have looked to the legislative history for determining whether a particular rule is a "health" or "safety" standard. In the Benzene decision, the Supreme Court also said:

66056

⁸Congress codified in the OSH Act this distinction between "health" and "safety" standards. See 29 U.S.C. 651(6) ("[E]xplor[e] way to discover latent diseases * * relating to health problems, in recognition of the fact that occupational health standards present problems often different from those involved in occupational safety"); 29 U.S.C. 655(c)(1) (OSHA's authority to issue emergency temporary standard limited to new hazards or to "health" hazards whose hazardous character is newly-discovered).

The reason that Congress drafted a special section for [toxic substances and harmful physical agents] was not * * * because it thought that there was a need for special protection in these areas. Rather, it was because Congress recognized that there were special problems in regulating health risks as opposed to safety risks. *In the latter case, the risks are generally immediate and obvious, while in the former, the risks may not be evident until a worker has been exposed for long periods of time to particular substances.* It was to assure that the secretary took account of these longterm risks that Congress enacted § 6(b)(5). Benzene, 448 U.S. at 649 n. 54 (emphasis added).

In the challenge to the Lockout/Tagout standard, 29 CFR 1910.147, the court applied this test in upholding OSHA's determination that unexpected energization of equipment was not a harmful physical agent because it was not the type of "gradually accumulating hazard" and "latent-hazard contemplated by section 6(b)(5). International Union, UAW v. OSHA (LOTO I), 938 F.2d 1310, 1314-15 (D.C. Cir. 1991). The court accepted OSHA's position of viewing health standards as coextensive with standards governing latent hazards, "which are frequently undetectable to the casual observer because they are subtle or develop slowly or after latency periods;" contrasting them from "safety" standards, which address hazards that cause immediately visible physical harm. LOTO I, 938 F.2d at 1313. See also National Grain and Feed Assn. v. OSHA (Grain-Handling), 866 F.2d 717 (5th Cir. 1989) (holding that "the immediate and obvious danger posed by grain dust in grain-handling facilities [i.e., explosion] does not constitute a "harmful physical agent" within the contemplation of section 6(b)(5)'')

The legislative history, case law, past OSHA practice and evidence in the record all indicate that MSD hazards are the type of latent and insidious hazards which Congress intended section 6(b)(5) to address. The legislative history indicates that Congress, in discussing the hazards covered by section 6(b)(5), repeatedly referred to vibration (one of the MSD hazards this proposed standard covers) as an example of a harmful physical agent. Legislative History at 142–43 (discussing 1967 Surgeon General study finding that 65% of employees in industrial plants were "potentially exposed to harmful physical agents, such as severe noise or vibration, or to toxic materials"), 412, 415, 446, 516, 845 (Committee Print 1971).

Past OSHA practice also shows that OSHA has consistently regarded MSD hazards as latent hazards. In the OSHA rule on Access to Employee Exposure and Medical Records, for example, MSD hazards are included in the definition of harmful physical agents, which are among the hazards section 6(b)(5) covers:

Toxic substances or harmful physical agent means * * * physical stress (noise, heat, *cold, vibration, repetitive motion,* ionizing and non-ionizing radiation, hypo- or hyperbaric pressure, etc.) which * * * [h]as yielded positive evidence of an acute or chronic health hazard in human, animal, or other biological testing conducted by, or known to, the employer * * 29 CFR 1910.1020 (emphasis added).

OSHA's Ergonomics Program Management Guidelines for Meatpacking Plants also treat MSD hazards as latent hazards. This document, which provides guidance on preventing and reducing MSDs and which OSHA has drawn upon heavily in developing the proposed standard, includes elements that typically (if not exclusively) are found in OSHA standards dealing with latent hazards, such as:

Medical surveillance and evaluation,

• Employee exposure monitoring and measuring,

 Information gathering (system for reporting signs and/ or symptoms of MSDs), and

• Analysis of trends in injury/illness rates (records review).

See 29 U.S.C. 657(c)(3) (OSHA may issue regulations requiring employers to monitor or measure and record employee exposure to toxic materials and harmful physical agents).

Evidence in the record, which is discussed in greater detail in the Health Effects section above, also shows that MSD hazards are latent hazards. Exposure to these hazards at low levels, infrequently or for short periods of time are not generally associated with the occurrence of MSDs. Rather, it is the cumulative effects of exposure over time to workplace risk factors that result in injury. It ordinarily takes a period of weeks, months or years, depending on the level of the employee's exposure to the hazards, for employees to feel the cumulative effects. Therefore, at the early stages of the latency period employees can easily overlook or ignore MSD hazards because they are not yet experiencing the effects of the exposure to the various risk factors. Employees usually only recognize the effects of exposure as they begin to experience mild symptoms, and they may not recognize the cumulative effect until after symptoms become severe. At this later stage the effects may be permanent damage or disability.

In addition, MSD hazards are also considered latent hazards because they are not obvious or readily observable. This is in part because MSD hazards are multifactoral (Bernard, 1997). They result from exposure to a combination of workplace risk factors and conditions. Moreover, the level of risk also depends on intensity, frequency and duration of exposure to these workplace factors. For example, stakeholders have repeatedly told OSHA that employees often are unaware of either their exposure to or the potential harmful effect of these physical stresses until signs and/or symptoms of MSDs appear.

C. Is the proposed rule cost-effective?

All OSHA standards must be cost-effective. Cotton Dust, 452 U.S. 514 n.32. A standard is cost effective if the protective measures it requires are the least costly of the available alternatives that achieve the same level of protection. *Id.;* see also *LOTO II*, 37 F.2d at 668.

OSHA has worked to ensure that the proposed rule is costeffective. Below are key provisions OSHA has included in the proposed to contribute to cost-effectiveness. OSHA requests comment on whether these provisions are consistent with the cost-effectiveness criterion—maintaining the same level of protection at reduced cost—and whether there are additional provisions OSHA could include in the rule that would contribute to its cost-effectiveness. First, OSHA is proposing a "performance-based" program rule. OSHA is not proposing to require employers to comply with a specific set of work requirements, work limits or equipment requirements. The proposed rule allows employers to select the most cost-effective controls they reasonably anticipate would control the MSD hazard.

Second, OSHA is proposing to allow employers to select from a broad range of types of control to correct problems. OSHA is proposing to allow employers to use any combination of engineering, work practice and administrative measures to control MSD hazards. This would allow employers to implement inexpensive administrative controls (*e.g.*, rest breaks) where they are

effective rather than redesigning workplaces or investing in new equipment. The only exception to the flexibility in the controls permitted is that the proposed rule does not permit employers to use personal protective equipment (PPE) alone to protect employees from MSD hazards if feasible engineering, work practice, or administrative controls are available. PPE may be used to supplement other controls, however.

Third, OSHA is proposing to delay up-front costs to employers by the inclusion of the incident trigger. Employers who have no manufacturing or manual handling jobs do not have to take any action under the proposed rule until an MSD is reported. The initial responsibilities of employers with manufacturing and manual handling jobs have been limited to the minimum necessary to assure that employees in these high risks jobs are able to recognize and report MSDs. Employers with these jobs must establish a hazard reporting system and provide information about MSDs to employees. It is only when a covered MSD is reported that employers who have manufacturing and manual handling jobs must implement other elements of the ergonomics program standard such as job hazard analysis.

Fourth, OSHA is proposing a Quick Fix mechanism to allow employers to fix problem jobs without incurring the additional costs of setting up the entire ergonomics program. The Quick Fix provides a process for fixing a problem job quickly and completely. Employers may use a Quick Fix the first time a job is identified as a problem job, provided that the employer (1) puts in Quick Fix controls within 90 days after the job is identified as a problem job; (2) checks the Quick Fix controls within 30 days of implementation to ensure that they have eliminated the hazards, and keeps records of the Quick Fix process; and (3) provides the hazard information the proposed rule requires to employees in the job within 90 days after the job is identified as a problem job. It is only if the Quick Fix controls do not eliminate MSD hazards within the Quick Fix deadline or an MSD is reported in the job within 36 months, that an employer must set up a full ergonomics program. The rule contains an exception that allows employers to use a Quick Fix the second time a covered MSD occurs in a job if the second MSD is related to work activities or job conditions other than those that gave rise to the first MSD.

Fifth, OSHA is proposing to permit employers to discontinue certain aspects of their programs if no MSDs are reported for 3 years. If no MSDs are reported for 3 years, employers who have manufacturing and manual handling jobs must only maintain the following three elements of their ergonomics program: (1) Management leadership and employee participation; (2) hazard information and reporting; and (3) maintenance of implemented controls and training related to those controls. For other jobs where MSDs had been previously reported, if no MSDs are reported for three years, an employer need only maintain existing controls and training for those jobs.

Sixth, OSHA is proposing to allow employers to use an incremental abatement process to control hazards. Rather than requiring all controls to be implemented at once, employers would be free to first try a control, presumably a less costly control, that is reasonably anticipated to eliminate or substantially reduce the hazard. If that control proves ineffective, the employer would be required to proceed to other feasible controls until the hazard was controlled.

Seventh, OSHA is proposing to allow employers to have up to three years to implement permanent controls. This would give employers additional time to find the cheapest controls and/or allow them to purchase off-the-shelf technology rather than hiring outside experts to develop specific interventions.

Finally, OSHA is permitting employers to continue with their existing ergonomics programs, rather than incurring costs to set up an entire new program, if they can show that: (1) Their program satisfies the basic obligation paragraph of each program element and they are in compliance with the recordkeeping requirements of this standard; (2) they implemented and evaluated the program before the effective date of the standard; (3) their evaluation of the program indicates that it is functioning properly; and (4) if MSDs are still occurring, they are complying with section 1910.922 of the proposed rule.

D. Is the proposed rule consistent with the Americans with Disabilities Act?

During the SBREFA process, some small employer representatives (SERs) expressed concerns about the interaction between the proposed rule and the Americans with Disabilities Act (ADA), 42 U.S.C. 12101 *et seq.* (1990). Specifically, they were concerned that the proposed rule might conflict with the ADA and/or create selective hiring incentives that could potentially result in discrimination against qualified individuals with disabilities.

1. Does the proposed ergonomics rule conflict with the ADA?

The ADA prohibits employers with 15 or more employees from discriminating against qualified individuals with disabilities with regard to terms, conditions, and privileges of employment. 42 U.S.C. 12112(a) and (b); 29 CFR 1630.4; EEOC Technical Assistance on the Employment Provisions (Title I) of the ADA (January 1992) ("ADATAM"). The prohibition against discrimination applies to all aspects of employment, including:

- Job application
- Testing
- Evaluations
- Promotion
- Layoff/recall
- Compensation
- Benefits
- Hiring
- Placement/assignment
- Training
- Medical examinations
- Termination
- Leave

When requested, employers must provide reasonable accommodation to qualified individuals with disabilities for any of those aspects. 42 U.S.C. 12112 (b)(5)(A); 29 CFR 1630.9. Employers are not required, however, to provide accommodation that would pose undue hardship. 42 U.S.C. 12102(10); 29 CFR 1630.9.

The proposed ergonomics rule does not conflict with the ADA. The ADA prohibits discrimination against qualified persons with disabilities, and nothing in the proposed ergonomics rule authorizes or requires such discrimination. The goals of the ADA and the proposed ergonomics rule are fully compatible, and in many ways similar. The goal of the ADA is to protect qualified persons with substantially

limiting impairments from discrimination on the basis of the impairment so they may fully participate in work:

[I]ndividuals with disabilities * * * have been faced with restrictions and limitations, subjected to a history of purposeful unequal treatment, and relegated to a position of political powerlessness in our society, based on characteristics that are beyond the control of such individuals and resulting from stereotypic assumptions not truly indicative of the individual ability of such individuals to participate in, and contribute to, society. * * 42 U.S.C. 12101(a)(7).

The ADA achieves this goal by prohibiting an employer from denying employment opportunities or taking actions that adversely affect a person with a disability who is currently able to perform the essential functions of the job without posing a direct threat to the safety or health of the disabled person or others. 42 U.S.C. 12112(b)(5)(A); 29 CFR 1630.9; ADATAM I–3. The ADA also achieves this goal by requiring employers to provide reasonable accommodation (*e.g.*, modifications or adjustments to the job or removal of barriers) where necessary to enable the disabled person to perform the job (ADATAM I–3.5).

The proposed ergonomics rule seeks to prevent material impairment, which includes less severe impairments than disabilities covered under the ADA, from occurring in the first place. In general terms, the proposed rule proposes to achieve this by requiring employers to fit the job to the worker, not the worker to the job:

Ergonomics is the science of fitting workplace conditions and job demands to the capabilities of the working populations. Effective and successful "fits" assure high productivity, avoidance of illness and injury risks, and increased satisfaction among the workforce. NIOSH, Elements of Ergonomics Programs, p. 2 (1998).

More specifically, the ergonomics rule would achieve this by requiring employers to implement measures in problem jobs that eliminate or control the physical work activities and job conditions that are reasonably likely to cause, contribute to or aggravate an MSD. Not only will these control measures prevent the likelihood of OSHA recordable MSDs from occurring, but also they should make it easier for persons with more severe impairments to work in those jobs. This is because the proposed rule would require employers to eliminate or control hazards that aggravate preexisting MSDs.

In many instances the ergonomic solutions to control problem jobs will be similar or related to the type of action an employer might take to provide reasonable accommodation. The following table shows some of the similarities between types of ergonomic controls and reasonable accommodation:

Examples of Reasonable Accommodations Under the ADA and Ergonomic Controls

TYPES OF REASONABLE ACCOMMODATION	TYPES OF ERGONOMIC CONTROLS
 Restructuring jobs by re- distributing certain non-es- sential job functions 	 Rotating employees Enlarging job (more task variation) Adding more employees to job (assembly line)
 Altering how and when essential job functions are performed 	Redesigning jobProviding rest breaks

Examples of Reasonable Accommodations Under the ADA and Ergonomic Controls—Continued

TYPES OF REASONABLE ACCOMMODATION	TYPES OF ERGONOMIC CONTROLS
Using modified, flexible or part-time work schedules	 Limiting total workday exposure
 Acquiring or modifying tools, equipment, workstations 	 Designing and/or pur- chasing new tools and equipment Rearranging workstation layout
 Reassigning to vacant po- sition 	 Using alternative duty jobs during the recovery period for employees with MSDs Transferring employee to job with a better fit

ASource: ADATAM I-3.10.

2. Would the proposed ergonomics rule increase existing selective hiring incentives?

The SERs' other concern is about whether there would be increased incentives for employers to use selective hiring practices against qualified persons with disabilities because of the proposed ergonomics rule. For the reasons discussed below, OSHA believes the rule would not create such incentives. Hiring practices that discriminate against qualified persons with disabilities are illegal under the ADA, and the ADA has strong remedies to deter such discrimination. In addition, to the extent that selective hiring incentives exist, their existence is not because of the proposed ergonomics standard. In fact, an effective ergonomics program and implementation of measures that control MSD hazards in problem jobs should help to remove job barriers that may have made it difficult for employers to hire qualified persons with disabilities, thus reducing selective hiring incentives.

Under the ADA, it is unlawful for an employer to limit, segregate or classify a job applicant "in a way that adversely impacts his or her employment opportunities or status on the basis of disability." 29 CFR 630.5. During the pre-offer stage of the hiring process, employers are not allowed to ask applicants questions that are likely to elicit information about a disability or conduct medical examinations. 42 U.S.C. 12112(d)(2)(A); 29 CFR 1630.13; ADATAM I-5.1. For example, during the pre-offer stage employers may not ask applicants about existing disabilities, prior job-related injuries, hospitalizations, prescription medications, absenteeism record or workers' compensation history. ADATAM I-5.5; Pre-employment Disability-Related Questions and Medical Examinations, EEOC Notice 915.002 (Oct. 10, 1995). Thus, employers are unlikely even to know that an applicant has a disability (unless the condition is apparent). The purpose of this prohibition is to ensure that persons with disabilities, like other job applicants, are evaluated on their ability to perform the essential functions of the job:

This prohibition is necessary to assure that qualified candidates are not screened out because of their disability before their actual ability to do a job is evaluated. ADATAM I-5.5

At the pre-offer stage, employers may ask applicants about their ability to perform specific functions of the job. 42 U.S.C. 12112(d)(2)(B). They may also may establish job qualifications or hiring criteria (*e.g.*, education, skills, work experience, physical abilities necessary for job performance and health or safety), provided they are uniformly applied to all applicants. ADATAM I–4.1. The ADA does not require employers to hire persons with disabilities who are not capable of performing the essential functions of the job (even with reasonable accommodation). In addition, the ADA does not require employers to lower existing production standards applicable to quality or quantity of work for a given job, provided that these standards are uniformly applied to all applicants and employees in the job. ADATAM I–4.2.

Where hiring criteria tend to screen out individuals based on their disability, the ADA requires that the criteria be both job-related and consistent with business necessity. 42 U.S.C. 12112(b)(6), 42 U.S.C. 12113(a); 29 CFR 1630.10. A job qualification or hiring test meets these criteria only where it is a legitimate measurement of the qualifications or requirements of a specific job, not range or general class of jobs (ADATAM I–4.1–4.1), and only where it relates to the essential functions of the job. 29 CFR 1630.2; ADATAM I– 4.3. For example, a hiring test that requires applicants for any manual handling job to safely lift objects weighing 50 pounds would be prohibited if the specific manual handling job only involved lifting objects weighing half that amount or if manual handling was only an incidental or minor part of the job.

Employers who violate these requirements are subject to hefty remedies under the ADA, including compensatory and punitive damages. Damages may include compensation for actual monetary loss, future monetary loss, mental aguish, and inconvenience. Compensatory and punitive damages may be awarded for future monetary loss and emotional injury; with total damages ranging as high as \$50,000 to \$300,000 based on size of the establishment. These remedies, among others, appear to provide adequate and appropriate deterrence regarding discriminatory selective hiring practices. See also, *Goodman* v. *Boeing* (Under a State law prohibiting discrimination against disabled workers, employee was awarded \$1.6 million for the employer's failure to provide reasonable accommodation).

The ADA recognizes employers' obligations to comply with other Federal laws or regulations, such as safety and health laws, as a defense to a claim of discrimination. However, this defense is available only where the discriminatory action is specifically required by the other Federal law. OSHA stresses that there is nothing in the proposed ergonomics standard that would "require" employers to act in violation of any of the hiring process requirements of the ADA, or would authorize employers to establish discriminatory selective hiring practices. The proposed ergonomics standard does not contain hiring requirements. It does not require employers to establish job selection standards (*e.g.*, safety and health qualifications). Conversely, it does not prohibit employers from continuing to comply with the hiring process requirements of the ADA.

If selective hiring incentives exist, they are not because of an ergonomics standard. Such incentives are largely the result of other concerns, such as perceptions that disabled persons may not be able to perform the job, may be more likely to suffer workplace injuries, or may request or require expensive accommodations. Under the ADA, discriminatory action on the basis of such perceptions is illegal. The proposed ergonomics rule should not increase these concerns and may help reduce them. The purpose and focus of the proposed standard is to require employers to fix jobs that are posing a significant risk of material harm to workers. OSHA is proposing that employers may use any combination of engineering, work practice or administrative controls to fix the job. Adopting selective hiring practices that exclude disabled workers, however, is not a permissible control measure since it does nothing to reduce the MSD hazards in the job. Therefore, employers could not demonstrate they are in compliance with the ergonomics standard because they have implemented selective hiring practices to control the problem.

Nevertheless, several SERs were convinced that the standard would increase incentives for employers to hire employees selectively. According to these commenters, the standard would do this because it would put employers who hire workers with less than optimal physical capabilities at a disadvantage because such workers are more likely than stronger workers to experience a covered MSD. Employers who believe that they will be able to identify especially "strong" persons do not understand that MSDs are cumulative hazards that cause tissue damage over time, and that this tissue damage is generally not apparent until the damage has progressed to the point of clinical injury. These employers are thus unaware that selective hiring practices are generally illegal and are also unlikely to be effective. OSHA believes that the increased awareness of these facts engendered by the standard will over time change these perceptions.

The proposed rule should reduce selective hiring incentives because once MSD hazards are controlled the job should not pose a risk of harm to any qualified person, including those with disabilities. The successful control of problem jobs, therefore, should make it easier for employers to hire disabled workers. Moreover, it should reduce the risk that employers will screen out disabled persons based safety and health concerns. Under the ADA, the employer may require, in a job qualification standard that is uniformly applied to all applicants, that an applicant not pose a direct threat to the health or safety to himself or others. 42 U.S.C. 12113(b). Employer action based on this justification is a recognized defense to a claim of discrimination. 29 CFR 1630.15. However, the employer's action is only justified if this type of qualification standard meets very specific and stringent requirements under the ADA. (29 ČFR 1630.2(r); ADATAM I-4.5). The employer must show, based on objective medical or other objective factual evidence, that employment of the particular applicant poses a current and specific significant risk of substantial harm to the health or safety of himself or others which cannot be eliminated or reduced through reasonable accommodation. (29 CFR 1630.2(r). ADATAM I-4.5).

Requiring employers to control problem jobs so that it is no longer reasonably likely that an MSD will occur should reduce employers' concerns about disabled persons presenting a direct threat to safety or health. As such, it should reduce the possibility that employers will rely on the direct threat justification and make it less likely for employers to be able to meet the stringent requirements of that provision.

XII. Federalism

OSHA has reviewed the proposed program rule in accordance with the Executive Order on Federalism (Executive Order 12612, 52 FR 41685, October 30, 1987). This Order requires that agencies, to the extent possible, refrain from limiting state policy options, consult with States prior to taking any actions that would restrict state policy options, and take such actions only when there is clear constitutional authority and the presence of a problem of national scope. The Order provides for preemption of State law only if there is a clear Congressional intent for the agency to do so. Any such preemption is to be limited to the extent possible.

Section 18 of the Occupational Safety and Health Act (OSH Act) expresses Congress' clear intent to preempt State laws with respect to which Federal OSHA has promulgated occupational safety or health standards. Under the OSH Act a State can avoid preemption only if it submits, and obtains Federal approval of, a plan for the development of such standards and their enforcement. Occupational safety and health standards developed by such State Plan States must, among other things, be at least as effective as the Federal standards in providing safe and healthful employment and places of employment.

Since many work-related MSDs are reported every year in every State and since MSD hazards are present in workplaces in every state of the Union, the risk of workrelated MSD disorders is a national problem.

The Federally proposed ergonomics program standard is drafted so that employees in every State would be protected by the standard. To the extent that there are any State or regional peculiarities, States with occupational safety and health plans approved under section 18 of the OSH Act would be able to develop their own comparable State standards to deal with any special problems.

In short, there is a clear national problem related to occupational safety and health for employees exposed to MSD hazards in the workplace. Any rule pertaining to ergonomics developed by States that have elected to participate under Section 18 of the OSH Act would not be preempted by this proposed regulation if the State rule is determined by Federal OSHA to be "at least as effective" as the Federal rule.

State comments are invited on this proposal and will be fully considered prior to promulgation of a final rule. OSHA has involved representatives of State and local governments in the development of this proposed rule. Several representatives of State and local governments participated in the extensive stakeholders meetings that were held to assist OSHA in developing this proposal.

XIII. State Plans States

The 23 states and 2 territories which operate their own Federally-approved occupational safety and health plans must adopt a comparable standard within six months of the publication date of a final standard. These States include: Alaska, Arizona, California, Connecticut (for State and local government employees only), Hawaii, Indiana, Iowa, Kentucky, Maryland, Michigan, Minnesota, Nevada, New Mexico, New York (for State and local government employees only), North Carolina, Oregon, Puerto Rico, South Carolina, Tennessee, Utah, Vermont, Virginia, Virgin Islands, Washington, Wyoming. Until such time as a state or territorial standard is promulgated, Federal OSHA will provide interim enforcement assistance, as appropriate.

XIV. Issues on Which OSHA Seeks Comment

OSHA seeks comment and information from interested parties on all issues raised by the proposed ergonomics program rule. Comments that provide data and information to support the position taken by the commenter are particularly valuable to the Agency, because they permit OSHA to evaluate the point of view of the commenter. Comments in response to these issues, and any other that commenters care to raise, should be submitted to the Agency in accordance with the informations in the **DATES** and **ADDRESSES** sections of this preamble. The issues below are grouped according to the major topics identified in the headings.

A. Scope

1. OSHA requests information and comment on the jobs (manual handling and manufacturing jobs) that the Agency has decided to cover in the first phase of its ergonomics rulemaking. Are these jobs the right ones on which to focus coverage of the standard ? Are there other equally or more hazardous jobs that OSHA should include in the Scope? If so, what are these jobs and why should they be included? Conversely, are there jobs that OSHA should exclude from the Scope? If so, why? Please provide as much data and information as you have to support your answer.

2. OSHA requests information and comment on the definitions of manufacturing and manual handling jobs used in the proposed standard. Are these definitions clear? Could they be improved upon? If so, how? Are the examples OSHA provides of jobs that typically would be classified as manual handling or manufacturing jobs appropriate? Should others be added? Are there jobs that OSHA has identified as not typically constituting manual handling or manufacturing jobs that should be classified as manual handling or manufacturing jobs? If so, why? Should OSHA's definitions include more specification? For example, should the manual handling definition specify the total amount of weight an employee can lift in a day without having the job identified as a manual handling job? Should OSHA attempt to specify how many hours an employee must work at a manufacturing job in a day before the job is identified as a manufacturing job? Should the definition of manual handling be based on quantitative methods such as the NIOSH Lifting Equation?

3. OSHA requests information and comment on defining the term "covered MSD" as an "OSHA recordable MSD" that additionally meets the standard's screening criteria. Are there alternative definitions of the term covered MSD that would be as protective as the proposed definition? Do the screening criteria in the standard serve the purpose for which they were intended, *i.e.*, do they permit employers to rule out some MSDs that are OSHA-recordable MSDs but that are not a type of MSD that could reasonably be related to the physical work activities and conditions of the employee's job? What other screening criteria might be useful? Please provide examples of MSDs, based on your experience, that are OSHA-recordable MSDs that you believe would be screened out by the standard's screening criteria. In your experience, what proportion of all recordable MSDs might be screened out by these criteria? Please provide any data you have to support the benefits of including the screening criteria in the rule.

4. OSHA requests information and comment on whether the terms, "core element" and "significant amount," which are used in the definitions of manual handling and manufacturing jobs, are clear? If not, are there other terms OSHA could use that would capture OSHA's meaning? If so, what are they, and how should they be defined?

5. OSHA requests comments and information about whether agriculture, construction and maritime operations should be included in this first phase of ergonomics rulemaking. Should all of these operations be covered in a second phase, or should OSHA propose the next phase of an ergonomics standard only for one of these industries? If so, which one or ones should be included, and what evidence is there they should be either included or excluded? In addition, should the first phase of this rulemaking cover some operations, such as manual handling, wherever they occur, including in construction and marine operations?

B. Use of Covered MSD as a Trigger to Implement the Full Program

1. All of OSHA's health standards require employers to conduct exposure assessments to identify the most highly exposed employees and to determine where engineering and work practice controls must be implemented to control exposures. In contrast, the proposed ergonomics program standard uses an MSD incident trigger to initiate job hazard analysis and implementation of exposure controls. OSHA is aware that many employers who have ergonomics programs take a more proactive approach to identify and fix hazardous jobs before injuries occur. What approaches are used to identify hazardous jobs under a proactive program? What criteria are used to identify hazardous jobs? What tools or guidelines are available to employers who wish to identify hazardous jobs before any injuries take place, and what level of expertise is required to use these tools? Are there methods and guidelines available that would enable employers (particularly those in small businesses) to identify hazardous jobs without the need for specialized equipment or expertise? If so, how has it been proven that such methods are reliable and cost-effective?

2. OSHA solicits comment on the use of one MSD as a trigger for fixing jobs and/or implementing a full program. Many commenters expressed interest in alternative triggers such as two MSDs in the same job over various time periods, one lost workday MSD, or persistent signs of MSDs. Others expressed interest in a proactive approach that did not wait until an MSD occurred. OSHA welcomes comment on these and other alternatives. The Initial Regulatory Flexibility Analysis, in section VIII. H., provides a discussion of the pros and cons and the costs and projected benefits of several possible trigger alternatives.

C. Grandfather Clause

1. The Agency seeks comment on whether allowing employers with effective programs that have the core elements of the proposed program to "grandfather" their programs in is protective of workers and useful to employers. Is this provision necessary, or is the proposed standard so performance based and flexible that employers would not have to revamp their existing programs to accommodate the ergonomics program standard? Please provide data and examples to support your responses. If the grandfather clause is useful, are there changes that should be made to it to make it more useful? Does it need to be strengthened in any way to ensure employee protection? Are there ways of measuring the effectiveness of ergonomics programs that are reliable and easily implemented for the purpose of determining whether an employer's existing program is effective? If so, could such a measure be the principal means of determining whether a program is eligible for being grandfathered?

D. Quick Fix Option

1. OSHA would like comments on the usefulness of the Quick Fix option. Is it adequately protective of employee health? If so, why? If not, why not? Is it useful for employers? Will it permit them to eliminate MSD hazards and save time and money while still protecting their employees? How often do you think employers should be permitted to avail themselves of this option in a particular job? Are there particular types of jobs to which Quick Fixes are readily applicable and others to which they would not be applicable? If so, what are they? In addition, OSHA would like comments on the time frames provided in the proposed rule's Quick Fix provision.

E. Hazard Information and Reporting

1. OSHA welcomes comments on the adequacy and appropriateness of the proposed standard's requirements for reporting systems. Will the approach used in the standard encourage the early reporting of MSDs? Are there ways that these provisions should be strengthened? For example, should the standard require employers to survey their employees to identify the early signs and symptoms of MSDs? Please provide any data you have on the effectiveness of various employee reporting systems.

F. Job Hazard Analysis and Control

1. OSHA is requesting information on the usefulness of checklists to help small businesses conduct job hazard analyses. Specifically, should OSHA require that employers, or small employers, use these checklists? Should OSHA merely provide checklists as compliance assistance materials at the time of the final rule?

2. OSHA is seeking comments and information on the appropriateness of the risk factors, physical work activities, and job conditions it has identified in this section of the standard. Are there other risk factors that should be included? What assistance could OSHA provide employers to assist them in identifying the risk factors in problem jobs that need to be controlled to prevent recurrences of MSDs? Is the table found in § 1910.918 useful in assisting employers conducting a job hazard analysis?

3. How can OSHA best assist employers to select the appropriate controls to address various kinds or combinations of risk factors? Would including a list of the most commonly used controls to address various ergonomic problems (unassisted manual handling, use of excessive force, repetitive keying) be useful? If so, what are good sources of such lists? Please be as specific as possible in your answers.

4. Are the definitions used in the proposed standard for "engineering controls," "administrative controls," and "personal protective equipment" sufficient? Is it clear from these definitions what kinds of equipment and procedures fall into each category of control? Are there any data on the effectiveness of back braces or back belts that would support defining these devices as personal protective equipment? Is the hierarchy of controls clear? Are there any controls that would be defined as personal protective equipment that would be as effective as engineering, administrative, or work practice controls? If so, please submit data supporting the effectiveness of this personal protective equipment.

5. Are the compliance endpoints described in the proposed standard clear and understandable? Are there other ways to define when an employer should be considered to have eliminated or substantially reduced MSD hazards? OSHA believes that many employers use an incremental approach to implementing ergonomic fixes, such as that laid out in the proposed standard. Is the approach taken in the standard reasonable and effective? Are there other approaches that could be taken by employers?

6. Computer vision syndrome (CVS), defined as a complex of eye and vision problems that are experienced during and related to computer use, is a repetitive strain disorder that appears to be growing rapidly, with some studies estimating that 90 percent of the 70 million U.S. workers using computers for more than 3 hours per day experience it in some form. What work practices or controls can employers

66062

use to prevent or reduce the occurrence of CVS? Are studies of the effectiveness of these approaches available?

7. What OSHA compliance assistance materials would be helpful to employers? To employees?

G. MSD Management

1. OSHA would like comments and information on the essential components of an effective MSD management process that OSHA should include as part of the standard. Specifically, should OSHA specify when and under what conditions employers should be required to send employees with MSDs to a health care professional?

2. What studies are available on the percentage of workrelated MSDs that recur among employees whose jobs have been controlled? Do the percentages of recurrence differ for different kinds of MSDs?

3. OSHA solicits data on the frequency with which persistent symptoms (*i.e.*, those lasting for 7 days or longer) progress to recordable MSD if (1) the symptoms are treated early; or (2) they are not treated early.

4. OSHA solicits comment on employers' experiences in encouraging the early reporting of signs and symptoms. Which approaches have worked and which have not proven useful?

5. The medical management section of the proposed standard requires an employer to make available medical care whenever an employee has a covered MSD. The employer is required to provide prompt access to a health care professional for effective evaluation, management, and follow up. The standard defines a health care professional as a physician or other licensed health care provider whose legally permitted scope of practice (e.g., license, registration, or certification) allows them to provide some or all of the activities described in the MSD management requirements of the standard. This language permits states to determine the appropriate scope of practice for health care professionals providing the medical management services. Similar language has been incorporaated in all of OSHA's health standards promulgated since 1990 and reflects a growing societal trend to reduce medical costs and improve access to health care. Is it appropriate for OSHA to recognize or promote the role of the non-physician provider with respect to the ergonomics standard? What are the advantages and disadvantages to both employers and employees in using any health care professional with respect to MSDs? Are state scope of practice laws sufficient to ensure that medical management is of sufficient quality to protect the health of employees, and to what extent do these laws create a potential for disparity in treatment between states? Should OSHA more clearly define the competencies necessary for a health care professional with respect to the medical management of MSDs?

6. OSHA welcomes comments on the standard's work restriction provision (WRP). For example, should WRP be provided for a longer period than the 6 months proposed? Is the 6 month period too long? Should WRP cover a much shorter time period such as 3 days or 7 days? What percentage of earnings should WRP cover? Should WRP be expressed as a percentage of earnings or of take-home pay? Are there other methods that might achieve the goals of WRP, *i.e.*, the complete and early reporting of MSDs by employees?

H. When must my program be in place? (Compliance deadlines)

1. MSD management is to be provided as soon as possible or within 5 days, whichever comes first. OSHA would like comments and information on the adequacy and appropriateness of this time period. For example, is it short enough to ensure that employee MSDs are addressed so that they will not progress further?

2. OSHA requests comment on the appropriateness of the proposed start up times contained in § 1910.942 for implementing the various elements of the ergonomics standard.

I. Program Approach

1. OSHA has used a program approach to develop the proposed ergonomics standard. Should this standard be program-based? Should the program elements be spelled out in more detail? Are other elements necessary to ensure that the ergonomics program protects workers? How should the program address management leadership and employee participation?

2. OSHA requests data and additional case studies describing the effect of ergonomics programs on MSD rates, lost-work time, productivity, and medical and worker's compensation costs.

J. Economic Impact Analysis

OSHA solicits comment on the following aspects of the economic analysis and requests any additional relevant information, suggestions, or data:

1. The methodologies for estimating costs and benefits. These methodologies are described in detail in the Preliminary Economic Analysis. The basic unit cost estimates are provided in a summary table in the Initial Regulatory Flexibility Analysis (Section VIII. H.)

2. Data or information on the indirect costs and benefits of the proposed standard. OSHA estimated costs and benefits assuming that industry remains as it is today. OSHA welcomes comment on ways the proposed standard may alter the economy that could lead either to changes in the costs or benefits or to the standard's indirect benefits and costs.

3. Data on the economic impacts of the proposed standard. OSHA summarizes the economic impacts of the Standard in Section VIII of this preamble, and describes them in greater detail in Chapter VIII of the Preliminary Economic Impact Analysis. OSHA welcomes comment on all aspects of its estimates of the economic impacts of the standard.

4. Data on the control costs associated with the job hazard analysis and control provisions of the standard. The control costs associated with these activities and the methodologies for deriving them are documented in detail in the Preliminary Economic Analysis. These cost estimates rely primarily on the judgments of ergonomists with experience in implementing ergonomics programs in a variety of settings. For the purposes of establishing technological feasibility and capturing the productivity effects of ergonomic job interventions, OSHA developed or took from the literature a set of 170 scenarios representing actual workplace jobs and appropriate controls under the proposed standard. Although the scenarios were not used to develop the costs of the job controls for the cost analysis, the scenario costs are consistent with the cost estimates for higher-tech interventions reflected in the cost analysis. If these costs are demonstrated to be under- or overestimated, OSHA will review the basis of its estimates of the costs of job controls. OSHA welcomes comment on these scenarios, and seeks additional scenarios representing specific examples of problem jobs, with or without actual job controls or cost and effectiveness information.

5. Data on the use and effectiveness of specific ergonomic controls. OSHA estimates, based on epidemiological data and examples of program interventions, that ergonomic controls can reduce MSD rates by 50%. OSHA welcomes comment on this estimate (described in greater detail in the Preliminary Risk Assessment of the Preamble and Chapter IV of the Preliminary Economic Analysis). OSHA also welcomes examples of the effectiveness of particular programs and particular types of controls.

6. Data on the productivity impacts of specific ergonomic controls. OSHA's economic analysis attempts to capture these productivity gains by applying reported improvements occurring in a particular job to other jobs involving the same work activities. OSHA estimated that productivity impacts reduce the gross costs of ergonomic job controls by approximately one third. OSHA welcomes comment on this estimate, the job intervention scenarios on which it is based (presented in the Appendix to Chapter III of the Preliminary Economic Analysis), and data on the experience concerning productivity effects of ergonomic job interventions. Are there better ways of reflecting ergonomically generated productivity gains? For example, would applying a generic productivity factor across the board be a reasonable approach? If so, what should that factor be and what data are available to support it?

7. Data on the effectiveness of ergonomics programs. Please describe the program and the types and percentages of MSDs it has prevented. Are there any particular types of MSDs that ergonomics programs have been more or less effective at preventing, such as particularly severe MSDs or MSDs of certain types, such as low back pain?

8. Data on changes in the reporting of MSDs resulting from implementing ergonomics programs. (There are anecdotal data suggesting that MSD reporting may increase as a result of implementing the employee participation and hazard information aspects of ergonomics programs.) OSHA is particularly interested in quantitative data on the actual experience of employers concerning any increases in MSD reporting, the severity of the MSDs reported, and the length of time any change in the rate of reporting lasted.

9. Data on the annual incidence of lost workday MSDs and non-lost workday MSDs. OSHA particularly welcomes data on the ratio of the total number of MSDs to the total number of MSDs involving days away from work. (These data are not collected by BLS.) OSHA has preliminarily estimated the total number of MSDs using BLS data for all injuries and illnesses (not for MSDs specifically) on the total number of injuries and illnesses involving days away from work and the total number of injuries and illnesses.

10. Data on what percentage of all MSDs would pass the screening criteria of the standard and be considered by the standard to be covered MSDs, thus requiring the jobs in which the covered MSD occurred to be fixed and/or the implementation of a full program. OSHA has preliminarily assumed that all MSDs occurring in jobs that have not yet been fixed will be covered MSDs. Is this a reasonable assumption? If so, why? If not, why not?

11. Data on the nature and costs associated with MSDs that are recorded in the OSHA log but are not workers' compensation claims. OSHA has preliminarily estimated that 30% of all lost workday injuries and illnesses recorded on OSHA logs (OSHA recordables) do not result in accepted workers' compensation claims and that the recordables that do not become accepted workers' compensation claims have the same severity and durations as those injuries and

illnesses that are accepted as workers' compensation claims. Is this a reasonable assumption? If so, why? If not, why not?

12. Data or studies on the overreporting or underreporting of MSDs. Many employers fear that the proposed standard could increase the reporting of MSDs, and even perhaps increase the fraudulent reporting of MSDs. Many studies (see the Preliminary Risk Assessment of the Preamble) have shown that many work-related MSDs are not reported either on the OSHA 200 log or filed as workers' compensation claims. OSHA welcomes comment on all aspects of both the current rate of reporting of work-related MSDs to employers and the possible impacts of the proposed standard in increasing or reducing the reporting of work-related MSDs.

13. Comments or data on the time it will take employers to implement the various provisions of the standard. OSHA's estimates are in the Initial Regulatory Flexibility Analysis, Section VIII. H).

14. Comments on the proportion of all covered MSDs that will lead to job analyses requiring an outside consultant. OSHA has estimated that 15 percent of all covered MSDs will lead to job analyses requiring an outside consultant.

15. Comments on the estimates of manufacturing and manual handling jobs and on the estimates of the number of workers in each job. Industry by industry estimates are present in Chapter II of the Preliminary Economic Impact Analysis.

16. Comments on OSHA's methodology for estimating the effect of using multiple MSD triggers to determine coverage by the full ergonomics program. OSHA's methodology assumed that all establishments in an industry without ergonomics programs would have the same risks.

17. In Chapter I of the Preliminary Economic Impact Analysis, OSHA lists ergonomics regulations issued by many countries around the world, as well as several guidelines on ergonomics practices issued by national and international organizations. Are there other standards or guidelines that should be added to this list?

18. Comments on the cost-effectiveness of the proposed standard. Is the standard cost effective or are there changes that could be made that would accomplish the goals of the standard at a lower cost?

XV. Public Participation—Notice of Hearing

A. Written Comments

Interested persons are invited to submit written data, views and arguments concerning the proposed standard. Responses to the questions and issues raised by OSHA at various places in the proposal are particularly encouraged. These comments, including materials such as studies or journal articles, must be postmarked by February 1, 2000. Written submissions must clearly identify:

- The provisions of the proposal that are being addressed,
- The position taken with respect to each issue, and
- The basis for that position.

Mail: Comments must be submitted in duplicate to: OSHA Docket Office, Docket No. S–777, U.S. Department of Labor, 200 Constitution Avenue, N.W., Room N–2625, Washington, DC 20210, (202) 693–2350.

Facsimile: Comments limited to 10 pages or less may be transmitted by facsimile to (202)–693–1648 by February 1, 2000.

Electronic: Written comments may also be submitted electronically through the OSHA Homepage at

66064

www.osha.gov. Electronic comments must be transmitted by February 1, 2000. Please note that you may not attach materials such as studies or journal articles. If you wish to include such materials, you must submit them separately in duplicate to the OSHA Docket Office at the address above. When submitting such materials to the OSHA Docket Office, you must clearly identify your electronic comments by name, date, and subject, so that we can attach them to your electronic comments.

All written comments, along with supporting data and references, received within the specified comment period will be made a part of the record and will be available for public inspection and copying at the above Docket Office address. All timely written submissions will be made a part of the record of the proceeding.

B. Notice of Hearings

Pursuant to section 6(b)(3) of the Act, an opportunity to submit oral testimony concerning the issues raised by the proposed standard, including economic and environmental impacts, will be provided at informal public hearings scheduled to begin at 9:30 a.m., February 22, 2000, in the auditorium of the Frances Perkins Building, U.S. Department of Labor, 200 Constitution Avenue, N.W., Washington, DC 20210.

Regional hearings will also be held in March 21–31, 2000, in Portland, OR, and April 11–21, 2000, in Chicago, IL. Actual times and addresses for the location of the regional hearings will be announced in a later **Federal Register** notice.

C. Notice of Intention To Appear at the Hearings

Persons desiring to participate at the informal public hearing must file a notice of intention to appear by January 18, 2000. The notices of intention to appear must contain the following information:

1. The name, address, and telephone number of each person to appear;

2. The capacity in which each person will appear;

3. The approximate amount of time required for the presentation;

4. The specific issues that will be addressed;

5. A brief statement of the position that will be taken with respect to each issue;

6. Whether the party intends to submit documentary evidence and, if so, a brief summary of that evidence; and

The hearing at which the party wishes to testify.

Mail: The notice of intention to appear may be sent to: Ms. Veneta Chatmon, OSHA Office of Public Affairs, Docket No. S–777, U.S. Department of Labor, 200 Constitution Avenue, N.W., Room N–3649, Washington, DC 20210, (202) 693–2119.

Facsimile: A notice of intention to appear also may be transmitted by facsimile to (202) 693–1634, by January 24, 2000.

Electronic: A notice of intention to appear may be submitted electronically through the OSHA Homepage at www.osha.gov by January 24, 2000. Notices of intention to appear will be available for inspection and copying at the OSHA Docket Office at the address above.

D. Filing of Hearing Testimony and Documentary Evidence Before the Hearing

Any party requesting more than 10 minutes for presentation at the informal public hearing, or who intends to submit documentary evidence at the hearing, must provide the complete text of the testimony, and documentary evidence to Ms. Veneta Chatmon, at the address above. These materials must be postmarked by February 1, 2000. Testimony and documentary evidence must be submitted either in quadruplicate, or 1 original (hardcopy) and 1 disk ($3\frac{1}{2}$) in WP 5.1, 6.1, 8.0 or ASCII. Any information not contained on disk, *e.g.*, studies, articles, etc., must be submitted in quadruplicate to Ms. Veneta Chatmon. One copy of the testimony and supporting documentary evidence must be suitable for copying and must not be stapled. Notices of intention to appear, hearing testimony and documentary evidence will be available for inspection and copying at the OSHA Docket Office.

Each submission will be reviewed in light of the amount of time requested in the notice of intention to appear. In instances where the information contained in the submission does not justify the amount of time requested, a more appropriate amount of time will be allocated and the participant will be notified of that fact prior to the informal hearing.

Any party who has not substantially complied with this requirement may be limited to a 10-minute presentation, and be requested to return for questioning at a later time. Any party who has not filed a Notice of Intention to Appear may be allowed to testify, as time permits, at the discretion of the Administrative Law Judge.

OSHA emphasizes that the hearing is open to the public, and that interested persons are welcome to attend. However, only persons who have filed proper Notices of Intention to Appear at the hearing will be entitled to ask questions and otherwise participate fully in the proceedings.

E. Conduct and Nature of the Informal Public Hearing

The hearings will commence at 9:30 a.m. on the first day. At that time, any procedural matters relating to the proceeding will be resolved. The hearings will reconvene on subsequent days at 8:30 a.m.

The nature of an informal rulemaking hearing is established in the legislative history of section 6 of the OSH Act and is reflected by OSHA's rules of procedure for hearings (29 CFR 1911.15(a)). Although the presiding officer is an Administrative Law Judge and questioning by interested persons is allowed on crucial issues, the proceeding is informal and legislative in type. The Agency's intent, in essence, is to provide interested persons with an opportunity to make effective oral presentations that can be carried out expeditiously in the absence of procedural restraints or rigid procedures that might unduly impede or protract the rulemaking process.

Additionally, since the hearing is primarily for information gathering and clarification, it is an informal administrative proceeding rather than adjudicative one; the technical rules of evidence, for example, do not apply. The regulations that govern hearings and the pre-hearing guidelines to be issued for this hearing will ensure fairness and due process and also facilitate the development of a clear, accurate and complete record. Those rules and guidelines will be interpreted in a manner that furthers that development. Thus, questions of relevance, procedure and participation generally will be decided so as to favor development of the record.

The hearing will be conducted in accordance with 29 CFR part 1911. It should be noted that § 1911.4 specifies that the Assistant Secretary may upon reasonable notice issue alternative procedures to expedite proceedings or for other

good cause. The hearing will be presided over by an Administrative Law Judge who makes no decision or recommendation on the merits of OSHA's proposal. The responsibility of the Administrative Law Judge is to ensure that the hearing proceeds at a reasonable pace and in an orderly manner. The Administrative Law Judge, therefore, will have all the powers necessary and appropriate to conduct a full and fair informal hearing as provided in 29 CFR part 1911, including the powers:

1. To regulate the course of the proceedings;

2. To dispose of procedural requests, objections and comparable matters;

3. To confine the presentations to the matters pertinent to the issues raised;

4. To regulate the conduct of those present at the hearing by appropriate means;

5. In the Judge's discretion, to question and permit the questioning of any witnesses and to limit the time for questioning; and

6. In the Judge's discretion, to keep the record open for a reasonable, stated time (known as the post-hearing comment period) to receive written information and additional data, views and arguments from any person who has participated in the oral proceedings.

OSHA recognizes that there may be interested persons or organizations who, through their knowledge of the subject matter or their experience in the field, would wish to endorse or support the whole proposal or certain provisions of the proposal. OSHA welcomes such supportive comments, including any pertinent data and cost information which may be available, in order that the record of this rulemaking will present a balanced picture of public response on the issues involved.

At the close of the hearing, the Administrative Law Judge will set a post-hearing comment period for those persons participating in the hearing. The first part of that period will be for the submission of additional data and information to OSHA. The second part will be for the submission of briefs, arguments and summations. Only those persons who have submitted a proper Notice of Intention to Appear at the hearing will be entitled to participate in the posthearing comment period.

F. Certification of Record and Final Determination After the Informal Public Hearing

Following the close of the hearing and post-hearing comment period, the presiding Administrative Law Judge will certify the record to the Assistant Secretary of Labor for Occupational Safety and Health. The Administrative Law Judge does not make or recommend any decisions as to the content of the final standard.

The proposed standard will be reviewed in light of all oral and written submissions received as part of the record, and a permanent Ergonomics Program Standard will be issued, based upon the entire record in the proceeding, including the written comments and data received from the public.

XVI. OMB Review under the Paperwork Reduction Act of 1995

This proposed ergonomics program standard contains collections of information that are subject to review by the Office of Management and Budget (OMB) under the Paperwork Reduction Act of 1995 (PRA'95), 44 U.S.C. 3501 *et seq.* and its regulation at 5 CFR part 1320. PRA'95 defines collection of information to mean, "the obtaining, causing to be obtained, soliciting, or requiring the disclosure to third parties or the public of facts or opinions by or for an agency regardless of form or format." [44 U.S.C. 3502(3) (A)].

The title, description of the need for and proposed use of the information, summary of the collections of information, description of the respondents, and frequency of response of the information collection are described below with an estimate of the annual cost and reporting burden as required by $\S 1320.5(a)(1)(iv)$ and $\S 1320.8(d)(2)$. Reporting burden includes the time for reviewing instructions, gathering and maintaining the data needed, and completing and reviewing the collection of information.

OSHA invites comments on whether the proposed collection of information:

(1) Ensures that the collection of information is necessary for the proper performance of the functions of the agency, including whether the information will have practical utility;

(2) Estimates the projected burden accurately, including the validity of methodology and assumptions used;

(3) Enhances the quality, utility, and clarity of the information to be collected; and

(4) Minimizes the burden of the collection of information on those who are to respond, including through the use of appropriate automated, electronic, mechanical, or other technological collection techniques or other forms of information technology, *e.g.*, permitting electronic submissions of responses.

Title: The ergonomics program standard Subpart Y, 29 CFR 1910.900 through 1910.945.

Description: The proposed ergonomics program standard is an occupational safety and health standard that will address the significant risk of work-related musculoskeletal disorders (MSDs) confronting employees in various jobs in general industry workplaces. The standard's information collection requirements are essential components that will assist both employers and their employees in identifying MSDs as well as identifying means to take to reduce or eliminate MSDs. OSHA compliance officers will use some of the information in their enforcement of the standard.

Summary of the Collections of Information: The collections of information contained in the standard are for establishing and evaluating an ergonomics program, and for developing and maintaining records associated with the ergonomic program standard. The following ergonomics program elements contain collections of information:

1. Management Leadership and Employee Participation (sections 1910.911 through 1910.913);

2. Hazard Information and Reporting (sections 1910.914 through 1910.916);

3. Job Hazard Analysis and Control (sections 1910.917 through 1910.922);

4. MSD Management (sections 1910.929 through 1910.935); and

5. Program Evaluation (sections 1910.936 through 1910.938).

Records, as identified in sections 1910.939 through 1910.940, include employee reports of MSDs and the employer's response, job hazard analysis results, hazard control, quick fix process, ergonomics program evaluation and MSD management records.

Respondents: Employers in general industry whose employees work in manufacturing jobs or manual handling

jobs, or general industry employers whose employees report an MSD as defined in the proposal.

Frequency of Response: Frequency of response will be determined by whether the employer has manufacturing and/or manual handling jobs, the number of MSDs reported, and actions the employer will take in response to the MSD; that is, whether the employer chooses to use a quick fix option, or must establish an ergonomics program.

Average Time per Response: Time per response varies, from minimal recordkeeping for a quick fix MSD situation, to establishing and implementing a complete ergonomics program.

Total Burden Hours: Approximately 21,402,291 hours.

Estimated Costs (Operating and Maintenance): \$513,332,000 (purchasing services).

The Agency has submitted a copy of the information collection request to OMB for its review and approval. Interested parties are requested to send comments regarding this information collection to the Office of Information and Regulatory Affairs, Attn. OSHA Desk Officer, OMB, New Executive Office Building, 725 17th Street NW, Room 10235, Washington, DC 20503.

Comments submitted in response to this notice will be summarized and/or included in the request for Office of Management and Budget approval of the final information collection request: they will also become a matter of public record.

Copies of the referenced information collection request are available for inspection and copying in the OSHA Docket Office and will be mailed immediately to persons who request copies by telephoning Todd Owen or Barbara Bielaski at (202) 693–2444. For electronic copies of the ergonomics information collection request, contact the OSHA webpage on the Internet at http://www.osha.gov/. Copies of the information collection request are also available at the OMB docket office.

XVII. Authority and Signature

This document was prepared under the direction of Charles N. Jeffress, Assistant Secretary of Labor for Occupational Safety and Health, U.S. Department of Labor, 200 Constitution Avenue, NW, Washington, DC 20210.

Pursuant to sections 4, 6 and 8, Occupational Safety and Health Act, 29 U.S.C. 653, 655, 657, Secretary of Labor's Orders Nos. 12–71 (36 FR 8754, 8–76 (41 FR 25059), 9–83 (48 FR 35736), 1–90 (55 FR 9033), or 6–96 (62 FR 111), as applicable, and 29 CFR Part 1911; 29 CFR part 1910 is amended as set forth below.

List of Subjects in 29 CFR Part 1910

Ergonomics program, Health, Musculoskeletal disorders, Health, Occupational safety and health, Reporting and recordkeeping requirements.

Signed, at Washington, DC, this 1st day of November, 1999.

Charles N. Jeffress,

Assistant Secretary of Labor for Occupational Safety and Health.

XVIII. The Proposed Standard

General Industry

The Occupational Safety and Health Administration proposes to amend Part 1910 of title 29 of the Code of Federal Regulations as follows:

PART 1910-[AMENDED]

1. New Subpart Y of 29 CFR Part 1910 is added to read as follows:

Subpart Y—Ergonomics Program Standard

Sec. 1910.900 Table of contents

Does This Standard Apply to Me?

- 1910.901 Does this standard apply to me? 1910.902 Does this standard allow me to rule out some MSDs?
- 1910.903 Does this standard apply to the entire workplace or to other workplaces in the company?
- 1910.904 Are there areas this standard does not cover?

How Does This Standard Apply to Me?

- 1910.905 What are the elements of a complete ergonomics program? 1910.906 How does this standard apply to manufacturing and
- manual handling jobs? 1910.907 How does this standard apply to other jobs in general
- industry?
- 1910.908 How does this standard apply if I already have an ergonomics program?
- 1910.909 May I use a Quick Fix instead of setting up a full ergonomics program?
- 1910.910 What must I do if the Quick Fix does not work?

Management Leadership and Employee Participation

- 1910.911 What is my basic obligation?
- 1910.912 What must I do to provide management leadership?
- 1910.913 What ways must employees have to participate in the ergonomics program?

Hazard Information and Reporting

- 1910.914 What is my basic obligation?
- 1910.915 What information must I provide to employees?
- 1910.916 What must I do to set up a reporting system?

Job Hazard Analysis and Control

- 1910.917 What is my basic obligation?
- 1910.918 What must I do to analyze a problem job?
- 1910.919 What hazard control steps must I follow?
- 1910.920 What kinds of controls must I use?
- 1910.921 How far must I go in eliminating or materially reducing MSD hazards when a covered MSD occurs?
- 1910.922 What is the "incremental abatement process" for materially reducing MSD hazards?

Training

- 1910.923 What is my basic obligation?
- 1910.924 Who must I train?
- 1910.925 What subjects must training cover?
- 1910.926 What must I do to ensure that employees understand the training?
- 1910.927 When must I train employees?
- 1910.928 Must I retrain employees who have received training already?

MSD Management

- 1910.929 What is my basic obligation?
- 1910.930 How must I make MSD management available?
- 1910.931 What information must I provide to the health care professional (HCP)?
- 1910.932 What must the HCP's written opinion contain?
- 1910.933 What must I do if temporary work restrictions are needed? 1910.934 How long must I maintain the employee's work restriction protection when an employee is on temporary work
 - restrictions?
- 1910.935 May I offset an employee's WRP if the employee receives workers' compensation or other income?

Program Evaluation

- 1910.936 What is my basic obligation?
- 1910.937 What must I do to evaluate my ergonomics program?
- 1910.938 What must I do if the evaluation indicates that my program has deficiencies?

What Records Must I Keep?

1910.939 Do I have to keep records of the ergonomics program? 1910.940 What records must I keep and for how long?

When Must My Program be in Place?

- 1910.941 When does this standard become effective?
- 1910.942 When do I have to be in compliance with this standard?
- 1910.943 What must I do if some or all of the compliance deadlines have passed before a covered MSD is reported?
- 1910.944 May I discontinue certain aspects of my program if covered MSDs no longer are occurring?

Definitions

1910.945 What are the key terms in this standard?

Subpart Y—Ergonomics Program Standard

Authority: Secs. 4, 6 and 8, Occupational Safety and Health Act, 29 U.S.C. 653, 655, 657, Secretary of Labor's Orders Nos. 12-71 (36 FR 8754), 8-76 (41 FR 25059), 9-83 (48 FR 35736), 1-90 (55 FR 9033), or 6-96 (62 FR 111), as applicable; and 29 CFR Part 1911.

§1910.900 Table of contents.

This section is the table of contents for the sections in Subpart Y:

Does This Standard Apply to Me?

Sec.

- 1910.901 Does this standard apply to me?
- 1910.902 Does this standard allow me to rule out some MSDs?
- 1910.903 Does this standard apply to the entire workplace or to other workplaces in the company?

1910.904 Are there areas this standard does not cover?

How Does This Standard Apply to Me?

1910.905 What are the elements of a complete ergonomics program? 1910.906 How does this standard apply to manufacturing and

- manual handling jobs? 1910.907 How does this standard apply to other jobs in general
- industry?
- 1910.908 How does this standard apply if I already have an ergonomics program?
- 1910.909 May I use a Quick Fix instead of setting up a full ergonomics program?
- 1910.910 What must I do if the Quick Fix does not work?

Management Leadership and Employee Participation

- 1910.911 What is my basic obligation?
- 1910.912 What must I do to provide management leadership?
- 1910.913 What ways must employees have to participate in the ergonomics program?

Hazard Information and Reporting

1910.914 What is my basic obligation?

- 1910.915 What information must I provide to employees?
- 1910.916 What must I do to set up a reporting system?

Job Hazard Analysis and Control

- 1910.917 What is my basic obligation?
- 1910.918 What must I do to analyze a problem job?
- 1910.919 What hazard control steps must I follow?
- 1910.920 What kinds of controls must I use?
- 1910.921 How far must I go in eliminating or materially reducing MSD hazards when a covered MSD occurs?
- 1910.922 What is the "incremental abatement process" for materially reducing MSD hazards?

Training

- 1910.923 What is my basic obligation?
- 1910.924 Who must I train?
- 1910.925 What subjects must training cover?
- 1910.926 What must I do to ensure that employees understand the training?
- 1910.927 When must I train employees?
- 1910.928 Must I retrain employees who have received training already?

MSD Management

- 1910.929 What is my basic obligation?
- 1910.930 How must I make MSD management available?
- 1910.931 What information must I provide to the health care professional (HCP)?
- 1910.932 What must the HCP's written opinion contain?
- 1910.933 What must I do if temporary work restrictions are needed?
- 1910.934 How long must I maintain the employee's work restriction protection when an employee is on temporary work restrictions?
- 1910.935 May I offset an employee's WRP if the employee receives workers' compensation or other income?

Program Evaluation

- 1910.936 What is my basic obligation?
- 1910.937 What must I do to evaluate my ergonomics program?
- 1910.938 What must I do if the evaluation indicates that my program has deficiencies?

What Records Must I Keep?

1910.939 Do I have to keep records of the ergonomics program? 1910.940 What records must I keep and for how long?

When Must My Program be in Place?

1910.941 When does this standard become effective?

- 1910.942 When do I have to be in compliance with this standard? 1910.943 What must I do if some or all of the compliance deadlines
- have passed before a covered MSD is reported? 1910.944 May I discontinue certain aspects of my program if
- covered MSDs no longer are occurring?

Definitions

1910.945 What are the key terms in this standard?

Note to § 1910.900: In this standard, the terms that are defined in § 1910.945 are put in "quotations" the first time they appear.

Does This Standard Apply to Me?

§1910.901 Does this standard apply to me?

This standard applies to employers in general industry whose employees work in "manufacturing jobs" or "manual handling jobs," or report "musculoskeletal disorders (MSDs)" that meet the criteria of this standard. This standard applies to the following "jobs":

(a) *Manufacturing jobs.* Manufacturing jobs are production jobs in which employees perform the "physical work activities" of producing a product and in which these activities make up a significant amount of their worktime;

(b) *Manual handling jobs.* Manual handling jobs are jobs in which employees perform forceful lifting/lowering, pushing/pulling, or carrying. Manual handling jobs include only those jobs in which forceful manual handling is a core element of the employee's job; and

Note to paragraphs (a) and (b): Although each manufacturing and manual handling job must be considered on the basis of its actual physical work activities and conditions, the definitions section of this standard (§ 1910.945) includes a list of jobs that are typically included in and excluded from these definitions.

(c) *Jobs with a musculoskeletal disorder.* Jobs with an MSD are those jobs in which an employee reports an MSD that meets all of these criteria:

(1) The MSD is reported after [the effective date of the final rule];

(2) The MSD is an "OSHA recordable MSD," or one that would be recordable if "you" were required to keep OSHA injury and illness records; and

(3) The MSD also meets the screening criteria in § 1910.902.

Note to paragraph (c): In this standard, the term "covered MSD" refers to a musculoskeletal disorder that meets the requirements of this section.

§1910.902 Does this standard allow me to rule out some MSDs?

Yes. The standard only covers those OSHA recordable MSDs that also meet these screening criteria:

(a) The physical work activities and conditions in the job are reasonably likely to cause or contribute to the type of MSD reported; and

(b) These activities and conditions are a core element of the job and/or make up a significant amount of the employee's worktime.

§ 1910.903 Does this standard apply to the entire workplace or to other workplaces in the company?

No. This standard is job-based. It only applies to the jobs specified in § 1910.901, not to your entire workplace or to other workplaces in your company.

§1910.904 Are there areas this standard does not cover?

Yes. This standard does not apply to agriculture, construction or maritime operations.

How Does This Standard Apply to Me?

§ 1910.905 What are the elements of a complete ergonomics program?

In this standard, a full "ergonomics" program consists of these six program elements:

(a) Management Leadership and Employee Participation;

(b) Hazard Information and Reporting;

(c) Job Hazard Analysis and Control;

(d) Training;

(e) "MSD Management," and

(f) Program Evaluation.

§1910.906 How does this standard apply to manufacturing and manual handling jobs?

You must:

(a) Implement the first two elements of the ergonomics program (Management Leadership and Employee Participation, and Hazard Information and Reporting) even if no MSD has occurred in those jobs.

(b) Implement the other program elements when either of the following occurs in those jobs (unless you "eliminate MSD hazards" using the Quick Fix option in § 1910.909):

(1) A covered MSD is reported; or

(2) "Persistent MSD symptoms" are reported plus:

(i) You "have knowledge" that an MSD hazard exists in the job;

(ii) Physical work activities and conditions in the job are reasonably likely to cause or contribute to the type of "MSD symptoms" reported; and

(iii) These activities and conditions are a core element of the job and/or make up a significant amount of the employee's worktime.

Note to § 1910.906: "Covered MSD" refers to MSDs that meet the criteria in § 1910.901(c). As it applies to manufacturing and manual handling jobs, "covered MSD" also refers to persistent MSD symptoms that meet the criteria of this section.

§ 1910.907 How does this standard apply to other jobs in general industry?

In other jobs in general industry, you must comply with all of the program elements in the standard when a covered MSD is reported (unless you eliminate the MSD hazards using the Quick Fix option).

\$ 1910.908 $\:$ How does this standard apply if I already have an ergonomics program?

If you already have an ergonomics program for the jobs this standard covers, you may continue that program, even if it differs from the one this standard requires, provided you show that:

(a) Your program satisfies the basic obligation section of each program element in this standard, and you are in compliance with the recordkeeping requirements of this standard (§§ 1910.939 and 1910.940);

(b) You have implemented and evaluated your program and controls before [the effective date of the final rule]; and

(c) The evaluation indicates that the program elements are functioning properly and that you are in compliance with the control requirements in § 1910.921.

§ 1910.909 May I use a Quick Fix instead of setting up a full ergonomics program?

Yes. A Quick Fix is a way to fix a "problem job" quickly and completely. If you "eliminate MSD hazards" using a Quick Fix, you do not have to set up the full ergonomics program this standard requires. You must do the following when you Quick Fix a problem job:

(a) Promptly make available the MSD management this standard requires;

(b) Consult with employee(s) in the problem job about the physical work activities or conditions of the job they associate with the difficulties, observe the employee(s) performing the job to identify whether any risk factors are present, and ask employee(s) for recommendations for eliminating the MSD hazard;

(c) Put in Quick Fix controls within 90 days after the covered MSD is identified, and check the job within the next 30 days to determine whether the controls have eliminated the hazard;

(d) Keep a record of the Quick Fix controls; and

(e) Provide the hazard information this standard requires to employee(s) in the problem job within the 90-day period.

Note to § 1910.909: If you show that the MSD hazards only pose a risk to the employee with the covered MSD, you may limit the Quick Fix to that individual employee's job.

§1910.910 What must I do if the Quick Fix does not work?

You must set up the complete ergonomics program if either of these occurs:

(a) The Quick Fix controls do not eliminate the MSD hazards within the Quick Fix deadline (within 120 days after the covered MSD is identified); or

(b) Another covered MSD is reported in that job within 36 months.

Note to § 1910.910: Exception: If a second covered MSD occurs in that job resulting from different physical work activities and conditions, you may use the Quick Fix a second time.

Management Leadership and Employee Participation

§1910.911 What is my basic obligation?

You must demonstrate management leadership of your ergonomics program. Employees (and their designated

representatives) must have ways to report "MSD signs" and "MSD symptoms;" get responses to reports; and be involved in developing, implementing and evaluating each element of your program. You must not have policies or practices that discourage employees from participating in the program or from reporting MSDs signs or symptoms.

§1910.912 What must I do to provide management leadership?

You must:

(a) Assign and communicate responsibilities for setting up and managing the ergonomics program so managers, supervisors and employees know what you expect of them and how you will hold them accountable for meeting those responsibilities;

(b) Provide those persons with the authority, "resources," information and training necessary to meet their responsibilities;

(c) Examine your existing policies and practices to ensure that they encourage and do not discourage reporting and participation in the ergonomics program; and

(d) Communicate "periodically" with employees about the program and their concerns about MSDs.

§ 1910.913 What ways must employees have to participate in the ergonomics program?

Employees (and their designated representatives) must have:

(a) A way to report MSD signs and symptoms;

(b) Prompt responses to their reports;

(c) Access to this standard and to information about the ergonomics program; and

(d) Ways to be involved in developing, implementing and evaluating each element of the ergonomics program.

Hazard Information and Reporting

§1910.914 What is my basic obligation?

You must set up a way for employees to report MSD signs and symptoms and to get prompt responses. You must evaluate employee reports of MSD signs and symptoms to determine whether a covered MSD has occurred. You must periodically provide information to employees that explains how to identify and report MSD signs and symptoms.

§1910.915 What information must I provide to employees?

You must provide this information to current and new employees:

(a) Common MSD hazards;

(b) The signs and symptoms of MSDs, and the importance of reporting them early;

(c) How to report MSD signs and symptoms; and

(d) A summary of the requirements of this standard.

§1910.916 What must I do to set up a reporting system?

You must:

(a) Identify at least one person to receive and respond to employee reports, and to take the action this standard requires.

(b) Promptly respond to employee reports of MSD signs or symptoms in accordance with this standard.

Job Hazard Analysis and Control

§1910.917 What is my basic obligation?

You must analyze the problem job to identify the "ergonomic risk factors" that result in MSD hazards. You must eliminate the MSD hazards, reduce them to the extent feasible, or materially reduce them using the incremental abatement process in this standard. If you show that the MSD hazards only pose a risk to the employee with the covered MSD, you may limit the job hazard analysis and control to that individual employee's job.

§1910.918 What must I do to analyze a problem job?

You must:

(a) Include in the job hazard analysis all of the employees in the problem job or those who represent the range of physical capabilities of employees in the job;

(b) Ask the employees whether performing the job poses physical difficulties and, if so, which physical work activities or conditions of the job they associate with the difficulties;

(c) Observe the employees performing the job to identify which of the following physical work activities, workplace conditions and ergonomic risk factors are present:

PHYSICAL WORK ACTIVI- TIES AND CONDITIONS	ERGONOMIC RISK FAC- TORS THAT MAY BE PRESENT
 (1) Exerting considerable physical effort to complete a motion 	(i) Force(ii) Awkward postures(iii) Contact stress
(2) Doing same motion over and over again	(i) Repetition(ii) Force(iii) Awkward postures(iv) Cold temperatures
(3) Performing motions con- stantly without short pauses or breaks in be- tween	 (i) Repetition (ii) Force (iii) Awkward postures (iv) Static postures (v) Contact stress (vi) Vibration
(4) Performing taks that in- volve long reaches	(i) Awkward postures(ii) Static postures(iii) Force
(5) Working surfaces are too high or too low	(i) Awkward postures(ii) Static postures(iii) Force(iv) Contact stress
(6) Maintaining same posi- tion or posture while per- forming tasks	(i) Awkward posture(ii) Static postures(iii) Force(iv) Cold temperatures
(7) Sitting for a long time	(i) Awkward posture(ii) Static postures(iii) Contact stress

PHYSICAL WORK ACTIVI- TIES AND CONDITIONS	ERGONOMIC RISK FAC- TORS THAT MAY BE PRESENT
(8) Using hand and power tools	 (i) Force (ii) Awkward postures (iii) Static postures (iv) Contact stress (v) Vibration (vi) Cold temperatures
(9) Vibrating working sur- faces, machinery or vehi- cles	(i) Vibration (ii) Force (iii) Cold temperatures
(10) Workstation edges or objects press hard into muscles or tendons	(i) Contact stress
(11) Using hand as a ham- mer	(i) Contact stress (ii) Force
(12) Using hands or body as clamp to hold object while performing tasks	(i) Force(ii) Static postures(iii) Akward postures(iv) Contact stress
(13) Gloves are bulky, too large or too small	(i) Force (ii) Contact stress
	HANDLING ng/pulling and carrying)
(14) Objects or people moved are heavy	 (i) Force (ii) Repetition (iii) Awkward postures (iv) Static postures (v) Contact stress
(15) Horizontal reach is long (Distance of hands from body to grasp object to be handled)	 (i) Force (ii) Repetition (iii) Awkward postures (iv) Static postures (v) Contact stress
(16) Vertical reach is below knees or above the shoul- ders (Distance of hands above the ground when the object is grasped or released)	 (i) Force (ii) Repetition (iii) Awkward postures (iv) Static postures (v) Contact stress
(17) Objects or people are moved significant distance	 (i) Force (ii) Repetition (iii) Awkward postures (iv) Static postures (v) Contact stress
(18) Bending or twisting dur- ing manual handling	(i) Force(ii) Repetition(iii) Awkward postures(iv) Static postures
(19) Object is slippery or has no handles	(i) Force(ii) Repetition(iii) Awkward postures(iv) Static postures

PHYSICAL WORK ACTIVI- TIES AND CONDITIONS	ERGONOMIC RISK FAC- TORS THAT MAY BE PRESENT
(20) Floor surfaces are un- even, slippery or sloped	(i) Force(ii) Repetition(iii) Awkward postures(iv) Static postures

(d) Evaluate the ergonomic risk factors in the job to determine the MSD hazards associated with the covered MSD. As necessary, evaluate the duration, frequency and magnitude of employee exposure to the risk factors.

§1910.919 What hazard control steps must I follow? You must:

(a) Ask employees in the problem job for recommendations about eliminating or materially reducing the MSD hazards;

(b) Identify, assess and implement feasible controls (interim and/or permanent) to eliminate or materially reduce the MSD hazards. This includes prioritizing the control of hazards, where necessary;

(c) Track your progress in eliminating or materially reducing the MSD hazards. This includes consulting with employees in problem jobs about whether the implemented controls have eliminated or materially reduced the hazards; and

(d) Identify and evaluate MSD hazards when you change, design or purchase equipment or processes in problem jobs.

§ 1910.920 What kinds of controls must I use?

(a) In this standard, you must use any combination of "engineering," "administrative" and/or "work practice controls" to eliminate or materially reduce MSD hazards. Engineering controls, where feasible, are the preferred method for eliminating or materially reducing MSD hazards. However, administrative and work practice controls also may be important in addressing MSD hazards.

(b) "Personal protective equipment" (PPE) may be used to supplement engineering, work practice and administrative controls, but may only be used alone where other controls are not feasible. Where PPE is used, you must provide it at "no cost to employees."

Note to § 1910.920: Back belts/braces and wrist braces/splints are not considered PPE for the purposes of this standard.

§ 1910.921 How far must I go in eliminating or materially reducing MSD hazards when a covered MSD occurs?

The occurrence of a covered MSD in a problem job is not itself a violation of this standard. You must comply with one of the following:

(a) You implement controls that materially reduce the MSD hazards using the incremental abatement process in § 1910.922; or

Note to paragraph (a): "Materially reduce MSD hazards" means to reduce the duration, frequency and/or magnitude of exposure to one or more ergonomic risk factors in a way that is reasonably anticipated to significantly reduce the likelihood that covered MSDs will occur.

(b) You implement controls that reduce the MSD hazards to the extent feasible. Then, you periodically look to see whether additional controls are now feasible and, if so, you implement them promptly; or

(c) You implement controls that eliminate the MSD hazards in the problem job.

Note to paragraph (c): "Eliminate MSD hazards" means that you eliminate employee exposure to ergonomic risk factors associated with the covered MSD, or you reduce employee exposure to the risk factors to such a degree that a covered MSD is no longer reasonably likely to occur.

§1910.922 What is the "incremental abatement process" for materially reducing MSD hazards?

You may materially reduce MSD hazards using the following incremental abatement process:

(a) When a covered MSD occurs, you implement one or more controls that materially reduce the MSD hazards; and

(b) If continued exposure to MSD hazards in the job prevents the injured employee's condition from improving or another covered MSD occurs in that job, you implement additional feasible controls to materially reduce the hazard further; and

(c) You do not have to put in further controls if the injured employee's condition improves and no additional covered MSD occurs in the job. However, if the employee's condition does not improve or another covered MSD occurs, you must continue this incremental abatement process if other feasible controls are available.

Training

§1910.923 What is my basic obligation?

You must provide training to employees so they know about MSD hazards and your ergonomics program and measures for eliminating or materially reducing the hazards. You must provide training initially, periodically, and at least every 3 years at no cost to employees.

§1910.924 Who must I train?

You must train:

(a) Employees in problem jobs;

(b) Supervisors of employees in problem jobs; and

(c) Persons involved in setting up and managing the ergonomics program, except for any outside consultant you may use.

§1910.925 What subjects must training cover?

This table specifies the subjects training must cover:

YOU MUST PROVIDE TRAINING FOR	SO THAT THEY KNOW
(a) Employees in problem jobs and their supervisiors	 How to recognize MSD signs and symptoms; How to report MSD signs and symptoms, and the importance of early reporting; MSD hazards in their jobs and the measures they must follow to protect themselves from exposure to MSD hazards; Job-specific controls implemented in their jobs; The ergonomics program and their role in it; and The requirements of this standard.

YOU MUST PROVIDE TRAINING FOR	SO THAT THEY KNOW
(b) Persons involved in set- ting up and managing the ergonomics program	 The subjects above; How to set up and manage an ergonomics program; How to identify and analyze MSD hazards and measures to eliminate or materially reduce the hazards; and How to evaluate the effectiveness of ergonomics programs and controls.

§1910.926 What must I do to ensure that employees understand the training?

You must provide training and information in language that employees understand. You also must give employees an opportunity to ask questions and receive answers.

§1910.927 When must I train employees?

This table specifies when you must train employees:

IF YOU HAVE	THEN YOU MUST PRO- VIDE TRAINING AT THESE TIMES
(a) Employees in problem jobs and their supervisors	 When a problem job is identifed; When initially assigned to a problem job; Periodically as needed (<i>e.g.</i>, when new hazards are identified in a problem job or changes are made to a problem job that may increase exposure to MSD hazards); and At least every 3 years.
(b) Persons involved in set- ting up and managing the ergonomics program	 When they are initially assigned to setting up and managing the ergonomics program; Periodically as needed (<i>e.g.</i>, when evaluation re- veals significant defi- ciencies in the program, when significant changes are made in the ergonomics program); and At least every 3 years.

§ 1910.928 Must I retrain employees who have received training already?

No. You do not have to provide initial training to current employees, new employees and persons involved in setting up and managing the ergonomics programs if they have received training in the subjects this standard requires within the last 3 years. However, you must provide initial training in the subjects in which they have not been trained.

MSD Management

§1910.929 What is my basic obligation?

You must make MSD management available promptly whenever a covered MSD occurs. You must provide MSD management at no cost to employees. You must provide employees with the temporary "work restrictions" and "work restriction protection (WRP)" this standard requires.

§1910.930 How must I make MSD management available?

You must:

(a) Respond promptly to employees with covered MSDs to prevent their condition from getting worse;

(b) Promptly determine whether temorary work restrictions or other measures are necessary;

(c) When necessary, provide employees with prompt access to a "health care professional" (HCP) for evaluation, management and "follow-up,"

(d) Provide the HCP with the information necessary for conducting MSD management; and

(e) Obtain a written opinion from the HCP and ensure that the employee is also promptly provided with it.

§1910.931 What information must I provide to the health care professional (HCP)?

You must provide:

(a) A description of the employee's job and information about the MSD hazards in it;

(b) A description of available work restrictions that are reasonably likely to fit the employee's capabilities during the recovery period;

(c) A copy of this MSD management section and a summary of the requirements of this standard;

(d) Opportunities to conduct workplace walkthroughs.

§1910.932 What must the HCP's written opinion contain?

The written opinion must contain:

(a) The HCP's opinion about the employee's medical conditions related to the MSD hazard in the employee's job.

(1) You must instruct the HCP that any findings, diagnoses or information not related to workplace exposure to MSD hazards must remain confidential and must not be put in the written opinion or communicated to you.

(2) To the extent permitted and required by law, you must ensure employee privacy and confidentiality regarding medical conditions related to workplace exposure to MSD hazards that are identified during the MSD management process;

(b) Any recommended temporary work restrictions and follow-up;

(c) A statement that the HCP informed the employee about the results of the evaluation and any medical conditions resulting from exposure to MSD hazards that require further evaluation or treatment;

(d) A statement that the HCP informed the employee about other physical activities that could aggravate the covered MSD during the recovery period.

\$ 1910.933 What must I do if temporary work restrictions are needed?

You must:

(a) *Work restrictions.* Provide temporary work restrictions, where necessary, to employees with covered MSDs. Where

you have referred the employee to a HCP, you must follow the temporary work restriction recommendations in the HCP's written opinion;

(b) *Follow-up*. Ensure that appropriate follow-up is provided during the recovery period; and

(c) *Work restriction protection (WRP).* Maintain the employee's WRP while temporary work restrictions are provided. You may condition the provision of WRP on the employee's participation in the MSD management this standard requires.

§ 1910.934 How long must I maintain the employee's work restriction protection when an employee is on temporary work restriction?

You must maintain the employee's WRP until the FIRST of these occurs:

(a) The employee is determined to be able to return to the job;

(b) You implement measures that eliminate the MSD hazards or materially reduce them to the extent that the job does not pose a risk of harm to the injured employee during the recovery period; or

(c) 6 months have passed.

§ 1910.935 May I offset an employee's WRP if the employee receives workers' compensation or other income?

Yes. You may reduce the employee's WRP by the amount the employee receives during the work restriction period from:

(a) Workers' compensation payments for lost earnings;

(b) Payments for lost earnings from a compensation or insurance program that is publicly funded or funded by you; and

(c) Income from a job taken with another employer that was made possible because of the work restrictions.

Program evauation

§1910.936 What is my basic obligation?

You must evaluate your ergonomics program periodically, and at least every 3 years, to ensure that it is in compliance with this standard.

§ 1910.937 What must I do to evaluate my ergonomics program?

You must:

(a) Consult with employees in problem jobs to assess their views on the effectiveness of the program and to identify any significant deficiencies in the program;

(b) Evaluate the elements of your program to ensure they are functioning properly; and

(c) Evaluate the program to ensure it is eliminating or materially reducing MSD hazards.

§ 1910.938 What must I do if the evaluation indicates my program has deficiencies?

If your evaluation indicates that your program has deficiencies, you must promptly take action to correct those deficiencies so that your program is in compliance with this standard.

What Records Must I Keep?

§ 1910.939 Do I have to keep records of the ergonomics program?

You only have to keep records if you had 10 or more employees (including part-time employees and employees

provided through personnel services) on any one day during the preceding calendar year.

§1910.940 What records must I keep and for how long?

This table specifies the records you must keep and how long you must keep them:

YOU MUST KEEP THESE RECORDS	FOR AT LEAST
(a) Employee reports and your responses	3 years
(b) Job hazard analysis	3 years or until replaced by updated records, which- ever comes first
(c) Hazard control records	3 years or until replaced by updated records, which- ever comes first
(d) Quick Fix control records	3 years or until replaced by updated records, which- ever comes first
(e) Ergonomics program evaluation	3 years or until replaced by updated records, which- ever comes first
(f) MSD management records	The duration of the injured employee's employment plus 3 years

Note to § 1910.940: The record retention period in this standard is shorter than that required by OSHA's rule on Access to Employee Exposure and Medical Records (29 CFR 1910.1020). However, you must comply with the other requirements of that rule.

When Must My Program Be In Place?

§1910.941 When does this standard become effective?

This standard becomes effective 60 days after [publication date of final rule].

§ 1910.942 When do I have to be in compliance with this standard?

This standard provides start-up time for setting up the ergonomics program and putting in controls in problem jobs. You must comply with the requirements of this standard, including recordkeeping, by the deadlines in this table:

YOU MUST COMPLY WITH THESE REQUIREMENTS AND RELATED RECORD- KEEPING	NO LATER THAN
(a) MSD management	Promptly when an MSD is reported
(b) Management leadership and employee participa- tion	[1 year after the effective date of the final rule]
(c) Hazard information and reporting	[1 year after the effective date of the final rule]
(d) Job hazard analysis	[2 years after the effective date of the final rule]

YOU MUST COMPLY WITH THESE REQUIREMENTS AND RELATED RECORD- KEEPING	NO LATER THAN
(e) Interim controls	[2 years after the effective date of the final rule]
(f) Training	[2 years after the effective date of the final rule]
(g) Permanent controls	[3 years after the effective date of the final rule]
(h) Program evaluation	[3 years after the effective date of the final rule]

Note to § 1910.942: The compliance deadlines in this section do not apply if you are using a Quick Fix.

§ 1910.943 What must I do if some or all of the compliance deadlines have passed before a covered MSD is reported?

If the compliance start-up deadline has passed before you must comply with a particular element of this standard, you may take the following additional time to comply with that element and the related recordkeeping:

YOU MUST COMPLY WITH THESE REQUIREMENTS AND RELATED RECORD- KEEPING	WITHIN
(a) MSD management	5 days
(b) Management leadership and employee participa- tion	30 days (In manufacturing and manual handling jobs, these requirements must be implemented by [1 year after the effective date of the final rule])
(c) Hazard information and reporting	30 days (In manufacturing and manual handling jobs, these requirements must be implemented by [1 year after the effective date of the final rule])
(d) Job hazard analysis	60 days
(e) Interim controls	90 days
(f) Training	90 days
(g) Permanent controls	1 year
(h) Program evaluation	1 year

Note to § 1910.943: The compliance deadlines in this section do not apply if you are using a Quick Fix.

§ 1910.944 May I discontinue certain aspects of my program if covered MSDs no longer are occurring?

Yes. However, as long as covered MSDs are reported in a job, you must maintain all the elements of the ergonomics program for that job. If you eliminate or materially reduce the MSD hazards and no covered MSD is reported for 3 years, you only have to continue the elements in this table:

IF YOU ELIMINATE OR MATERIALLY REDUCE THE HAZARDS AND NO COVERED MSD IS RE- PORTED FOR 3 YEARS IN	THEN YOU MAY STOP ALL EXCEPT THE FOL- LOWING PARTS OF YOUR PROGRAM IN THAT JOB
(a) A manufacturing or man- ual handling job	 Management leadership and employee participa- tion Hazard information and reporting Maintenance of imple- mented controls and train- ing related to the controls.
(b) Other jobs in general in- dustry where a covered MSD had been reported	Maintenance of controls and training related to the con- trols.

Definitions

§910.945 What are the key terms in this standard?

Administrative controls are changes in the way that work in a job is assigned or scheduled that reduce the magnitude, frequency or duration of exposure to ergonomic risk factors. Examples of administrative controls for MSD hazards include:

(1) Employee rotation;

(2) Job task enlargement;

(3) Alternative tasks;

(4) Employer-authorized changes in work pace.

Covered MSD is:

(1) An MSD, reported in any job in general industry, that meets these criteria:

(i) It is reported after [the effective date of the final rule];

(ii) It is an OSHA recordable MSD;

(iii) It occurred in a job in which the physical work activities and conditions are reasonably likely to cause or contribute to the type of MSD reported;

(iv) These activities and conditions are a core element and/or make up a significant amount of the employee's worktime.

(2) In a manufacturing or manual handling job, persistent MSD symptoms are also considered a covered MSD if they meet these criteria:

(i) They last for at least 7 consecutive days after they are reported;

(ii) The employer has knowledge that an MSD hazard exists in the job;

(iii) They occurred in a job in which the physical work activities and conditions are reasonably likely to cause or contribute to the type of MSD signs or symptoms reported; and

(iv) These activities and conditions are a core element and/or make up a significant amount of the employee's worktime.

Eliminate MSD hazards means to eliminate employee exposure to the ergonomic risk factors associated with the covered MSD, or to reduce employee exposure to the risk factors to such a degree that a covered MSD is no longer reasonably likely to occur. *Engineering controls* are physical changes to a job that eliminate or materially reduce the presence of MSD hazards. Examples of engineering controls for MSD hazards include changing, modifying or redesigning the following:

(1) Workstations;

- (2) Tools;
- (3) Facilities;
- (4) Equipment;
- (5) Materials;
- (6) Processes.

Ergonomics is the science of fitting jobs to people. Ergonomics encompasses the body of knowledge about physical abilities and limitations as well as other human characteristics that are relevant to job design.

Ergonomic design is the application of this body of knowledge to the design of the workplace (*i.e.*, work tasks, equipment, environment) for safe and efficient use by workers.

Ergonomic risk factors. (1) Ergonomic risk factors are the following aspects of a job that pose a biomechanical stress to the worker:

(i) Force (*i.e.*, forceful exertions, including dynamic motions);

(ii) Repetition;

(iii) Awkward postures;

- (iv) Static postures;
- (v) Contact stress;
- (vi) Vibration; and
- (vii) Cold temperatures.

(2) Ergonomic risk factors are elements of MSD hazards that must be considered in light of their combined effect in causing or contributing to an MSD. Jobs that have multiple risk factors have a greater likelihood of causing or contributing to MSDs, depending on the duration, frequency and magnitude of employee exposure to each risk factor or to a combination of them. Ergonomic risk factors are also call ergonomic stressors and ergonomic factors.

Follow-up is the process or protocol an employer and/or HCP uses to check up on the condition of employees with covered MSDs when they are given temporary work restrictions during the recovery period. Prompt follow-up helps to ensure that the MSD is resolving and, if it is not, that other measures are promptly taken.

Have knowledge means that you have been provided information that MSD hazards exist in a manufacturing or manual handling job by any of the following:

(1) An insurance company;

(2) A consultant;

(3) A health care professional;

(4) A person or persons working for you who have the requisite training to identify and analyze MSD hazards.

Health care professional (HCPs) are physicians or other licensed health care professionals whose legally permitted scope of practice (*e.g.*, license, registration or certification) allows them to independently provide or be delegated the responsibility to provide some or all of the MSD management requirements of this standard.

Job means the physical work activities or tasks that employees perform. In this standard, the term "job" also

includes those jobs involving the same physical work activities and conditions even if the jobs have different titles or classification.

Manual handling jobs are jobs in which employees perform forceful lifting/lowering, pushing/pulling, or carrying. Manual handling jobs include only those jobs in which forceful manual handling is a core element of an employee's job. Although each job must be considered on the basis of its actual physical work conditions and work activities, this table lists jobs that typically are included in and excluded from this definition:

(1) EXAMPLES OF JOBS	(2) EXAMPLES OF JOB/
THAT TYPICALLY ARE	TASKS THAT TYPICALLY
MANUAL HANDLING	ARE NOT MANUAL HAN-
JOBS	DLING JOBS
 (i) Patient handling jobs (<i>e.g.</i>, nurses aides, orderlies, nurse assistants) (ii) Package sorting, handling and delivering (iii) Hand packing and packaging (iv) Baggage handling (<i>e.g.</i>, porters, airline baggage handlers, airline check-in) (v) Warehouse manual picking and placing (vi) Beverage delivering and handling (vii) Stock handling and bagging (viii) Grocery store bagging (ix) Grabage collecting' 	 (i) Administrative jobs (ii) Clerical jobs (iii) Supervisory/managerial jobs that do not involve manual handling work (iv) Technical and professional jobs (v) Jobs involving unexpected manual handling (vi) Lifting object or person in emergency situation (<i>e.g.</i>, lifting or carrying injured co-worker) (vii) Jobs involving manual handling that is so infrequent it does not occur on any predictable basis (<i>e.g.</i>, filling in on a job due to unexpected circumstances, replacing empty water bottle, lifting of box of copier paper) (viii) Jobs involving manual handling that is done only on an infrequent "as needed" basis (<i>e.g.</i>, assisting with delivery of large or heavy package, filling in once for an absent employee) (ix) Jobs involving minor manual handling that is incidental to the job (<i>e.g.</i>, carrying briefcase to meeting, carrying bagge on work travel)

Manufacturing jobs are production jobs in which employees perform the physical work activities of producing a product and in which these activities make up a significant amount of their worktime. Although each job must be considered on the basis of its actual physical work conditions and work activities, this table lists jobs that typically are included in and excluded from this definition:

(1) EXAMPLES OF JOBS THAT TYPICALLY ARE MANUFACTURING JOBS	(2) EXAMPLES OF JOBS THAT TYPICALLY ARE NOT MANUFACTURING JOBS
 (i) Assembly line jobs producing (A) Products (durable and non- durable) (B) Subassemblies (C) Components and parts (ii) Paced assembly jobs (assembling and disassembling) (iii) Piecework assembly jobs (assembling and disassembling) and other time-critical assembly jobs (iv) Product inspection jobs (<i>e.g.</i>, testers, weighers) (v) Meat, poultry, and fish cutting and packing (vi) Machine loading/unloading (viii) Apparel manufacturing jobs (ix) Food preparation assembly line jobs (x) Commercial baking jobs (xi) Cabinetmaking (xii) Tire building 	 (i) Administrative jobs (ii) Clerical jobs (iii) Supervisory/managerial jobs that do not involve production work (iv) Warehouse jobs in manufacturing facilities (v) Technical and professional jobs (vi) Analysts and programmers (vii) Sales and marketing (viii) Procurement/purchasing jobs (ix) Customer service jobs (xi) Mail room jobs (xii) Cafeteria jobs (xiii) Grounds keeping jobs (<i>e.g.</i>, gardeners) (xiv) Jobs in power plant in manufacturing facility (xv) Maintenance (xvii) Logging jobs (xviii) Production of food products (<i>e.g.</i>, bakery, candy and other confectionary products) primarily for direct sale on the premises to household customers.

Materially reduce MSD hazards means to reduce the duration, frequency and/or magnitude of exposure to one or more ergonomic risk factors in a way that is reasonably anticipated to significantly reduce the likelihood that covered MSDs will occur.

Musculoskeletal disorders (MSDs) are injuries and disorders of the muscles, nerves, tendons, ligaments, joints, cartilage and spinal discs. Exposure to physical work activities and conditions that involve risk factors may cause or contribute to MSDs. MSDs do not include injuries caused by slips, trips, falls, or other similar accidents. Examples of MSDs include:

- (1) Carpal tunnel syndrome;
- (2) Rotator cuff syndrome;
- (3) De Quervain's disease;
- (4) Trigger finger;
- (5) Tarsal tunnel syndrome;
- (6) Sciatica;
- (7) Epicondylitis;
- (8) Tendinitis;
- (9) Raynaud's phenomenon;
- (10) Carpet layers knee;
- (11) Herniated spinal disc;
- (12) Low back pain.

MSD hazards are physical work activities and/or physical work conditions, in which ergonomic risk factors are present, that are reasonably likely to cause or contribute to a covered MSD.

MSD management is your process for ensuring that employees with covered MSDs receive prompt and effective evaluation, management and follow-up, at no cost to them, in order to prevent permanent damage or disability from occurring.

(1) In this standard, the MSD management process includes:

(i) Evaluation, management and follow-up of injured employees by persons in the workplace and/or by HCPs; and

(ii) A method for identifying available work restrictions and promptly providing them when needed.

(2) MSD management does not include establishing specific medical treatment for MSDs. Medical treatment protocols and procedures are established by the health care professions.

MSD signs are objective physical findings that an employee may be developing an MSD. Examples of MSD signs include:

(1) Decreased range of motion;

(2) Deformity;

(3) Decreased grip strength;

(4) Loss of function.

MSD symptoms are physical indications that an employee may be developing an MSD. Symptoms can vary in severity, depending on the amount of exposure to MSD hazards. Symptoms often appear gradually as muscle fatigue or pain at work that disappears during rest. Symptoms usually become more severe as exposure continues (*e.g.*, tingling continues after work ends, numbness makes it difficult to perform the job, and finally pain is so severe the employee cannot perform the job). Examples of MSD symptoms include:

- (1) Numbness;
- (2) Burning;
- (3) Pain;
- (4) Tingling;
- (5) Cramping;
- (6) Stiffness.

No cost to employees means that PPE, training, MSD management and other requirements of this standard are provided to employees free of charge and while they are "on the clock" (*e.g.*, paying for time employees spend receiving training outside the work day).

OSHA recordable MSD is an MSD that meets the occupational injury and illness recording requirements of 29

CFR Part 1904. Under Part 1904, an MSD is recordable when:

(1) Exposure at work caused or contributed to the MSD or aggravated a pre- existing MSD.

(2) The MSD results in at least one of the following:

(i) A diagnosis of an MSD by an HCP.

(ii) A positive physical finding (*e.g.*, an MSD sign or a positive Finkelstein's, Phalen's, or Tinel's test result).

(iii) An MSD symptom plus at least one of these:

(A) Medical treatment;

(B) One or more lost work days;

(C) Restricted work activity;

(D) Transfer or rotation to another job.

Periodically means that a process or activity, such as records review or training, is performed on a regular basis that is appropriate for the conditions in the workplace. Periodically also means that the process or activity is conducted as often as needed, such as when significant changes are made in the workplace that may result in increased exposure to MSD hazards.

Persistent MSD symptoms are "MSD symptoms" that persist for at least 7 consecutive days after they are reported.

Personal protective equipment (PPE) is equipment employees wear that provides an effective protective barrier between the employee and MSD hazards. Examples of PPE are vibration-reduction gloves and carpet layer's knee pads.

Physical work activities are the physical demands, exertions and functions of the task or job.

Problem job is a job in which a covered MSD is reported. A problem job also includes any job in the workplace that involves the same physical work activities and conditions as the one in which the covered MSD is reported, even if the jobs have different titles or classifications.

Resources are the provisions necessary to develop, implement and maintain an effective ergonomics program. Resources include money (*e.g.*, to purchase items such as job hazard analysis equipment, training materials, and controls), personnel, and work time to conduct program responsibilities (*e.g.*, job hazard analysis, program evaluation).

Work practice controls are changes in the way an employee performs the physical work activities of a job that reduce exposure to MSD hazards. Work practice controls involve procedures and methods for safe work. Examples of work practice controls for MSD hazards include:

(1) Training in proper work postures;

(2) Training in use of the appropriate tool;

(3) Employer-authorized micro breaks.

Work restriction protection (WRP) means the maintenance of the earnings and other employment rights and benefits of employees who are on temporary work restrictions as though they had not been placed on temporary work restriction. For employees who are on restricted work activity, WRP includes maintaining 100% of the after-tax earnings employees with covered MSDs were receiving at the time they were placed on restricted work activity. For employees who have been removed from the workplace, WRP includes maintaining 90% of the after-tax earnings. Benefits mean 100% of the non-wage-and- salary value employees were receiving at the time they were placed on restricted work activity or were removed from the workplace. Benefits include seniority, insurance programs, retirement benefits and savings plans. *Work restrictions* are limitations on an injured employee's exposure to MSD hazards during the recovery period. Work restrictions may involve limitations on the work activities of the employee's current job, transfer to temporary alternative duty jobs, or complete removal from the workplace. To be effective, work restrictions must not expose the injured employee to the same MSD hazards as were present in the job giving rise to the covered MSD.

You means the employer as defined by the Occupational Safety and Health Act of 1970 (29 U.S.C. 651 et seq.).

[FR Doc. 99–28981 Filed 11–22–99; 8:45 am] BILLING CODE 4510–26–P